

# 2024 MAYOR'S ESTIMATE



#### CITY OF CLEVELAND, OHIO

**JUSTIN M. BIBB MAYOR** 



**BLAINE A. GRIFFIN** COUNCIL PRESIDENT

#### **COMMITTEE ON FINANCE, DIVERSITY, EQUITY AND INCLUSION**

**BLAINE A. GRIFFIN** CHAIR

**KERRY MCCORMACK** VICE CHAIR

KEVIN BISHOP **KEVIN CONWELL**  ANTHONY T. HAIRSTON JASMIN SANTANA **BRIAN KAZY** MICHAEL D. POLENSEK

**JENNY SPENCER** 

FEBRUARY 1, 2024



#### City of Cleveland

Mission Statement

We are committed to improving the quality of life in the City of Cleveland by strengthening our neighborhoods, delivering superior services, embracing the diversity of our citizens, and making Cleveland a desirable, safe city in which to live, work, raise a family, shop, study, play, and grow old.



#### GOVERNMENT FINANCE OFFICERS ASSOCIATION

# Distinguished Budget Presentation Award

PRESENTED TO

City of Cleveland Ohio

For the Fiscal Year Beginning

January 01, 2023

Christopher P. Morrill

**Executive Director** 

The Government Finance Officers Association of the United States and Canada (GFOA) presented the Distinguished Budget to the City of Cleveland for its annual budget for the Fiscal Year beginning January 1, 2023. In order to receive this award, a governmental entity must publish a budget document that meets program criteria as a Policy Document, as an Operations Guide, as a Financial Plan and as a Communications Device. The award is valid for a one year period only. The City of Cleveland has satisfied the necessary criteria to receive the award in the following years: 2005 to 2008, 2012 through 2023. Prior to the year 2000, the City also received 15 other awards, for a total of 31 years. We believe our document continues to conform to program requirements. As we continue to strive for continuous improvement, we will submit once more to GFOA to determine the eligibility for another award.

#### **Table of Contents**



Document Organization Summary	1
Mayor's Letter of Transmittal	2
Introduction	4
Cleveland at a Glance	
Fiscal And Accounting Policy	13
Budgetary Process	
Mayoral Priorities	
·	
Organizational Summary	
Letter From the Finance Director	
Long-Term Financial Plan	22
Capital Improvement Plan and Budget	26
Projected Fund Balance at Year End	29
Consolidated Fund Financials	
Official Certificate Of Estimated Resources	
General Fund	33
Expense Summary	
Staffing Summary	
Revenue Summary	
General Government	
Council and Clerk of Council	
Office of the Mayor	
Office of Capital Projects	
Urban Analytics & Innovation	
Landmarks Commission	
Board of Zoning Appeals	
Civil Service Commission	
Community Relations Board.	
City Planning Commission	
Boxing and Wrestling Commission.	
Office of Sustainability	
Office of Equal Opportunity	
Prevention, Intervention and Opportunity	93
Cleveland Municipal Court - Judicial	97
Cleveland Municipal Court - Clerk's Division	. 104
Cleveland Municipal Court - Housing	
Office of Professional Standards	
Police Review Board	
Community Police Commission	
Department of Aging	
Department of Human Resources	
Department of Eaw  Department of Finance	
Finance Administration	
Division of Accounts	
Division of Assessments and Licenses	
Division of Treasury	
Division of Purchases and Supplies	
Bureau of Internal Audit	
Division of Financial Reporting and Control	. 165

### **Table of Contents**



Information Systems Services	
Division of Risk Management	
General Government	
Office of Budget and Management	
Department of Public Health	
Division of Public Health Administration	
Division of Health	
Division of Environment	
Division of Air Quality	
Health Equity and Social Justice	
Department of Public Safety	
Public Safety Administration	
Division of Police	
Division of Fire	
Division of Emergency Medical Service	
Division of Animal Care and Control.	
Division of Correction	
Public Safety Inspector General.	
Department of Justice.	
Department of Public Works	
Division of Public Works Administration	
Division of Recreation	
Division of Parking Facilities	
Division of Property Management	
Division of Park Maintenance	
Division of Waste Collection and Disposal	
Division of Traffic Engineering	
Department of Community Development	
Community Development Director's Office	
Department of Building and Housing	
Building and Housing Director's Office	
Division of Code Enforcement	
Division of Construction Permitting	
Department of Economic Development	
Non-Departmental	
County Auditor Deductions	
Transfers to Other Funds	
Other Administrative	
Special Revenue Funds	<b> </b>
Special Revenue Fund Summary	
General Government.	
Restricted Income Tax	
Department of Public Works	
Street Construction, Maintenance & Repair	
Non-Departmental	
Schools Recreation & Cultural	
Department of Public Works	
Cleveland Stadium	
Non-Departmental	
Payroll Reserve Fund	
1 ayıdı ikeselye Pullu	
Major Enterprise Funds	307
Major Enterprise Funds Summary	
Department of Public Utilities	
Utilities General Administration	

#### **Table of Contents**



Utilities Fiscal Control	
Division Of Water	
Water Pollution Control	
Cleveland Public Power	
Department of Port Control.	
Airport General Operations	336
Small Enterprise Funds	342
Small Enterprise Fund Summary	343
Department of Public Works	345
Cemeteries	345
Golf Course.	348
Parking Lots General Operations	
Public Auditorium	
Westside Market General Operations	357
Debt Service Fund	360
Debt Service Fund Summary	361
Sinking Fund Commission	
Revenue Bond Debt Service	
Debt Service Revenues	
Debt Service Expenditures	
Unvoted Tax Supported Obligations	369
Internal Service Funds	
Internal Service Funds Defined	371
Internal Service Fund Summary	
Department of Finance	
Sinking Fund General Operations	
Telephone Exchange	
Department of Public Utilities	
Office of Radio Communications	
Department of Public Works	
Motor Vehicle Maintenance	
Printing & Reproduction	
Storeroom & Warehouse	
Department of Human Resources	
Health Self Insurance Fund	
Prescription Self Insurance Fund.	
•	
Agency Funds	
Department of Finance	
CCA Income Tax Administration	
Appropriation Ordinance	
Glossary	418
Alphabetic Listing	423
Asknowledgments	494

#### **Document Organization Summary**



This document is designed to help the reader understand the City's budgetary processes and budgets. The main components are:

Mayor Transmittal Letter: A summary of the budget recommendations the Mayor submits to the City Council. It compiles detailed information included in the various departments and is prepared by the Director of Finance for conducting the affairs of the City for the following year.

**The Introductory Section:** A summary of the overall document structure, contents and purpose, the City's profile, background and demographics, and City Government structure.

**City Fund Structure:** A description of the various funds that comprise the City's budget. The major funds are:

- · The General Fund
- Special Revenue Funds
- Enterprise Funds
- Internal Service Funds
- · Debt Servic Funds, and
- · Agency Fund

Funds from Federal and State grants are not included in the City's Budget because they have their own fund sources and operate on a fiscal year determined by the grant provider rather than the City's fiscal year.

**Budget Policies:** A summary of the provisions regulating the City's budget, tax levies, budget preparation processes, appropriations as set forth in the Ohio Revised Code and the City Charter, fiscal environment, the Long-Term Financial Plan, and the Capital Improvement Plan.

**Department Detail:** Narratives within the various funds that define each Department/ Division within the City. Each Department / Division budget breakdown includes detailed, 3-year historical budgetary line-item expenses and revenues and staffing levels.

**Glossary:** A list explaining terminology that may be unique to the City.





To members of Cleveland City Council and the residents of Cleveland:

Over the past two years, we have made great progress working together toward a stronger, safer and more prosperous Cleveland. As always, I am grateful for your partnership and support of these efforts, including our Raising Investment in Safety for Everyone (RISE) initiative and the establishment of the Neighborhood Safety Fund (NSF). In December, the NSF, a donor advised fund managed by Cleveland Foundation, awarded its first \$1 million in grantmaking to 30 grassroots organizations and programs focused on critical violence prevention work in our neighborhoods.

In 2023, we completed a citywide property survey detailing 163,000 parcels and properties across Cleveland to help us make data driven decisions about demolitions, nuisance abatement and home rehab work. Armed with that information, we introduced Residents First — a robust housing agenda that cracks down on predatory investors and gives the city a new set of powerful tools to manage nuisance properties.

In recent months, we launched smart parking in downtown Cleveland, a new City of Cleveland website and a robust plan to overhaul the 311 resident response system to better serve Clevelanders. Both West Side Market and Highland Golf Course have officially transitioned to sustainable nonprofit management — an important step to ensure a bright future for these iconic Cleveland institutions — and we are currently finalizing a 10-year Strategic Plan and Organizational Assessment for City Hall to make municipal government more responsive, dynamic, equitable, and accountable. Together, we stand at the beginning of a new and exciting chapter in the story of Cleveland.

In the coming days we will share the completed North Coast Lakefront Master Plan and advance the conversation around my administration's proposed Shore-to-Core-to-Shore TIF District, designed to create, capture, and leverage growth in Cleveland's Downtown to support public improvements that will transform the city's waterfronts, improve the downtown core, and fund investments in parks and public spaces across Cleveland. A newly established

Waterfront Development Authority will support this work and the TIF district will provide the local dollars necessary for us to go after big federal, state and private investments to make Cleveland one of the nation's most attractive two-waterfront cities.

We are hard at work on the Southeast Side Promise, a multi-faceted plan to address the issue of concentrated disinvestment in the neighborhoods of Cleveland's southeast side. The Southeast Side promise is a commitment to provide residents with the safe, equitable, and vibrant community they rightfully deserve. Seeded with a \$15 million American Rescue Plan Act investment, the Southeast Side Promise will address blight and deterioration, increase housing quality and home ownership, revitalize commercial corridors and change the narrative about these legacy Cleveland neighborhoods.

On January 12, the Mayor's Office of Capital Projects released a Cleveland Community Needs Assessment report that lays a citywide foundation for a comprehensive, resident-focused parks and recreation master plan that will guide equitable investments in our public neighborhood amenities over the next 15 years. As in the Lakefront master planning process, the Cleveland Community Needs Assessment is rooted in resident feedback, with hundreds of Clevelanders sharing their perspectives on how our public spaces are working, and not working, for them and for their families.

Following our 2022 Moody's rating boost, last June Fitch Ratings upgraded Cleveland's limited tax general obligation bonds and issuer default rating from A+ to AA-, a testament to the hard work being done to improve the city's fiscal health. Today the City of Cleveland holds ratings of AA+, AA- and AA- from the three largest credit rating agencies. Alongside a structurally balanced budget, this gives us a strong financial footing to support our work.

As we move into 2024, we continue to make headway on these and many other initiatives for the benefit of Clevelanders across the city. This year is also a time of continuous improvement on basic city services and a launch year for some exciting new projects, which you will see reflected throughout this estimate.

As required by provisions of Section 38 of the Charter of the City of Cleveland, I hereby transmit the estimate of receipts and expenditures for all departments and divisions of the City for the year 2024, representing the General Fund operating budget of \$778.7 million and a total citywide budget of \$2.06 billion.

With gratitude,

Mayor Justin M. Bibb

1.4.M.



#### How to use the Budget Book

#### As a Policy Guide

The Mission of the City of Cleveland is: "We are committed to improving the quality of life in the City of Cleveland by strengthening our neighborhoods, delivering superior services, embracing the diversity of our citizens, and making Cleveland a desirable, safe city in which to live, work, raise a family, shop, study, play and grow old." As a policy guide, the Budget serves to inform the citizens of Cleveland on the policies, goals, and objectives in place during the coming year to serve its mission.

Prudent fiscal management requires the use of budgets to transparently allocate resources and manage Municipal operations. The budget outlines the financial needs of the City and itemizes funds to be used by the various divisions to meet those needs, and provides a mechanism by which the City can be held accountable for its management and administration of those funds.

#### As a Financial Plan

The City's financial forecasts use internal historical data, National and State economic indicators, and expense and revenue projections to estimate the future financial state of the City, including decisions for controlling expenses and increasing revenue.

The Office of Budget and Management generates monthly Financial Outlook Reports to support the internal decision-making processes by using these data sources and trends

#### Budget-to-Actual Information

- Current year trends
- Historical trends

#### · Labor

• Workforce Trends: Comparisons of Bureau of Labor Statistic National, State, and local unemployment rates and trends.

#### · Housing and Affordability

- Housing Data: Average listing price for homes for sale foreclosure filings, and number of active building permits.
- Consumer Price Index (CPI): the cost of goods and services

#### • Political and Geopolitical Factors

- •Interest Rates
- Inflation
- Energy Prices
- Bond Ratings

Fiscal Policies for the City of Cleveland, which are dictated by state law, City ordinances, and administrative policies, provide guidelines for planning and directing the City's day-to-day financial operations. Some of the specific policies that develop the budget are:

- Balanced Budgets: Required by law.
- Modified Accrual Accounting Methodology: Records revenues when available and expenditures when services are received and treats encumbrances as expenditures at the time the funds are encumbered.
- Internal Accounting Controls: Safeguard assets against loss from unauthorized use.
- Yearly Audits: Examine all financial records and actions of the City, its officials, and employees in compliance with local, State, and Federal law.
- Cash Management and Investment: Deploy policies and programs to achieve the maximum financial return of invested funds.
- Rescue Fund Policy

#### As an Operations Guide

The Budget indicates how departments and funds are organized and informs the reader of all the activities, services and functions carried out by each department. Each division summary section lists its mission statement, a brief division description, the division's key programs, performance measures, and an organizational chart. The Mayor's Estimate and final budget book focuses only on the annual operating budget for each division.

For the organizational charts, staffing counts as of 12/10/23 have been used. The following key is used to indicate how a position is funded or give further clarity to the organizational structure:

General Fund Funded Position

**Grant Funded Position** 

Indicates a Section; May also be a General Fund Position

#### As a Communication Device

The annual budget provides summary information to help constituents understand the City's finances, particularly as they relate to the City's ability to deliver services. The document serves as a communication tool that explains significant budgetary issues, priorities, goals and objectives, and financial strategies of the City. The document seeks to explain, in simple terms, a number of complex financial operations and considerations, such as debt, savings, appropriations, and capital expenditures. The annual budget also allows the Mayor and his leadership team to establish a baseline of accountability.

#### Cleveland at a Glance



#### GENERAL INFORMATION

In 1796, US General Moses Cleaveland led a survey of a 3.3-million-acre piece of land on the shores of Lake Erie called, "The Western Reserve." In 1836, the City of Cleveland was incorporated as a City, named after Moses Cleaveland. Cleveland is home to the county seat, Cuyahoga County, which is the second largest county in Ohio.

#### **EDUCATION**

The Cleveland Metropolitan School District (CMSD) is the third largest public school system in Ohio and serves more than 36,000 students.

Cleveland is also home to two major universities and a large community college. Cleveland State University is a public 4-year institution located downtown and is nationally recognized for its work in supporting economically disadvantaged students. Case Western Reserve University a private 4-year institution and is the largest research university in Ohio and 14th largest in the US. Cuyahoga Community College (Tri-C) was Ohio's first community college and serves more than 55,000 students in workforce preparation training and four-year university transfers.

#### FINANCIAL AND PROFESSIONAL SERVICES

Cleveland is home to a robust professional services sector, including a regional financial network. The City is the headquarters for the Federal Reserve Bank of Cleveland, one of twelve Federal Reserve Banks in the Country. The Federal Reserve Bank of Cleveland serves Ohio, the western portion of Pennsylvania, eastern Kentucky, and West Virginia.

#### **HEALTH CARE**

Of the more than 20 hospitals providing all levels of care in Cuyahoga County, four are world-class healthcare institutions. The Cleveland Clinic, is one of the nation's top hospitals, University Hospitals, and MetroHealth are all headquartered in the City. Case Western Reserve University School of Medicine is a leading research and teaching medical school, providing a foundation of expert health care professionals. Additionally, medical innovation and biomedical healthcare continues to grow along a burgeoning Health-Tech Corridor.

#### TRANSPORTATION

Cleveland's geographic positioning and infrastructure is well suited to support regional economic and commercial activity. Nearly half of all US businesses, households, and manufacturing plants are located within an eight hour drive from the City.

The City area has immediate access to six US highways and 7 interstate highways, which are continually supported by the Ohio Department of Transportation through safety and modernization plans.

Cleveland is serviced by 2 major airports in City limits. Cleveland Hopkins International Airport (CHIA) is the primary commercial service airport for Northeast Ohio and is located about ten miles from downtown. CHIA is served by eight US airlines, two non-US airlines, nine regional airlines, two charter airlines, and five US based all-cargo airlines. In 2021, CHIA initiated a \$2 billion, twenty-year master plan for expansion. Burke Lakefront Airport, located just north of downtown, is served by air taxi operators and corporate/ private general aviation aircraft operators.

The City has freight railroads along the river and shores of Lake Erie to support cargo such industry and manufacturing shipments. The City is also served by the Greater Cleveland Regional Transit Authority (GCRTA), which has both fixed-route light rail networks and non-fixed route bus networks to support efficient passenger travel through public transportation.



#### **UTILITIES**

The City benefits from reliable water and energy resources. Water is sourced from Lake Erie, which is one of the largest sources of fresh water in the world. The Division of Water is responsible for supplying potable water to the City as well as a number of other municipalities in Northeast Ohio. There are two major electric energy providers in Cleveland: one of which, Cleveland Public Power, is owned by the City. The Northeast Ohio Regional Sewer District owns and operates the sewage treatment plants that serve Cleveland with coordination from the City's Division of Water Pollution Control. There are three suppliers of natural gas in Cuyahoga County.

#### RECREATION AND ENTERTAINMENT

The City is noted for its many cultural institutions, including the internationally acclaimed Cleveland Orchestra. Cleveland also boasts Playhouse Square Theatre District, which is the largest performing arts center in the US outside of New York City and has the largest outdoor chandelier in North America.

Cleveland is home to prestigious museums, including the Cleveland Museum of Art and the Rock and Roll Hall of Fame. Other notable museums include the Museum of Contemporary Art, the Cleveland Botanical Gardens, the Museum of Natural History, and the Dunham Tayern Museum.

The City also shares an expansive park and greenspace network with the Cleveland Metropolitan Park "MetroParks" system. The Metroparks maintains 24,000 acres of land preserved for activities like walking, biking, hiking, and fishing. The Metroparks also operates a Zoo in city limits.

#### **SPORTS**

Cleveland is represented by Major League and Minor League professional sports teams. The Cleveland Browns football team joined the National Football League in 1950, left the city in 1995 and, in 1999, returned to the city. The Cleveland Cavaliers basketball team joined the National Basketball Association in 1970 and won its first championship in 2016. The Cleveland Guardians baseball team joined Major League Baseball in 1901 and have won two World Series titles and numerous Division titles. The Cleveland Crunch indoor soccer team joined as a member of the Major League Indoor Soccer and American League in 1989. After a hiatus from 2005 to 2020, the Crunch joined the Major Arena Soccer League 2 in 2021, appearing in two championship games and winning one championship title. The Cleveland Monsters hockey team joined the American Hockey League in 2007 and have won one Calder Cup championship. In 2022, Major League Soccer announced its intention to open an MLS Next franchise in Cleveland. The team is expected to debut in 2025.

In recent years, the City has hosted All-Star Games for the MLB and NBA and hosted an NFL Draft. Cleveland remains a destination for major events, with more hosting privileges on the horizon: the 2024 NCAA Division I Women's Final Four, the first and second rounds of the 2025 NCAA Men's Division I Basketball tournament, and the NCAA Division I Wrestling Championships in 2026.

#### CITY GOVERNMENT AND ADMINISTRATION

#### Government

The City is governed by the Charter, which was first adopted by voters in 1913. Cleveland is also subject to laws from the State of Ohio that are applicable to all cities in the state. Under Article XVIII of the Ohio Constitution, the City may exercise all powers of local self-government and may exercise police powers as long as they do not conflict with State law. Cleveland operates under a mayor-council form of government.

#### **Cleveland at a Glance**



Legislative authority rests with a 17-member City Council. Members are elected from wards and serve four-year terms. The legislative body is responsible for setting the pay for City officials and employees. It is also responsible for enacting laws and resolutions that affect City services, tax levies, appropriating and borrowing money, licenses and regulations for business, and other municipal functions. The current President of Council is Blaine A. Griffin.

The City's chief executive and administrative officer is the Mayor. The mayor is elected by residents of Cleveland and serves a four-year term. The Mayor appoints all of the Directors of City departments. The current Mayor is Justin M. Bibb

**Employees** 

As of July 1, 2023, the City has approximately 7,750 employees. Approximately 5,000 employees are represented by 30 bargaining units, sometimes known as unions.

The City has collective bargaining agreements with all bargaining units that determine the salary, benefits, and some operations of the employees. These contracts are negotiated between the bargaining unit and the City and are in place for a number of years. No changes are made until a new contract is approved.

#### ECONOMIC AND DEMOGRAPHIC DATA

**Population** 

The City is located in the Cleveland-Elyria Metropolitan Statistical Area, which has a population of roughly 2 million people. According to the 2020 Census, Cleveland has a population of 372,624. Reflecting a history of immigration and the Great Migration, Cleveland has more than 100 different ethnic groups speaking more than 60 languages. In 2020, approximately half of the population of Cleveland identified as Black, one-third identified as White, and about one-eighth identified as Hispanic or Latino.

**Employment** 

In the past few years, Cleveland has experienced higher rates of unemployment when compared to the County, MSA, State, and Country.

Like other legacy industrial cities, the City still maintains a number of Goods Producing Industries, such as: Mining, Logging, Construction; Primary Metal Manufacturing; Fabricated Metal Products; and Transportation Equipment. Cleveland is predominantly served by Service Providing Industries, such as: Wholesale Trade; Retail Trade; Transportation, Warehousing & Public Utilities; Financial Activities, Health Care & Social Assistance; and Government.

The US Census estimates that 31.4 percent of people in Cleveland have incomes that fall below the poverty level.

There are 13 corporations among the Fortune 1000 largest corporations of 2023 headquartered in Cuyahoga County. Of those 13, five are headquartered in Cleveland: Cleveland Cliffs, Inc.; The Sherwin Williams Company; KeyCorp; TransDigm Group, Inc.; Applied Industrial Technologies, Inc.

Housing

In Cleveland, the median value of owner-occupied housing units in \$74,700. In 2021, there were 168,196 occupied housing units. The average sales price for a house sold in Cleveland in 2022 was \$121,900.



#### Where Do Clevelanders work?

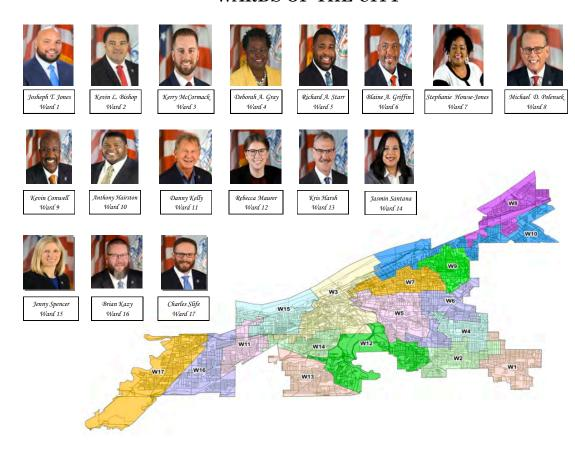
Company	Number of Employees
Cleveland Clinic Foundation	45,673
Minute Men Cos.	$26,\!578$
University Hospitals	25,030
U.S Federal Government	15,740
MetroHealth System	7,491
Cuyahoga County	7,341
City of Cleveland	7,333
KeyCorp	5,767
Cleveland Metropolitan School Dist.	5,752
Sherwin-Williams Company	4,614
SOURCE: Crain's 2024 Book	



#### **Roster of Elected Officials**

CITY COUNCIL	WARD	TELEPHONE	E-MAIL
Justin M. Bibb	Mayor	664-3990	mayorbibb@clevelandohio.gov
Joseph T. Jones	1	664-4944	jjones@clevelandcitycouncil.org
Kevin L. Bishop	2	664-4945	kbishop@clevelandcitycouncil.org
Kerry McCormack	3	664-2691	kmccormack@clevelandcitycouncil.org
Deborah A. Gray	4	664-4941	dgray@clevelandcitycouncil.org
Richard A. Starr	5	664-2309	rstarr@clevelandcitycouncil.org
Blaine A. Griffin	6	664-4234	bgriffin@clevelandcitycouncil.org
Stephanie Howse-Jones	7	664-2908	showsejones@clevelandcitycouncil.org
Michael D. Polensek	8	664-4236	mpolensek@clevelandcitycouncil.org
Kevin Conwell	9	664-4252	kconwell@clevelandcitycouncil.org
Anthony T. Hairston	10	664-4743	ahairston@clevelandcitycouncil.org
Danny Kelly	11	664-3708	dkelly@clevelandcitycouncil.org
Rebecca Maurer	12	664-4233	rmaurer@clevelandcitycouncil.org
Kris Harsh	13	664-2943	kharsh@clevelandcitycouncil.org
Jasmin Santana	14	664-4238	jsantana@clevelandcitycouncil.org
Jenny Spencer	15	664-4235	jspencer@clevelandcitycouncil.org
Brian Kazy	16	664-2942	bkazy@clevelandcitycouncil.org
Charles Slife	17	664-4239	cslife@clevelandcitycouncil.org

#### WARDS OF THE CITY



**REVENUE** 



#### CITY OF CLEVELAND FUND STRUCTURE

The City of Cleveland maintains numerous funds, each with its own specific purpose and revenue sources. The purposes are defined by law and all expenditures must be in accordance with the purpose designated for the specific fund.

**PURPOSE** 

TONE		THE VERTUE
Agency	Central Collection Agency for collection of income taxes.	User fees charged to city and suburbs for collection of income tax.
Debt Service	Sinking Fund pays and records transactions involved in debt financing.	Property tax, Restricted Income Tax and interest earnings.
Major Enterprise	Provide water, sewer, electric services and airport facilities.	User fees.
General	Provides for general operating expenses of the city.	State and local taxes, service charges, licenses and permits, and fines.
Internal Service	Telephone Exchange, Motor Vehicle Maintenance, Radio Printing, Storeroom, Sinking Fund, Health Self Insurance, Prescription Self Insurance	User fees (charged to City Divisions) and General Fund Operating transfers to Sinking Fund.
Small Enterprise	Public Auditorium & West Side Market, Cemeteries, Golf, Parking Facilities, East Side Market.	User fees and some General Fund operating transfers.
Special Revenue Restricted Income Tax	Capital improvements and debt service payments.	One-ninth of city income tax collections.
Stadium	Capital Improvements and debt service payments.	Sin tax, service charges, General Fund operating transfer.
Streets	Street maintenance and repair.	State gasoline and automobile license tax, permit fees and operating transfer from the General Fund.
Rainy Day	Reserve for economic downturns and one time obligations.	Excess of revenues over expenditures in General Fund.

Of these budgets, some are annual operating budgets and some are multi-year budgets. The annual operating budget covers the calendar year and primarily relates to the normal daily operations of the City. This budget outlines specific expenditures (salaries, supplies, etc.) and programmatic totals. Under Ohio law, cities are required to maintain their accounts on a cash basis. Therefore, expenditure amounts presented in this document include not only actual expenditures, but also encumbrances and pre-encumbrances. Budgets that fall under this annually appropriated category are:

- General Fund (Administrative Divisions)
- Major Enterprise Fund
- Small Enterprise Fund
- Internal Service Funds
- Agency Fund (Central Collection Agency)

**FUND** 

#### **Cleveland at a Glance**



Descriptions of these Funds are found later in this document.

The multi-year budgets that span several years primarily consists of capital expenditures or grants. These budgets cover programs or projects which either require more than one year to complete or which bridge two calendar years. Examples are:

- Capital Projects
- · Categorical Grants
- Community Development Block Grant (CDBG)
- Workforce Innovation and Opportunity Act (WIOA)

Descriptions of these Funds are found in other documents. Fiscal Policies for the City of Cleveland are dictated by state law, City ordinances, and administrative policies. They provide administrative guidelines for planning and directing the City's daily financial affairs. The City's Fiscal and Accounting Policies assure that the City's finances are managed in an acceptable manner and provide the delivery of quality services within its budgetary constraints. Existing fiscal processes and resources for optimizing resources and accomplishing citywide goals and objectives are:

#### **Basis of Budgeting**

The City maintains budgetary control on a modified cash basis. Revenues are recorded as they become available. Expenses are recognized when paid or encumbered by ordinance, contractual obligation, or purchase order. Estimated expenses are pre-encumbered and subsequently encumbered prior to release of purchase orders or delivery orders to vendors. On a monthly basis, the Office of Budget and Management prepares and reviews with managers expenditure and revenue annual projections. Variances to budget are continuously analyzed. A pre-encumbrance or encumbrance that exceeds appropriations is not approved until Council authorizes additional appropriations or transfer of funds. Unencumbered appropriations lapse at year-end. The City Charter requires all contracts in excess of \$50,000 must be authorized by ordinance. Detail provisions regulating the City's budget, tax levies, and appropriations are set forth in the Ohio Revised Code and the City Charter.

#### Budgetary Control

By law, the City is required to adopt a balanced budget in which expenditures do not exceed estimated resources, as certified by the Cuyahoga County Budget Office. Once adopted, modifications to the original budget must be approved by City Council. The City maintains budgetary control by not permitting expenditures to exceed appropriations for personnel costs and other costs, within a division of the City. Administrative adjustments to the budget can only be made within a division and then within each category. Further legislation is required to move budget amounts from "personnel" to "other" or vice versa, or between divisions. It is the Mayor's policy to enact whatever measures are required to maintain a balanced budget at existing levels of service to the residents.

#### Capital and Debt

The total amount allocated for ongoing General Fund supported capital and debt is appropriated by Ordinance in the Restricted Income Tax (RIT) Fund. The amount appropriated for the RIT Fund is 1/9th of the total Income Tax. A multi-year Capital Improvement Plan is updated annually and includes other anticipated funding sources. The City limits long-term debt to only those capital improvements that cannot be financed from RIT appropriations. The City collaborates with its municipal advisors to structure debt in a way that debt load is explicitly related to the operating budget and ensuring the debt load will not impair operating needs. The total General Obligation debt load is limited to an unvoted 10 mil limit to ensure no undue burden on the taxpayers. Debt schedules are included in the annual budget.

#### Capital Assets

Capital assets are things the city owns with an estimated useful life in excess of one year and an individual cost of more than \$5,000 for land, furniture, fixtures, equipment and vehicles and \$10,000 for all other assets or projects. City capital assets include property, plant, equipment, and infrastructure assets. Purchased assets are recorded at historical cost or estimated historical cost. Contributed assets are recorded at their acquisition value on the date contributed. The City depreciates capital assets on a straight-line basis based on estimated useful life.

#### Cash Management & Investments

The City of Cleveland's Investment Policy conforms to Chapter 178 of the Codified Ordinances of the City of Cleveland. It is designed to ensure the availability of operating and capital funds as needed while achieving an investment return competitive with comparable funds and financial market indices. The policy applies to the investment of all monies under the custody and control of the Division of Treasury. Maintenance of adequate liquidity is essential. Selection of investment maturities is consistent with cash requirements. Assets are invested in permitted securities with a stated maturity of no more than five years, unless the security is matched to a specific obligation or debt. The City's investments are segregated into distinct portfolios, including the General Fund, Airport, Utilities, Cemeteries, Safety, and Railroads. All portfolios are managed to accomplish targeted objectives concerning the preservation of principal, liquidity requirements, and maximization of investment returns.

#### **Fiscal And Accounting Policy**



#### Fees and Charges

The Office of Budget & Management reviews cost recovery and cost of service policies on an ongoing basis for all fees billed and collected by the City. A comprehensive user fee and rate schedule model is used to calculate the full cost of providing City services and to recommend updates to existing fee structures. Most fee changes require City Council approval. Some can be changed through action by the Board of Control or at the discretion of a Department director.

#### **Economic Analysis**

On a monthly basis, the Office of Budget & Management analyzes the regional economy and issues of impact, including unemployment, inflation, economic activity and growth. This information is disseminated to the Administration to provide context and aid in deciding the allocation and use of limited resources.

#### **Indirect Costs**

The City of Cleveland utilizes a cost allocation methodology that ensures Enterprise Funds, Federal or State Awards, and other grants contribute their fair share of central service costs. Indirect costs charged to Federal programs comply with 2 C.F.R. part 225. They are based on actual allowable salaries of personnel assigned to the program.

#### **Operational**

The City conducts its fiscal and budgetary deliberations in City Hall Council committee room. All proceedings are broadcast by the City's TV20 television station.

#### Reserve Goals

For Healthcare and Workers Compensation Fund, the goal is for the City to cover incurred but not reported (IBNR) claims plus 10% of estimated annual expenditures. For the Rainy Day Reserve Fund, the goal is 10% of the prior years' General Fund Reserve. For the Payroll Reserve Fund, which was set up in 2022, the goal is to meet the City's amount of compensated absences liability in addition to the 27th pay period, which occurs every 11 years.

#### Revenues and Reserves

Current revenues are balanced against current expenses, in all funds, on an annual basis. For Enterprise Funds, the annual budget recognizes debt service payments as expenses and bond and grant proceeds are recognized as revenues. It is the City's goal to accumulate up to 5% of the preceding year's general fund revenues for budget stabilization and 5% for self-insurance claim liabilities respectively. Approved salary increases, over the amount budgeted for salaries, and are financed from vacancy savings in the department. All positions are governed by pay bands approved by City Ordinance. Union compensation, step increases, and benefits are subject to negotiated labor agreements.

#### **Unencumbered Funds**

The City of Cleveland certifies to the County Auditor the total amount, from all sources, available for expenditures from each fund. The amount includes any unencumbered balances that existed at the end of the preceding year. The total appropriations from each fund cannot exceed the total estimated revenue available for expenditure. General Fund department budgets that are not expensed or encumbered at the end of the year are used to offset expenses in other departments through a Transfer Ordinance or revert back to the General Fund unencumbered beginning balance to help finance the new fiscal year.

#### Vacancy Replacements

Budget payroll projections prepared by the Office of Budget & Management are based on the estimate of budgeted positions for the year. Dollars saved by unfilled vacancies are quantified and reported throughout the year. Unfunded positions can be hired if swapped with budgeted vacancies. Administrative decisions are made annually concerning the ability to roll vacant positions into the new budget year based on priorities, the economy, and other budget factors.

#### **County Tax Budget**

In June, preliminary financial analyses are performed in preparation for the next year's budget. Inflation factors are established and projections are developed to generate the City's Tax Budget, an estimate of revenues and expenditures for the next calendar year. Ohio State Law requires this document be approved by City Council and submitted to the County Budget Commission by July 20 of each year. The County then establishes tax levy amounts for the coming year.

#### Transfer of Appropriations

The annual appropriation ordinance establishes the legal spending limits of each division in two categories - "personnel expenses" and "other expenses". Adjustments to the budget can only be made within a division and then within each category. Further legislation is required, in the form of a Transfer Ordinance, to move budget authority between divisions or between "personnel" and "other" expenses. Toward the end of each budget year, a Transfer Ordinance is prepared by the Finance Department and recommended by the Mayor to Council. The Ordinance specifies the transfer of unencumbered balances of an appropriation made for the use of a department, division, or purpose to any other department, division, or purpose.

#### Mayor's Estimate

As required by the City's municipal code, the fiscal year of the City shall begin on January 1. On or before November 15 in each year the Mayor shall prepare an estimate of the expense of conducting the affairs of the City for the following year and shall submit the estimate to Council no later than February 1 of the following year. This estimate shall be compiled from detailed information obtained from the various departments on uniform blanks prepared by the Director of Finance, and shall set forth:

- An itemized estimate of the expense of conducting each department.
- Comparisons of the estimates with the corresponding items of expenditure for the last two complete fiscal years and with the expenditures of the current fiscal year plus an estimate of expenditures necessary to complete the current fiscal year.
- Reasons for proposed increases or decreases in the items of expenditure compared with the current fiscal year.
- A separate schedule for each department showing the things necessary for the department to do during the year and which of any desirable things it ought to do if possible.
- Items of payroll increases as either additional pay to present employees, or pay for more employees.
- A statement from the Director of Finance of the total probable income of the City from taxes for the period covered by the Mayor's estimate.
- An itemization of all anticipated revenue from sources other than the tax levy.
- The amounts required for interest on the City's debt, for sinking funds and for maturing serial bonds.
- The total amount of outstanding City debt with a schedule of maturities of bond issues.
- Any other information that may be required by the Council.

The Mayor shall submit the estimate prepared as set forth in this section to the Council and shall make it available electronically on a City website and electronically or in print to citizens who may call for it. Copies of the estimate shall also be made available in print or electronically to the newspapers of the City, and to the public library and each of its branches.

#### **Budgetary Process**



#### Life Cycle of the Budget

#### Preparation

#### SEPTEMBER

- Office of Budget & Management (OBM) distributes budget factors and conducts budget training sessions with each department.
- Departments submit preliminary revenue and expense budget request estimates to OBM.

#### **OCTOBER**

- Office of Budget & Management (OBM) reviews budget submissions.
- Budget submissions are reviewed by the Director of Finance and the Mayor.
- Cleveland City Council holds Operational Review Hearings to provide input on the budget.

#### NOVEMBER

- Current Budget Year Transfer and Supplemental Appropriation Ordinances are prepared.
- Temporary Appropriation Ordinance is prepared for the upcoming budget year.
- The Department of Finance holds multiple community meetings for the public to learn about the budget process and provide feedback for their priorities.
- Cleveland City Council holds Operational Review Hearings.

#### **DECEMBER**

• The City presents the Transfer Ordinance, Supplemental Appropriation Ordinance, and the Temporary Appropriation Ordinance to City Council and files the approved ordinances with the Cuyahoga County Budget Commission.

#### Review

#### **FEBRUARY**

- The Mayor's Estimate, including preliminary expenses and revenues for the upcoming year is prepared, and submitted per the Charter of the City of Cleveland, to City Council no later than February 1.
- City Council conducts budget hearings on the budget recommended in the submitted Mayor's Estimate.

#### MARCH

- The 2nd reading by Council of the amended, reconciled appropriation ordinance generated from the Mayor's Estimate, which can not occur per Ordinance until after the Budget Hearings are completed.
- The 3rd reading and passage by Council of the amended, reconciled appropriation ordinance generated from the Mayor's Estimate can not occur before 7 days after the 2nd reading.

#### **Approval**

#### APRIL

- Cleveland City Council approves a balanced appropriated budget by April 1st for the calendar year.
- Final Budget Book is printed and posted online after Council approval.
- The Draft Capital Improvement Plan is generated.



#### **Finalization**

MAY

• The City's 5 year Financial Plan is prepared as a planning tool to project future funding requirements.

#### JUNE

- The City's Tax Budget is prepared and submitted to the County to assure that the appropriate property tax levy is established and that the apportionment of local government funds is distributed.
- The Final Budget Book submitted to GFOA for the Distinguished Budget Book Award.

#### THROUGH THE YEAR AS REQUIRED

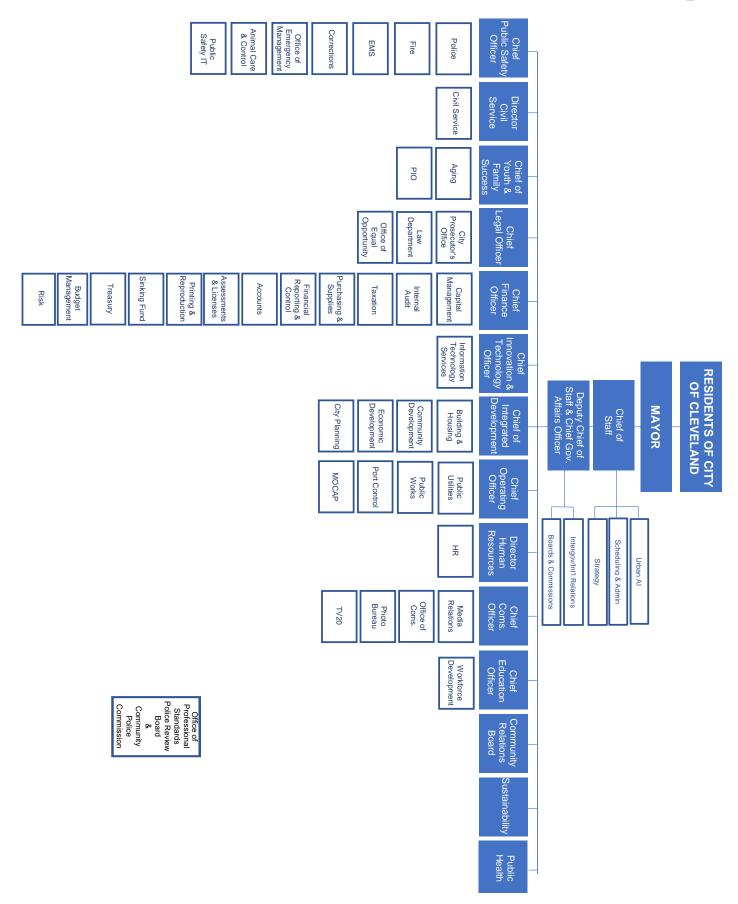
#### CERTIFICATE / AMENDED CERTIFICATE OF RESOURCES

• The Certificate of Estimated Resources is revised as additional revenue sources are realized throughout the year and submitted to the County which issues a new certificate permitting the City to increase appropriations to the level of the additional revenue.



# The Big 3 Southeast Side Public Safety and Violence Prevention Additional Priorities Housing Education and Workforce Innovation Quality Job Growth Sustainability and Environmental Justice Neighborhood Vitality Population Health







To the Mayor, Members of Cleveland City Council, and Residents of the City of Cleveland:

The 2024 Mayor's Estimate, which provides funding necessary for the operations of the City, totals \$2.06 billion, of which \$778.7 million is allocated for General Fund operating expenses.

I am pleased to report that for the second year in a row, the Mayor's Estimate includes a structurally balanced budget. A structurally balanced budget, a notable achievement, is possible for Fiscal Year 2024 thanks to modest but consistent revenue growth, a continuation of last year's efforts to strategically budget staffing levels, and the use of \$17 million from the City's Payroll Reserve Fund to cover the costs of a 27th pay period occurring in 2024. Four years after the worst fiscal shock in recent memory, the City's financial condition is healthy and stable.

Financial stability is the foundation of the City services that residents depend on and expect from their local government, ensuring that residents are safe from harm, waste is collected on time, streets are clean and free of hazards, and that neighborhoods enjoy enriching programs and services. A structurally balanced budget allows the City of Cleveland to make strategic investments to enhance City services and create the conditions for residents and businesses to thrive. Major investments made possible with the fiscal stability provided by a structurally balanced budget include paid parental leave for employees, investments in public safety, full-time security at all Neighborhood Recreation and Resource Centers, additional funding for the tree-damaged-sidewalk program, and additional resources to support the Department of Economic Development's efforts to grow the City's economy.

The City's post-pandemic recovery and ability to present a structurally balanced budget is a testament to the strength and resilience of Cleveland's economy. As of the end of November 2023, the City's labor market continued its steady post-pandemic recovery expanding 8.1% since November 2020 and unemployment was at its lowest recorded level since 1990. These employment figures are key to the City's modest yet steady 3.3 percent income tax revenue growth in 2023. As with any forecast, there is no guarantee growth will continue but conservative estimates project a 2024 growth rate of 2.75 percent using the historical average growth rate for income tax since 2001. In addition to income tax revenue growth, we project property tax, admissions tax, hotel tax, and interest earnings, among other sources of revenue, to increase modestly in 2024.

Despite the steady revenue growth of the past several years, expenses continue to rise and uncertainty and risks continue to impact City operations. Supply chain constraints; inflationary pressures on the costs of labor, supplies, and services; political uncertainty at the federal level; conflicts in Europe and the Middle East; and climate change are matters of global importance that affect us locally. Though less acute than in prior years, both population decline and the persistence of remote work continue to act as a drag on the City's fiscal health. Despite these risks, I remain confident in the City's near- and long-term stability because of the City's record of strong fiscal management and the relative strength of our local economy.

In 2023, there was a high level of interest in the City's budget and the process by which we develop, adopt, and implement the budget. To promote broader civic engagement with the budget process, the Finance Department held its first-ever series of seven community budget meetings. Attendees of these meetings—held in Wards 1, 3, 13, 15, and 17—received a high-level overview of the City's revenues and expenses and the process of developing the budget, and had the opportunity to ask any questions they had about the City's finances. At the end of these sessions, attendees participated in an exercise in which they used stickers to identify what City functions they would prioritize given finite resources. Resident participation and insights from these sessions were invaluable. We will continue to hold community meetings to make the budgeting process more understandable and accessible.

Community engagement is only one facet of our efforts to make the City's budget more transparent and effective. To make the budget document more concise and easier to understand, the Mayor's Estimate now includes this letter, an organizational chart and mission statement for each division, and a streamlined description of each division's responsibilities. To improve operational effectiveness of the budget, for the first time the 2024 Mayor's Estimate includes budgeted vacancies in the Non-Departmental division—known as the "Vacancy Pool." The Vacancy Pool will provide flexibility to hire and deploy staff across the general fund to meet current operational needs. The importance of this kind of flexibility cannot be overstated given the dynamic environment in which the City operates. Finally, staffing sheets have been simplified to better align with how the City operates.

The City continues to make key American Rescue Plan Act ("ARPA") investments in a variety of near- and long-term initiatives to revitalize the City. In 2021, the City allocated and/or advanced about \$60 million toward strategic priorities and \$108 million towards revenue recovery. In 2022, the City allocated and/ or advanced approximately \$110 million to about 17 projects. In 2023, the City made some of its most ambitious investments to date, allocating and/or advancing roughly \$225 million to more than 40 projects in priority areas including but not limited to: economic recovery, violence prevention, digital equity, and neighborhood amenities. More information on ARPA investments is available on the mayor's website under the Initiatives section ("Mayor Bibb's Rescue & Transformation Plan").

Implementing these projects requires a tremendous amount of work across City Hall. I am grateful for the leadership of the Mayor's Office and City Council to advance this important work, and for the staff of the various departments and divisions responsible for its implementation. I am particularly appreciative of the dedicated professionals of the Law and Finance departments who play an important role in advancing each and every one of these priorities. This "all-of-City-Hall" commitment has helped ensure that we administer the \$511 million of ARPA funds the City received from the federal government responsibly, effectively, and efficiently.

I am grateful for the staff in the Department of Finance and the Office of Budget and Management for preparing this budget. Thank you to the departments and divisions for their collaboration as well.

The Department of Finance looks forward to another successful year in pursuit of responsible and effective stewardship of City funds.

Respectfully.

Ahmed A. Abonamah Director, Department of Finance

#### **EXECUTIVE SUMMARY**

The Long-Term Financial Plan (LTFP) is a document that helps guide the City's budgeting processes to provide high quality service to every resident, business and visitor by creating structural balance in the City's budget resulting in a sustainable economic future for the City.

To achieve this goal, this plan will:

- Help identify and prepare a thorough analysis of, and insights into, issues that impact the City's financial condition over the next five years.
- Investigate and propose cash flow strategies required to manage future adversity.
- Support the preparation of the City's yearly Tax Budgets, which are due to the Cuyahoga County Budget Commission.

The City of Cleveland revises its Long-Term Financial Plan (LTFP) on an annual basis as part of its ongoing strategic planning efforts. The current summary presented is limited to the General Fund as it accounts for a high proportion of discretionary expenditures and revenue.

#### THE PLAN

The City's LTFP ensures that the City's finances are managed in an acceptable manner that provides for the delivery of quality services while controlling costs and preserving current City workforce levels. The financial is built on and includes a number of financial projections and forecasts of the present and future. Expenses and revenues are examined to project how they may fluctuate due to outside forces and internal decisions. The scope of this plan includes:

- · Provide a transparent account of City's financial position to the community.
- Identify the financial opportunities and challenges confronting the City.
- Provide a basis for sound and strategic decision making.
- · Achieve good financial health for the City.

Key Components of the Long Term Financial Plan are:

- Structurally Balanced Budgets (SBB)
- · Debt / Investment Plan
- Ongoing 5 Year Forecasts

#### Structurally Balanced Budget (SBB)

The City of Cleveland developed and adopted a Structurally Balanced Budget (SBB) policy, per GFOA, to ensure that recurring revenues (the portion of government revenues expected to continue each year) are equal to its recurring expenditures (ongoing expenses items appear in the budget each year) in the adopted budget.

The hierarchy below identifies and defines basic SBB guiding principles and key elements adopted by the City at each government level in considering the development of its formal SBB policy.

#### Mayor's Goals:

- · Quality Service
- Customer Service
- Efficiency through technology

#### Finance Department Goals:

- Professional financial management services
- Protect the fiscal integrity of the City by maximizing the collection of revenue
- Monitor the efficient allocation
- Expend funds necessary to support municipal operations
- Judiciously invest public funds.

#### Office of Budget and Management Goals:

- Fully develop a formal 3 Year "Long Term Financial Plan" used to identify opportunities for achieving financial sustainability.
- Develop and implement a Structurally Balanced Budget Policy for the City of Cleveland eliminating YOY deficits.

Draft SBB guiding principles to be considered for the LTFP are:

- The SBB plan and processes are based on solid financial principles.
- The SBB budget must support future financial sustainability.

There are many challenges to a SSB. One of the major issues affecting the City of Cleveland is that revenue has not kept pace with the increase in expenses, especially in the area of wages, benefits, health care, fuel and utilities.

#### **Debt/Investment Policy**

The Director of Finance adopted a Debt / Investment Policy which governs the investment activities of the Treasurer's Office of the City of Cleveland. It is applicable to all monies of the City of Cleveland under the custody and control of the Division of Treasury. Any practice not clearly authorized under this policy is prohibited. This policy ensures prudent management of public funds, conforms with Chapter 178 of the Codified Ordinances of the City of Cleveland, makes operating and capital funds available when needed, and secures competitive investment returns with comparable funds and financial market indices.

City debt is only undertaken when project revenues or specific resources are guaranteed and sufficient to service the debt over its life. City debt is not issued for periods exceeding the useful life of the project to be financed. These guidelines ensure that the City maintains the highest possible credit ratings without compromising delivery of basic services.

The Ohio Revised Code also requires that the net debt of a municipal corporation shall not exceed 10.5% of the assessed value of all property in the municipal corporation as listed and assessed for taxation. As of 2015, the City had limited capacity under the indirect debt limitation to issue additional unvoted debt.

#### **Long-Term Financial Plan**



#### **Five Year Forecast**

Each year, the City of Cleveland updates its five-year plan to meet its legal obligation to present a Tax Budget to the County, which demonstrates the need to produce property tax revenues to cover the estimated expenditures for the budget year.

There are several assumptions used to project the long term financial results of the City. The key assumptions are:

- Existing service levels are maintained throughout the plan.
- The Consumer Price Index (CPI) is estimated to increase by 2% and, in general, future expenses and revenues have been calculated to reflect this increase.
- · Salary and wage increases are estimated to remain flat.

#### Monitoring/Evolution of Performance Measures

The City of Cleveland collects, analyzes and reports information to measure the performance of the Long-Term Financial Plan. The LTFP focuses on the collection and standardization of a few core performance measures to assess and evaluate the identified processes and strategies of this plan. The City uses these data sources as major performance indicators:

- Monthly Operational Analysis: the Office of Budget and Management develops and standardizes methods to improve and monitor the efficiency and effectiveness of assigned functions. Staff identify funding gaps, prepare status reports, and present findings for review and decision making.
- Monthly Financial Economic Analysis: The Office of Budget and Management tracks and reports the status of financial and economic indicators for the City of Cleveland. Staff publish accurate, reliable, and timely data, including strengths, weaknesses, and forecast risks, at the municipal and regional level for review and decision making.
- **Urban Analytics and Innovation:** the Office of UAI performs additional operational data analysis of departmental outputs. Staff collect, clean, and run analyses to give new insight into key performance indicators for review and decision making.
- 311 Call Center: Residents may report non-emergency complaints to the call center and receive immediate assistance or be assigned a complaint number. 311 is available 24 hours a day, 7 days a week. While 311 increases accessibility and service delivery to residents, it also captures valuable data that can help identify weaknesses and establish priorities.

As part of the LTFP, the Budget Office now requires Department requests to be linked to performance measures to better understand expected results or improvements.

#### Conclusion

The fundamental objectives of the City of Cleveland's LTFP processes are to understand and to respond proactively to the internal and external financial environment and be as prepared as possible to deal with unexpected changes.

The LTFP is an important element in the city's long-term growth and operating blueprint. The processes, goals, and strategies introduced in the LTFP will help reduce the effects of the normal cyclical fluctuations in city revenues and expenses, thereby ensuring sustained essential city services and funded growth-related requirements.

#### **Long-Term Financial Plan**



The plan should be seen as a realistic communications vehicle for city administrators, policy makers, and staff for the delivery of future financial strategies on behalf of the community.

This plan will be reviewed and revised on an annual basis and updated as a result of direct changes in the financial status, socio economic environment, or internal factors of the City.

#### **Expense Forecast**

	2024	2025	2026	2027	2028	2029
	BUDGET	ESTIMATE	ESTIMATE	ESTIMATE	ESTIMATE	ESTIMATE
SALARIES	392,545,316	377,885,911	377,808,873	377,808,873	377,808,873	377,808,873
EMPLOYEE BENEFITS	169,973,984	169,893,932	173,291,811	178,490,565	183,845,282	189,360,640
TOTAL PERSONNEL & RELATED EXPENSES	562,519,300	547,779,843	551,100,684	556,299,438	561,654,155	567,169,513
OTHER TRAINING & PROFESSIONAL DUES	3,175,186	3,238,690	3,303,464	3,369,533	3,436,923	3,505,662
UTILITIES	24,538,269	25,274,417	26,032,650	26,813,629	27,618,038	28,446,579
CONTRACTUAL SERVICES	71,919,119	73,357,501	74,824,651	76,321,144	77,847,567	79,404,519
MATERIALS & SUPPLIES	8,347,589	8,514,541	8,684,832	8,858,528	9,035,699	9,216,413
MAINTENANCE	14,551,112	14,842,134	15,138,977	15,441,756	15,750,592	16,065,603
CLAIMS, REFUNDS, MAINTENANCE	5,800,800	5,916,816	6,035,152	6,155,855	6,278,972	6,404,552
INTERDEPARTMENTAL SERVICE CHARGES	30,938,420	31,557,188	32,188,332	32,832,099	33,488,741	34,158,516
INTERFUND SUBSIDIES	53,019,487	54,610,072	56,248,374	57,935,825	59,673,900	61,464,117
CAPITAL	3,879,895	-	-	-	-	-
DEBT SERVICE						
TOTAL OTHER	216,169,877	217,311,358	222,456,432	227,728,371	233,130,433	238,665,960
TOTAL GENERAL FUND	778,689,177	765,091,201	773,557,116	784,027,808	794,784,587	805,835,473

#### Revenue Forecast

	2024	2025	2026	2027	2028	2029
	BUDGET	ESTIMATE	ESTIMATE	ESTIMATE	ESTIMATE	ESTIMATE
CHARGES FOR SERVICES	30,841,000	31,457,820	32,086,976	32,728,716	33,383,290	34,050,956
FINES, FORFEITURES & SETTLEMENTS	7,274,364	7,419,851	7,568,248	7,719,613	7,874,006	8,031,486
GRANT REVENUE	1,916,666	1,954,999	1,994,099	2,033,981	2,074,661	2,116,154
LICENSES & PERMITS	25,254,260	25,759,345	26,274,532	26,800,023	27,336,023	27,882,744
MISCELLANEOUS	28,669,011	29,242,391	29,827,239	30,423,784	31,032,260	31,652,905
OTHER SHARED REVENUE	16,185,000	16,508,700	16,838,874	17,175,651	17,519,165	17,869,548
PROPERTY TAX	46,102,745	47,024,800	47,965,296	48,924,602	49,903,094	50,901,156
SALE OF CITY ASSETS	-	0	0	0	0	0
STATE & LOCAL GOVERNMENT FUND	30,836,302	31,761,391	32,714,233	33,695,660	34,706,530	35,747,725
TRANSFERS IN	21,500,000	0	0	0	0	0
OTHER TAXES	48,916,714	49,895,048	50,892,949	51,910,808	52,949,024	54,008,005
INCOME TAX	492,851,495	502,708,525	512,762,695	523,017,949	533,478,308	544,147,874
INTEREST EARNING/INVESTMENT INCOME	28,958,583	28,958,583	28,958,583	28,958,583	28,958,583	28,958,583
TOTAL GENERAL FUND	779,306,140	772,691,454	787,883,724	803,389,372	819,214,944	835,367,136

#### **Capital Improvement Plan and Budget**



#### I. Capital Improvement Questions and Answers

#### What is a Capital Improvement Program?

A capital improvement program forecasts a community's infrastructure, facility and equipment needs, and creates a strategy for funding and implementing projects designed to address those needs.

#### What are Capital Projects?

Capital projects are the "bricks and mortar" portion for the development and revitalization of Cleveland. Capital projects include public assets ranging from roads and parks to police squad cars and information technology. Capital projects provide a public benefit and have a useful life of many years.

#### Does the City's Capital Improvement Plan impact the Operating Budget?

No. The Capital Budget funds major improvements to City facilities, infrastructure and equipment and is based on the needs identified by the three year Capital Improvement Plan. The Capital Budget is funded through debt issuance, Restricted Income Tax funds and grants. The City's Operating Budget covers day-to- day expenses and expenses related to delivery of service. Capital Budgets operate based upon the length of a project and multi-year budgeting, as opposed to the Operating Budget which is appropriated on an annual basis.

#### **How Does the City Prioritize Capital Projects?**

A Capital Planning Committee reviews all potential capital projects, with a particular focus on projects proposed for the upcoming year. The Capital Planning Committee is led by the Chief Operating Officer and includes the:

- Chief of Integrated Development;
- City Planning Director;
- Director of Mayor's Office of Capital Projects;
- Finance Director
- · Capital Budget Manager;
- Director of Sustainability

The Committee uses financial forecasts provided by the Department of Finance to determine how much funding is likely to be available in each of the three years included in the Plan.

Capital project requests are evaluated based primarily on their consistency with the Citywide Plan and their potential for making Cleveland a safer, healthier and more economically vibrant community. While the City has created comprehensive planning documents in the past, the Connecting Cleveland 2020 Citywide Plan adopted in 2007 was the first plan that had a direct and controlling influence on the City's Capital Budget. This allowed the City to strategically invest its limited capital dollars, rather than making funding decisions on a year-to-year or even a project-by-project basis.

When completed, the first draft of the Capital Plan is presented for review to the City Planning Commission, City Council and Cleveland's citizens. Suggestions received from the community are then used to create a final draft that addresses the City's capital needs and reflects the priorities of Cleveland's citizens and businesses.



# If a project is included in the Capital Improvement Plan, is it guaranteed that the project will be funded in the year that it is listed?

Projects listed in the first year of the Capital Plan are adopted as part of that year's Capital Budget. The inclusion of a project in later years signifies that there is a need for the project. However, these later year projects are less certain of receiving funding in their respective scheduled years.

As discussed below in the section "Bond Capacity and the Three Year Capital/ Improvement Program," projects listed in the years 2026-2027 have about a one out of three chance of receiving funding in the year for which they are listed.

## Does the City have to raise taxes in order to implement the Capital Improvement Plan?

No. The Capital Improvement Program utilizes a combination of existing City resources and the issuance of general obligation and revenue bonds to fund capital projects. The City's investment is then used to leverage additional resources from the state and federal governments, as well as from private sources.

# How does the City ensure that projects will be implemented on time and within budget?

The Mayor's Office provides city departments and partner agencies with assistance in order to ensure that capital projects are completed on time, within budget and in compliance with all applicable laws and regulations.

#### II. General Obligation Bond Capacity

In creating a Capital Improvement Program, the needs of the City must be balanced with available dollars.

#### Legal Limitations on General Obligation Bond Capacity

State laws restrict municipalities from incurring debt that is not voted on and approved by the residents of the municipalities. Without voter approval, property owners may not be taxed more than 10 mills (the "inside millage"). The Ten Mill maximum amount is allocated to a number of overlapping taxing subdivisions pursuant to a statutory formula. In summary, the requirements for using this "inside millage" include:

- Ad valorem property taxes for the payment of debt service on all unvoted debt of the combined overlapping subdivisions (city, county, schools, library, RTA) cannot exceed 10 mills:
- 10 mills is the maximum aggregate millage that can be levied without voter approval on any single piece of property;
- Only the City, County, and the various school Districts (Cleveland, Shaker and Berea) can levy ad valorem property taxes within the 10 mill limit;
- 10 Mill is calculated for the year in which the debt service for all the overlapping jurisdictions is highest;
- It is calculated by dividing the debt service needed in a year for the jurisdiction into the assessed valuation of the jurisdiction.
- There are two factors affecting the City's ability to issue general obligation bond debt: 1) The amount of combined debt which has been issued by the overlapping jurisdictions, primarily the City; and 2) The assessed valuation of the City.

#### **Capital Improvement Plan and Budget**



#### Bond Capacity and the Three Year Capital Improvements Program

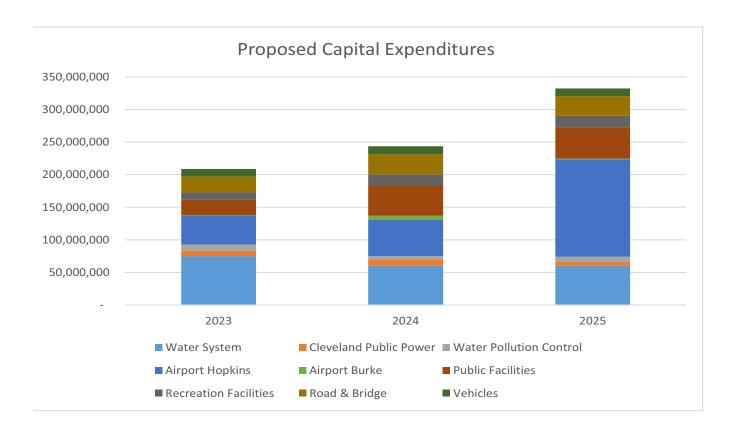
Our Finance Department is conservatively advising that recent events may limit the City's general obligation bond capacity in the years 2024-2030 to an annual range of \$50 million.

However, our multi-year Capital Improvement Program shows the following project needs in future years of the Plan:

- \$66 million in year 2025;
- \$66 million in year 2026;
- \$65 million in year 2027; and

We are showing these higher totals in our plan for several reasons.

**State and Federal Stimulus Moneys:** We do not think we have seen the last of federal and state injections of stimulus moneys. Assuming these opportunities arise, we want to be ready to respond with well-conceived, shovel-ready projects. We will have to take some risks in paying for designs of projects for which construction funding is not yet assured, but we believe such risks are appropriate in the impending three-year economy.



#### **Projected Fund Balance at Year End**



The fund structure makes it difficult to define the City's budget because each fund has its own budget. Fund Balance is defined as the balance in the fund remaining from all revenues, expenditures and carryover funds that are subject to future appropriation.

The following table provides projected balances for part of the City's operating funds.

	REVENUE	E	XPENDITURES	Ì	EXCESS/ DEFICIENCY) OF REVENUE OVER EXPENDITURES	BALANCE BEGINNING	ENDING
GENERAL FUND							
General Fund	\$ 779,306,140	\$	778,689,177	\$	616,963	\$ 46,329,772	\$ 46,946,735
SPECIAL REVENUE FUNDS							
Street Maint & Construction *	\$ 43,816,574	\$	42,926,600	\$	889,974	\$ 170,250	\$ 1,060,224
Cleveland Stadium*	14,900,000		15,898,532		(998,532)	24,754,436	\$ 23,755,904
	\$ 58,716,574	\$	58,825,132	\$	(108,558)	\$ 24,924,686	\$ 24,816,128
ENTERPRISES							
MAJOR							
Water	\$ 345,435,242	\$	382,916,888	\$	(37,481,646)	\$ 156,670,090	\$ 119,188,444
Water Pollution Control	38,570,312		42,105,590		(3,535,278)	25,256,464	\$ 21,721,186
Cleveland Public Power	213,159,743		213,908,556		(748,813)	30,578,187	\$ 29,829,374
Airport-General Operations	185,415,029		185,415,029		-	101,448,839	\$ 101,448,839
	\$ 782,580,326	\$	824,346,063	\$	(41,765,737)	\$ 313,953,580	\$ 272,187,843
SMALL							
Cemeteries*	\$ 2,131,799	\$	2,145,871	\$	(14,072)	\$ 14,073	\$ 1
Golf*	2,211,290		2,568,190		(356,900)	356,901	\$ 1
Parking Facilities*	9,329,195		9,507,816		(178,621)	178,622	\$ 1
Public Auditorium*	3,333,865		3,361,457		(27,592)	27,592	\$ 0
West Side Market*	1,870,752		1,999,717		(128,965)	128,965	\$ 0
•	\$ 18,876,901	\$	19,583,051	\$	(706,150)	\$ 706,153	\$ 3
AGENCY FUND							
Central Collection Agency	\$ 13,822,864	\$	14,156,471	\$	(333,607)	\$ 789,840	\$ 456,233
Less: Interfund Subsidies from GF	\$ 34,877,133	\$	34,877,133	\$	-	\$ -	\$ -
NET CITY OF CLEVELAND OPERATING BUDGET FOR 2024	\$ 1,618,425,672	\$	1,660,722,761	\$	(42,297,089)	\$ 386,704,031	\$ 344,406,942

<sup>\*</sup> Includes General Fund Subsidy

Summary of Financial Sources and Uses- All Annually Appropriated Funds

						Gover	nmental Funds	;						
			General Fund			Special Revenue Fund				Debt Service Fund				
		2022	2023	2024		2022	2023	2024		2022	2023		2024	
		Actual	Unaudited	Budge	et	Actual	Unaudited	Budget		Actual	Unaudited		Budget	
Financial Sources														
Charges for Services	\$	33,431,725	\$ 28,246,708	\$ 30,84	1,000	\$ 262,889	\$ 258,280 \$	5,285,000	\$	-	\$ -	\$	-	
Fines, Forfeitures & Settlements		6,545,033	7,070,618	7,27	4,364	-	-	-		-	-		-	
Grant Revenue		217,935,893	142,554,937	1,91	6,666	-	-	-		-	-		-	
Licenses & Permits		23,316,528	23,515,381	25,25	4,260	544,756	396,603	895,200		-	-		-	
Miscellaneous		28,053,395	27,791,590	28,66	9,011	175,289	2,981	400		376,620	173,755	,	473,000	
Other Shared Revenue														
CAT Tax						-	-	-		-				
Property Tax- State Subsidy		3,794,359	3,780,429		0,000	-	-	-		1,974,231	1,964,445	,	1,950,000	
Cigarette & Liquor Tax		482,517	914,802	87	0,000	-	-	-		-	-		-	
Sin Tax		-	-		-	4,669,484	4,566,882	4,000,000		-	-		-	
Casino		11,240,417	11,301,813	11,75		-				-	-		-	
Other	$\vdash$	58,970	75,288		5,000	17,908,353	17,888,301	18,074,405	╙	-	-		-	
	\$	15,576,263	\$ 16,072,332	\$ 16,18	5,000	\$ 22,577,837	\$ 22,455,183	22,074,405	\$	1,974,231	\$ 1,964,445	\$	1,950,000	
Property Tax	1	44,868,430	45,241,273	\$ 46,10	2.745	-	-			23,243,464	\$ 23,545,375	\$	22,021,733	
Sale of City Assets		,000,-30	439,230	Ç 40,10.	_,, ¬3	-	-	. I			÷ 25,545,575	. ,	,021,733	
State and Local Government Fund	1	31,125,940	32,000,064	30,83	6.302	-	-	. I		_	-		_	
Transfers In		8,542	212,676	21,50	,	138,012,612	31,584,200	31,276,569		14,238,955	11,820,873	;	11,746,254	
Income Tax		463,416,303	478,640,906	492,85	· .	57,927,038	59,830,113	60,900,000		44,688,360	47,592,415		45,825,983	
Investment Income	1	8,389,870	28,832,383	28,95		1,678,150	4,230,415	1,110,000		693,490	2,892,589		2,092,090	
Other Taxes		0,505,070	20,002,000	20,55	0,505	1,0,0,100	.,250, 125	1,110,000		033,130	2,032,303		2,052,050	
Admission Tax		17,290,526	20.894.517	23.56	4.918	_	_	-		-	_		-	
Motor Vehicle License Tax		2,476,829	2,735,457	.,	7,245	_	_	-		-	_		_	
Parking Tax		13,588,985	15,011,094	15,35		_	_	-		-	_			
Electric Excise Tax		,,,,,,,,,,,,,,,,,,,,,,,,,,,,,,,,,,,,,,,	,,,,,,,,,,,,,,,,,,,,,,,,,,,,,,,,,,,,,,,	.,	,	-	-	-		-	-		-	
Hotel Tax		6,663,968	7,107,150	7,20	0,000	-	-	-		-	-		-	
Other		15,451	18,478	1	6,000	-	-	-		-	-		-	
	\$	40,035,759	\$ 45,766,696	\$ 48,91	6,714	\$ - 5	\$ - <b>\$</b>	<del>-</del>	\$	-	\$ -	\$	-	
Premium on Bond		-	-		-	-	-	-		-	-		-	
Proceeds From Sale of Debt		-	-		-	-	-	-		-	-		-	
Total Financial Sources	\$	912,703,681	\$ 876,384,793	\$ 779,30	6,140	\$ 221,178,571	\$ 118,757,775	121,541,574	\$	85,215,120	\$ 87,989,452	\$	84,109,060	
	上								L					
Financial Uses														
Salaries and Wages	\$	340,425,161		\$ 392,54	,	\$ 16,457,674		18,274,448	\$	-	\$ -	\$	-	
Benefits		139,642,780	145,015,026	169,97	,	4,694,657	5,322,212	6,049,046		-	-		-	
Other Training and Professional Dues	1	1,176,167	2,144,606 22,930,031		5,186	3,190	14,913	-		-	-		-	
Utilities		22,727,977		24.53	8,269						-		-	
Cambridge Cambridge					0.110	329,693	314,195	453,586		-				
Contractural Services		58,509,309	57,793,993	71,91	· .	3,209,217	3,286,769	3,451,186		-	-		-	
Materials & Supplies		58,509,309 5,900,849	57,793,993 5,783,895	71,91 8,34	7,589	3,209,217 3,999,257	3,286,769 4,226,499	3,451,186 4,810,178		-	-		-	
Materials & Supplies Maintenance		58,509,309 5,900,849 11,380,597	57,793,993 5,783,895 11,885,177	71,91 8,34 14,55	7,589 1,112	3,209,217 3,999,257 230,361	3,286,769	3,451,186 4,810,178 69,450			-		-	
Materials & Supplies Maintenance Claims, Refunds Maintenance		58,509,309 5,900,849 11,380,597 7,713,882	57,793,993 5,783,895 11,885,177 9,507,146	71,91 8,34 14,55 5,80	7,589 1,112 0,800	3,209,217 3,999,257 230,361 1,000	3,286,769 4,226,499 55,555	3,451,186 4,810,178 69,450 5,000		-	- - -		- - -	
Materials & Supplies Maintenance Claims, Refunds Maintenance Interdepartmental Service Charges		58,509,309 5,900,849 11,380,597 7,713,882 27,441,390	57,793,993 5,783,895 11,885,177 9,507,146 27,621,577	71,91 8,34 14,55 5,80 30,93	7,589 1,112 0,800 8,420	3,209,217 3,999,257 230,361 1,000 4,136,032	3,286,769 4,226,499 55,555 - 6,373,799	3,451,186 4,810,178 69,450 5,000 5,907,385		- - -	- - - -		-	
Materials & Supplies Maintenance Claims, Refunds Maintenance Interdepartmental Service Charges Transfers Out		58,509,309 5,900,849 11,380,597 7,713,882 27,441,390 376,145,237	57,793,993 5,783,895 11,885,177 9,507,146 27,621,577 195,161,987	71,91: 8,34 14,55: 5,80: 30,93: 53,01:	7,589 1,112 0,800 8,420 9,487	3,209,217 3,999,257 230,361 1,000 4,136,032 48,483,176	3,286,769 4,226,499 55,555 - 6,373,799 49,082,014	3,451,186 4,810,178 69,450 5,000 5,907,385 71,975,000		-	-		-	
Materials & Supplies Maintenance Claims, Refunds Maintenance Interdepartmental Service Charges Transfers Out Capital Outlay		58,509,309 5,900,849 11,380,597 7,713,882 27,441,390	57,793,993 5,783,895 11,885,177 9,507,146 27,621,577	71,91: 8,34 14,55: 5,80: 30,93: 53,01:	7,589 1,112 0,800 8,420	3,209,217 3,999,257 230,361 1,000 4,136,032 48,483,176 27,081,624	3,286,769 4,226,499 55,555 - 6,373,799 49,082,014 38,592,876	3,451,186 4,810,178 69,450 5,000 5,907,385 71,975,000 26,854,853		- - - - - - - 82 058 079	- - - - - - - - - - - - - - - - - - -	1	- - - - - - - - - - - - - - - - - - -	
Materials & Supplies Maintenance Claims, Refunds Maintenance Interdepartmental Service Charges Transfers Out Capital Outlay Debt Service		58,509,309 5,900,849 11,380,597 7,713,882 27,441,390 376,145,237 7,206,142	57,793,993 5,783,895 11,885,177 9,507,146 27,621,577 195,161,987 38,804,953	71,91: 8,34 14,55: 5,80: 30,93: 53,01:	7,589 1,112 0,800 8,420 9,487	3,209,217 3,999,257 230,361 1,000 4,136,032 48,483,176	3,286,769 4,226,499 55,555 - 6,373,799 49,082,014	3,451,186 4,810,178 69,450 5,000 5,907,385 71,975,000		- - - - - - 82,058,079	- - - - - - 86,532,240	)	- - - - - - 90,589,192	
Materials & Supplies Maintenance Claims, Refunds Maintenance Interdepartmental Service Charges Transfers Out Capital Outlay	Ś	58,509,309 5,900,849 11,380,597 7,713,882 27,441,390 376,145,237	57,793,993 5,783,895 11,885,177 9,507,146 27,621,577 195,161,987 38,804,953 - 159,464	71,91: 8,34 14,55: 5,80: 30,93: 53,01:	7,589 1,112 0,800 8,420 9,487 9,895	3,209,217 3,999,257 230,361 1,000 4,136,032 48,483,176 27,081,624 2,102,114	3,286,769 4,226,499 55,555 - 6,373,799 49,082,014 38,592,876 961,611	3,451,186 4,810,178 69,450 5,000 5,907,385 71,975,000 26,854,853	Ś	82,058,079	86,532,240		90,589,192	
Materials & Supplies Maintenance Claims, Refunds Maintenance Interdepartmental Service Charges Transfers Out Capital Outlay Debt Service Expenditure Recovery	\$	58,509,309 5,900,849 11,380,597 7,713,882 27,441,390 376,145,237 7,206,142	57,793,993 5,783,895 11,885,177 9,507,146 27,621,577 195,161,987 38,804,953	71,91 8,34 14,55 5,80 30,93 53,01 3,87	7,589 1,112 0,800 8,420 9,487 9,895	3,209,217 3,999,257 230,361 1,000 4,136,032 48,483,176 27,081,624 2,102,114	3,286,769 4,226,499 55,555 - 6,373,799 49,082,014 38,592,876 961,611	3,451,186 4,810,178 69,450 5,000 5,907,385 71,975,000 26,854,853 800,000	\$	· · ·	· · ·		· · ·	
Materials & Supplies Maintenance Claims, Refunds Maintenance Interdepartmental Service Charges Transfers Out Capital Outlay Debt Service Expenditure Recovery	\$	58,509,309 5,900,849 11,380,597 7,713,882 27,441,390 376,145,237 7,206,142	57,793,993 5,783,895 11,885,177 9,507,146 27,621,577 195,161,987 38,804,953 - 159,464	71,91 8,34 14,55 5,80 30,93 53,01 3,87	7,589 1,112 0,800 8,420 9,487 9,895	3,209,217 3,999,257 230,361 1,000 4,136,032 48,483,176 27,081,624 2,102,114	3,286,769 4,226,499 55,555 - 6,373,799 49,082,014 38,592,876 961,611	3,451,186 4,810,178 69,450 5,000 5,907,385 71,975,000 26,854,853 800,000	\$	· · ·	· · ·		· · ·	
Materials & Supplies Maintenance Claims, Refunds Maintenance Interdepartmental Service Charges Transfers Out Capital Outlay Debt Service Expenditure Recovery Total Financial Uses	\$	58,509,309 5,900,849 11,380,597 7,713,882 27,441,390 376,145,237 7,206,142 - 330 998,269,821	57,793,993 5,783,895 11,885,177 9,507,146 27,621,577 195,161,987 38,804,953 	71,91 8,34 14,55 5,80 30,93 53,01 3,87	7,589 1,112 0,800 8,420 9,487 9,895 - - - - 9,177	3,209,217 3,999,257 230,361 1,000 4,136,032 48,483,176 27,081,624 2,102,114 - \$ 110,727,995	3,286,769 4,226,499 55,555 - 6,373,799 49,082,014 38,592,876 961,611 - \$ 125,939,367	3,451,186 4,810,178 69,450 5,000 5,907,385 71,975,000 26,854,853 800,000	\$	· · ·	· · ·			
Materials & Supplies Maintenance Claims, Refunds Maintenance Interdepartmental Service Charges Transfers Out Capital Outlay Debt Service Expenditure Recovery Total Financial Uses  Decertifications	\$	58,509,309 5,900,849 11,380,597 7,713,882 27,441,390 376,145,237 7,206,142 - 330 998,269,821	57,793,993 5,783,895 11,885,177 9,507,146 27,621,577 195,161,987 38,804,953 	71,91 8,34 14,55 5,80 30,93 53,01 3,87	7,589 1,112 0,800 8,420 9,487 9,895 - - - - 9,177	3,209,217 3,999,257 230,361 1,000 4,136,032 48,483,176 27,081,624 2,102,114 - \$ 110,727,995	3,286,769 4,226,499 55,555 - 6,373,799 49,082,014 38,592,876 961,611 - \$ 125,939,367	3,451,186 4,810,178 69,450 5,000 5,907,385 71,975,000 26,854,853 800,000	\$	· · ·	· · ·			
Materials & Supplies Maintenance Claims, Refunds Maintenance Interdepartmental Service Charges Transfers Out Capital Outlay Debt Service Expenditure Recovery Total Financial Uses  Decertifications	\$	58,509,309 5,900,849 11,380,597 7,713,882 27,441,390 376,145,237 7,206,142 - - 330 <b>998,269,821</b> 2,132,103	57,793,993 5,783,895 11,885,177 9,507,146 27,621,577 195,161,987 38,804,953 - 159,464 \$ 879,656,723	71,91 8,34 14,55 5,80 30,93 53,01 3,87	7,589 1,112 0,800 8,420 9,487 9,895 - - - 9,177	3,209,217 3,999,257 230,361 1,000 4,136,032 48,483,176 27,081,624 2,102,114 - \$ 110,727,995 \$	3,286,769 4,226,499 55,555 - 6,373,799 49,082,014 38,592,876 961,611 - \$ 125,939,367 38,076 -	3,451,186 4,810,178 69,450 5,000 5,907,385 71,975,000 26,854,853 800,000	\$	· · ·	· · ·	\$	90,589,192	
Materials & Supplies Maintenance Claims, Refunds Maintenance Interdepartmental Service Charges Transfers Out Capital Outlay Debt Service Expenditure Recovery Total Financial Uses  Decertifications Change in Receivables		58,509,309 5,900,849 11,380,597 7,713,882 27,441,390 376,145,237 7,206,142 330 <b>998,269,821</b> 2,132,103 -	57,793,993 5,783,895 11,885,177 9,507,146 27,621,577 195,161,987 38,804,953 159,464 \$ 879,656,723 1,286,712 - \$ 48,314,990	71,91: 8,34 14,55 5,80 30,93: 53,01: 3,87: \$ 778,68:	7,589 1,112 0,800 8,420 9,487 9,895 9,177	3,209,217 3,999,257 230,361 1,000 4,136,032 48,483,176 27,081,624 2,102,114 - \$ 110,727,995 285,197 - \$ 80,593,883 \$	3,286,769 4,226,499 55,555 6,373,799 49,082,014 38,592,876 961,611 - \$ 125,939,367 38,076 - \$ 191,329,656 \$	3,451,186 4,810,178 69,450 5,000 5,907,385 71,975,000 26,854,853 800,000 - \$ 138,650,132	<b>\$</b>	82,058,079 - -	\$ 86,532,240	\$		
Materials & Supplies Maintenance Claims, Refunds Maintenance Interdepartmental Service Charges Transfers Out Capital Outlay Debt Service Expenditure Recovery Total Financial Uses  Decertifications Change in Receivables Beginning Balance	\$	58,509,309 5,900,849 11,380,597 7,713,882 27,441,390 376,145,237 7,206,142 330 <b>998,269,821</b> 2,132,103 -	57,793,993 5,783,895 11,885,177 9,507,146 27,621,577 195,161,987 38,804,953 159,464 \$ 879,656,723 1,286,712 - \$ 48,314,990 \$ 46,329,772	71,91: 8,34' 14,55 5,80( 30,93: 53,01' 3,87: \$ 778,68:	7,589 1,112 0,800 8,420 9,487 9,895 9,177	3,209,217 3,999,257 230,361 1,000 4,136,032 48,483,176 27,081,624 2,102,114 - \$ 110,727,995 285,197 - \$ 80,593,883 \$	3,286,769 4,226,499 55,555 6,373,799 49,082,014 38,592,876 961,611 - \$ 125,939,367 38,076 - \$ 191,329,656 \$ 184,186,140	3,451,186 4,810,178 69,450 5,000 5,907,385 71,975,000 26,854,853 800,000 - \$ 138,650,132		82,058,079 - - 34,865,567	\$ <b>86,532,240</b> \$ 38,022,608 \$ 39,479,820	\$ \$	90,589,192 - - 39,479,820	

		Proprieta	ary Funds					Fidu	iciary Fun	d		Total		
	Enterprise Funds		Int	ernal Service Fu	nds			Ag	ency Fund			All Funds		
2022	2023	2024	2022	2023	2024		2022		2023	2024	2022	2023	20	24
Actual	Unaudited	Budget	Actual	Unaudited	Budget		Actual	u	Inaudited	Budget	Actual	Unaudited	Bud	
										-				_
\$ 681,493,240	\$ 695,170,072	\$ 754,450,938	\$ 103,839,509	\$ 111,673,293	\$ 126,036,002	\$		\$		\$ -	\$ 819,027,363	\$ 835,348,353	\$ 916	,612,940
13,098		-	-	+,,	,,,	T		•	-	-	6,558,131	7,087,448		,274,364
16,919,386		4,545,700	_						-	_	234,855,279	143,592,182		,462,366
1,349,409		900,000		630					-	-	25,210,693	25,710,602		,049,460
19,714,974		22,233,683	44,435,517	45,521,260	48,838,221		2,850,291		2,943,484	3,455,864	95,606,086	98,067,315		,670,179
-	-	-												
-	-	-	-				-		-	-	-	-		-
-	-	-	2,475	4,986			-		-	-	5,771,065	5,749,860	5	,450,000
-	-	-	-	-	-		-		-	-	482,517	914,802		870,000
-	-	-	-	-	-		-		-	-	4,669,484	4,566,882	4	,000,000
-	-	-	-	-	-		-		-	-	11,240,417	11,301,813	11,	,750,000
-	-	-	-	-	-		-		-	-	17,967,323	17,963,589	18	,139,405
\$ -	\$ -	\$ -	\$ 2,475	\$ 4,986	\$ -	\$	-	\$	-	\$ -	\$ 40,130,806	\$ 40,496,946	\$ 40	,209,405
-	\$ 1,445		-	\$ -	\$ -		-	\$	-	\$ -	\$ 68,111,894	. , ,		,124,478
496,350	552,473	490,000	-	-	-		-		-	-	496,350	991,703		490,000
-			-	-	-	1	-		-	-	31,125,940	32,000,064		,836,302
4,023,129	3,580,705	4,725,564	616,992	731,308	996,340		-		-	-	156,900,230	47,929,762		,244,727
							6,650,000		6,860,000	10,367,000	572,681,701	592,923,434		,944,478
10,496,679	26,243,159	31,856,544	234,904	813,233	37,000		335,831		1,217,787		21,828,924	64,229,566	64	,054,217
					-		-		-	-	17,290,526	20,894,517		,564,918
			-	-	-		-		-	-	2,476,829	2,735,457		,777,245
429,221		541,600	-	-	-		-		-	-	14,018,206	15,508,987		,900,151
5,935,132	5,699,494	6,000,000	-	-	-		-		-	-	5,935,132	5,699,494		,000,000
	-	(5.000.000)	-	-	-		-		-	-	6,663,968	7,107,150		,200,000
(5,231,787	, , , ,	(5,200,000)	-	-	-	_	-	_	-	-	(5,216,336			,184,000)
\$ 1,132,566	\$ 1,197,481	\$ 1,341,600	\$ -	\$ -	\$ -	\$	-	\$	-	\$ -	\$ 41,168,325	\$ 46,964,177	\$ 50,	,258,314
-	-	-	-	-	-		-		-	-	-	-		-
ć 725 620 024		- C20 F44 020	÷ 140 120 207		ć 47F 007 FC3	_	0.026.422	,	-	ć 12.022.0C4	Ć 2 442 704 722	÷ 2 004 420 644	ć 1.00F	- 224 220
\$ 735,638,831	\$ 751,231,643	\$ 820,544,029	\$ 149,129,397	\$ 158,744,710	\$ 175,907,563	\$	9,836,122	Þ	11,021,271	\$ 13,822,864	\$ 2,113,701,722	\$ 2,004,129,644	\$ 1,995	,231,230
						H								
\$ 120,843,927	\$ 121,054,169	\$ 142,962,156	\$ 6,637,362	\$ 6,828,342	\$ 8,115,952	\$	4,832,677	\$	4,651,351	\$ 6,020,861	\$ 489,196,801	\$ 513,091,654	567	,918,733
45,905,428		58,024,493	2,618,765	2,711,777	3,744,071	`	1,751,309	7	1,801,610	3,164,185	194,612,939	203,521,460		,955,779
871,050		1,340,958	7,071	12,434	37,950		16,562		10,588	17,000	2,074,040	3,147,275		,571,094
40,552,151		49,331,331	10,993,086	9,422,350	14,033,579		170,537		188,902	212,300	74,773,444	74,802,925		,569,065
66,754,027		83,376,712	8,674,574	9,564,340	11,042,354	1	1,434,212		2,152,870	2,409,500	138,581,339	148,859,550		,198,871
162,336,356		180,402,810	16,721,042	16,458,940	16,654,129		240,545		245,574	459,500	189,198,049	180,650,078		,674,206
37,532,334		54,456,291	3,148,450	3,246,512	3,783,464	1	149,576		209,405	397,400	52,441,318	59,635,762		,257,717
13,214,706	12,058,413	12,305,182	102,957,572	99,780,252	116,668,439		581,930		1,006,213	565,886	124,469,090	122,352,024	135	,345,307
37,694,958	35,769,466	44,961,239	193,446	169,542	282,959		783,071		816,319	899,839	70,248,897	70,750,703	82	,989,842
15,705		-				1	-		-	-	424,644,118	244,244,001	124	,994,487
90,338,874	95,601,759	79,188,878	729,394	1,520,918	1,738,904		-		-	10,000	125,356,034	174,520,506	111	,672,530
143,718,825	141,349,648	155,155,667	-	-	-		-		-	-	227,879,018	228,843,499	246	,544,859
÷ 750 770 241	- - 771 (F2 222	\$ 861,505,717	\$ 152,680,762	\$ 149,715,407	\$ 176,101,801	\$	9,960,419	ć	11,082,832	- ¢ 14 156 471	330 \$ <b>2,113,475,417</b>	159,464 \$ 2,024,578,901	ć 2.0F0	
\$ 759,778,341	\$ 771,652,332	¢ 71,705,717	\$ 152,08U,76Z	\$ 149,/15,4U/	\$ 1/0,1U1,8U1	,	9,900,419	Þ	11,082,832	\$ 14,156,471	\$ 2,113,475,417 -	\$ 2,024,578,901 -	\$ 2,059	092,490
2,613,740	2,469,172	-	97,634	151,047	-		5,136		264,362	-	5,133,810	4,209,369		-
(1,137,449		-	-	,,	-	1	-,			-	(1,137,449			-
(_,,,	, (-,,302)										(=,==:,:::5	(=,: = :,552)		-
\$ 359,848.628	\$ 337,185,409	\$ 317,499,510	\$ 26,523,302	\$ 23,069,571	\$ 32,249,921	\$	706,198	Ś	587,037	\$ 789,838	\$ 634,286,605	\$ 638,509,271	\$ 620	,535,001
\$ 337,185,409		\$ 276,537,822	\$ 23,069,571		\$ 32,055,683	\$	587,037			\$ 456,231	\$ 638,509,271			,073,741
	) \$ (19,685,899)		\$ (3,453,731)		\$ (194,238)		(119,161)		202,801	. ,	\$ 4,222,666			,461,260)
-6.39		-12.9%	-13.0%	39.8%	-0.6%	ľ	-16.9%		34.5%	-42.2%	46.9%		- ,04	-80.1%
-6.3%	-5.8%	-12.9%	-13.0%	39.8%	-0.6%		-16.9%		34.5%	-42.2%	46.9%	64.5%		-00.1%



#### OFFICIAL CERTIFICATE OF ESTIMATED RESOURCES

Form Prescribed by the Bureau of Inspection and Supervision of Public Offices.  $\label{eq:County} \mbox{Auditor's Form No. 32A}$ 

AMENDED OFFICIAL CERTIFICATE OF ESTIMATED RESOURCES

Based on 91.91% current & delinquent collection of current levy for previous tax year

Fund	Unencumbered	General Property	Local	Other	Total
	2024	Tax	Government	Sources	
General Fund	\$46,329,772.09	\$42,698,015.00	\$30,836,302.53	702,466,170.00	\$822,330,259.62
Fire Pension	=	1,652,826.00	=	, , , =	1,652,826.00
Police Pension	=	1,652,826.00	=	=	1,652,826.00
Total General Fund	46,329,772.09	46,003,667.00	30,836,302.53	\$702,466,170.00	825,635,911.62
Restricted Income Tax	1,662,117.42	- · ·	-	61,700,000.00	63,362,117.42
Schools Rec & Cult Activities	· · ·	=	=	1,125,000.00	1,125,000.00
Rainy Day Fund	67,599,335.41	=	=	· · ·	67,599,335.41
Payroll Reserve Fund	90,000,000.00	=	=	=	90,000,000.00
Street Construction, Mtc & Repair	170,250.19	=	=	43,816,574.00	43,986,824.19
Cleveland Stadium	24,754,435.98	=	=	14,900,000.00	39,654,435.98
Debt Service	39,479,825.04	23,965,983.00	-	60,143,077.00	123,588,885.04
Utilities Administration	1,189,367.76	-	-	9,520,998.00	10,710,365.76
Utilities Radio Communications	1,734,140.07	-	-	4,814,337.00	6,548,477.07
Utilities Fiscal Control	1,650,416.85	-	-	9,565,804.00	11,216,220.85
Water	156,670,089.80	-	-	345,435,242.00	502,105,331.80
Water Pollution Control	25,256,464.48	_	-	38,570,312.00	63,826,776.48
Cleveland Public Power	30,578,186.28	_	-	213,159,743.00	243,737,929.28
Airport Operations	101,448,838.78	_	-	185,415,029.00	286,863,867.78
Cemetery	14,072.86	_	-	2,131,799.00	2,145,871.86
Golf	356,900.91	=	=	2,211,290.00	2,568,190.91
Parking Facilities	178,621.86	=	=	9,329,195.00	9,507,816.86
Public Auditorium	27,592.18	=	=	3,333,865.00	3,361,457.18
West Side Market	128,965.29	=	=	1,870,752.00	1,999,717.29
Sinking Fund General Operations	117,976.20	_	_	781,308.00	899,284.20
Telephone Exchange	110,943.07	_	_	15,688,743.00	15,799,686.07
Health Self Insurance Fund	15,708,142.40	_	_	99,690,182.00	115,398,324.40
Prescription Self Insurance Fund	2,668,214.61	_		20,917,518.00	23,585,732.61
Motor Vehicle Maintenance	11,587,114.43	_	_	24,271,848.00	35,858,962.43
Printing Printing	269,942.54	_	_	2,797,445.00	3,067,387.54
Storeroom	53,444.70	_		607,864.00	661,308.70
Central Collection Agency	789,840.09	_	_	13,822,864.00	14,612,704.09
Total	\$ 620,535,011.29	\$ 69,969,650.00	\$ 30,836,302.53 \$	1,888,086,959.00 \$	2,609,427,922.82
Total	\$ 020,333,011.29	\$ 09,909,030.00	<u>a</u> 50,650,502.55 <u>a</u>	1,000,000,939.00 \$	2,009,427,922.82
Transfers					
General Fund To:					
Stadium Fund	\$ 10,550,000.00				
Streets Fund	19,601,569.00				
Other Subfunds	7,000,000.00				
Debt Service Fund	9,267,354.00				
Schools Fund	1,125,000.00				
Sinking Fund	750,000.00				
Cemetery Fund	476,799.00				
Golf Fund	339,290.00				
Public Auditorium Fund	2,494,548.00				
West Side Market	465,752.00				
Parking Facilities	949,175.00				
Capital Projects	3,651,395.00				
<u>r</u>	\$ 56,670,882.00	-			

# General Fund



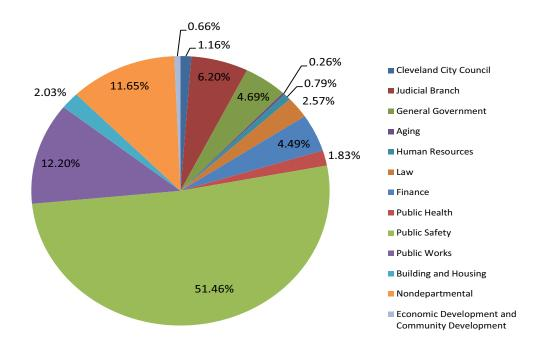
The General Fund supports most basic operations including Police and Fire protection, Emergency Medical Service, Waste Collection, Recreation, Health Centers, Park Maintenance, Building and Housing regulation and Municipal Courts. It also includes support services such as Human Resources, Finance and Law. Funding for these activities is derived from a variety of revenue sources which include taxes, licenses and permits, fines and user fees. These are described in greater detail in the following section.

The 2024 General Fund budget is comprised of \$778.7 million in expenditures. The 2024 proposed revenues are estimated at \$779.3 million.



#### PRELIMINARY 2024 EXPENSES BY DEPARTMENT

The City delivers tax-supported services to its residents in several basic program areas including Safety, Service, Public Works, Health, and Urban Planning and Development. The following chart shows that well over half of the General Fund budget (51.5%) is devoted to Public Safety, with 12.2% of all funds going to Public Works. Only 8% is devoted to support functions such as financial, legal and Human Resources. Others include Aging, City Council, Community Relations, Mayor's Office and Municipal Courts.



In the following pages, financial data is presented for all divisions for comparison with previous years. Staffing levels are also included for every division. For 2023, the actual number of employees on the payroll at year-end and actual expenditures are presented. In some divisions such as Police, Fire, Streets and Waste Collection where there is substantial turnover, average staffing levels are used for a more realistic picture. Due to rounding, numbers in the expenditure detail sections may not add.

	 2021 Actual		2022 Actual		2023 Unaudited	_	2024 Budget	_	\$ Change	% Change
LEGISLATIVE BRANCH										
COUNCIL	\$ 7,604,237	\$	7,626,213	\$	8,291,342	\$	9,066,769	\$	775,427	9%
JUDICIAL BRANCH										
Municipal Court	\$ 23,336,905	\$	22,227,967	\$	22,778,970	\$	27,201,695	\$	4,422,725	19%
Clerk of Courts	11,513,874		11,454,879		12,263,685		14,256,092		1,992,407	16%
Housing Court	4,219,372		4,266,005		4,587,277		6,816,000		2,228,723	49%
TOTAL JUDICIAL BRANCH	\$ 39,070,151	\$	37,948,851	\$	39,629,932	\$	48,273,787	\$	8,643,855	22%
EXECUTIVE BRANCH										
GENERAL GOVERNMENT										
Office of the Mayor	\$ 1,615,783	\$	2,446,155	\$	2,532,435	\$	3,715,853	\$	1,183,418	47%
Office of Capital Projects	6,384,451		6,357,100		7,053,162		7,878,030		824,868	12%
Office of Urban Analytics and Innovation	1,081,210		999,916		1,445,862		1,732,460		286,598	20%
Landmarks Commission	209,082		262,609		321,046		390,145		69,099	22%
Building Standards and Appeals	134,455		207,783		232,025		312,450		80,425	35%
Zoning Appeals	233,539		216,174		243,837		281,391		37,554	15%
Civil Service Commission	1,102,269		969,908		913,795		2,031,486		1,117,691	122%
Community Relations Board	1,911,140		1,659,550		2,117,105		3,159,005		1,041,900	49%
City Planning Commission	2,331,702		2,607,651		2,813,882		3,745,907		932,025	33%
Boxing & Wrestling Commission	17,417		14,556		9,261		31,792		22,531	243%
Office of Sustainability	1,086,998		895,997		1,051,327		1,440,763		389,436	37%
Office of Equal Opportunity	752,868		884,380		961,632		1,440,303		478,671	50%
Office of Intervention, Prevention and Opportunity	3,581,941		3,774,474		4,266,174		5,031,213		765,039	18%
Office of Budget & Management	698,118		686,387		783,003		787,449		4,446	1%
Office of Professional Standards	1,421,396		1,381,604		1,192,641		2,069,462		876,821	74%
Police Review Board	160,891		130,360		175,873		239,745		63,872	36%
Community Police Commission	 528,324	_	564,437	_	1,755,878		2,214,158		458,280	26%
TOTAL GENERAL GOVERNMENT	\$ 23,251,584	\$	24,059,041	\$	27,868,938	\$	36,501,612	\$	8,632,674	31%
DEPARTMENT OF AGING	\$ 1,392,762	\$	1,389,319	\$	1,446,946	\$	2,046,674	\$	599,728	41%
DEPARTMENT OF HUMAN RESOURCES	\$ 3,440,254	\$	4,247,951	\$	4,924,036	\$	6,143,681	\$	1,219,645	25%
DEPARTMENT OF LAW	\$ 15,857,543	\$	19,644,954	\$	22,592,886	\$	20,006,532	\$	(2,586,354)	-11%



		2021 Actual		2022 Actual		2023 Unaudited		2024 Budget	 \$ Change	% Chang
DEPARTMENT OF FINANCE										
Director's Office	\$	1,429,516	\$	1,501,984	\$	940,176	\$	1,448,208	\$ 508,032	54%
Accounts		2,116,716		2,217,080		2,228,478		2,714,981	486,503	22%
Assessments & Licenses		4,054,366		4,576,077		4,103,400		4,958,485	855,085	21%
Treasury		798,371		708,016		775,289		964,677	189,388	24%
Purchases & Supplies		525,885		715,054		596,503		907,802	311,299	52%
Bureau of Internal Audit		1,004,921		624,455		644,096		1,215,073	570,977	89%
Financial Reporting & Control		1,442,836		1,552,358		1,561,073		1,947,899	386,826	25%
Information Technology Services		7,760,123		10,872,539		12,177,761		19,579,561	7,401,800	61%
Risk Management						1,323,638		1,233,313	(90,325)	-7%
TOTAL FINANCE	\$ 19	,132,734	\$	22,767,563	\$	24,350,414	\$	34,969,999	\$ 10,619,585	44%
DEPARTMENT OF PUBLIC HEALTH	ł									
Director's Office	\$	1,744,565	\$	2,117,618	\$	1,885,808	\$	2,521,023	\$ 635,215	349
Health		4,509,220		5,277,003		4,723,980		5,882,200	1,158,220	25%
Environment		2,104,117		1,963,602		1,894,824		2,585,263	690,439	369
Air Quality		864,789		868,743		1,014,060		1,256,008	241,948	249
Health Equity & Social Justice		251,531		233,737		1,139,856		2,026,541	886,685	789
TOTAL PUBLIC HEALTH	\$ 9	9,474,222	\$	10,460,703	\$	10,658,528	\$	14,271,035	\$ 3,612,507	34%
DEPARTMENT OF PUBLIC SAFETY	,									
Director's Office	\$	6,268,811	\$	6,157,591	\$	7,022,971	\$	6,076,955	\$ (946,016)	-139
Police	21	1,414,002		211,064,286		213,662,021		230,920,747	17,258,726	8%
Fire	10	1,908,211		103,237,329		112,597,406		114,619,597	2,022,191	2%
Emergency Medical Service	3	31,902,938		31,643,010		36,400,107		36,461,249	61,142	0%
Animal Care and Control		2,859,355		2,798,445		2,966,223		3,754,933	788,710	279
Correction		4,009,467		4,976,622		3,248,769		4,060,145	811,376	25%
Police Inspector General		24,039		_		_		162,442	162,442	%
Department of Justice		3,244,283		2,702,958		3,282,326		4,663,519	1,381,193	42%
TOTAL PUBLIC SAFETY	\$ 36	1,631,106	\$ :	362,580,241	\$ :	379,179,823	\$ <b>4</b>	100,719,587	\$ 21,539,764	6%
DEPARTMENT OF PUBLIC WORKS										
Division of Public Works Admin.	\$	2,863,603	\$	3,149,495	\$	2,846,096	\$	3,141,348	\$ 295,252	10%
Recreation	1	4,179,597		14,901,933		16,086,884		18,049,418	1,962,534	129
Parking Facilities		943,416		867,251		869,663		1,132,287	262,624	30%
Property Management		7,994,500		9,080,488		9,077,524		10,221,344	1,143,820	139
Parks Maintenance & Properties	1									

\$	35,922,080 3,701,371 <b>82,918,190</b>		35,530,813 3,672,497		36,303,841		38,107,897			<b>5</b> 0/
\$			3,672,497				30,107,097		1,804,056	5%
\$	82.918.190				4,009,712		4,440,473		430,761	11%
	0_,,,,,,,,	\$	84,850,639	\$	87,699,343	\$	95,000,392	\$	7,301,049	8%
\$	1,819,739	\$	2,356,957	\$	2,005,504	\$	2,256,802	\$	251,298	13%
USIN	G									
\$	2,944,000	\$	3,092,284	\$	3,317,149	\$	4,717,286	\$	1,400,137	42%
	8,407,654		7,776,694		8,145,880		9,074,141		928,261	11%
	1,533,236		1,497,829		1,504,014		2,041,826		537,812	36%
\$	12,884,890	\$	12,366,807	\$	12,967,043	\$	15,833,253	\$	2,866,210	22%
\$	1,540,103	\$	1,547,198	\$	1,910,959	\$	2,890,918	\$	979,959	51%
\$	1,050,536	\$	2,538,686	\$	1,127,783	\$	1,900,000	\$	772,217	68%
	83,114,781		382,445,239		232,717,787		56,670,882		(176,046,905)	-76%
	16,629,064		21,439,462		22,285,461		32,137,254		9,851,793	44%
\$ <b>1</b>	00,794,381	\$ 4	406,423,387	\$ 2	256,131,031	\$	90,708,136	\$(1	65,422,895)	-65%
\$ <b>6</b>	34,137,508	\$ 9	952,694,760	\$ 8	831,735,451	\$ 1	721,348,621	\$(1	10,386,830)	-13%
\$ <b>6</b>	80,811,896	\$ 9	998,269,824	\$ 8	879,656,725	\$	778,689,177	\$(1	00,967,548)	-11%
	\$ \$ \$ \$ \$ \$ \$ \$ \$ \$ \$ \$ \$ \$ \$ \$ \$ \$ \$	\$ 2,944,000 8,407,654 1,533,236 \$ 12,884,890 \$ 1,540,103 \$ 1,050,536 83,114,781	\$ 2,944,000 \$ 8,407,654	\$ 2,944,000 \$ 3,092,284 8,407,654 7,776,694 1,533,236 1,497,829 \$ 12,884,890 \$ 12,366,807 \$ 1,540,103 \$ 1,547,198 \$ 1,050,536 \$ 2,538,686 83,114,781 382,445,239 16,629,064 21,439,462 \$ 100,794,381 \$ 406,423,387 \$ 634,137,508 \$ 952,694,760	\$ 2,944,000 \$ 3,092,284 \$ 8,407,654 7,776,694 1,533,236 1,497,829 \$ 12,366,807 \$ \$ 1,540,103 \$ 1,547,198 \$ \$ 1,050,536 \$ 2,538,686 \$ 83,114,781 382,445,239 16,629,064 21,439,462 \$ 100,794,381 \$ 406,423,387 \$ 3 4 6 6 6 6 6 6 6 6 6 6 6 6 6 6 6 6 6 6	\$ 2,944,000 \$ 3,092,284 \$ 3,317,149 8,407,654 7,776,694 8,145,880 1,533,236 1,497,829 1,504,014 \$ 12,884,890 \$ 12,366,807 \$ 12,967,043 \$ 1,547,198 \$ 1,910,959 \$ 1,050,536 \$ 2,538,686 \$ 1,127,783 83,114,781 382,445,239 232,717,787 16,629,064 21,439,462 22,285,461 \$ 100,794,381 \$ 406,423,387 \$ 256,131,031 \$ 634,137,508 \$ 952,694,760 \$ 831,735,451	\$ 2,944,000 \$ 3,092,284 \$ 3,317,149 \$ 8,407,654 7,776,694 8,145,880 1,533,236 1,497,829 1,504,014 \$ 12,884,890 \$ 12,366,807 \$ 12,967,043 \$ \$ 1,540,103 \$ 1,547,198 \$ 1,910,959 \$ \$ 1,050,536 \$ 2,538,686 \$ 1,127,783 \$ 83,114,781 382,445,239 232,717,787 16,629,064 21,439,462 22,285,461 \$ 100,794,381 \$ 406,423,387 \$ 256,131,031 \$ \$ \$ 634,137,508 \$ 952,694,760 \$ 831,735,451 \$ \$	\$ 2,944,000 \$ 3,092,284 \$ 3,317,149 \$ 4,717,286 8,407,654 7,776,694 8,145,880 9,074,141 1,533,236 1,497,829 1,504,014 2,041,826 \$ 12,884,890 \$ 12,366,807 \$ 12,967,043 \$ 15,833,253 \$ 1,540,103 \$ 1,547,198 \$ 1,910,959 \$ 2,890,918 \$ 1,050,536 \$ 2,538,686 \$ 1,127,783 \$ 1,900,000 83,114,781 382,445,239 232,717,787 56,670,882 16,629,064 21,439,462 22,285,461 32,137,254 \$ 100,794,381 \$ 406,423,387 \$ 256,131,031 \$ 90,708,136 \$ 634,137,508 \$ 952,694,760 \$ 831,735,451 \$ 721,348,621	\$\begin{array}{c c c c c c c c c c c c c c c c c c c	\$ 2,944,000 \$ 3,092,284 \$ 3,317,149 \$ 4,717,286 \$ 1,400,137 8,407,654 7,776,694 8,145,880 9,074,141 928,261 1,533,236 1,497,829 1,504,014 2,041,826 537,812 \$ 12,884,890 \$ 12,366,807 \$ 12,967,043 \$ 15,833,253 \$ 2,866,210 \$ 1,547,198 \$ 1,910,959 \$ 2,890,918 \$ 979,959 \$ 1,050,536 \$ 2,538,686 \$ 1,127,783 \$ 1,900,000 \$ 772,217 83,114,781 382,445,239 232,717,787 56,670,882 (176,046,905) 16,629,064 21,439,462 22,285,461 32,137,254 9,851,793 \$ 100,794,381 \$ 406,423,387 \$ 256,131,031 \$ 90,708,136 \$ (165,422,895) \$ 634,137,508 \$ 952,694,760 \$ 831,735,451 \$ 721,348,621 \$ (110,386,830)



	2021 Actual	2022 Actual	2023 Actual	2024 Budget	HC Change	% Change
LEGISLATIVE BRANCH						
COUNCIL	55	59	59	61	2	3%
JUDICIAL BRANCH						
Municipal Court	206	196	183	226	43	23%
Clerk of Courts	127	128	130	144	14	11%
Housing Court	41	43	42	56	14	33%
TOTAL JUDICIAL BRANCH	374	367	355	426	71	20%
EXECUTIVE BRANCH						
GENERAL GOVERNMENT						
Office of the Mayor	6	19	18	23	5	28%
Office of Capital Projects	57	59	62	61	(1)	-2%
Office of Urban Analytics and Innovation	10	11	13	13	_	%
Landmarks Commission	2	2	3	3	_	%
Building Standards and Appeals	1	2	2	2	_	%
Zoning Appeals	2	2	2	2	_	%
Civil Service Commission	5	4	10	11	1	10%
Community Relations Board	19	20	21	22	1	5%
City Planning Commission	19	20	23	23	_	%
Office of Sustainability	8	9	9	10	1	11%
Office of Equal Opportunity	6	7	8	10	2	25%
Office of Intervention, Prevention & Opportunity	13	9	19	20	_	%
Office of Budget & Management	7	6	6	7	1	17%
Office of Professional Standards	12	8	12	17	5	42%
Police Review Board	1	1	1	1	_	%
Community Police Commission	5	4	5	7	2	40%
TOTAL GENERAL GOVERNMENT	173	183	214	232	17	<b>8</b> %
DEPARTMENT OF AGING	10	11	13	13	_	%
DEPARTMENT OF HUMAN RESOURCES	18	22	24	25	1	4%
DEPARTMENT OF LAW	70	78	84	90	6	7%

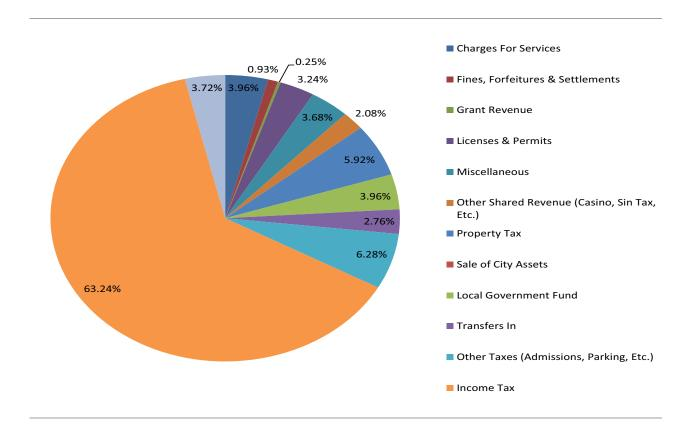
	2021 Actual	2022 Actual	2023 Actual	2024 Budget	HC Change	% Change
DEPARTMENT OF FINANCE						
Director's Office	6	12	7	8	1	14%
Accounts	16	15	16	18	2	13%
Assessments & Licenses	45	32	30	38	8	27%
Treasury	6	6	4	6	2	50%
Purchases & Supplies	6	7	5	8	3	60%
Bureau of Internal Audit	5	3	3	5	2	67%
Financial Reporting & Control	13	14	12	13	1	8%
Information Technology Services	28	27	33	52	19	58%
Risk Management	_	_	6	7	1	16.7%
TOTAL FINANCE	125	116	116	155	39	33.6%
DEPARTMENT OF PUBLIC HEALTH						
Director's Office	8	14	13	16	3	23%
Health	32	29	25	29	4	16%
Environment	22	17	15	22	7	47%
Air Quality	7	6	7	8	1	14%
Health, Equity and Social Justice	1	1	9	9	_	%
TOTAL PUBLIC HEALTH	70	67	69	84	15	22%
DEPARTMENT OF PUBLIC SAFETY						
Director's Office	36	38	28	31	3	11%
Police-Uniform	1,402	1,292	1,169	1,350	181	15%
Civilian	211	196	189	206	17	9%
Fire-Uniform	669	738	746	757	11	1%
Civilian	11	8	13	13	_	%
Emergency Medical Service	260	255	289	304	15	5%
Animal Care and Control	29	28	28	33	5	18%
Correction	2	2	2	2	_	%
Police Inspector General	_	_	_	1	1	%
Department of Justice-Uniform	3	_	2	5	3	150%
Civilian	5	4	5	3	(2)	-40%
TOTAL PUBLIC SAFETY	2,628	2,561	2,471	2,705	234	9%
DEPARTMENT OF PUBLIC WORKS						
Division of Public Works Administration	31	29	23	26	3	13%
Recreation	108	99	91	104	13	14%



	2021 Actual	2022 Actual	2023 Actual	2024 Budget	HC Change	% Change
Parking Facilities	13	13	12	14	2	17%
Property Management	68	69	63	68	5	8%
Parks Maintenance & Properties	104	91	90	92	2	2%
Division of Waste Disposal	189	194	164	183	19	12%
Division of Traffic Engineering	28	28	26	28	2	8%
TOTAL PUBLIC WORKS	541	523	469	515	46	10%
COMMUNITY DEVELOPMENT DIRECTOR'S OFFICE	3	3	4	5	1	25%
DEPARTMENT OF BUILDING & HOUS	ING					
Director's Office	26	26	27	30	3	11%
Code Enforcement	95	86	82	90	8	10%
Construction Permit	17	17	17	20	3	18%
TOTAL BUILDING & HOUSING	138	129	126	140	14	11%
ECONOMIC DEVELOPMENT	14	13	17	24	7	41%
OTHER ADMINISTRATIVE	_	_	_	125	125	%
TOTAL EXECUTIVE BRANCH	3,790	3,706	3,607	4,113	505	14%
TOTAL GENERAL FUND	4,219	4,132	4,021	4,600	578	14%

#### PRELIMINARY 2024 SOURCES OF REVENUE

The City's Income Tax is the largest source of revenue for the General Fund. It is generated by a 2.5% tax on wages and earnings, not only of Cleveland residents but also non residents working within the City. Of total collections, 88.9% flows to the General Fund while the remainder is placed in a Restricted Income Tax Fund to be used for debt service payments and capital expenditures. Because the Income Tax makes up such a large proportion of the General Fund, the amount of financial resources available to provide City services is directly related to the health of the local economy. The second largest General Fund revenue source is generated by Property Tax.



<u>Charges for Services:</u> Medical transport billing, waste collection fees, and other recoverable fees.

**Fines, Forfeitures & Settlements:** Receipt of criminal fines and court costs from convictions of misdemeanor, felony offenses, camera enforcement program, parking, and non waiverable traffic violations. Revenues from fines and forfeitures include collections from parking violations and court levied civil and criminal fines. This revenue is directly related to the number of parking and moving violations issued by the City and court fines and costs.

**Grant Revenue:** Reimbursements from grants that provide funding for program support.

<u>Licenses & Permits:</u> Receipts for City inspections, food handled, business licenses, and zoning and permit fees. This includes sales and charges for service which are charged to users of City

## **General Fund**



services. Examples are fees for emergency medical service, medical care at the City's health centers and copies of birth and death certificates, and various miscellaneous sources, central service costs and expenditure recoveries are part of this category. The City has also implemented a Waste Collection Fee \$8.75 per household.

<u>Miscellaneous:</u> Reimbursement from Port Control for Cleveland Police detail at airport. Charge backs by Parks Maintenance for maintenance services performed at various vacant lots located throughout the city, i.e. rubbish removal, grass cutting, tree trimming, snow removal, cleaning and washing equipment, and other services as needed. Refunds, inspection fees, charges for return of NSF checks. Also included are Expenditure Recoveries, Cost Allocation Plan recovery, and Grant Indirect Costs.

#### **Other Shared Revenue:**

**Casino:** Ohio Casinos are taxed at a rate of 33 percent on Gross Casino Revenue. The state then disburses te tax revenue to the following funds: 51% to the Host City Fund, 3% each to the Ohio State Racing Commission/Ohio Casino Control Commission and 2% each to the Law Enforcement Training Fund/Problem Gambling and Addictions Fund. The City then distributes 85% to the General Fund and 15% to a Special Fund for Council.

#### **Cigarette & Liquor Tax:**

- The Cigarette tax is a County tax administered by the State, and distributed back to the Counties, then to the City based on the volume of cigarette licenses sold to dealers and tax stamps purchased to be affixed to individual packages. The state excise tax on cigarettes is now \$1.25 per pack.
- Liquor tax is a County occupational license tax imposed on the privilege of engaging in the alcohol beverage business in Ohio. Businesses such as convenience stores, taverns, etc must obtain a license from the state to, dispense alcoholic beverages. A portion of these license fees are then remitted back to the City from the state.

**Commercial Activity Tax (CAT):** This is a State assessed tax enacted when Tangible Property Tax was repealed. Businesses with receipts of \$150,000 - \$1 million will pay a minimum tax of \$150. Businesses with receipts of less than \$150,000 are not subject to the CAT.

**Other:** Miscellaneous category including Special projects, Economic Development shared projects, Grant paybacks, other reimbursements for provided services.

**Property Tax Subsidy:** This is a replacement for the Homestead Rollback, 10% Real Property and 2.5% owner occupied Real Property.

Other Taxes: Includes both locally and state collected sources. Locally, the City receives Admission Tax for most entertainment events scheduled in the City as well as a tax on the leasing of motor vehicles. Both of these taxes were previously increased as part of an overall funding plan for the reconstruction/rebuilding of Cleveland Municipal Stadium. The Motor Vehicle Lessor Tax was raised from \$4 to \$6 per transaction as of August 1, 1996. The State distributes a portion of Estate, Liquor and Cigarette taxes to their municipality of origin. Estate Tax has been eliminated by the State of Ohio effective 2014.

**Admission Tax:** Increased from 6% to 8% effective January 1, 1997, receipts are on ticket sales for entertainment events held within the city.

**Electric Excise Tax:** Excise Tax is revenue derived from a fee paid to a municipality from a franchisee for "rental" or "toll" for the use of city streets and rights-of-way. In consideration of the cost incurred to construct, install, operate, or provide services using facilities in the public rights-of-way.

**Hotel Tax:** An excise tax of three percent (3%) on transactions by which lodging is or is to be furnished by a hotel to transient guests.

Motor Vehicle Lessor Tax: Tax on Rental Cars

**Parking Tax:** 8% Commercial parking tax assessment

<u>Property Taxes:</u> Property is taxed at 35% of its appraised value. Receipts are classified into four categories; General Fund, Bond Retirement, Police Pension and Fire Pension monies. All monies are deposited into the General Fund except Bond Retirement monies, which belong to Debt Service. Distribution is as follows:

#### • Commercial/Industrial:

**Schools:** 59.25%

Cleveland: 12.70%

**County:** 20.67%

**Library:** 7.38%

#### • Residential:

**Schools:** 55.00%

**Cleveland:** 15.27%

**County:** 22.17%

**Library:** 7.56%

<u>Sale of City Assets:</u> All receipts from the sale of City assets which include property and equipment disposal, (i.e. scrap metal value or auction of vehicles and equipment).

<u>State and Local Government Fund:</u> Local Government fund is a state of Ohio revenue sharing program established in 1934 in which cities share in the collection of the state income, sales, public utility excise tax, and corporate franchise taxes. The distribution basis is a function of

## **General Fund**



population and property tax values. The basis was collectively reduced by 50% by the State of Ohio. These funds are distributed in two ways nine-tenths (90%) to counties divided among all towns, villages and municipalities, and one-tenth directly to cities which collect an income tax.

**<u>Transfer In:</u>** Income from land sales at Chagrin Highlands and Economic Development.

**Income Tax:** The city income tax rate is 2.5% of all wages and business profits.

**Investment Income:** Receipts from Interest earned on Investments of comingled funds, including Treasury Notes, Treasury Bills, certificates of Deposit, and Repurchase Agreements.

#### Other Revenue Terms:

**Certificate of Estimated Resources:** An original Certificate of Estimated Resources, received from the County Auditor, is based on an estimate of the year-end unencumbered balances and the estimated revenues for the upcoming calendar year as reflected on the tax budget. An amended certificate of estimated resources is received, by the City, after the tax rate resolution and the unencumbered balances/revised revenue estimates are certified to the County.

**Mills:** Local Property tax rates are always computed in mills. One mill costs the property owner \$1.00 for every \$1,000 of assessed valuation each year. In our example, the \$100,000 will produce \$35 in tax revenue for each mill.

In Ohio, millage is referred to as "inside" millage and "outside" millage. Inside millage is the millage provided by the Constitution of the State of Ohio and is levied without the vote of the people as established very early in the State's history. The inside millage rate is limited to ten mills in each political subdivision. Public schools, cities, counties and other local governments are allocated a portion of the ten inside mills.

		2021 Actual		2022 Actual		2023 Unaudited		2024 Budget	· <u></u>	\$ Change	% Change
CHARGES FOR SERVICES	\$	37,134,745	\$	33,431,725	\$	28,246,708	\$	30,841,000	\$	2,594,292	9%
FINES, FORFEITURES & SETTLEMENTS	\$	7,430,426	\$	6,545,033	\$	7,070,618	\$	7,274,364	\$	203,746	3%
GRANT REVENUE	\$	111,272,256	\$	217,935,893	\$	142,554,937	\$	1,916,666	\$	(140,638,271)	-99%
LICENSES & PERMITS	\$	19,815,851	\$	23,316,528	\$	23,515,381	\$	25,254,260	\$	1,738,879	7%
MISCELLANEOUS	\$	46,761,528	\$	28,053,395	\$	27,791,590	\$	28,669,011	\$	877,421	3%
OTHER SHARED REVENUE											
Property Tax-State Subsidy	\$	3,203,060	\$	3,853,329	\$	3,843,257	\$	3,565,000	\$	(278,257)	-7%
Cigarette & Liquor Tax		858,117		482,517		914,802		870,000		(44,802)	-5%
Estate Tax		284		2		12,460		_		(12,460)	%
Casino		10,468,691		11,240,400		11,301,813		11,750,000		448,187	4%
Other		_		17		_		_		_	%
	\$	14,530,152	\$	15,576,265	\$	16,072,332	\$	16,185,000	\$	112,668	1%
PROPERTY TAX	\$	39,078,991	\$	44,868,430	\$	45,241,273	\$	46,102,745	\$	861,472	2%
SALE OF CITY ASSETS	\$	76,722	\$	_	\$	439,230	\$	_	\$	(439,230)	%
STATE AND LOCAL GOVERNMENT FUND	\$	29,422,196	\$	31,125,940	\$	32,000,064	\$	30,836,302	\$	(1,163,762)	-4%
TRANSFERS IN	\$	_	\$	8,541	\$	212,676	\$	21,500,000	\$	21,287,324	%
INCOME TAX	\$	429,087,088	\$	463,416,303	\$	478,640,906	\$	492,851,495	\$	14,210,589	3%
INVESTMENT INCOME	\$	284,769	\$	8,389,870	\$	28,832,383	\$	28,958,583	\$	126,200	0%
OTHER TAXES											
Admission Tax	\$	11,562,613	\$	17,290,526	\$	20,894,517	\$	23,564,918	\$	2,670,401	13%
Motor Vehicle License Tax		1,738,372		1,651,219		1,823,638		1,827,245		3,607	0%
Parking Tax		10,496,987		13,588,985		15,011,094		15,358,551		347,457	2%
Hotel Tax		4,906,377		6,663,967		7,107,150		7,200,000		92,850	1%
Other		21,579	_	841,061		930,296	_	966,000		35,704	4%
	\$	28,725,928	\$	40,035,758	\$	45,766,695	\$	48,916,714	\$	3,150,019	7%
TOTAL RECEIPTS	\$ :	763,620,652	\$	912,703,681	\$ 8	876,384,793	\$ :	779,306,140	\$	(97,078,653)	-11%



## COUNCIL AND CLERK OF COUNCIL

## Council President Blaine A. Griffin

Clerk Patricia J. Britt

**Mission Statement:** As the legislative branch of government, Council strives to serve as the voice of the residents.

**Summary:** The City Council meets at 7:00 p.m. every Monday, except that Council meets once in July and once in August, on a day and time set by the Council. All Council meetings are held in the Council Chambers of City Hall. Various Council Committee meetings are held during the week to discuss in detail, all legislation to be approved, amended or not approved by the Council. Special Council meetings may be called by the President at any time, with proper public notice.

**Key Programs:** Policy Analysis and Development, Communications, Legislative Services, Financial Oversight and Reporting, Archiving of Council and City Documents



# COUNCIL AND CLERK OF COUNCIL

·		2021 Actual		2022 Actual		2023 Unaudited		2024 Budget
Salaries and Wages								
Full Time Permanent	\$	2,406,989	\$	2,614,674	\$	2,993,923	\$	3,205,712
Seasonal		12,829		70,009		_		_
Elected Officials		1,592,198		1,514,151		1,581,025		1,595,874
Part-Time Permanent		131,327		151,413		178,431		320,130
Longevity		14,575		13,050		12,925		17,075
Vacation Conversion		74,441		_		69,477		_
Separation Payments		120,021		167,114		45,974		100,000
Bonus Incentive		_		45,000		_		_
	\$	4,352,379	\$	4,575,411	\$	4,881,755	\$	5,238,791
Benefits								
Hospitalization	\$	622,198	\$	617,363	\$	677,792	\$	808,466
Prescription		129,183		123,045		142,841		164,358
Dental		31,387		28,091		28,680		30,100
Vision Care		5,470		4,897		5,120		6,156
Public Employees Retire System		594,649		607,864		657,313		721,822
Fica-Medicare		61,030		64,138		67,883		75,962
Workers' Compensation		38,195		50,550		47,927		50,849
Life Insurance		2,435		2,435		2,210		3,355
Unemployment Compensation		1,925		28,727		1,608		2,000
	\$	1,486,474	\$	1,527,108	\$	1,631,374	\$	1,863,068
Other Training & Professional Dues	÷	1.010	¢	40.552	÷	06.642	٠	75.000
Travel	\$	1,919	\$	48,553	\$	96,642	\$	75,000
Tuition & Registration Fees		8,481		34,182		21,457		30,000
Professional Dues & Subscript		1,200	_		_		_	9,467
Utilities	\$	11,600	\$	82,735	\$	118,100	\$	114,467
Steam	\$	35,025	\$	37,336	\$	40,920	\$	42,147
	\$	35,025	\$	37,336	\$	40,920	\$	42,147
Contractual Services								
Professional Services	\$	1,039,876	\$	641,304	\$	718,773	\$	793,986
Expense Account Reimbursement		97,912		93,593		135,303		244,800
Advertising And Public Notice		229,438		235,722		349,990		262,650
Parking In City Facilities		32,989		34,120		41,465		46,000
Insurance And Official Bonds		_		175		_		100
	\$	1,400,215	\$	1,004,913	\$	1,245,531	\$	1,347,536
Materials & Supplies	<b>,</b>	100	÷	14125	÷	010	٠	12.400
Office Supplies	\$	180	\$	14,135	\$	918	\$	13,400
Postage		200,240		200,000		200,000		200,000
Food		219		14,337		20,069		30,000



# COUNCIL AND CLERK OF COUNCIL

## **Expenditures (Continued)**

	 2021 Actual	 2022 Actual	 2023 Unaudited	 2024 Budget
Just In Time Office Supplies	3,245	9,508	3,020	7,500
	\$ 203,884	\$ 237,980	\$ 224,006	\$ 250,900
Maintenance				
Maintenance Office Equipment	\$ _	\$ _	\$ _	\$ 5,000
	\$ _	\$ _	\$ _	\$ 5,000
Interdepart Service Charges				
Charges From Telephone Exch	\$ 70,038	\$ 91,159	\$ 64,582	\$ 106,046
Charges From Print & Repro	29,199	47,041	54,592	65,031
Charges From Central Storeroom	15,424	22,530	30,483	33,783
	\$ 114,661	\$ 160,729	\$ 149,657	\$ 204,860
	\$ 7,604,237	\$ 7,626,213	\$ 8,291,342	\$ 9,066,769
Revenues				
	 2021 Actual	2022 Actual	 2023 Unaudited	 2024 Budget
Miscellaneous	\$ 231,539	\$ 117	\$ 54,066	\$ _
	\$ 231,539	\$ 117	\$ 54,066	\$ _

#### **COMPARISON OF STAFFING LEVEL**

	;	No. of Employees	N
-	Budget 2024	December 2023	Budget 2023
FULLTIME	59	59	61
VACANT FULL TIME	2	0	0
TOTAL FULL TIME	61	59	61
•			
PART TIME	1	1	10
VACANT PART TIME	9	0	0
TOTAL PART TIME	10	1	10
<u>.</u>			
TOTAL DIVISION	71	60	71
-			

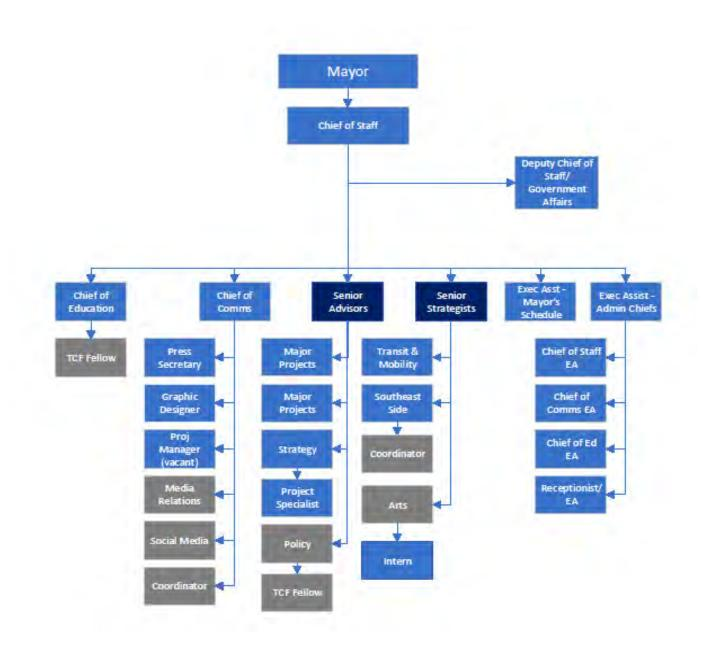
# 49

## OFFICE OF THE MAYOR

## Mayor Justin M. Bibb

**Summary:** The Mayor serves as Chief Executive Office and Ex Officio President of the Board of Control for the City. The Mayor's staff provides supervision and management assistance to the City-funded neighborhood projects and the City service operations. The Mayor's Office also informs the Mayor on the operational status of various service programs and provides feedback on inquires of members of Council and other government agencies, citizens and the business community on programs that directly affect them.

**Key Programs:** Government and International Affairs; Office of Communications; Strategy; Special Projects





# OFFICE OF THE MAYOR

		2021 Actual		2022 Actual		2023 Unaudited		2024 Budget
Salaries and Wages								
Full Time Permanent	\$	919,434	\$	1,453,028	\$	1,607,368	\$	2,401,333
Seasonal		_		4,264		_		_
Elected Officials		154,663		156,749		164,948		163,958
Part-Time Permanent		30,119		41,381		176		31,196
Longevity		3,600		1,750		1,348		875
Vacation Conversion		15,153		_		1,501		_
Separation Payments		42,010		154,946		18,605		20,000
Bonus Incentive		_		11,000		_		_
Overtime		_		_		346		_
	\$	1,164,979	\$	1,823,118	\$	1,794,291	\$	2,617,362
Benefits								
Hospitalization	\$	145,651	\$	158,902	\$	175,440	\$	314,467
Prescription		31,174		37,075		36,685		65,166
Dental		6,970		7,061		8,336		12,387
Vision Care		1,246		1,235		1,436		2,160
Public Employees Retire System		168,781		224,751		253,967		354,657
Fica-Medicare		16,475		25,919		26,096		36,716
Workers' Compensation		10,849		19,721		16,479		18,609
Life Insurance		585		551		617		1,168
Unemployment Compensation		747		_		3,667		1,300
	\$	382,477	\$	475,215	\$	522,723	\$	806,630
Other Training & Professional Dues								
Travel	\$	140	\$	47,433	\$	43,312	\$	55,000
Tuition & Registration Fees		_		16,775		13,112		2,500
Professional Dues & Subscript		3,600		590		1,483		3,500
Mayors & Mgrs Assoc.				_		19,500		19,500
	\$	3,740	\$	64,798	\$	77,407	\$	80,500
Contractual Services								
Professional Services	\$	600	\$	3,188	\$	35,751	\$	55,000
Insurance And Official Bonds		_		250		_		250
Other Contractual		_		75		_		_
Refunds & Miscellaneous				215	-	63	-	
	\$	600	\$	3,728	\$	35,814	\$	55,250
Materials & Supplies	<i>*</i>	400	÷		٠		۲	
Office Supplies	\$	499	\$		\$	_	\$	_
Computer Software				87		-		
Food		72		507		4,291		2,500
Special Events Supplies		_		7,222		4,128		16,750



# OFFICE OF THE MAYOR

## **Expenditures (Continued)**

	 2021 Actual	 2022 Actual	 2023 Unaudited	 2024 Budget
Just In Time Office Supplies	3,316	4,483	4,201	4,000
	\$ 3,888	\$ 12,299	\$ 12,620	\$ 23,250
Interdepart Service Charges				
Charges From Telephone Exch	\$ 38,428	\$ 39,096	\$ 56,556	\$ 92,867
Charges From Print & Repro	17,855	25,870	30,976	36,899
Charges From Central Storeroom	2,802	2,033	2,048	3,095
Charges From M.V.M.	1,014	_	_	_
	\$ 60,099	\$ 66,998	\$ 89,580	\$ 132,861
	\$ 1,615,783	\$ 2,446,154	\$ 2,532,435	\$ 3,715,853
Revenues				
	 2021 Actual	 2022 Actual	 2023 Unaudited	 2024 Budget
Miscellaneous	\$ 99,240	\$ _	\$ _	\$ _

#### **COMPARISON OF STAFFING LEVEL**

99,240 \$

Budget 2023	No. of Employees December 2023	Budget 2024	_
22	18	18	FULL TIME
0	0	5	VACANT FULL TIME
22	18	23	TOTAL FULL TIME
	-		=
4	0	0	PART TIME
0	0	4	VACANT PART TIME
4	0	4	TOTAL PART TIME
			<b>-</b> -
26	18	27	TOTAL DIVISION



#### Director James D. DeRosa

**Mission Statement:** To provide for the planning, design, construction, and preservation of the City of Cleveland's facilities and infrastructure through collaborative and comprehensive planning, leadership in management, excellence in sustainable design and technical expertise, and quality construction based on integrity and professionalism.

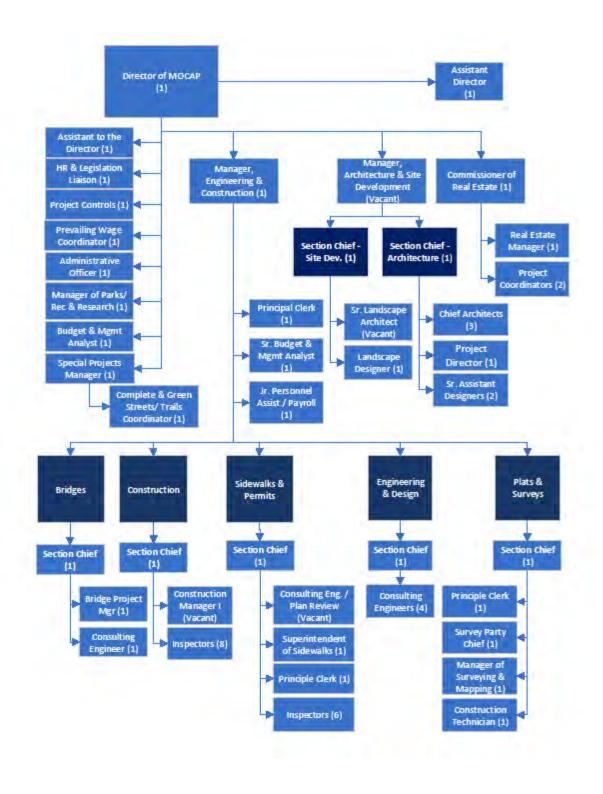
**Summary:** The Mayor's Office of Capital Projects (MOCAP) is comprised of three (3) Divisions: Architecture and Site Development, Engineering and Construction and Real Estate. MOCAP oversees pavement reconstruction, rehabilitation, and resurfacing, bridge repairs, bike facilities, sidewalk repairs, real estate functions, parks, public facilities, and recreation projects.

**Key Programs:** Pavement Rehabilitation for Tree Damaged Sidewalks, 50/50 Sidewalk Program, City Property Tax Exemptions, Real Estate Transactions, Architecture Site Development

	O. d. M. d.	Historic Data							
	Output Metric	2021 2		2023*					
1	Total Bonds Sold	\$114,908,377	\$45,900,000	\$40,127,754					
2	Total R&B Expensed (E&C)	\$1,692,274	\$3,208,133	\$5,262,388					
3	Total of Requirement Contracts Completed (E&C)	\$14,960,756	\$10,231,587	\$5,120,836					
4	Total Recreation and Public Improvements Expensed (DASD)	\$27,855,985	\$29,514,290	\$27,146,208					
5	Grand Total	\$44,509,015	\$42,954,010	\$37,529,432					

<sup>\*</sup>As of 9/30/23







•		2021 Actual		2022 Actual		2023 Unaudited		2024 Budget
Salaries and Wages								
Full Time Permanent	\$	4,078,895	\$	4,139,213	\$	4,325,889	\$	4,967,816
Part-Time Permanent		52,902		_		_		_
Longevity		19,550		18,750		19,875		20,975
Vacation Conversion		14,519		_		22,641		_
Separation Payments		54,182		65,121		80,839		101,224
Bonus Incentive		_		34,000		6,000		_
Overtime		7,596		7,449		11,415		10,000
	\$	4,227,644	\$	4,264,532	\$	4,466,658	\$	5,100,015
Benefits								
Hospitalization	\$	688,194	\$	721,567	\$	746,007	\$	936,649
Prescription		140,646		137,504		144,101		181,101
Dental		34,543		31,805		31,382		33,937
Vision Care		5,140		4,692		4,816		5,884
Public Employees Retire System		600,797		581,971		607,905		702,918
Fica-Medicare		58,434		59,044		61,519		71,102
Workers' Compensation		67,300		48,130		42,107		47,495
Life Insurance		2,553		2,555		2,145		3,315
Unemployment Compensation		_		_		4,240		5,000
Clothing Allowance		6,367		5,970		5,570		5,570
Clothing Maintenance		1,950		2,100		1,950		1,950
Automoible Maintenance Allow				1,023				_
	\$	1,605,924	\$	1,596,361	\$	1,651,742	\$	1,994,921
Other Training & Professional Dues								
Travel	\$	7,070	\$	7,272	\$	20,346	\$	12,500
Tuition & Registration Fees		3,084		2,899		5,774		8,500
Training		4,298		3,272		10,315		5,000
Mileage (Priv Auto) Trng Prps		_		_		202		_
Professional Dues & Subscript		11,571		11,229		12,154		17,500
Contractual Services	\$	26,023	\$	24,672	\$	48,790	\$	43,500
Professional Services	\$	164,749	\$	154,707	\$	223,029	\$	184,950
Mileage (Private Auto)	4	35,269	¥	35,103	7	42,329	7	35,300
Advertising And Public Notice		-		100		-		1,500
Appraisal Fees		6,700		2,450		5,650		2,900
Parking In City Facilities		11,803		12,912		14,846		16,750
Insurance And Official Bonds		. 1,003				250		.5,,50
Taxes		93,818		66,118		115,691		200,000
Equipment Rental		<i></i>				690		1,600
Equipment nental				<del></del>		090		1,000



## **Expenditures (Continued)**

		2021 Actual		2022 Actual		2023 Unaudited		2024 Budget
Other Contractual		_		_		_		500
County Aud & Treas Coll Fee		_		_		173		_
	\$	312,339	\$	271,390	\$	402,657	\$	443,500
Materials & Supplies								
Office Supplies	\$	_	\$	169	\$	1,064	\$	2,500
Computer Supplies		82		_		_		1,000
Computer Hardware		9,871		316		_		1,000
Computer Software		_		_		_		1,000
Small Equipment		_		5,294		1,098		3,000
Paper And Other Printing Suppl		359		138		_		_
Other Supplies		_		_		_		500
Bridge Maintenance Supplies		_		_		_		5,000
Safety Equipment		1,023		4,741		2,914		5,000
Just In Time Office Supplies		6,124		12,336		18,279		11,000
	\$	17,459	\$	22,995	\$	23,356	\$	30,000
Maintenance								
Maintenance Office Equipment	\$	_	\$	920	\$	_	\$	1,000
Maintenance Contracts		23,552		_		5,883		24,000
Computer Hardware Maintenance		_		_		_		13,000
Computer Software Maintenance		50,268		83,666		55,410		72,500
	\$	73,821	\$	84,586	\$	61,293	\$	110,500
Interdepart Service Charges	<u> </u>	54,099	\$	37,287	ċ	42 5 47	\$	71 506
Charges From Telephone Exch	\$		Ş		\$	43,547	Ş	71,506
Charges From Radio Comm System		3,465		2,268		2,590		2,864
Charges From Print & Repro		32,022		33,345		30,140		35,904
Charges From Central Storeroom		1,104		1,677		2,717		3,011
Charges From M.V.M.		10,446		13,625		15,100		13,809
Control Outloo	\$	101,135	\$	88,202	\$	94,093	\$	127,094
Capital Outlay Land Expenses	\$	_	\$	228	\$	173	\$	_
Contractual Services	Ť		Ÿ		7		4	15,000
Computer Software		10,586		4,134		4,400		9,500
Furniture		8,646		4,134		4,400		2,000
				_		_		
Computer Hardware		873		_		200.000		2,000
Transfer To Capital Project		20 104	_	4 363	-	300,000	-	20 500
	\$	20,106	-	4,362		304,573		28,500
	<u>\$</u>	6,384,451	\$	6,357,100	\$	7,053,162	\$	7,878,030



## Revenues

_	2021 Actual		2022 Actual	 2023 Unaudited	 2024 Budget
Charges For Services	\$ 13,160	) \$	15,968	\$ 14,375	\$ _
Licenses & Permits	65,180	)	23,050	23,525	47,000
Miscellaneous	1,189,779	)	965,314	1,022,308	950,000
Sale Of City Assets	76,722	2	_	22,630	_
Transfers In	_	-	8,541	_	_
<u>-</u>	\$ 1,344,84°	\$	1,012,873	\$ 1,082,837	\$ 997,000

#### **COMPARISON OF STAFFING LEVEL**

	N	o. of Employees	i	
-	Budget 2023	December 2023	Budget 2024	-
	67	62	61	FULLTIME
	0	0	0	VACANT FULL TIME
_	67	62	61	TOTAL FULL TIME
-				_
	67	62	61	TOTAL DIVISION



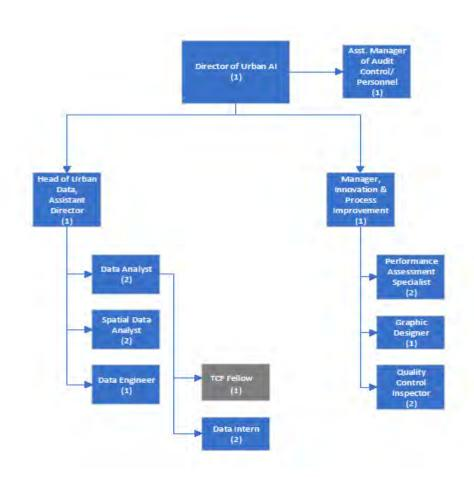
Director Elizabeth Crowe, PhD

**Mission Statement:** To assess and improve program and service delivery through the incorporation of modern analytic and data best practices by ensuring high levels of accountability and quality deliverables.

**Summary:** Urban AI serves as the data and business process center of excellence for the City of Cleveland. The department enables improved decision-making through data analytics; increases transparency and quality control through access to data; and establishes data governance. Urban AI facilitates innovation and modernization by assessing the performance of departments/divisions and leading strategic, transformational, cross-department initiatives.

Key Programs: Data Analytics, Data Management, Process and Innovation

	0.4.4354	Historic Data					
	Output Metric	2021	2022	2023			
1	Number of departments supported in using analytics tools (Power BI, GIS)	n/a	n/a	20			
2	Number of Data Governance Board meetings held	n/a	n/a	0			
3	Number of data sources ingested into enterprise-wide data management platforms	n/a	n/a	9			
4	Number of datasets published to the Open Data Portal	n/a	n/a	0			
5	Number of Quality Control Inspections completed	1,074	5,702	5,896			
6	Number of Civic Data Meetup events hosted	n/a	n/a	12			





Salaries and Wages Full Time Permanent Part-Time Permanent Longevity	\$	783,620 — 2,400 9,741 3,592	\$	682,721 9,500	\$	979,219	\$	1,105,241
Part-Time Permanent	\$	 2,400 9,741	\$		\$	979,219	Ś	1 105 241
		9,741		9,500			•	1,103,241
Longevity		9,741				16,160		42,222
				3,100		2,700		2,400
Vacation Conversion		3 592		_		4,252		_
Separation Payments		3,372		20,905		11,680		10,000
Bonus Incentive				8,000				
Benefits	\$	799,352	\$	724,226	\$	1,014,012	\$	1,159,863
Hospitalization	\$	102,875	\$	112,872	\$	135,194	\$	173,441
Prescription	·	21,060	·	17,477		27,068	•	34,791
Dental		5,409		4,209		5,409		6,051
Vision Care		794		653		938		1,188
Public Employees Retire System		115,086		96,484		138,719		161,320
Fica-Medicare		11,257		10,249		14,313		16,817
Workers' Compensation		6,846		8,226		9,423		10,641
Life Insurance		518		407		413		660
	\$	263,845	\$	250,577	\$	331,478	\$	404,909
Other Training & Professional Dues								
Travel	\$	_	\$	_	\$	11,623	\$	12,000
Tuition & Registration Fees		223		2,426		9,324		10,000
	\$	223	\$	2,426	\$	20,947	\$	22,000
Contractual Services								
Travel- Non-Training	\$	166	\$	627	\$	862	\$	_
Parking In City Facilities		5,280		7,508		8,910		10,500
Property Rental	\$	5,446	\$		\$	52,482 <b>62,254</b>	\$	99,000
Materials & Supplies	Ţ	3,440	J	0,134	Ţ	02,234	J	109,300
Office Supplies	\$	112	\$	_	\$	_	\$	_
Computer Supplies		_		43		_		2,000
Computer Hardware		4,831		_		_		12,000
Computer Software		709		768		_		2,000
Just In Time Office Supplies		508		1,823		2,132		4,000
	\$	6,160	\$	2,634	\$	2,132	\$	20,000
Interdepart Service Charges								
Charges From Print & Repro	\$	3,171	\$	5,322	\$	8,794	\$	10,475
Charges From M.V.M.		3,013		6,598		6,247		5,713
	\$	6,184	\$	11,919	\$	15,041	\$	16,188
	\$	1,081,210	\$	999,916	\$	1,445,862	\$	1,732,460



## Revenues

Miscellaneous

 2021 Actual	 2022 Actual	 2023 Unaudited	 2024 Budget
\$ 40,784	\$ 923	\$ 54	\$ _
\$ 40,784	\$ 923	\$ 54	\$ _

## **COMPARISON OF STAFFING LEVEL**

N Budget 2023	o. of Employees December 2023	Budget 2024	_
14	13	13	FULLTIME
0	0	0	VACANT FULL TIME
14	13	13	TOTAL FULL TIME
			=
0	1	1	PART TIME
0	0	1	VACANT PART TIME
0	1	2	TOTAL PART TIME
		<del></del>	=
14	14	15	TOTAL DIVISION



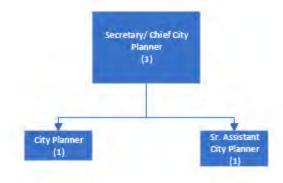
## Secretary Daniel A. Musson

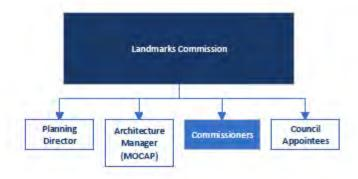
**Mission Statement:** To preserve Cleveland's heritage of historic buildings, sites, and districts by identifying architecturally and historically significant buildings, sites, and districts as local landmarks, and ensuring that appropriate changes occur to those properties according to the Secretary of the Interior's Standards for Rehabilitation.

Summary: The Cleveland Landmarks Commission is an eleven-member board, composed of seven members appointed by the Mayor, two by the City Council President, and two by virtue of office, with the charge to safeguard the City's heritage through the preservation of historic buildings and districts. The Commission recommends buildings, sites or historic districts that are eligible for local designation as landmarks by following the established criteria listed in the Landmarks Ordinance, Chapter 161 of the Codified Ordinances. Exterior changes to locally designated properties are reviewed by neighborhood-based design review committees, which are advisory to the Landmarks Commission, as part of the building permit process. The Landmarks Commission acts as a Certified Local Government in coordination with the State Historic Preservation Office and the National Park Service in National Register designation and cases involving Section 106 Environmental Reviews.

**Key Programs:** Design Review, Permits and Cases, Survey

	0.4.4W4.1	Historic Data					
	Output Metric	2021	2022	2023			
1	# Applications reviewed by the Commission	94	100	130			
2	# Applications reviewed by Design Review Committees	N/A	N/A	221			
3	# Building permit applications reviewed by Landmarks staff	558	515	523			
4	# Local Design Review Committee meetings administered by Landmarks staff	2	21	115			
5	# Landmarks Nominated by the Landmarks Commission	5	5	5			
6	# Landmarks designated by City Council	2	5	3			







		2021 Actual		2022 Actual		2023 Unaudited		2024 Budget
Salaries and Wages								
Full Time Permanent	\$	113,825	\$	107,301	\$	188,719	\$	207,858
Board Members		41,075		50,578		46,711		63,316
Longevity		800		800		875		875
Vacation Conversion		4,814		_		_		_
Separation Payments		_		44,484		_		_
Bonus Incentive			-	1,000		1,000		_
	\$	160,515	\$	204,163	\$	237,305	\$	272,049
Benefits								
Hospitalization	\$	12,052	\$	22,439	\$	33,456	\$	40,238
Prescription		2,583		2,472		6,435		7,873
Dental		588		516		1,187		1,218
Vision Care		180		150		173		208
Public Employees Retire System		22,076		22,147		32,634		38,279
Fica-Medicare		2,294		2,924		3,352		3,885
Workers' Compensation		1,376		2,223		2,193		2,476
Life Insurance		89		78		113		165
	\$	41,237	\$	52,950	\$	79,543	\$	94,342
Other Training & Professional Dues								
Travel	\$	_	\$	1,107	\$	2,319	\$	6,000
Professional Dues & Subscript								1,500
	\$	_	\$	1,107	\$	2,319	\$	7,500
Contractual Services Professional Services	ć	F 72F	ċ	2.706	٠	200	÷	10,000
	\$	5,735	\$	2,796	\$	308	\$	10,000
Advertising And Public Notice		225		108		_		500
Parking In City Facilities		200		91		189		1,000
Materials & Supplies	\$	6,159	\$	2,995	\$	497	\$	11,500
Just In Time Office Supplies	\$	379	\$	283	\$	688	\$	900
	\$	379	\$	283	\$	688	\$	900
Interdepart Service Charges								
Charges From Telephone Exch	\$	56	\$	69	\$	60	\$	99
Charges From Print & Repro		685		1,020		631		751
Charges From Central Storeroom		51		22		3		4
Charges From M.V.M.		_		_		_		3,000
	\$	792	\$	1,110	\$	694	\$	3,854
	\$	209,082	\$	262,609	\$	321,046	\$	390,145



## Revenues

Miscellaneous

2021 Actual		2022 Actual		 2023 Inaudited	2024 Budget			
\$	8,389	\$	_	\$ 600	\$	2,000		
\$	8,389	\$	_	\$ 600	\$	2,000		

## **COMPARISON OF STAFFING LEVEL**

		No. of Employees		
	Budget 2023	December 2023	Budget 2024	
				_
	3	3	3	FULLTIME
	3	3	3	
	0	0	0	VACANT FULL TIME
	3	3	3	TOTAL FULL TIME
_				_
	7	7	7	<b>BOARD MEMBERS</b>
	0	0	0	VACANT BOARD MEMBERS
	7	7	7	TOTAL BOARD MEMBERS
_				<b>-</b>
_	10	10	10	TOTAL DIVISION



## BOARD OF BUILDING STANDARDS AND APPEALS

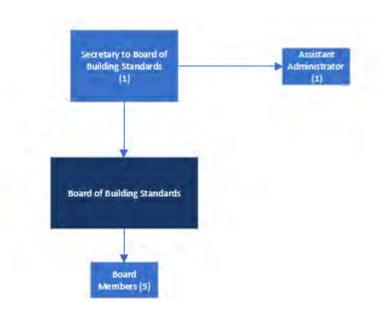
## Executive Secretary Carmella Davis

**Mission Statement:** To maintain and ensure high quality and safe standards in building construction by enforcing the Ohio Building Code, the Cleveland Building Code, and the Cleveland Rehabilitation Code.

**Summary:** The Board of Building Standards and Appeals approves or disapproves materials, types of construction, appliances, devices, or appurtenances proposed for use pursuant to the Cleveland Building Code, the Cleveland Rehabilitation Code, and the Ohio Building Code.

Key Programs: Ohio Building Code Review, Permits and Cases, Records Maintenance

	0.4.4354	Historic Data						
	Output Metric	2021	2022	2023				
1	Applications Received	157	223	320				
2	Ohio Building Code (OBC) Appeals	7	7	8				
3	Lead Appeals	3	5	5				
4	Permit Extension	4	2	5				
5	Fire Appeals	0	2	4				





# BOARD OF BUILDING STANDARDS AND APPEALS

		2021 Actual		2022 Actual		2023 Unaudited		2024 Budget
Salaries and Wages								
Full Time Permanent	\$	59,681	\$	85,176	\$	124,013	\$	147,200
Board Members		31,525		66,710		22,071		49,244
Longevity		700		700		1,500		800
Vacation Conversion		4,663		_		4,851		_
Bonus Incentive		_		2,000		_		_
Overtime		340		_		_		2,000
	\$	96,909	\$	154,586	\$	152,435	\$	199,244
Benefits								
Hospitalization	\$	14,416	\$	20,773	\$	24,942	\$	27,852
Prescription		3,073		3,599		5,487		6,061
Dental		804		882		1,273		1,055
Vision Care		99		128		215		216
Public Employees Retire System		13,266		19,101		30,661		28,004
Police & Firemens Disab & Pens		_		_		156		_
Fica-Medicare		1,354		2,170		2,966		2,650
Workers' Compensation		833		1,671		4,306		6,539
Life Insurance		44		85		126		110
Clothing Maintenance		_		_		67		_
	\$	33,890	\$	48,410	\$	70,199	\$	72,487
Other Training & Professional Dues								
Training	\$		\$		\$		\$	1,000
	\$	_	\$	_	\$	_	\$	1,000
Contractual Services								22.222
Professional Services	\$	_	\$	_	\$	_	\$	20,000
Court Reporter		2,495		2,580		3,965		12,000
Parking In City Facilities		10		74		612		800
Wellness Expense Anthem		139						_
W	\$	2,644	\$	2,654	\$	4,577	\$	32,800
Materials & Supplies Office Supplies	\$	_	\$		\$	_	\$	1,250
Just In Time Office Supplies	Ţ	170	J	427	J	765	J	800
Just III Time Office Supplies	\$	170 170	\$		\$	765	\$	
Interdepart Service Charges	<b>\$</b>	170	Þ	427	Þ	/05	Þ	2,050
Charges From Telephone Exch	\$	350	\$	508	\$	516	\$	848
Charges From Print & Repro		415	•	910	-	1,297		1,545
Charges From Central Storeroom		76		289		2,237		2,476
5	\$	841	\$	1,707	\$	4,050	\$	4,869
	\$	134,455	\$	207,783	\$	232,025	\$	312,450



# BOARD OF BUILDING STANDARDS AND APPEALS

#### Revenues

	 2021 Actual	 2022 Actual	 2023 Unaudited	 2024 Budget
Charges For Services	\$ 6,450	\$ 11,915	\$ 32,110	\$ 10,000
Licenses & Permits	_	130	_	_
Miscellaneous	5,099	_	_	_
	\$ 11,549	\$ 12,045	\$ 32,110	\$ 10,000

N	o. of Employees	5	
Budget 2023	December 2023	Budget 2024	-
2	2	2	FULL TIME
0	0	0	VACANT FULL TIME
2	2	2	TOTAL FULL TIME
			-
5	4	4	BOARD MEMBERS
0	0	1	VACANT BOARD MEMBERS
5	4	5	TOTAL BOARD MEMBERS
			=
7	6	7	TOTAL DIVISION



### BOARD OF ZONING APPEALS

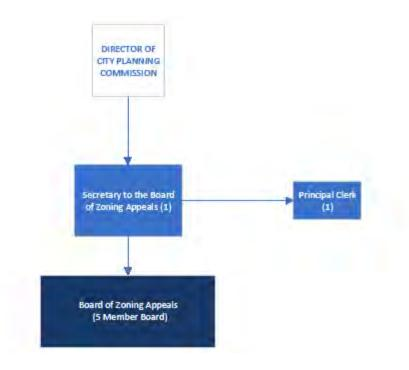
#### Secretary Elizabeth Kukla

**Mission Statement:** To fairly and objectively hear and decide on actions involving the interpretation of the City's Zoning Code and any appeal within the authority of the Board from an administrative action or order that may be brought before it.

**Summary:** The Board of Zoning Appeals is composed of five (5) members appointed by the Mayor. Public hearings are conducted for each case where evidence is presented by applicants, City Officials and relevant parties to justify the Board in granting relief from practical difficulty and unnecessary hardship caused by strict compliance with provisions of the City's Zoning Code. The administrative staff of the Board maintains detailed records of the proceedings of the Board of Zoning Appeals as required by the City Charter and Laws of the State of Ohio.

**Key Programs:** Appeals Processing, Case Research, Public Notice, Appellant Customer Service

	Ontaria Matria	Historic Data						
	Output Metric	2021	2022	2023				
1	Total Cases Processed	208	237	237				
2	Cases Granted	188	20	142				
3	Cases Denied	7	19	18				
4	Cases Dismissed/Withdrawn	13	15	20				
5	Cases Pending	0	0	57				





# BOARD OF ZONING APPEALS

		2021 Actual		2022 Actual		2023 Unaudited		2024 Budget
Salaries and Wages								
Full Time Permanent	\$	124,940	\$	108,387	\$	119,597	\$	144,454
Board Members		37,370		35,846		39,854		38,414
Longevity		600		300		600		775
Vacation Conversion		2,994		_		1,557		_
Bonus Incentive		_		1,000		1,000		_
	\$	165,903	\$	145,533	\$	162,608	\$	183,643
Benefits								
Hospitalization	\$	22,541	\$	25,212	\$	25,764	\$	30,986
Prescription		4,392		4,101		5,055		6,061
Dental		1,097		925		916		939
Vision Care		180		152		173		208
Public Employees Retire System		23,344		20,166		22,211		25,870
Fica-Medicare		2,331		2,033		2,270		2,613
Workers' Compensation		1,265		2,875		1,474		1,665
Life Insurance		89		78		75		110
	\$	55,240	\$	55,543	\$	57,939	\$	68,452
Other Training & Professional Dues								
Travel	\$	_	\$	_	\$	350	\$	_
Tuition & Registration Fees		_		925		_		900
	\$	_	\$	925	\$	350	\$	900
Contractual Services								
Court Reporter	\$	5,664	\$	6,235	\$	10,800	\$	13,000
Parking In City Facilities		3				476		1,400
	\$	5,667	\$	6,235	\$	11,276	\$	14,400
Materials & Supplies								
Office Supplies	\$	_	\$	_	\$	_	\$	400
Just In Time Office Supplies		244		719		622		200
	\$	244	\$	719	\$	622	\$	600
Claims, Refunds, Maintenance Judgments, Damages, & Claims	خ		ċ		ċ		ċ	300
Judgments, Damages, & Claims	\$		\$		\$		\$	
Interdepart Service Charges	\$	_	\$	_	\$	_	\$	300
Charges From Telephone Exch	\$	901	\$	1,141	\$	1,054	\$	1,731
Charges From Print & Repro	•	1,873	,	2,219	,	3,558	,	4,239
Charges From Central Storeroom		3,710		3,861		6,430		7,126
	\$	6,484	\$	7,221	\$	11,042	<u>\$</u>	13,096
	\$	233,539	\$	216,174	\$	243,837	\$	281,391
	<del></del>	233,339	<u>ب</u>	210,174	=	243,03/	<del>-</del>	201,371



# BOARD OF ZONING APPEALS

#### Revenues

	 2021 Actual	 2022 Actual	 2023 Unaudited	 2024 Budget
Charges For Services	\$ 18,400	\$ 17,595	\$ 19,480	\$ 25,000
Miscellaneous	9,229	_	_	_
	\$ 27,629	\$ 17,595	\$ 19,480	\$ 25,000

	5	lo. of Employees	N
_	Budget 2024	December 2023	Budget 2023
FULL TIME	2	2	2
VACANT FULL TIME	0	0	0
TOTAL FULL TIME	2	2	2
=			
BOARD MEMBERS	5	5	5
VACANT BOARD MEMBERS	0	0	0
TOTAL BOARD MEMBERS	5	5	5
_			
TOTAL DIVISION	7	7	7



#### **Executive Director Rachon Long**

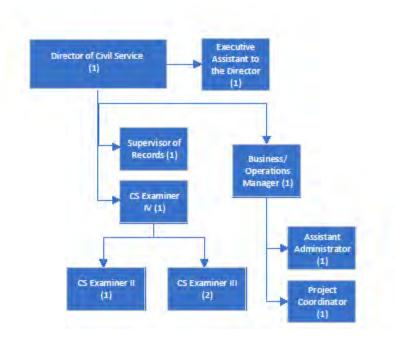
**Mission Statement:** To create and implement policies and procedures to attract, hire and promote qualified candidates by establishing, ensuring and maintaining an equitable and creditable system for public service employment who will best serve the needs of the citizens of the City of Cleveland.

Summary: The Commission provides oversight of hiring and promotions, and promotes the values of the public service, as well as maintains, administers and enforces Civil Service Rules, and conducts meetings and administrative hearings as required. The Commission's role is similar to human resources, in that one of the primary objectives is to attract and retain qualified employees who will provide efficient and effective services to the citizens. Selection of qualified candidates is done through Civil Service exams are designed to establish baseline knowledge and skill set for classified civil service positions, and determines whether or not a candidate meets the established minimum qualifications. The Commission regularly facilitates board meetings to discuss and act upon related issues, as well as appeal hearings for disputed actions, i.e., disciplinary action and other administrative actions.

**Key Programs:** Commission Meetings, Testing, Eligibility and Certification, Record Management

	0.4.434.1		Historic Data						
	Output Metric	2021	2022	2023*					
1	Number of Job Postings	299	546	481					
2	Number of Test Bulletins	113	214	87					
3	Number of Applicants	18,395	23,326	20,492					

<sup>\*</sup>As of 9/30/23





Board Members         39,675         40,269         46,173         45,523           Part-Time Permanent         11,490         28,551         8,086         23,232           Longevity         3,275         2,900         1,800         2,23           Vacation Conversion         2,018         44,684         1,962         3,3           Separation Payments         1,654         44,684         1,962         3,3           Bonus Incentive         ————————————————————————————————————			2021 Actual		2022 Actual		2023 Unaudited		2024 Budget
Board Members         39,675         40,269         46,173         45,58           Part-Time Permanent         11,490         28,551         8,086         23,33           Longevity         3,275         2,900         1,800         2,23           Vacation Conversion         20,183         —         8,314         1,962         3,3           Bonus Incentive         —         5,000         —         4,6         3,0         1,654         44,684         1,962         4,6         3,0         3,0         1,654         44,684         1,962         4,6         4,6         3,0         1,654         44,684         1,962         3,0         4,6         1,5         1,5         1,5         1,5         1,5         1,5         1,5         1,5         1,5         1,5         1,5         1,5         1,5         1,5         1,5	Salaries and Wages								
Part-Time Permanent         11,490         28,551         8,086         23,252           Longevity         3,275         2,900         1,800         2,20           Vacation Conversion         20,188         —         8,314         —           Separation Payments         1,654         4,464         1,962         3,08           Bonus Incentive         —         5,000         —         4,0           Overtime         3,068         10,542         4,05         4,0           Covertime         3,068         10,542         4,05         4,4           Mospitalization         \$ 53,629         \$ 105,44         \$ 63,448         \$ 159,6           Prescription         10,943         11,215         12,953         3,33,0           Detatl         1,773         1,682         2,252         5,53,20           Vision Care         497         419         440         10,20         133,33           Peublic Employees Retire System         60,710         5,790         75,128         133,33           Fica-Medicare         5,12         6,426         7,901         133,4           Fica-Medicare         5,23         1,92         5,06         5,2           Uhen p	Full Time Permanent	\$	357,091	\$	329,582	\$	496,602	\$	878,147
Congevity	Board Members		39,675		40,269		46,173		45,386
Vacation Conversion         20,183         —         8,314         8,314         3,33<	Part-Time Permanent		11,490		28,551		8,086		23,002
Separation Payments         1,654         44,684         1,962         3,88           Bonus Incentive         3,068         10,542         405         4,4           Covertime         3,068         10,542         405         4,4           Senefits         40         436,437         5,612         5,63,428         5,53,629           Hospitalization         5,53,629         1,105,431         1,21,531         3,33,33           Prescription         10,943         1,21,561         6,34,48         5,159,23           Vision Care         497         1,193         4,193         4,12,53         3,33,33           Fica-Medicare         6,127         6,426         7,901         1,33,33           Fica-Medicare         6,127         6,426         7,901         1,33,33           Fica-Medicare         6,127         6,426         7,901         1,33,33           Fica-Medicare         3,721         4,962         5,002         5,002           Unification Fee         3,721         4,962         5,002         5,002           Unification Fee         3,723         1,902         1,902         1,902         1,902         1,902         1,902         1,902         1,902         1,902	Longevity		3,275		2,900		1,800		2,500
Bonus Incentive         —         5,000         —         —         4         1         1         1         1         1         1         2         1         3	Vacation Conversion		20,183		_		8,314		_
Overtinine         3.06         10,542         3.06         4.0           Benefits         Benefits         8.0         5.0	Separation Payments		1,654		44,684		1,962		3,000
Benefits         Same of the standard of the s	Bonus Incentive		_		5,000		_		_
Prosest   Professional Dues   Professional Dues   Professional Supplies   Pr	Overtime		3,068		10,542		405		4,500
Nospitalization		\$	436,437	\$	461,528	\$	563,342	\$	956,535
Prescription         10,943         12,156         12,953         3.3           Dental         1,773         1,682         2,252         5,           Vision Care         497         419         440         13,           Public Employees Retire System         60,710         57,790         75,128         133,           Fica-Medicare         6,127         6,426         7,901         13,           Workers' Compensation         3,721         4,962         5,069         5,           Life Insurance         233         207         207         5           Unemployment Compensation         ————————————————————————————————————	Benefits								
Dental         1,773         1,682         2,252         5,5           Vision Care         497         419         440         1,33           Public Employees Retire System         60,710         57,790         75,128         133,33           Fica-Medicare         6,127         6,426         7,901         13,33           Workers' Compensation         3,721         4,962         5,069         5,           Life Insurance         233         207         207         5           Unemployment Compensation	Hospitalization	\$	53,629	\$	105,444	\$	63,448	\$	159,386
Vision Care         497         419         440           Public Employees Retire System         60,710         57,790         75,128         133, 313, 751           Fica-Medicare         61,27         6,426         7,901         13, 751           Workers' Compensation         3,721         4,962         5,069         5, 75, 751           Life Insurance         233         207         207         207           Unemployment Compensation         —         —         1,505         —           Unemployment Compensation         —         —         —         1,505         —           Unemployment Compensation         —         —         —         1,505         —         —         —         —         1,505         —         —         —         —         —         —         5,535         —	Prescription		10,943		12,156		12,953		33,362
Public Employees Retire System         60,710         57,790         75,128         13.3, 1	Dental		1,773		1,682		2,252		5,998
Fica-Medicare         6,127         6,426         7,901         13,31           Workers' Compensation         3,721         4,962         5,069         5,66           Life Insurance         233         207         207           Unemployment Compensation         ————————————————————————————————————	Vision Care		497		419		440		972
Workers' Compensation         3,721         4,962         5,069         5,053         5,009         5,009         5,009         5,009         5,009         1,010         1,009<	Public Employees Retire System		60,710		57,790		75,128		133,283
Life Insurance         233         207         207           Unemployment Compensation         ————————————————————————————————————	Fica-Medicare		6,127		6,426		7,901		13,824
Unemployment Compensation         —         —         1,505           S 137,633         189,087         168,902         353,70           Computer Soluping Professional Dues           Travel         \$         —         —         613         —           Tuition & Registration Fees         —         —         —         6133         —           Other Training Supplies         755         —         —         —           Professional Dues & Subscript         —         —         300         1,610         —         4,4           Professional Dues & Subscript         —         —         300         1,610         —         4,4           Professional Dues & Subscript         —         —         300         1,610         —         4,4           Professional Dues & Subscript         —         —         300         1,610         —         4,4           Professional Services         —         —         —         3,00         —         1,6         —         370         —         —         1,6         —         3,00         —         1,6         —         —         2,0         —         —         —         1,0         — <t< td=""><td>Workers' Compensation</td><td></td><td>3,721</td><td></td><td>4,962</td><td></td><td>5,069</td><td></td><td>5,725</td></t<>	Workers' Compensation		3,721		4,962		5,069		5,725
Other Training & Professional Dues         \$ 137,633         \$ 189,087         \$ 168,902         \$ 353,000           Travel         \$ - \$ \$ - \$ \$ 179         \$ 179         \$ 170	Life Insurance		233		207		207		563
Other Training & Professional Dues           Travel         \$ — \$ — \$ 179 \$ 179 \$ 179           Tuition & Registration Fees         — — — — — — — — — — — — — — — — — — —	Unemployment Compensation		_		_		1,505		_
Travel         \$         -         \$         179         \$           Tuition & Registration Fees         -         -         -         613         1,           Other Training Supplies         755         -		\$	137,633	\$	189,087	\$	168,902	\$	353,113
Tuition & Registration Fees         —         —         613         1, other Training Supplies         755         —									
Other Training Supplies         755         — <td></td> <td>\$</td> <td>_</td> <td>\$</td> <td>_</td> <td>\$</td> <td></td> <td>\$</td> <td>_</td>		\$	_	\$	_	\$		\$	_
Professional Dues & Subscript         —         300         1,610         4,60           Contractual Services           Professional Services         \$ 285,955         \$ 112,071         \$ 61,646         \$ 370,           Court Reporter         4,741         4,786         1,103         16,           Referee Services         —         —         3,088         35,           Medical Services         225,000         190,000         99,000         200,           Freight Expense         —         75         —         75,           Advertising And Public Notice         —         —         75         —         75,           Parking In City Facilities         5         515,748         307,303         \$ 166,359         \$ 697,400           Materials & Supplies         —         \$ 246         \$ —         \$ 185         \$			_		_		613		1,500
Contractual Services         \$ 755         \$ 300         \$ 2,401         \$ 5,50           Professional Services         \$ 285,955         \$ 112,071         \$ 61,646         \$ 370,           Court Reporter         4,741         4,786         1,103         16,           Referee Services         — — — — — 3,088         35,           Medical Services         225,000         190,000         99,000         200,           Freight Expense         — — — 75         — — 75,           Advertising And Public Notice         — — — — — — 75,         — — 75,           Parking In City Facilities         52         371         1,522         1,           Materials & Supplies         — — — — — — \$ 185         \$ 697,50           Computer Software         \$ 246         \$ — — \$ 185         \$ 185			755		_		_		_
Contractual Services         Professional Services       \$ 285,955       \$ 112,071       \$ 61,646       \$ 370,070         Court Reporter       4,741       4,786       1,103       16,000         Referee Services       ————————————————————————————————————	Professional Dues & Subscript				-				4,000
Professional Services         \$ 285,955         \$ 112,071         \$ 61,646         \$ 370, 60,600           Court Reporter         4,741         4,786         1,103         16, 646         16,		\$	755	\$	300	\$	2,401	\$	5,500
Court Reporter       4,741       4,786       1,103       16,         Referee Services       —       —       3,088       35,         Medical Services       225,000       190,000       99,000       200,         Freight Expense       —       75       —         Advertising And Public Notice       —       —       —       75,         Parking In City Facilities       52       371       1,522       1,         \$ 515,748       \$ 307,303       \$ 166,359       \$ 697,5         Materials & Supplies         Computer Software       \$ 246       \$ —       \$ 185       \$		¢	285 955	¢	112 071	¢	61 646	¢	370,000
Referee Services         —         —         3,088         35,           Medical Services         225,000         190,000         99,000         200,           Freight Expense         —         75         —           Advertising And Public Notice         —         —         —         75,           Parking In City Facilities         52         371         1,522         1,           \$ 515,748         \$ 307,303         \$ 166,359         \$ 697,5           Materials & Supplies           Computer Software         \$ 246         \$ —         \$ 185         \$		4		Ţ		Ţ		J	16,000
Medical Services         225,000         190,000         99,000         200,           Freight Expense         —         75         —           Advertising And Public Notice         —         —         —         75,           Parking In City Facilities         52         371         1,522         1,           \$ 515,748         \$ 307,303         \$ 166,359         \$ 697,50           Materials & Supplies         —         \$ 185         \$	•				4,700				35,000
Freight Expense         —         75         —           Advertising And Public Notice         —         —         —         75,           Parking In City Facilities         52         371         1,522         1,           \$ 515,748         \$ 307,303         \$ 166,359         \$ 697,500           Materials & Supplies         —         \$ 246         \$ —         \$ 185         \$			225 000		100 000				200,000
Advertising And Public Notice       —       —       —       75,         Parking In City Facilities       52       371       1,522			223,000				99,000		200,000
Parking In City Facilities         52         371         1,522         1,697,8           \$ 515,748         \$ 307,303         \$ 166,359         \$ 697,8           Materials & Supplies           Computer Software         \$ 246         \$ —         \$ 185         \$	- '		_		73		_		75.000
\$     515,748     \$     307,303     \$     166,359     \$     697,500       Materials & Supplies       Computer Software     \$     246     \$     —     \$     185     \$	_				271		1.522		75,000
Materials & Supplies         \$ 246 \$ - \$ 185 \$           Computer Software         \$ 246 \$ - \$ 185 \$	Parking in City Facilities	<del>-</del>		_		_		_	1,500
Computer Software \$ 246 \$ — \$ 185 \$	Materials & Supplies	Ş	313,/48	Þ	307,303	Þ	100,339	Þ	697,500
		\$	246	\$	_	\$	185	\$	750
Food $-$ 89 $-$ 1.	Food		_		89		_		1,000



# **Expenditures (Continued)**

	 2021 Actual	 2022 Actual	 2023 Unaudited	 2024 Budget
Other Supplies	338	_	_	_
Just In Time Office Supplies	1,910	1,340	4,974	6,000
	\$ 2,494	\$ 1,429	\$ 5,159	\$ 7,750
Maintenance				
Maintenance Contracts	\$ _	\$ _	\$ _	\$ 700
	\$ _	\$ _	\$ _	\$ 700
Interdepart Service Charges				
Charges From Telephone Exch	\$ 3,157	\$ 3,041	\$ 2,880	\$ 4,729
Charges From Print & Repro	5,900	6,583	4,716	5,618
Charges From Central Storeroom	145	638	37	41
	\$ 9,203	\$ 10,261	\$ 7,633	\$ 10,388
	\$ 1,102,269	\$ 969,908	\$ 913,795	\$ 2,031,486

#### **Revenues**

	 2021 Actual	 2022 Actual	 2023 Unaudited	 2024 Budget
Charges For Services	\$ _	\$ _	\$ 260	\$ _
Miscellaneous	22,942	_	_	_
	\$ 22,942	\$ _	\$ 260	\$ _



Budget 2023	No. of Employees December 2023	Budget 2024	_
4	10 0	10 1	FULL TIME VACANT FULL TIME
8	10	11	TOTAL FULL TIME
1	0	0	PART TIME
0	0	1	VACANT PART TIME
1	0	1	TOTAL PART TIME
			=
5	5	5	<b>BOARD MEMBERS</b>
0	0	0	VACANT BOARD MEMBERS
5	5	5	TOTAL BOARD MEMBERS
			_
14	15	17	TOTAL DIVISION



#### Director Angela Shute-Woodson

**Mission Statement:** To promote amicable relations among the racial and cultural groups within the community.

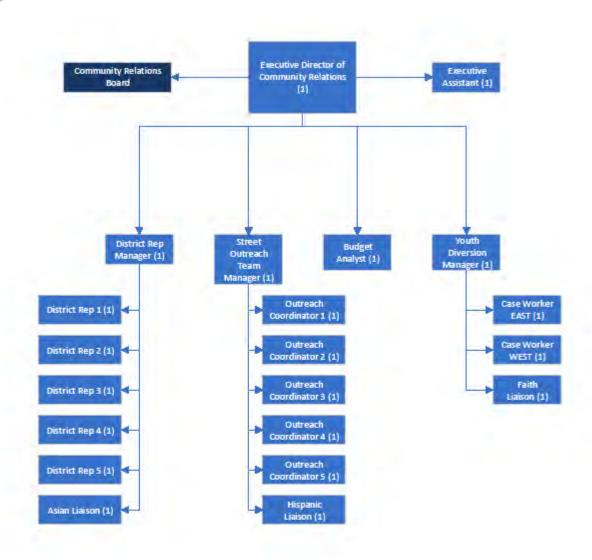
Summary: The Community Relations Board was established in 1945 and was the first such body in the country to be established by municipal ordinance. The Board is responsible for improving cross-cultural relationships in a city with a diverse racial, ethnic and religious populations by resolving community conflicts and ameliorating inequities based on racial and social biases, and developing proactive strategies for affirmative actions and programs that promote multi-cultural harmony. Program activities focus on the most commonly identified concerns of the community which include police-community cooperation, youth and young adult intervention, culturally and socially segregated housing patterns and relationships involving our schools, youth and neighborhood residents.

**Key Programs:** District Representatives, Cultural and Faith Liaisons, Youth Diversion Team, Street Outreach Team.

	0.1.1.1.1.1.1.1.1.1.1.1.1.1.1.1.1.1.1.1		Historic Data	
	Output Metric	2021	2022	2023
1	# Youth Served Youth Diversion Team	40	95	86
2	# of Notifications and Deployment Outreach Team	149*	108*	120
3	# of Specific Outreach Engagements by			
	District Rep 1	250	600	700
	District Rep 2	240	600	800
	District Rep 3	n/a*	116*	n/a
	District Rep 4	240	460	500
	District Rep 5	5*	460	200
4	# of Cultural Events and Engagements Completed			
	Asian Liaison	n/a	240	400
	Hispanic Liaison	n/a	800	1,000
	Faith Liaison	n/a	120	300

<sup>\*</sup>Data impacted by District Representative passing, New Hires of 5th District Rep June 2023 and 3rd District Hire Jan 2024







		2021 Actual		2022 Actual		2023 Unaudited		2024 Budget
Salaries and Wages								
Full Time Permanent	\$	1,088,503	\$	1,016,459	\$	1,177,102	\$	1,387,956
Board Members		86,975		108,677		106,185		108,126
Part-Time Permanent		_		_		17,308		_
Longevity		6,875		6,850		5,750		6,525
Vacation Conversion		11,309		_		7,014		_
Separation Payments		1,558		10,916		_		_
Bonus Incentive		_		10,000		2,000		_
Overtime		258		_		736		_
	\$	1,195,478	\$	1,152,902	\$	1,316,094	\$	1,502,607
Benefits								
Hospitalization	\$	218,450	\$	225,632	\$	166,013	\$	481,209
Prescription		45,892		40,604		35,946		53,566
Dental		10,660		8,779		6,411		9,140
Vision Care		1,877		1,599		1,339		1,956
Public Employees Retire System		171,243		158,381		165,743		211,931
Fica-Medicare		15,686		15,065		16,109		19,976
Workers' Compensation		22,488		16,409		(776)		15,000
Life Insurance		888		807		612		1,079
	\$	487,184	\$	467,276	\$	391,396	\$	793,857
Other Training & Professional Dues								
Travel	\$	_	\$	1,390	\$	_	\$	5,000
Tuition & Registration Fees		4,053		1,803		_		10,000
Training						300		
Control to al Comito a	\$	4,053	\$	3,192	\$	300	\$	15,000
Contractual Services Professional Services	\$	200,000	\$	_	\$	305,754	\$	717,000
Mileage (Private Auto)	4	668	4	1,660	4	4,935	7	8,500
Parking In City Facilities		1,532		2,050		3,990		4,000
Property Rental		1,332		2,030		58,164		59,329
rioperty heritai	\$	202,200	\$	3,711	<u> </u>	372,844	<u> </u>	788,829
Materials & Supplies	•	202,200	Ţ	3,711	Ţ	372,044	Ţ	700,023
Office Supplies	\$	_	\$	_	\$	227	\$	3,000
Clothing		_		_		492		_
Food		42		_		1,500		1,500
Special Events Supplies		_		_		1,000		1,000
Just In Time Office Supplies		1,984		2,499		1,344		5,400
	\$	2,026	\$		\$	4,563	\$	10,900
Interdepart Service Charges								
Charges From Telephone Exch	\$	14,029	\$	13,316	\$	15,265	\$	25,000



# **Expenditures (Continued)**

	 2021 Actual	 2022 Actual	-	2023 Unaudited	 2024 Budget
Charges From Print & Repro	4,047	12,913		14,252	18,000
Charges From Central Storeroom	2,079	3,268		2,299	4,312
Charges From M.V.M.	46	474		92	500
	\$ 20,200	\$ 29,970	\$	31,908	\$ 47,812
	\$ 1,911,140	\$ 1,659,550	\$	2,117,105	\$ 3,159,005
Revenues					
	 2021 Actual	 2022 Actual		2023 Unaudited	2024 Budget
Miscellaneous	\$ 54,775	\$ 7	\$	400	\$ _
	\$ 54,775	\$ 7	\$	400	\$ _

N	o. of Employees	5	
lget 23	December 2023	Budget 2024	-
22	21	21	FULLTIME
0	0	1	VACANT FULL TIME
22	21	22	TOTAL FULL TIME
12	12	12	BOARD MEMBERS
0	0	0	VACANT BOARD MEMBERS
12	12	12	TOTAL BOARD MEMBERS
			=
34	33	34	TOTAL DIVISION



### Director Joyce Pan Huang

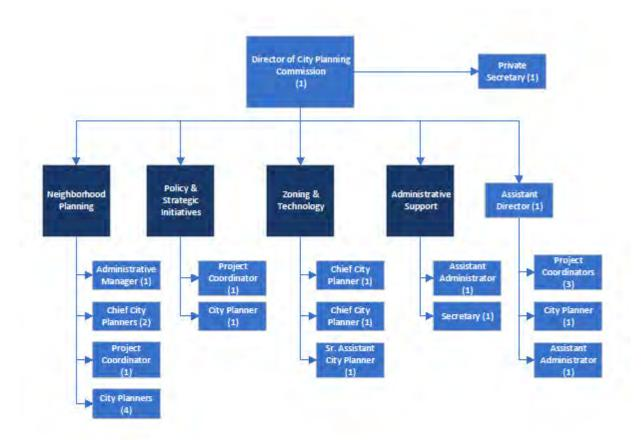
**Mission Statement:** To advocate for the preservation and establishment of prosperous communities that are authentic and diverse providing equitable access to the resources necessary for residents to thrive by enhancing physical development, preserving the City's history, and creating places for people that are healthy, sustainable and vibrant for current and future generations.

**Summary:** The City Planning Commission is composed of seven members, six of whom are mayoral appointments and the seventh is an appointment of City Council. The Planning Commission is responsible for adopting and maintaining a General Plan for the City, maintaining the City's Zoning Map and Code, undertaking capital improvements planning, and conducting design review in neighborhood and downtown districts. The Commission is responsible for reviewing and acting upon all legislation regarding planning, zoning, capital improvements, and physical development. The City Planning department is staff to the City Planning Commission and provides a variety of planning policies and services to the administration in service of the City of Cleveland.

**Key Programs:** Citywide Planning, Planning Administration, Zoning Administration, Strategic Initiatives, Public Realm and Major Projects

		Historic Data							
	Output Metric	2021	2022	2023					
1	# of items on ArcGIS Online shared to the public	n/a	15	28					
2	# of map changes passed by City Council	n/a	14	9					
3	# of Design Review Cases	238	222	228					
4	Total design review events	338	287	266					
5	# of Cases Acted on in 45 days	332	281	259					
6	# of Land Bank Cases Reviewed	279	207	324					









•		2021 Actual		2022 Actual		2023 Unaudited		2024 Budget
Salaries and Wages								
Full Time Permanent	\$	1,230,624	\$	1,181,211	\$	1,432,072	\$	1,768,707
Seasonal		_		_		(4,973)		_
Board Members		40,950		37,497		40,730		54,354
Part-Time Permanent		_		2,204		26,902		_
Longevity		5,475		4,875		4,800		5,800
Vacation Conversion		19,811		_		566		_
Separation Payments		13,163		14,791		8,883		68,000
Bonus Incentive		_		17,000		2,000		_
	\$	1,310,022	\$	1,257,577	\$	1,510,980	\$	1,896,861
Benefits								
Hospitalization	\$	188,948	\$	257,922	\$	202,501	\$	321,764
Prescription		39,808		36,811		40,854		63,205
Dental		9,747		8,604		9,091		11,621
Vision Care		1,716		1,441		1,695		2,260
Public Employees Retire System		185,488		170,464		199,995		238,715
Fica-Medicare		17,798		16,956		19,633		26,654
Workers' Compensation		11,379		14,173		25,736		16,000
Life Insurance		870		766		743		1,283
Unemployment Compensation		_		_		6,116		_
	\$	455,753	\$	507,137	\$	506,365	\$	681,502
Other Training & Professional Dues								
Travel	\$	_	\$	3,355	\$	16,488	\$	14,000
Tuition & Registration Fees		505		2,975		9,127		10,000
	\$	505	\$	6,330	\$	25,615	\$	24,000
Contractual Services Professional Services	ė	500,000	\$		\$	15 000	ċ	175,000
	Ş	500,000	Ş	— 1,449	Ş	15,000 1,400	\$	
Advertising And Public Notice		_		,				2,500
Participation Fee		1.004		5,549		1,440		8,000
Parking In City Facilities		1,094		325		664		1,000
Other Contractual		45,750		10,460		68,356		621,500
Local Match-Grant Programs		_		150,000		100,000		100,000
Credit Card Processing Fees			_		_	5,890	_	
Materials & Supplies	\$	546,844	\$	167,783	\$	192,750	\$	908,000
Office Supplies	\$	686	\$	1,102	\$	558	\$	2,000
Computer Hardware	т	_	*	2,246	•	1,201	7	1,500
Computer Software		3,352		293				2,500
Just In Time Office Supplies		2,735		2,768		1,509		5,000
Just in fillie Office Jupplies		۷,/ ک		2,700		1,509		3,000



# **Expenditures (Continued)**

	2021 Actual		 2022 Actual	 2023 Unaudited	2024 Budget
	\$	6,773	\$ 6,408	\$ 3,268	\$ 11,000
Interdepart Service Charges					
Charges From Telephone Exch	\$	5,579	\$ 5,947	\$ 7,747	\$ 13,000
Charges From Print & Repro		5,261	6,733	6,487	9,000
Charges From Central Storeroom		339	441	428	582
Charges From M.V.M.		626	1,295	242	1,962
	\$	11,805	\$ 14,416	\$ 14,904	\$ 24,544
Capital Outlay					
Transfer To Capital Project	\$	_	\$ 648,000	\$ 560,000	\$ 200,000
	\$	_	\$ 648,000	\$ 560,000	\$ 200,000
	\$	2,331,702	\$ 2,607,651	\$ 2,813,882	\$ 3,745,907
Revenues					
		2021 Actual	 2022 Actual	 2023 Unaudited	2024 Budget
Miscellaneous	\$	67,018	\$ 361	\$ _	\$ _
	\$	67,018	\$ 361	\$ _	\$ _

	N	o. of Employees	5	
_	Budget 2023	December 2023	Budget 2024	_
	23	23	23	FULL TIME
	0	0	0	VACANT FULL TIME
	23	23	23	TOTAL FULL TIME
				_
	6	5	5	BOARD MEMBERS
_	0	1	1	VACANT BOARD MEMBERS
	6	6	6	TOTAL BOARD MEMBERS
				<del>-</del>
	29	29	29	TOTAL DIVISION
-				



### BOXING AND WRESTLING COMMISSION

### Chairman Abdul A. Muhaymin

**Mission Statement:** To promote and enhance amateur boxing and wrestling competitions throughout the City of Cleveland with emphasis on growth, character building and sportsmanship.

**Summary:** The Commission approves and supervises all amateur boxing contests and professional wrestling exhibitions. The Commission is also responsible for the training and furnishing of officials (referees, Judges, and Timekeepers) for all bouts as well as overseeing ticket sales, receipts, and fund disbursements.

### **Key Programs:** None

	Output Metric	Historic Data								
	<b>у ш.р.ш. 1.200.1.2</b>	2021	2022	2023						
1	Recreation center boxing participants	55	75	96						
2	City of Cleveland boxing events in Recreation	2	3	2						
3	Boxing instructors (Total)	9	11	13						

We average 400 - 500 visitors per boxing event held at City of Cleveland facilities.





# BOXING AND WRESTLING COMMISSION

# **Expenditures**

	 2021 Actual	 2022 Actual	 2023 Unaudited	 2024 Budget
Salaries and Wages				
Board Members	\$ 7,775	\$ 7,775	\$ 7,775	\$ 9,534
Part-Time Permanent	7,200	2,400	257	17,930
	\$ 14,975	\$ 10,175	\$ 8,032	\$ 27,464
Benefits				
Hospitalization	\$ _	\$ 2,565	\$ _	\$ _
Public Employees Retire System	2,097	1,551	1,047	3,848
Fica-Medicare	217	148	113	402
Workers' Compensation	128	119	69	78
	\$ 2,442	\$ 4,381	\$ 1,229	\$ 4,328
	\$ 17,417	\$ 14,556	\$ 9,261	\$ 31,792
Revenues				
	 2021 Actual	 2022 Actual	 2023 Unaudited	 2024 Budget
Miscellaneous	\$ 820	\$ _	\$ _	\$ _

#### **COMPARISON OF STAFFING LEVEL**

820 \$

\$

N Budget 2023	o. of Employees December 2023	Budget 2024	_
3	1	1	BOARD MEMBERS
0	0	2	VACANT BOARD MEMBERS
3	1	3	TOTAL BOARD MEMBERS
3	1	3	= - TOTAL DIVISION =



#### Director Sarah O'Keeffe

**Mission Statement:** To lower carbon emissions and improve the health and well-being of people, air, land and water in the face of a changing climate by supporting the operations of the City of Cleveland by working with residents, businesses, community organizations and other leaders.

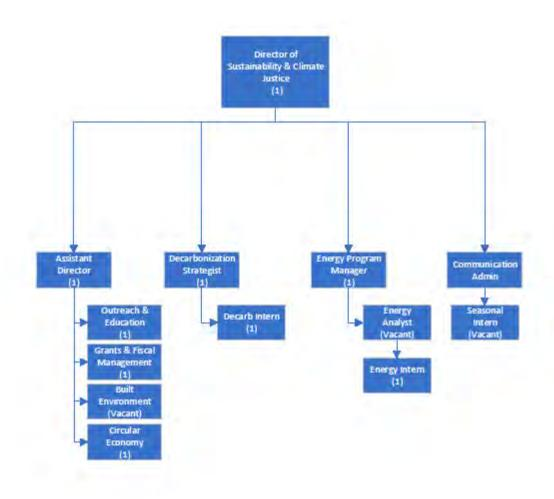
**Summary:** The Office staff have technical knowledge in energy, buildings, waste, natural systems, and in climate change and bring new ideas to the city. The staff co-create policies and programs that help our city and residents lower energy use, use more renewable energy, have and use healthier transportation, have healthier and better buildings, get rid of waste, and have more and healthier natural spaces and trees throughout the city.

**Key Programs:** Cleveland Climate Action Plan, Municipal Action Plan, Circular Cleveland, Cleveland's Clean and Equitable Energy Future, Sustainable Cleveland

		Historic Data						
	Output Metric	2021	2022	2023				
1	Number of external stakeholder engagements	56	106	68				
1a	Number of participants	1,142	1,253	967				
2	Number of internal stakeholder engagements	Not tracked separately	5	5				
2a	Number of internal city participants	Not tracked separately	55	68				
3	Number of active solar installations through programs that are directly influenced by or managed by the City of Cleveland – RESIDENTIAL / CITY	N/A	4 resident. 0 city	3 resident. 6 city (in design)				
4a	Number of EV charging station installs through programs that are directly influenced by or managed by the City of Cleveland – PUBLICLY ACCESSIBLE	0	1	3				
4b	Total Number of Grants Awarded	6	3	2				
5	Total amount of grants accounted for and accepted	\$205,000	\$105,000	\$940,000				

<sup>\*</sup>As of 12/31/23







		2021 Actual		2022 Actual		2023 Unaudited		2024 Budget
Salaries and Wages								
Full Time Permanent	\$	603,375	\$	462,072	\$	611,206	\$	771,415
Part-Time Permanent		_		58,348		23,578		40,000
Longevity		2,325		1,825		1,350		1,825
Vacation Conversion		5,975		_		13,405		_
Separation Payments		4,391		46,062		2,694		_
Bonus Incentive				8,000				
Benefits	\$	616,066	\$	576,306	\$	652,233	\$	813,240
Hospitalization	\$	53,812	\$	74,363	\$	48,594	\$	91,335
Prescription		11,975		8,832		9,500		17,869
Dental		2,516		1,701		1,983		3,335
Vision Care		770		524		461		708
Public Employees Retire System		89,300		72,902		87,902		114,107
Fica-Medicare		8,786		8,226		9,261		11,803
Workers' Compensation		5,314		6,529		33,377		10,578
Life Insurance		418		352		277		464
Unemployment Compensation		_		1,150		2,995		_
	\$	172,889	\$	174,577	\$	194,350	\$	250,199
Other Training & Professional Dues								
Travel	\$	_	\$	8,871	\$	17,241	\$	14,250
Tuition & Registration Fees		450		3,800		5,101		5,000
Training		369		_		650		1,300
Professional Dues & Subscript		8,642		10,659		11,775		16,000
	\$	9,461	\$	23,330	\$	34,767	\$	36,550
Contractual Services Professional Services	\$	176,151	\$	12,956	\$	72,147	\$	119,000
Advertising And Public Notice	Ţ	1,862	J	2,700	Ų	3,862	Ţ	3,000
Program Promotion		1,002		952		1,139		3,000
Parking In City Facilities				932		115		
Property Rental		450		1,800		54,068		59,018
Other Contractual		44,654		48,882		300		61,000
Other contractal	\$	223,117	<u> </u>	67,290	<u> </u>	131,631	\$	242,018
Materials & Supplies	•	223,117	4	37,230	4	.51,051	Ţ	<b>2</b> -72,010
Computer Software	\$	8,175	\$	3,435	\$	1,392	\$	5,000
Small Equipment		31,009		10,816		81		32,000
Electrical Supplies		1,472		_		_		43,450
Just In Time Office Supplies		1,735		1,980		831		1,500
	\$	42,391	\$	16,232	\$	2,304	\$	81,950



# **Expenditures (Continued)**

		2021 Actual		2022 Actual		2023 Unaudited		2024 Budget
Interdepart Service Charges								
Charges From Telephone Exch	\$	5,369	\$	5,584	\$	8,131	\$	13,351
Charges From Print & Repro		2,642		2,677		2,865		3,413
Charges From M.V.M.		_		_		46		42
	\$	8,011	\$	8,261	\$	11,042	\$	16,806
Capital Outlay								
Fixtures	\$	15,062	\$	_	\$	_	\$	_
Transfer To Capital Project		_		30,000		_		_
	\$	15,062	\$	30,000	\$	_	\$	_
Expenditure Recovery								
Expenditure Recovery	\$	_	\$	_	\$	25,000	\$	_
	\$	_	\$	_	\$	25,000	\$	_
	\$	1,086,998	\$	895,997	\$	1,051,327	\$	1,440,763
Revenues								
		2021 Actual		2022 Actual		2023 Unaudited		2024 Budget
Grant Revenue	\$	25,000	\$	_	\$	_	\$	_
Miscellaneous		25,554		27		_		_
	Ś	50,554	Ś	27	Ś		Ś	_

Budget 2023	lo. of Employees December 2023	Budget 2024	_
10	9	9	FULLTIME
0	0	1	VACANT FULL TIME
10	9	10	TOTAL FULL TIME
			=
1	2	2	PART TIME
0	0	0	VACANT PART TIME
1	2	2	TOTAL PART TIME
			_
11	11	12	TOTAL DIVISION



#### Director Tyson Mitchell

Mission Statement: To advance equal economic benefit for all Clevelanders by ensuring compliance with contractor goals and requirements, by providing development and support activity for target groups, and by overall advocacy, with a commitment to excellent public service.

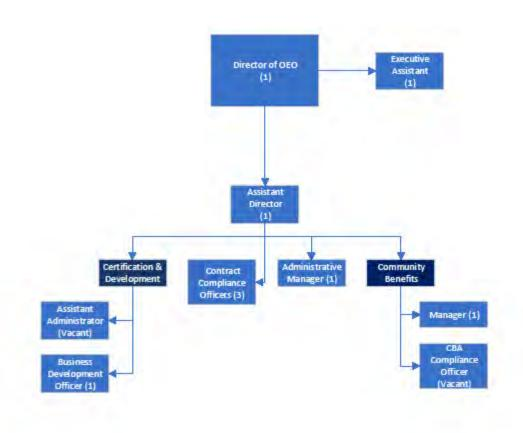
**Summary:** The Office (OEO) is the contractor certification and contract compliance department of the City of Cleveland. OEO was established in 1977, and has been a fundamental component of putting equity in action in the City's contracting process for 45 years. In 2023, OEO was tasked with negotiating, monitoring and enforcing agreements the Community Benefits Agreements Ordinance (Chapter 190A).

**Key Programs:** Cleveland Area Business Code, Fannie M. Lewis Cleveland Resident Employment Law, Community Benefits Agreements

	O 4 AMA '		Historic Data		
	Output Metric	2021			
1	Certified MBE/FBE/CSB Firms	607	594	622	
2	Certified MBE/FBE/CSB Prime Contractor Spend	\$53,009,207	\$42,866,534	\$44,659,559	
3	Certified MBE/FBE/CSB Subcontractor Spend	\$30,008,752	\$38,604,655	\$50,694,588	
4	Penalties Collected	\$49,069 (5)	\$47,563 (4)	\$29,931 (2)	

<sup>\*</sup>As of 9/30/23







		2021 Actual		2022 Actual		2023 Unaudited		2024 Budget
Salaries and Wages								
Full Time Permanent	\$	433,776	\$	530,834	\$	603,781	\$	796,778
Part-Time Permanent		_		_		4,906		_
Longevity		1,850		1,825		1,925		1,625
Vacation Conversion		9,337		_		5,945		_
Separation Payments		14,761		_		10,198		10,000
Bonus Incentive		_		7,000		_		_
Overtime		326		_		_		_
	\$	460,049	\$	539,659	\$	626,755	\$	808,403
Benefits								
Hospitalization	\$	60,209	\$	78,899	\$	64,924	\$	128,424
Prescription		12,957		13,307		14,210		27,865
Dental		3,158		2,997		2,662		4,790
Vision Care		546		584		670		1,080
Public Employees Retire System		64,452		73,810		84,736		112,001
Fica-Medicare		6,424		7,527		8,783		11,573
Workers' Compensation		4,071		5,984		5,713		6,451
Life Insurance		289		311		287		565
	\$	152,107	\$	183,419	\$	181,986	\$	292,749
Other Training & Professional Dues								
Professional Dues & Subscript	\$		\$		\$		\$	155,000
	\$	_	\$	_	\$	_	\$	155,000
Contractual Services Advertising And Public Notice	\$		\$		\$		\$	2.500
	Ş	-	Ş	- 007	Ş	2.604	Ş	2,500
Parking In City Facilities		694	_	987	_	2,684	_	3,000
Materials & Supplies	\$	694	\$	987	\$	2,684	\$	5,500
Office Supplies	\$	_	\$	_	\$	_	\$	2,600
Computer Hardware	·	_	•	_	·	_	·	10,000
Clothing		_		_		_		2,500
Just In Time Office Supplies		1,740		958		2,028		2,000
sust in Time Office Supplies	\$	1,740	\$	958	\$	2,028	\$	17,100
Maintenance	*	1,7.40	7	230	~	2,020	~	17,130
Computer Software Maintenance	\$	130,250	\$	150,000	\$	139,540	\$	150,000
	\$	130,250	\$	150,000	\$	139,540	\$	150,000
Interdepart Service Charges								
Charges From Telephone Exch	\$	3,306	\$	2,838	\$	2,935	\$	4,819



# **Expenditures (Continued)**

		2021 Actual		2022 Actual	U	2023 Inaudited		2024 Budget
Charges From Print & Repro		4,219		5,773		5,386		6,415
Charges From Central Storeroom		188		81		127		141
Charges From M.V.M.		316		666		192		176
	\$	8,029	\$	9,358	\$	8,639	\$	11,551
	\$	752,868	\$	884,380	\$	961,632	\$	1,440,303
Revenues								
		2021 Actual		2022 Actual	U	2023 Inaudited		2024 Budget
Miscellaneous	\$	26,583	\$	27	\$	_	\$	_
	-	26 502	ċ	27	ċ		÷	

Budget 2023	o. of Employees December 2023	Budget 2024	_
10	8	8	FULLTIME
0	0	2	VACANT FULL TIME
10	8	10	TOTAL FULL TIME
10	8	10	TOTAL DIVISION



#### Chief Sonya Pryor-Jones

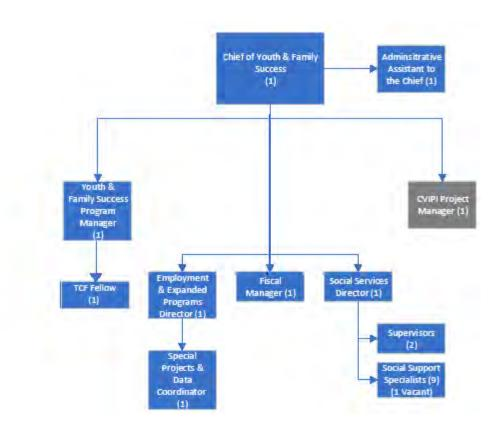
**Mission Statement:** To address the root causes of violence with a focus on youth and young adults by using a public health approach and broad based efforts that improve the overall well-being and quality of life outcomes for youth, young adults, families, and community.

**Summary:** The Office develops violence prevention programming, initiatives, and partnerships to connect youth and young adults to resources, support systems, employment, recreational and educational opportunities to reduce violence.

**Key Programs:** Social Support Services Unit & Community Crisis Intervention, Expanded Programs and Youth/Young Adult Employment, NRRC Professional Development and Tool Development, Trauma Informed Care Training, Cleveland Thrive.

	0.4.484	Historic Data						
	Output Metric	2021	2022	2023				
1	Number of youth participating in employment opportunities (summer, year-round, and community service)	168	283	390				
2	Number of expanded programs offered in NRRCs	46	36	37				
3	Number of contacts with NRRC patrons/residents by the S3 Unit	408	3,141	5,407				
4	Number of professional development sessionsoffered to NRRC staff by the Office of PIOYYA	15	20	23				







		2021 Actual		2022 Actual		2023 Unaudited		2024 Budget
Salaries and Wages								
Full Time Permanent	\$	613,980	\$	674,119	\$	1,104,206	\$	1,449,208
Elected Officials		_		_		21,919		_
Board Members		_		_		5,782		108,126
Military Leave		_		4,000		2,497		_
Longevity		300		300		700		_
Vacation Conversion		6,122		_		1,681		_
Separation Payments		4,887		35,133		14,459		_
Bonus Incentive		_		9,000		_		_
Overtime		_		_		1,269		_
	\$	625,289	\$	722,551	\$	1,152,513	\$	1,557,334
Benefits								
Hospitalization	\$	75,757	\$	156,155	\$	155,972	\$	242,835
Prescription		16,086		20,800		29,710		47,385
Dental		2,938		4,153		6,823		9,510
Vision Care		875		1,011		1,442		2,052
Public Employees Retire System		84,794		96,399		151,258		218,033
Fica-Medicare		8,834		10,146		16,794		22,579
Workers' Compensation		4,784		8,020		10,434		12,000
Life Insurance		311		481		526		1,000
Unemployment Compensation		53		1,163		(1,494)		_
	\$	194,432	\$	298,328	\$	371,464	\$	555,394
Other Training & Professional Dues								
Travel	\$	4,702	\$	4,885	\$	12,120	\$	11,200
Tuition & Registration Fees		_		1,501		125		5,100
Training		12,987		788		3,139		12,600
Mileage (Priv Auto) Trng Prps		771		_		_		_
Professional Dues & Subscript				499		880		2,602
	\$	18,459	\$	7,673	\$	16,264	\$	31,502
Contractual Services								
Mileage (Private Auto)	\$	_	\$	2,962	\$	6,778	\$	15,420
Parking In City Facilities		_		254		2,561		500
Other Contractual		2,725,000		2,715,500		2,690,578		2,800,063
	\$	2,725,000	\$	2,718,716	\$	2,699,917	\$	2,815,983
Materials & Supplies Office Supplies	ė	2 000	ċ	2 256	ċ	110	ċ	1 000
	\$	3,908	\$	2,256	\$	448	\$	1,000
Postage		85		1.000		_		_
Clothing		_		1,696				_
Office Furniture & Equipment		_		_		1,700		1,000



# **Expenditures (Continued)**

	 2021 Actual	 2022 Actual	 2023 Unaudited	 2024 Budget
Food	_	_	889	10,500
Other Supplies	_	9,380	693	28,500
Special Events Supplies	_	550	_	_
Just In Time Office Supplies	1,806	3,880	3,292	4,000
	\$ 5,799	\$ 17,762	\$ 7,022	\$ 45,000
Interdepart Service Charges				
Charges From Print & Repro	\$ 12,962	\$ 9,444	\$ 18,994	\$ 26,000
	\$ 12,962	\$ 9,444	\$ 18,994	\$ 26,000
	\$ 3,581,941	\$ 3,774,474	\$ 4,266,174	\$ 5,031,213
Revenues				
	 2021 Actual	 2022 Actual	 2023 Unaudited	 2024 Budget
Miscellaneous	\$ _	\$ 457	\$ _	\$ _
	\$ _	\$ 457	\$ _	\$ _

	i	lo. of Employees	N
_	Budget 2024	December 2023	Budget 2023
FULLTIME	19	19	20
VACANT FULL TIME	1	0	0
TOTAL FULL TIME	20	19	20
=			
<b>BOARD MEMBERS</b>	0	0	0
VACANT BOARD MEMBERS	15	0	0
TOTAL BOARD MEMBERS	15	0	0
_			
TOTAL DIVISION	35	19	20

# 97

### CLEVELAND MUNICIPAL COURT - JUDICIAL

### Michelle D. Earley, Administrative And Presiding Judge

**Mission Statement:** To ensure the rule of law, administer justice and to improve public safety, by providing a forum where persons obtain the orderly resolution of disputes and related services; all done in a fair, impartial, professional, courteous, and timely manner.

#### **JURISDICTION**

The Cleveland Municipal Court is a court of record having jurisdiction in law and equity pursuant to the Ohio Revised Code. The Court has territorial jurisdiction over the City of Cleveland and the Village of Bratenahl. The Court may determine misdemeanor violations of both the City of Cleveland Ordinances and the State of Ohio statutes. The Court conducts preliminary hearings and sets bonds in felony cases committed in the City of Cleveland. In civil matters, the Small Claims Division of the Court can determine actions where the amount in controversy does not exceed \$6,000.00. The General Division of the Court can determine civil cases where the amount in controversy does not exceed \$15,000.00. These civil cases can include, but are not limited to, actions for the recovery of property, injunctions, contracts, personal injury, collection proceedings, and transferred judgments.

#### PRETRIAL SERVICES

The Cleveland Municipal Court, in its endeavor to embrace and guide bail reform, and to encourage new and creative ideas for helping citizens rise above difficult circumstances, established the Pretrial Services Department on September 24, 2018. The mission of this department is to ensure pretrial justice and public safety through rational pretrial decision making protocols and transition services informed by evidence based practices. Pretrial services are critical to assisting the Court in making prompt, fair, and effective release or detention decisions including, where needed, treatment possibilities and the monitoring and supervision of released defendants.

The Success of Pretrial Services is reflected in the decreased failure to appear (FTA) rates from 42% before the implementation of Pretrial Services, 19% in 2019, 6% in 2020, 25% in 2021 and 31% in 2022.

#### SPECIALIZED DOCKETS

THE JUDGE LARRY A. JONES DRUG COURT: In 1998, Cleveland Municipal Court accepted a federal grant in the amount of \$385,000 to establish the Greater Cleveland Drug Court. Drug Court, currently under the direction of Judge Lauren C. Moore, may be offered to a felony offender charged with a fourth or fifth degree level possession of a controlled substance, who has only one non-violent felony conviction and is chemically-dependent. Defendants are required to enter a plea of guilty to a first degree misdemeanor. The sentence is held in abeyance pending successful completion of the program. Upon successful completion of Drug Court and payment of a supervision fee, a participant's guilty plea is vacated, the charge(s) dismissed and the case sealed or expunged. Drug Court offers substance abuse prevention, treatment and recovery support assistance provided by contracted providers certified by the Ohio Department of Alcohol and Drug Addiction Services. Services include outpatient, intensive outpatient, residential treatment and recovery support. If needed, mental health treatment services are also available. As a sanction-based program participants are randomly drug tested at least once per week for a year to ensure abstinence.

Twenty-five years after its inception, on October 26, 2022, the Greater Cleveland Drug Court was renamed the Judge Larry A. Jones Drug Court in honor of its first presiding judge. The renaming ceremony took place at Cleveland City Council Chambers, the very place Judge Jones began his political career as a City Councilman in 1981. To date, 1,909 people have successfully completed the program.

VETERANS TREATMENT DOCKET: The Veterans Treatment Docket, under the direction of Judge Charles L. Patton Jr., is a specialized docket that works within the framework of the Cleveland Municipal Court. It is intended to serve court-involved active duty service members and veterans. Other specialty dockets, operated by the Court, target probationers with similar behavioral issues and needs such as mental health, alcohol and other drugs, domestic violence and solicitation. The Veterans Treatment Docket, however, deals with probationers whose actions may include a range of needs and offenses. What they have in common is not necessarily their behavior, but their past military service. By providing a specialized docket, the Court increases the veteran's chance of success. Facilitating access to various treatment programs and fostering interaction with other veterans helps to ensure that those who have served receive the services they deserve.

HUMAN TRAFFICKING DOCKET: The Human Trafficking Specialized Docket was established under the direction of Judge Marilyn B. Cassidy to address the needs of adult victims of human trafficking who are forced, compelled or coerced to engage in criminal activities that result in their involvement with the Court. Through an integrated approach among courts, law enforcement and social service agencies, this docket provides the interventions necessary for trafficking victims to regain control of their lives. To be eligible for participation in the docket, a defendant must be 18 years or older and charged with misdemeanor prostitution, soliciting, loitering to solicit, or other offenses where markers of a trafficked person are present. Possible victims would be screened and provided prompt access to services which would include substance abuse treatment, trauma counseling, housing, education and advocacy.

MENTAL HEALTH DOCKET: The Mental Health Docket, now under the direction of Judge Suzan Sweeney operates in cooperation with area community mental health agencies to provide intensive supervision to offenders living with the challenges of mental illness. The Cleveland Municipal Court has recognized the need for behavioral health services, case management and supervision for clinically diagnosed mentally ill and/or developmentally disabled offenders to remain in the community and function as healthy, law-abiding citizens and to reduce the likelihood that they will return to the criminal justice system as offenders. The judges identify defendants with possible mental health issues, and an assessment of the defendant is made via an in-depth interview by the Court Psychiatric Unit to determine whether the defendant is a candidate for the Mental Health Docket.

If eligible, after placement into the program the offender may be linked to a variety of community programs and agencies with the assistance of specially trained probation officers. Certain offenders may be offered a full range of services provided by agency providers including forensic psychiatry, medication management, intensive outpatient substance abuse treatment for dually diagnosed offenders, partial hospitalization services and support services.

#### COURT PROGRAMS

ANIMAL RELATED ORDINANCES COURSE (AROC): Almost every offense that comes through Probation is referred to some type of educational program, so why not provide one related to animal offenses as well? In response, the Court now provides an educational opportunity for animal related crimes through a program called the Animal Related Ordinances Course or AROC. In 2019, Cleveland Animal Control and Probation Officer Jodi

# 99

### CLEVELAND MUNICIPAL COURT - JUDICIAL

Burmeister created a free, 90 minute class educating participants on how to comply with all of the Cleveland related animal ordinances. Topics such as tethering, bites, Level I and Level II threat requirements, neglect, county licenses and shelter requirements are covered and anyone with an animal related case is eligible for the class. Judge Nelson has been referring people to the class held via zoom and the feedback from over 150 participants served has been very positive.

COMMUNICATION AWARENESS PROJECT (CAP): Many of the people that appear before The Cleveland Municipal Court are not criminals, however, they have not recognized the duties and responsibilities that go along with every citizen's unwritten social contract. Traditional referrals may not be adequate in these cases and we have another tool available to provide education to those being supervised. The Communication Awareness Project (CAP) was established in 2012. This program teaches conflict resolution skills, civility and basic "adulting" to individuals who have experienced a negative interaction with peers, neighbors, co-workers, employers, teachers, and even strangers. CAP referrals may be appropriate for individuals who have been charged with offenses such as: obstructing official business, criminal damaging, menacing, discharging firearms, ethnic intimidation, littering, petty theft, dog bites, disorderly conduct etc. Cleveland Municipal Court's Treatment Coordinator Wallace Green created the current curriculum and teaches the 2 hour class every other month via zoom. Participants interact through poll questions and various discussions how to recognize and pursue positive goals.

COMMUNITY ORIENTATION PROGRAM (COP): In an effort to improve the relations between the community and police, the Community Orientation Program (COP) was created. Individuals who have been convicted of offenses which resulted in negative interaction with the police are required to attend. COP is an education program which teaches the rights and responsibilities of citizens when they encounter the police. The goal of the program is to educate participants on what they should and should not do when they encounter the police. The two hour class is taught by an attorney and commander of the Cleveland Police. The class provides information from both legal and police perspectives. This balanced approach provides an opportunity for instruction and dialogue between an attorney, police officer and participants. The presence of the police officer allows for a positive exchange with a law enforcement officer in a neutral, non-confrontational environment. The class is taught at the Cuyahoga Community College Metro Campus

DOMESTIC INTERVENTION, EDUCATION AND TRAINING PROGRAM (DIET): The Domestic Intervention, Education and Training Program (DIET) began with funding from the State of Ohio's Department of Rehabilitation and Correction, Community Corrections Act. The program was developed and is operated by the Probation Department for offenders convicted of a crime involving intimate partner violence or a related offense. Every attempt is made to hold the offender solely accountable for his use of violence through participation in a cognitive behavioral intervention program as part of a sentence or as a condition of probation or community control. DIET offenders must attend one, two-hour session per week for eight to 30 weeks depending on the risk of recidivism. Each session, which averages 20 participants, is led by two qualified staff facilitators who have been trained in cognitive behavioral therapy techniques. The University of Cincinnati Cognitive Approach to Interpersonal Violence curriculum consists of seven modules: motivational engagement, cognitive restructuring, violence awareness, emotion regulation, managing interpersonal relationships, problem solving, and success planning. The DIET program also serves the Cuyahoga County Court of Common Pleas and 12 suburban municipal courts.

MOCK TRIAL: The annual Mock Trial Competition, sponsored by the Cleveland Municipal Court and the Cleveland Metropolitan Bar Association took place at the Justice Center in May with 12 teams from eight Cleveland High Schools competing. The program, under the direction of Judge Lauren C. Moore, involves hundreds of city students and their teachers



who end up spending an entire day presenting both sides of a hypothetical case that is based upon similar cases before the Court, such as stalking, driving under the influence, and children getting access to firearms. The ultimate aim of the Mock Trial Competition is to improve student listening, speaking and reasoning skills.

**PETTY THEFT:** In an effort to reduce recidivism and understand long term effects of stealing, Cleveland Municipal Court created an in house Petty Theft class. This free, 90 minute class is held via zoom every other month and taught by Probation Officer Jodi Burmeister. Topics such as employee theft, how it affects the community and loved ones, crimes of moral turpitude, the fraud triangle, prevention and mental rehearsing are covered. Participants interact through poll questions and identify triggers. Referrals from outside courts are welcome.

**SELECTIVE INTERVENTION PROGRAM (SIP):** The Selective Intervention Program (SIP) is a diversionary program for criminal defendants with no prior criminal record or pending criminal cases. It was designed to keep first offenders from being fully immersed into the criminal justice system.

Following the completion of its investigation, the Probation Department makes a recommendation to the Court regarding the defendant's participation. An SIP Release/Contract must be signed by the participant agreeing to cooperate and abide by the conditions of the program. SIP, administered by the Probation Department, is an opportunity for successful participants to have their case dismissed by the Court to avoid prosecution. Participants must pay the \$200 SIP fee for participation and for the application to seal their arrest record at the completion of the program.

**SMALL CLAIMS MEDIATION:** Mediation is an alternative dispute resolution program offered by the Cleveland Municipal Court for the parties appearing in small claims court. These are in cases where \$6,000 or less is being sought. Approximately half of all contested small claims cases go to mediation and the majority of them are resolved. Mediation gives parties the chance to sit down with a trained mediator to amicably resolve a dispute. Mediation is voluntary and has many advantages including: resolution of the dispute on the court date; negotiating a payment schedule to avoid collection; a confidential settlement; and an outcome that is satisfactory to both sides. If mediation does not work to their satisfaction, the parties still have access to a trial on the same day.

INTERPRETING AND TRANSLATION SERVICES UNIT: In recognition of the increasing diversity of our citizenry, the Cleveland Municipal Court has moved forward to enhance the quality of the foreign language and hearing-impaired interpretive services provided to defendants and other individuals involved in the court system. Court interpreters are responsible for the accurate interpretation and translation of verbal and written communication from English to Non-English in matters related to judicial proceedings. Court interpreter services provide individuals with Limited English Proficiency (LEP) access to court services and functions by facilitating communication through professionally trained interpreters as impartial officers of the Court. Court interpreters are not advocates and; therefore, cannot provide legal assistance or advice. Interpreter services are available in Spanish, rare languages and American Sign Language.

Interpreter services are for traffic and criminal misdemeanor arraignments, felony preliminary hearings, driving privilege hearings, small claims court cases, wedding ceremonies, probation department referrals, psychiatric evaluations, TASC substance abuse assessments, pretrial, jury trial assignments and jurors summoned by the Cleveland Municipal Court, and ancillary court services. There is no cost for interpreter services.



Salaries and Wages         Full Time Permanent         \$ 12,639,699         \$ 11,492,430         \$ 11,351,144         \$ 13,762,127           Seasonal         7,584         24,302         38,673         33,760           Elected Officials         437,061         438,193         438,403         439,803         359,505           Part-Time Permanent         138,423         121,722         170,401         462,958           Longevity         99,550         9,0505         81,350         87,450           Wage Settlements         1         5,050         5,569	·		2021 Actual		2022 Actual		2023 Unaudited		2024 Budget
Full Time Permanent         \$ 12,639,693         \$ 1,149,443         \$ 1,351,144         \$ 337,602           Seasonal         7,584         24,302         38,673         337,760           Elected Officials         437,061         243,003         38,673         337,760           Part-Time Permanent         138,423         121,732         170,004         462,058           Longevity         99,550         90,050         81,350         87,450           Wack Settlements         1         5,650         5,650         -6           Vacation Conversion         264,217         -60,000         20,750         -60,000 <th>Salaries and Wages</th> <th></th> <th></th> <th></th> <th></th> <th></th> <th></th> <th></th> <th></th>	Salaries and Wages								
Elected Officials         437,061         438,191         439,840         559,000           Part-Time Permanent         138,423         121,732         170,401         462,958           Longevity         99,550         90,050         81,350         87,450           Wage Settlements         16,158         334,01         1710,873         ————————————————————————————————————	_	\$	12,639,693	\$	11,492,439	\$	11,351,144	\$	13,762,127
Part-Time Permanent         138,423         121,732         170,401         462,958           Longevity         99,550         90,050         81,350         87,450           Wag Settlements         1         5,650         5,650         —           Vacation Conversion         264,217         3,401         170,873         —           Separation Payments         161,558         33401         9,100         163,595           Bonus Incentive         —         287,500         475,000         -           Overtime         3,658         2,973         3,891         5,000           Browline         -         2,875         2,815,898         5,000           Breefft         -         1,875,174         1,216,9688         1,218,938         2,537,805           Benefft         -         1,875,174         1,218,938         2,537,805         2,537,805           Breeft         -         1,211,932         1,218,938         2,299,128         2,216,355         2,163,887         2,263,7965         2,299,128           Breeft         -         2,163,857         1,750,802         2,616,869         2,214,628         1,114,602         1,146,602         1,146,602         1,146,602         1,146,602	Seasonal		7,584		24,302		38,673		337,760
Longevity         99,550         90,005         81,305         8,76           Wage Settlements         1         5,650         5,650         -————————————————————————————————————	Elected Officials		437,061		438,193		439,840		559,505
Wage Settlements         1         5,650         5,650         ————————————————————————————————————	Part-Time Permanent		138,423		121,732		170,401		462,958
Vacation Conversion         264,217         ————————————————————————————————————	Longevity		99,550		90,050		81,350		87,450
Separation Payments         161,558         334,019         92,116         163,098           Bonus Incentive         3,658         2,875         475,000         5,000           Overtime         3,658         2,973         3,891         5,000           Benefits         5         13,751,744         12,796,858         12,828,938         15,378,395           Breshits         1         40,211         422,817         22,637,965         5,299,128           Prescription         470,231         22,163,887         22,637,965         5,299,128           Dental         114,722         97,667         89,424         114,428           Vision Care         20,533         1,705,11         16,470         22,404           Public Employees Retire System         1,889,131         1,728,662         1,694,666         2,141,607           Fica-Medicare         1,876,11         1,749,661         175,692         2,204,20           Worker's Compensation         1,290,23         1,499,40         13,016         1,117,00           Unified Insurance         9,576         8,749,20         5,189,00         3,628,63           Test Extraction Separation         2,501,32,32         3,133,33         3,241         4,62,86,63      <	Wage Settlements		1		5,650		5,650		_
Bonus Incentive         ————————————————————————————————————	Vacation Conversion		264,217		_		170,873		_
Overtime         3,658         2,973         3,898         5,000           Benefits         13,751,744         \$12,796,858         \$12,828,938         \$15,378,378           Hosp talization         \$2,216,355         \$2,163,887         \$2,637,965         \$2,999,128           Prescription         470,231         422,874         424,662         616,858           Dental         114,722         97,667         84,662         616,858           Usion Care         20,333         1,728,062         1,694,063         2,214,007           Public Employees Retire System         1,869,131         1,728,062         1,694,063         2,214,007           Fica-Medicare         187,761         174,960         175,692         2,220,542           Workers' Compensation         1290,233         149,904         123,016         134,767           Life Insurance         9,576         8,747         7,100         117,902           Unemployment Compensation         2,973         4,972,902         5,189,002         5,280,003           Tiver Insurance         9,578         3,743         2,012,002         5,286,003         5,286,003         3,241         9,000         1,100         0,000         1,000         1,000         1,000         1,	Separation Payments		161,558		334,019		92,116		163,595
Benefits         5         13,751,744         \$ 12,796,858         \$ 12,828,938         \$ 1,5378,395           Hospitalization         \$ 2,216,355         \$ 2,163,887         \$ 2,637,965         \$ 2,999,128           Prescription         470,231         422,874         424,662         616,855           Dental         114,722         97,667         89,424         114,428           Vision Care         20,530         17,078,062         1,694,066         2,141,607           Fica-Medicare         187,761         174,966         175,692         220,542           Workers' Compensation         129,023         149,904         123,016         134,877           Life Insurance         9,576         8,747         7,160         11,728,062           Unemployment Compensation         129,023         4,799,004         123,016         134,877           Life Insurance         9,576         8,747         7,160         11,728,062           Unemployment Compensation         9,50         8,747         7,160         11,728,062           Unemployment Compensation         12,90         8,747,92,900         \$ 5,189,082         \$ 6,286,637           Tavel         \$ 5,43         13,1378         20,20,27         \$ 2,220,500         \$ 2	Bonus Incentive		_		287,500		475,000		_
Benefits           Hospitalization         \$ 2,216,355         \$ 2,163,887         \$ 2,637,965         \$ 2,999,128           Prescription         470,231         422,874         424,662         616,859           Dental         114,722         97,667         89,424         114,428           Vision Care         20,531         1,750,61         16,470         22,404           Public Employees Retire System         1,869,131         1,728,062         1,694,066         2,141,607           Fica-Medicare         187,761         175,969         20,542         13,487           Workers' Compensation         129,023         149,904         123,016         134,877           Life Insurance         9,576         8,747         7,160         11,788           Unemployment Compensation         9,576         8,749,909         \$ 5,890,82         2,500,90           Unemployment Compensation         9,576         8,747         7,160         11,749           Unemployment Compensation         9,576         8,747         7,160         11,498           Taylor System         9,571,329         9,744         20,252         2,500,90           Unemployment Compensation         9,581,313         3,124,19         3,810,90	Overtime		3,658		2,973		3,891		5,000
Hospitalization         \$ 2,216,355         \$ 2,163,887         \$ 2,637,965         \$ 2,999,128           Prescription         470,231         422,874         424,662         616,859           Dental         114,722         97,667         89,424         114,428           Vision Care         20,530         17,051         16,470         22,404           Public Employees Retire System         1,869,131         1,728,062         1,694,066         2,141,607           Fica-Medicare         187,761         174,966         175,692         220,542           Workers' Compensation         129,023         149,904         123,016         134,877           Life Insurance         9,576         8,747         7,160         11,792           Unemployment Compensation         5,017,329         9,724         20,627         25,000           Tarvel         5,017,329         3,72,902         5,880,02         5,866,637           Travel         5,434         5,313,78         5,349,02         3,810           Other Training Supplies         33         -         -         1,500           Professional Dues & Subscript         9,877         3,545         5,880         112,000           Professional Services         5,43		\$	13,751,744	\$	12,796,858	\$	12,828,938	\$	15,378,395
Prescription         470,231         422,874         424,662         616,859           Dental         114,722         97,667         89,424         114,428           Vision Care         20,530         17,051         16,470         22,404           Public Employees Retire System         1,869,131         1,728,062         1,694,066         2,141,607           Fica-Medicare         187,761         174,966         175,692         220,542           Workers' Compensation         129,023         149,904         123,016         134,877           Life Insurance         9,576         8,747         7,160         11,792           Unemployment Compensation         0         2,974         20,627         25,000           Unemployment Compensation         0         2,974         20,627         2,826,000         2,914         20,627         3,836									
Dental         114,722         97,667         89,424         114,428           Vision Care         20,530         17,051         16,470         22,404           Public Employees Retire System         1,869,131         1,728,062         1,694,066         2,141,607           Fica-Medicare         187,761         174,966         175,692         220,542           Workers' Compensation         129,023         149,904         123,016         13,4877           Life Insurance         9,576         8,747         7,160         11,792           Unemployment Compensation         0         29,744         20,627         25,000           Unemployment Compensation         0         29,744         20,627         25,000           Unemployment Compensation         0         29,744         20,627         25,000           Ture Introduction         \$ 5,017,329         \$ 4,792,902         \$ 5,189,082         \$ 6,286,637           Travel         \$ 5,5434         \$ 31,378         \$ 32,417         \$ 46,900           Travel         \$ 5,543         \$ 31,378         \$ 32,417         \$ 46,900           Other Training Supplies         3         3         -         -         15,000           Professional Dues	•	\$		\$		\$		\$	
Vision Care         20,530         17,051         16,470         22,404           Public Employees Retire System         1,869,131         1,728,062         1,694,066         2,141,607           Fica-Medicare         187,761         174,966         175,692         220,542           Workers' Compensation         129,023         149,904         123,016         134,877           Life Insurance         9,576         8,747         7,160         11,792           Unemployment Compensation         0         29,744         20,627         25,000           Unemployment Compensation         0         29,744         20,627         25,000           Turel         \$ 5,017,329         \$ 4,792,902         \$ 5,89,082         \$ 6,286,637           Travel         \$ 5,434         \$ 31,378         \$ 32,417         \$ 46,900           Tuition & Registration Fees         12,935         19,313         20,513         38,100           Other Training Supplies         33         —         —         15,000           Professional Dues & Subscript         9,877         3,545         5,803         12,000           Contractual Services         \$ 4,305,748         \$ 4,368,454         \$ 4,415,030         \$ 4,927,896           Court Rep	·						•		616,859
Public Employees Retire System         1,869,131         1,728,062         1,694,066         2,141,607           Fica-Medicare         187,761         174,966         175,692         220,542           Workers' Compensation         129,023         149,904         123,016         134,877           Life Insurance         9,576         8,747         7,160         11,792           Unemployment Compensation         0         29,744         20,627         25,000           Other Training & Professional Dues         5,017,329         4,792,902         5,189,082         6,286,637           Travel         \$ 5,434         \$ 31,378         \$ 32,417         \$ 46,900           Tuition & Registration Fees         12,935         19,313         20,513         38,100           Other Training Supplies         33         -         -         -         15,000           Professional Dues & Subscript         9,877         3,545         5,873         12,000           Contractual Services         \$ 4,305,748         \$ 4,368,454         \$ 4,415,030         \$ 4,927,896           Court Reporter         2,854         1,863         3,140         6,283           Janitorial Services         -         -         -         9,600         11,00									
Fica-Medicare         187,761         174,966         175,692         220,542           Workers' Compensation         129,023         149,904         123,016         134,877           Life Insurance         9,576         8,747         7,160         11,792           Unemployment Compensation         5,017,329         29,744         20,627         25,000           Other Training & Professional Dues         5,017,329         4,792,902         5,189,082         6,286,637           Travel         5,5434         31,378         5,189,082         3,46,900           Tivition & Registration Fees         12,935         19,313         20,513         38,100           Other Training Supplies         33         -         -         15,000           Professional Dues & Subscript         9,877         3,545         5,873         112,000           Professional Services         9,877         3,543         5,843         112,000           Contractual Services         4,305,748         4,368,454         4,415,030         6,4927,896           Court Reporter         2,854         1,863         3,140         6,283           Jury And Witness Fees         270         -         9,600         11,000           Jury And Witness F	Vision Care		20,530		17,051		•		
Workers' Compensation         129,023         149,904         123,016         134,875           Life Insurance         9,576         8,747         7,160         11,792           Unemployment Compensation         0         29,744         20,627         25,000           \$ 5,017,329         \$ 4,792,902         \$ 5,189,082         \$ 6,286,637           Other Training & Professional Dues           Travel         \$ 5,434         \$ 31,378         \$ 32,417         \$ 46,900           Other Training Supplies         33         —         —         15,000           Other Training Supplies         33         —         —         15,000           Professional Dues & Subscript         9,877         3,545         5,873         12,000           Contractual Services           Professional Services         \$ 4,305,748         \$ 4,368,454         \$ 4,415,030         \$ 4,927,896           Court Reporter         2,854         1,863         3,140         6,283           Jury And Witness Fees         270         —         9,600         11,000           Parking In City Facilities         12,516         11,980         12,195         8,000           Insurance And Official Bonds         —         6,946 </td <td></td> <td></td> <td>1,869,131</td> <td></td> <td>1,728,062</td> <td></td> <td>1,694,066</td> <td></td> <td>2,141,607</td>			1,869,131		1,728,062		1,694,066		2,141,607
Life Insurance         9,576         8,747         7,160         11,792           Unemployment Compensation         0         29,744         20,627         25,000           \$ 5,017,329         4,792,902         \$ 5,89,082         \$ 6,286,637           Other Training & Professional Dues           Travel         \$ 5,434         \$ 31,378         \$ 32,417         \$ 46,900           Tuition & Registration Fees         12,935         19,313         20,513         38,100           Other Training Supplies         33         —         —         —         15,000           Professional Dues & Subscript         9,877         3,545         5,873         12,000           Professional Services         \$ 4,305,748         \$ 4,368,454         \$ 4,415,030         \$ 4,927,896           Court Reporter         2,854         1,863         3,140         6,283           Jury And Witness Fees         270         —         9,600         11,000           Parking In City Facilities         12,516         11,980         12,195         8,000           Insurance And Official Bonds         —         3,683         —         3,700           Other Contractual         —         6,946         115,000 <td>Fica-Medicare</td> <td></td> <td>187,761</td> <td></td> <td>174,966</td> <td></td> <td>175,692</td> <td></td> <td>220,542</td>	Fica-Medicare		187,761		174,966		175,692		220,542
Unemployment Compensation         0         29,744         20,627         25,006           S 5,017,329         4,792,902         5,189,082         6,286,637           Other Training & Professional Dues           Travel         \$ 5,434         \$ 31,378         \$ 32,417         \$ 46,900           Tuition & Registration Fees         12,935         19,313         20,513         38,100           Other Training Supplies         33         —         —         —         15,000           Professional Dues & Subscript         9,877         3,545         5,873         12,000           Professional Services         \$ 4,305,748         \$ 4,368,454         \$ 4,415,030         \$ 4,927,896           Court Reporter         2,854         1,863         3,140         6,283           Janitorial Services         —         —         —         9,600         11,000           Jury And Witness Fees         270         —         9,600         10,000           Parking In City Facilities         12,516         11,980         12,195         8,000           Insurance And Official Bonds         —         3,683         —         —         3,700           Other Contractual         —         —         6,946	Workers' Compensation		129,023		149,904		123,016		134,877
Other Training & Professional Dues         \$ 5,017,329         \$ 4,792,902         \$ 5,189,082         \$ 6,286,637           Travel         \$ 5,434         \$ 31,378         \$ 32,417         \$ 46,900           Tuition & Registration Fees         12,935         19,313         20,513         38,100           Other Training Supplies         33         —         —         —         15,000           Professional Dues & Subscript         9,877         3,545         5,873         12,000           Professional Services         \$ 28,280         \$ 54,235         \$ 58,803         \$ 112,000           Contractual Services         \$ 4,305,748         \$ 4,368,454         \$ 4,415,030         \$ 4,927,896           Court Reporter         2,854         1,863         3,140         6,283           Janitorial Services         —         —         9,600         11,000           Parking In City Facilities         12,516         11,980         12,195         8,000           Insurance And Official Bonds         —         3,683         —         6,946         115,000	Life Insurance		9,576		8,747		7,160		11,792
Other Training & Professional Dues           Travel         \$ 5,434         \$ 31,378         \$ 32,417         \$ 46,900           Tuition & Registration Fees         12,935         19,313         20,513         38,100           Other Training Supplies         33         —         —         —         15,000           Professional Dues & Subscript         9,877         3,545         5,873         12,000           Contractual Services         \$ 28,280         \$ 54,235         \$ 58,803         \$ 112,000           Professional Services         \$ 4,305,748         \$ 4,368,454         \$ 4,415,030         \$ 4,927,896           Court Reporter         2,854         1,863         3,140         6,283           Janitorial Services         —         —         9,600         11,000           Parking In City Facilities         12,516         11,980         12,195         8,000           Insurance And Official Bonds         —         3,683         —         —         3,700           Other Contractual         —         —         6,946         115,000	Unemployment Compensation		0		29,744		20,627		25,000
Travel         \$ 5,434         \$ 31,378         \$ 32,417         \$ 46,900           Tuition & Registration Fees         12,935         19,313         20,513         38,100           Other Training Supplies         33         —         —         —         15,000           Professional Dues & Subscript         9,877         3,545         5,873         12,000           Contractual Services         \$ 28,280         \$ 54,235         \$ 58,803         \$ 112,000           Professional Services         \$ 4,305,748         \$ 4,368,454         \$ 4,415,030         \$ 4,927,896           Court Reporter         2,854         1,863         3,140         6,283           Janitorial Services         —         —         —         9,600         11,000           Jury And Witness Fees         270         —         1,699         10,000           Parking In City Facilities         12,516         11,980         12,195         8,000           Insurance And Official Bonds         —         3,683         —         —         3,700           Other Contractual         —         —         6,946         115,000		\$	5,017,329	\$	4,792,902	\$	5,189,082	\$	6,286,637
Tuition & Registration Fees         12,935         19,313         20,513         38,100           Other Training Supplies         33         —         —         —         15,000           Professional Dues & Subscript         9,877         3,545         5,873         12,000           *** 28,280         ** 54,235         ** 58,803         ** 112,000           **Contractual Services***           Professional Services         ** 4,305,748         ** 4,368,454         ** 4,415,030         ** 4,927,896           Court Reporter         2,854         1,863         3,140         6,283           Janitorial Services         —         —         9,600         11,000           Jury And Witness Fees         270         —         1,699         10,000           Parking In City Facilities         12,516         11,980         12,195         8,000           Insurance And Official Bonds         —         3,683         —         3,700           Other Contractual         —         —         6,946         115,000	<del>-</del>	<b>,</b>	F 424	<b>,</b>	21 270	<u>,</u>	22.417	÷	46.000
Other Training Supplies         33         —         —         —         15,000           Professional Dues & Subscript         9,877         3,545         5,873         12,000           \$ 28,280         \$ 54,235         \$ 58,803         \$ 112,000           Contractual Services         \$ 4,305,748         \$ 4,368,454         \$ 4,415,030         \$ 4,927,896           Court Reporter         2,854         1,863         3,140         6,283           Janitorial Services         —         —         9,600         11,000           Jury And Witness Fees         270         —         1,699         10,000           Parking In City Facilities         12,516         11,980         12,195         8,000           Insurance And Official Bonds         —         3,683         —         3,700           Other Contractual         —         —         6,946         115,000		\$		\$	•	\$		\$	
Professional Dues & Subscript         9,877         3,545         5,873         12,000           Contractual Services           Professional Services         \$ 4,305,748         \$ 4,368,454         \$ 4,415,030         \$ 4,927,896           Court Reporter         2,854         1,863         3,140         6,283           Janitorial Services         —         —         9,600         11,000           Jury And Witness Fees         270         —         1,699         10,000           Parking In City Facilities         12,516         11,980         12,195         8,000           Insurance And Official Bonds         —         3,683         —         3,700           Other Contractual         —         —         6,946         115,000					19,313		20,513		
Contractual Services         \$ 28,280         \$ 54,235         \$ 58,803         \$ 112,000           Professional Services         \$ 4,305,748         \$ 4,368,454         \$ 4,415,030         \$ 4,927,896           Court Reporter         2,854         1,863         3,140         6,283           Janitorial Services         —         —         9,600         11,000           Jury And Witness Fees         270         —         1,699         10,000           Parking In City Facilities         12,516         11,980         12,195         8,000           Insurance And Official Bonds         —         3,683         —         3,700           Other Contractual         —         —         6,946         115,000	- ''								
Contractual Services           Professional Services         \$ 4,305,748         \$ 4,368,454         \$ 4,415,030         \$ 4,927,896           Court Reporter         2,854         1,863         3,140         6,283           Janitorial Services         —         —         9,600         11,000           Jury And Witness Fees         270         —         1,699         10,000           Parking In City Facilities         12,516         11,980         12,195         8,000           Insurance And Official Bonds         —         3,683         —         3,700           Other Contractual         —         —         6,946         115,000	Professional Dues & Subscript	_		_					<del></del>
Professional Services         \$ 4,305,748         \$ 4,368,454         \$ 4,415,030         \$ 4,927,896           Court Reporter         2,854         1,863         3,140         6,283           Janitorial Services         —         —         —         9,600         11,000           Jury And Witness Fees         270         —         1,699         10,000           Parking In City Facilities         12,516         11,980         12,195         8,000           Insurance And Official Bonds         —         3,683         —         3,700           Other Contractual         —         —         6,946         115,000	Contractual Services	\$	28,280	\$	54,235	\$	58,803	\$	112,000
Court Reporter         2,854         1,863         3,140         6,283           Janitorial Services         —         —         9,600         11,000           Jury And Witness Fees         270         —         1,699         10,000           Parking In City Facilities         12,516         11,980         12,195         8,000           Insurance And Official Bonds         —         3,683         —         3,700           Other Contractual         —         —         6,946         115,000		\$	4.305.748	\$	4.368.454	\$	4,415,030	\$	4.927.896
Janitorial Services         —         —         9,600         11,000           Jury And Witness Fees         270         —         1,699         10,000           Parking In City Facilities         12,516         11,980         12,195         8,000           Insurance And Official Bonds         —         3,683         —         3,700           Other Contractual         —         —         6,946         115,000		·		•		•		·	
Jury And Witness Fees         270         —         1,699         10,000           Parking In City Facilities         12,516         11,980         12,195         8,000           Insurance And Official Bonds         —         3,683         —         3,700           Other Contractual         —         —         6,946         115,000					_				
Parking In City Facilities         12,516         11,980         12,195         8,000           Insurance And Official Bonds         —         3,683         —         3,700           Other Contractual         —         —         —         6,946         115,000			270		_				
Insurance And Official Bonds         —         3,683         —         3,700           Other Contractual         —         —         —         6,946         115,000	•				11 980				
Other Contractual	- '		. 2,3 . 0				.2,.75		
			_				6.946		
\$ 4,321,389 \$ 4,385,980 \$ 4.448,610 \$ 5.081,879		\$	4,321,389	\$	4,385,980	\$	4,448,610	\$	5,081,879



# **Expenditures (Continued)**

		2021 Actual		2022 Actual	 2023 Unaudited	 2024 Budget
Materials & Supplies						
Office Supplies	\$	5,210	\$	928	\$ 7,545	\$ 10,300
Postage		57		150	_	100
Computer Hardware		360		_	_	1,000
Purchase Of Tests		_		5,802	_	_
Small Equipment		_		_	_	800
Office Furniture & Equipment		366		327	19,425	50,000
Medical Supplies		_		170	_	_
Paper And Other Printing Suppl		320		_	_	480
Other Supplies		124		379	515	5,000
Just In Time Office Supplies		23,860		31,524	27,989	30,900
	\$	30,297	\$	39,279	\$ 55,473	\$ 98,580
Maintenance						
Car Washes	\$	56	\$	_	\$ _	\$ 1,000
	\$	56	\$	_	\$ _	\$ 1,000
Claims, Refunds, Maintenance			,	4.000		
Judgments, Damages, & Claims	\$		\$	4,000	\$ 	\$ 
Interdepart Service Charges	\$	_	\$	4,000	\$ _	\$ _
Charges From Telephone Exch	\$	26,510	\$	27,498	\$ 24,180	\$ 39,704
Charges From Radio Comm System		76,453		49,388	62,349	68,955
Charges From Water		480		484	492	1,858
Charges From Print & Repro		63,853		58,068	72,612	86,497
Charges From Central Storeroom		14,942		19,276	38,432	42,593
Charges From M.V.M.		5,573		_	_	3,597
5	\$	187,810	\$	154,713	\$ 198,064	\$ 243,204
	\$	23,336,905	\$	22,227,967	\$ 22,778,970	\$ 27,201,695
Revenues						
		2021 Actual		2022 Actual	 2023 Unaudited	 2024 Budget
Fines, Forfeitures & Settlements	\$	3,461,365	\$	2,257,898	\$ 2,603,342	\$ 2,710,437
Miscellaneous	-	2,607,165		2,457,833	1,341,537	926,992
	\$	6,068,530			 · · ·	 



# CLEVELAND MUNICIPAL COURT - JUDICIAL

Budget 2023	No. of Employees December 2023	Budget 2024	_
226 0 226	183 0 183	183 43 226	FULL TIME  VACANT FULL TIME  TOTAL FULL TIME
11 0	8 0	8	PART TIME  VACANT PART TIME
11	8	11	TOTAL PART TIME
12 0	0	0 16	SEASONAL VACANT SEASONAL
12	0	16	TOTAL SEASONAL
249	191	253	TOTAL DIVISION



## Earle B. Turner, Clerk Of Municipal Court

**Mission Statement** To record and process all matters decided in the Cleveland Municipal Court.

The Clerk of Municipal Court has the power to administer oaths, take affidavits, and issue judgments including those for unpaid costs, process subpoenas, and approve all bonds, etc. The Clerk is responsible for keeping all journals, records, books, and papers of the Court, recording its proceedings, and performing all other duties prescribed by Judges of the Court. He receives and collects all costs, fees, fines, penalties, bail, and other monies payable to the office or to any office of the Court.

The Clerk was appointed to operate the Parking Violations Bureau (P.V.B.) on June 1, 1985. The P.V.B. was established in response to state law which allowed municipalities to decriminalize parking violations, making parking violations a civil offense, collectible by civil procedure of garnishment. The Clerk's duties involve the collection of issued parking violations and photo safety violations, keeping records of each violation, mailing notices, and collecting past due violations.

Working in conjunction with the Judicial Division, the Police Department, and the Prosecutor's Office, a primary objective is to design, develop, and implement an automated information system to perform more effectively and accurately in both the criminal and civil divisions. This will provide instant update information for public professionals and others.

## PROGRAM NAME: ADMINISTRATION

OBJECTIVES: To oversee the operations of the Civil Division, Criminal Division, Finance,

and Parking Violation Bureau.

ACTIVITIES: All Functions relative to the management and support to the various

divisions of the Clerk of Court's office. Administration also serves as the liaison between the Clerk's office and the other divisions of the Court, the

City of Cleveland, and the Public at large.

## PROGRAM NAME:CIVIL

OBJECTIVES: To collect and disburse revenue, keep and maintain all appropriate and

accurate records resulting from Civil Proceedings.

ACTIVITIES: Process filings for Small Claims, Trusteeships, General Division Filings, and

all Housing Court matters. Process and disburse funds as ordered by the court Garnishments and other types of attachments. Process and disburse

funds as ordered by the Housing Court for Rent Deposit.

## PROGRAM NAME:CRIMINAL

OBJECTIVES: To collect and disburse revenue from criminal proceedings.

ACTIVITIES: Process felony, misdemeanor, minor misdemeanor, housing, and traffic

cases. Process and disburse funds as ordered by the Codified Ordinance of

the State of Ohio and the City of Cleveland.

## PROGRAM NAME:FINANCE

OBJECTIVES: To disburse revenue collected by the Civil, Criminal, and Parking Violations

Bureau Divisions and maintain the accounting records.

ACTIVITIES:

Review and appraise the soundness, adequacy and application of accounting, financial, and other operating controls in compliance with the established policies and procedures. Support Civil, Criminal and Parking Violations Bureau Division's accountability, internal controls and adherence to the ordinances, statues and judge's orders in all finance-related activities.

## PROGRAM NAME:PARKING VIOLATIONS BUREAU & PHOTO SAFETY DIVISION

OBJECTIVES: To collect fines from Parking Violations, Photo Infractions, and Civil Code

Violations issued in the City of Cleveland.

ACTIVITIES: Supply vendor-produced tickets and associated handheld devices, to parking

enforcement agencies and code violation enforcement agencies. Process payments for Parking, Photo, and Code tickets. Provide hearings, keeping records of all adjudication processes for parking tickets, photo violation

tickets, and civil code violations.



## Expenditures

		2021 Actual		2022 Actual		2023 Unaudited		2024 Budget	
Salaries and Wages									
Full Time Permanent	\$	6,315,844	\$	6,169,302	\$	6,555,812	\$	8,054,199	
Seasonal		_		29,557		_		10,000	
Elected Officials		73,288		74,570		75,876		77,203	
Part-Time Permanent		208,482		248,027		219,369		260,544	
Student Trainees		22,007		_		47,360		45,018	
Longevity		60,250		58,600		56,850		56,250	
Vacation Conversion		68,034		_		59,751		_	
Separation Payments		25,098		135,484		37,358		50,000	
Bonus Incentive		_		180,000		_		_	
Overtime		30,918		82,699		30,339		30,000	
	\$	6,803,920	\$	6,978,238	\$	7,082,715	\$	8,583,214	
Benefits									
Hospitalization	\$	1,470,635	\$	1,499,205	\$	1,665,956	\$	1,889,485	
Prescription		299,937		279,686		280,013		407,400	
Dental		72,967		64,455		59,013		76,646	
Vision Care		12,885		11,220		11,094		15,012	
Public Employees Retire System		942,864		928,921		979,172		1,194,650	
Fica-Medicare		91,632		94,034		96,490		123,732	
Workers' Compensation		74,093		78,240		65,544		74,607	
Life Insurance		5,776		5,502		4,652		7,865	
Unemployment Compensation		_		2,781		3,220		13,392	
	\$	2,970,789	\$	2,964,044	\$	3,165,155	\$	3,802,789	
Other Training & Professional Dues									
Travel	\$	1,279	\$	_	\$	10,074	\$	10,000	
Tuition & Registration Fees		4,248		4,303		9,925		10,000	
Control Comices	\$	5,527	\$	4,303	\$	19,999	\$	20,000	
Contractual Services Professional Services	\$	1,041,616	\$	736,732	\$	1,211,262	\$	960,000	
Advertising And Public Notice	*	13,802	4	23,158	Ψ	27,367	4	24,000	
Parking In City Facilities		2,580		2,475		2,685		2,580	
Insurance And Official Bonds				2,173		2,005			
Property Rental		60,000		58,480		50,000		50,000	
Equipment Rental				500		J0,000		300	
Other Contractual		75,186		90,954		99,673		90,000	
other contractual	\$	1,193,184	\$		\$	1,390,987	<u> </u>	1,126,880	
Materials & Supplies	<b>.</b>	1,193,104	ب	91 <del>4</del> ,390	ب	1,590,70/	ب	1,120,000	
Postage	\$	303,296	\$	301,242	\$	282,675	\$	300,000	
Small Equipment		_		19,517		_		20,000	



## **Expenditures (Continued)**

	 2021 Actual	 2022 Actual	 2023 Unaudited	 2024 Budget
Food	_	1,106	1,396	1,500
Other Supplies	25,800	10,068	13,809	20,000
Just In Time Office Supplies	12,386	11,108	20,329	20,000
	\$ 341,482	\$ 343,041	\$ 318,209	\$ 361,500
Maintenance				
Maintenance Office Equipment	\$ 22,756	\$ 77,488	\$ 78,822	\$ 88,000
Car Washes	_	200	_	200
	\$ 22,756	\$ 77,688	\$ 78,822	\$ 88,200
Claims, Refunds, Maintenance				
Cash Short & Over	\$ _	\$ _	\$ _	\$ 1,000
Judgments, Damages, & Claims	 4,760	 2,340	 1,740	6,000
	\$ 4,760	\$ 2,340	\$ 1,740	\$ 7,000
Interdepart Service Charges				
Charges From Telephone Exch	\$ 46,567	\$ 49,771	\$ 51,293	\$ 84,226
Charges From Radio Comm System	9,329	5,671	13,124	14,515
Charges From Print & Repro	114,141	111,885	134,428	160,133
Charges From Central Storeroom	_	_	5,355	5,935
Charges From M.V.M.	1,419	3,303	1,858	1,700
	\$ 171,456	\$ 170,629	\$ 206,058	\$ 266,509
	\$ 11,513,873	\$ 11,454,878	\$ 12,263,685	\$ 14,256,092
Revenues				
	 2021 Actual	 2022 Actual	 2023 Unaudited	 2024 Budget
Charges For Services	\$ 343,579	\$ 299,586	\$ 278,453	\$ 284,592
Fines, Forfeitures & Settlements	3,117,870	3,288,385	3,541,704	3,723,443
Grant Revenue	910	_	_	_
Miscellaneous	383,449	99,324	6,431	747
	\$ 3,845,806	\$ 3,687,295	\$ 3,826,588	\$ 4,008,782



	lo. of Employees		
Budget 2023	December 2023	Budget 2024	
			_
144	130	130	FULL TIME
0	0	14	VACANT FULL TIME
144	130	144	TOTAL FULL TIME
			_
11	8	8	PART TIME
0	0	1	VACANT PART TIME
11	8	9	TOTAL PART TIME
			_
17	0	0	SEASONAL
0	0	19	VACANT SEASONAL
17	0	19	TOTAL SEASONAL
			_
172	138	172	TOTAL DIVISION

# 109

## CLEVELAND MUNICIPAL COURT - HOUSING

## W. Moná Scott, Judge

**Mission Statement:** To inform, engage, and empower the citizens living and working in the City of Cleveland by providing education and resources around housing, Right to Counsel, and to provide a fair, efficient, innovative and accessible forum for litigants involved in all housing matter.

Cleveland Housing Court strives to fulfill its objective to make justice accessible to all. Cleveland Housing Court remains a leading specialized problem-solving court by rethinking its purpose during a global crises. It will continue to use a technological approach as it innovatively changes how it interacts with the Cleveland and Bratenahl communities moving forward.

The following are some of the Housing Court's ongoing and recently enacted innovative initiatives:

#### **CRIMINAL**

## VIRTUAL COURT

Cleveland Housing Court with the help of the Ohio Supreme Court will continue to offer virtual hearings. Over 95% the Court's civil and criminal hearings are held virtually. All of the Court's criminal pre-trials and community control status hearings are held virtually. Holding court virtually reduces failure to appear rates, increases compliance, and allows defendants and tenants to participate without missing work, incurring unnecessary costs or jeopardizing their health coming into a stressful and unhealthy environment. In addition, conducting virtual court has provided access to justice to everyone regardless of circumstances and location.

## HOARDING DOCKET

Hoarding is identified as a disorder by both the American Psychological Association and the American Psychiatric Association. The ongoing pandemic has caused some who has a history with the Court along with new defendants to be cited with building and health code violations. The Court is currently working with community partners and leaders to established wrap around services aimed at preventing recidivism, evictions and possible demolishing of properties. The goal of the Court is not punitive but restorative justice for the individual and community overall.

## CORPORATION DOCKET

The Court has established a separate docket for cases where a criminal defendant is a corporation, LLC, or other business entity that fails to appear in Court after having been properly served. On this special docket, the entity is ordered to appear and service is sent out again to the entity's address of record, with courtesy copies sent to individuals associated with the company. Ultimately, the Court may impose upon a noncompliant defendant a daily sanction until the entity appears and enters a plea, which the Court can then order converted to civil judgments. This practice has proven successful in encouraging corporate defendants to appear in Court to face the charges against them.

## SELECTIVE INTERVENTION PROGRAM (SIP)

Housing Court has established a Selective Intervention Program ("SIP"), to assist eligible and approved criminal defendants in correcting building and health code violations that are brought before the Court. Upon referral by the Judge and screening by a housing court specialist for referral, SIP is a one-time diversion program that allows a defendant to avoid conviction upon successful completion. If accepted into the program a non-refundable



administrative fee will be assessed. The defendant is than monitored by a housing court specialist to insure compliance and remediation of the underlying code violations. Upon successful completion of the SIP program, the Court may grant the City of Cleveland's motion to nolle and/or dismiss the criminal case.

## COMMUNITY CONTROL

Housing Court has implemented active, aggressive supervision of defendants on term of community control. Community control (previously known as probation) may be imposed on defendants who have been convicted of violation of the City's codes. Every defendant on community control is under the supervision of one of the Court's Housing Specialists. The defendant must bring and keep up to code all of the properties owned by the defendant in the City of Cleveland-not just the property for which the defendant was originally cited. The Specialist, as Community Control Officer, meets with the defendant to address the defendant's progress and compliance. If the defendant fails to make reasonable progress or otherwise obey the Community Control Officer, the Court may re-summon the defendant and impose greater sanctions, including additional fines and jail time. When the properties are up to code, the Specialist's efforts shift to prevention and prohibiting re-offending.

## **PLACARDS**

For residents of Cleveland's neighborhoods, information is power. Where vacant and abandoned premises are the subject of a pending Housing Court case, the Court may post a placard indicating that there is no trespassing allowed. The placard also includes contact information for the owner, bank or lending institution if the property is in foreclosure, and the Housing Specialist assigned to the case. These placards put neighborhood residents on notice that the property is the subject of an action in the Housing Court, and give the residents the ability to contact individuals or entities in control of the property to voice their concerns.

## SEARCH WARRANTS

A search warrant is an order signed by the Judge that authorizes officials from the City of Cleveland, Departments of Public Health, Building and Housing, Public Safety, Aging and any other agency from of the City of Cleveland deemed necessary to enter in the daytime into specifically addressed vacant premises to search and inspect the premises, including exterior and interior, for violations of the Codified Ordinances of the City of Cleveland, and for conditions which are, or may become, hazardous to the general public and which may be violations of Building, Housing, Health, Fire, and Safety Codes of the City of Cleveland. In a continued effort to properly assess vacant residential and commercial properties, the Court signed off on hundreds of search warrant requests annually.

## EXPUNGEMENT/SEALING OF CRIMINAL RECORDS

A criminal record can make it very difficult to secure employment and housing. In an effort to provide first-time offenders with an opportunity at a second chance, The Court screens those previously convicted of criminal offenses in Housing Court to determine eligibility to have their records sealed. Since, adult convictions in Ohio cannot be erased from the record, a sealing provides a mechanism that prevents you from having to disclose your conviction, arrest and charges against you. Sealing a record essentially clears your criminal convictions and insulates it from public view. Such a sealing may be beneficial when applying for some jobs and housing. Under Ohio law (Ohio Revised Code 2953.31), once the record is sealed, it is as if the offense never occurred. An application for sealing must be filed with The City of Cleveland Clerk of Courts and requires the Judges approval for sealing. Sealing of criminal records in Housing Court for individuals is strongly encourage as housing code violations are nonviolent offenses.

# TIII

## CLEVELAND MUNICIPAL COURT - HOUSING

**CIVIL** 

## SEALING OF EVICTION RECORDS

Housing Court Loc.R.6.13 allows individuals with prior evictions to have those evictions sealed. The Court may order the Clerk to seal an eviction record when the interest of justice in sealing the record outweigh the interests of the government and the public in maintaining a public record of the case. This is especially important in the context of eviction, as the prior record may preclude individuals and ultimately families from the ability to procure housing. Sealing of eviction records can be negotiated during mediation and is often times included in agreed judgment entries.

## SOCIAL SERVICE REFERRAL PROGRAM

The Court screens tenants in eviction actions to determine who may qualify for assistance based upon their age, behavioral health issues, or veteran status. The Court refers them to appropriate resources to assist the tenant in locating and moving to new housing, while also respecting the landlord's right to recover possession of the premises. The Court also may refer defendants for assistance in working through the behavioral health issues at work in many hoarding cases. The Court has made thousands of referrals to a variety of agencies, including the U.S. Department of Veteran's Affairs, Frontline Services, Cuyahoga County Adult Protective Services, The Benjamin Rose Institute on Aging, and the City of Cleveland Department of Aging and Cuyahoga County Division of Senior and Adult Services (simultaneously). These referrals have greatly reduced the number of physical move outs of vulnerable tenants. The Court now also sends a Community Resource Fact Sheet with information about agencies and other valuable resources to tenants with the eviction summons and complaint.

#### TEMPORARY RESTRAINING ORDERS

A Temporary Restraining Order is a short term Court order, which is granted without notice to the opposing party, if it can be shown that the movant will suffer immediate and irreparable injury, loss or damage. In the Housing Court environment, this is seen in the instance of self-help eviction actions that manifest in utility cut-offs, lock changes and removal of personal property. It may also occur when there is simply a failure of the landlord or tenant to fulfill those obligations required by law which result in immediate harm to the opposing party. Once granted, the non-moving party will be restraining from preventing further damage or injury until all parties have an opportunity to appear before the Court and assert their defense.

## BUSINESS ENTITY PROOF OF REGISTRATION/LICENSE

In the course of attempting to serve criminal complaints upon business entity defendants, the Court became aware that many of the companies filing civil complaints in the Housing Court were not registered or licensed to do business in the State of Ohio. To avoid complicity in the actions of these unlicensed and unregistered entities, the Court now requires all business entities, including corporations, limited liability companies, and fictitious entities (such as "doing business as" names), to include, at the time of filing, documentary evidence of the entity's good standing or active registration or licensure with the Ohio Secretary of State. Entities that fail to include this documentation may face dismissal of the civil complaint by the Court.

#### EVIDENCE OF CURRENT OWNERSHIP

The Supreme Court of Ohio has issued decisions limiting the ability of an individual to represent the interests of another person in court. Reading those decisions together, the Court concluded that it must require actions in forcible entry and detainer, when filed by a non-attorney, to be brought in the name of the property owner; and, when the property owner



is a business entity, the complaint must be filed by an attorney, and they must be represented by counsel at hearing. To ensure that the proper parties are named in the forcible entry and detainer (eviction) action, the Court requires each plaintiff filing a forcible entry and detainer complaint to attach to the complaint proof of current ownership of the subject premises. Proof of current ownership may include, but is not limited to, a print-out of the "General Information" tab for the premises from the County Fiscal Officer's website.

#### PROOF OF RENTAL REGISTRATION

All properties located in the City of Cleveland which are occupied by someone other than the owner are required to be registered. Cleveland Codified Ordinance 365. Accordingly, to ensure that landlords are complying with the local ordinance, the Housing Court enacted Local Rule 3.013, effective July 1, 2017, requiring all landlords to demonstrate through documentary evidence that they have complied with this law.

## PROOF OF LEAD SAFE CERTIFICATION

Newly created Housing Court Local Rule 3.015 requires that eviction complaints must include at the time of filing, the property's zip code and documentary evidence from the City of Cleveland Department of Building and Housing verifying the Lead-Safe Certification status of all residential units built before January 1, 1978, unless otherwise exempt under Cleveland Codified Ordinance Section 365.04.

## ORDERS PROHIBITING RE-RENTAL

Prompted by a Bailiff Communication or information received during an eviction or other civil hearing, the Court may order inspection of residential rental property which is the subject of the case. City inspectors provide the Court with a written report outlining the condition of the property. If serious code violations exist, the Court may issue an order prohibiting the landlord from re-renting the property until the violations are corrected. Failure to comply with this order may lead to a finding of contempt. The Court ordered over 150 inspections, and prohibited re-rental on over a third of those cases.

## CLEAN HANDS EVICTION DOCKET

Landlords and property owners with outstanding warrants sometimes seek to invoke the Court's jurisdiction, and have the Court execute on an order in the eviction action, while failing to acknowledge the same Court's jurisdiction over the landlord or property owner in pending criminal cases. Court personnel screen eviction actions filed in the Housing Court to determine whether any plaintiffs have outstanding warrants in Housing Court criminal cases. The Court's "clean hands" approach to evictions prevents a property owner with an outstanding warrant in a criminal Housing Court case from invoking the power of the Court in the eviction action until that owner has addressed those criminal warrant issues.

#### BAILIFF COMMUNICATION

The Housing Court's bailiffs are the eyes and ears of the Court in the field. When supervising court-ordered move outs or serving court papers, the bailiffs often observe conditions that cause concern. The bailiffs may file a communication with the Court regarding the condition of any property before the Court. That communication is reviewed by the Judge, who may order inspection of the property by the City and the correction of defective conditions prior to re-rental

#### **OTHER**

## VIRTUAL PANEL DISCUSSIONS

In an effort to quickly disseminate information regarding Cleveland's Rental Assistance, the new Right to Counsel Law and eviction moratoriums, Judge Scott has hosted virtual panel

discussions with housing attorneys and community leaders. Virtual panel discussions allows Cleveland residents to virtually interact with the Court through questions and answers, and obtain rapidly changing Housing Court policy and procedures from the comfort of their homes and offices.

## MEDIATION VIRTUAL HEARINGS

Due to the COVID-19 Pandemic, increase participation of tenants with Legal Aid's right to counsel and Cleveland Rental Assistance Initiative, Housing Court continues to strongly encourage virtual mediation hearings to assist landlords and tenants to try and resolve problems and work out settlements without a court hearing. Participants agreeing to mediate their disputes will attend mediation hearings remotely via zoom which allows all parties to meet from the comfort of their home or office. Staff certified in mediation are neutral and assist both parties in confidential discussions that cannot be used in court. A majority of these mediations end in agreed journal entries and eventually voluntary withdrawal of eviction complaints if all parties follow through.

## **ZOOM KIOSKS**

Combating the digital divide amongst residents, keeping them connected and enabling them to participate in all areas of their hearings, Housing Court created 3 zoom kiosks. Zoom kiosks are rooms with computer equipment that is individualized, sanitized and safe. Participants are assisted by staff with accessing their Zoom hearings and submitting documents to the Court. Housing Court's Zoom kiosks are the Court's continued innovative efforts to keep the public virtually connected and safe during a pandemic. Currently the Court is working with City partners to expand more Zoom kiosks further out into the Cleveland communities broadening the Court's reach and increasing even more defendant/ tenant participation.

# WHAT EVERY LANDLORD SHOULD KNOW/WHAT EVERY TENANT SHOULD KNOW

The Housing Court offers a three-hour course to landlords, teaching them "what every landlord should know." The course outlines a landlord's duties under the city ordinances and state landlord-tenant law. Landlords receive valuable written materials regarding nuisance behavior, mediation, and tenant screening. In addition, during the course, landlords have access to Housing Specialists, court employees with expertise in housing-related subjects, who can offer information about programs and court processes. The Housing Court also offers a complementary program, What Every Tenant Should Know, designed specifically for people entering or re-entering the rental market as tenants. Tenants learn about rental agreements, their rights and responsibilities under the state code and local ordinances, and remedies available when landlords fail to make repairs. The class has been offered at the City Mission, shelters, and re-entry programs. The Court offers an additional educational program with information on recognizing and remediating environmental hazards, including bed bugs, mold, and more, as well as issues involving fair housing and federal subsidies.

## HOUSING RESOURCE CLINICS

Free and open to the public daily from 8:30 a.m. to 3:30 p.m. on the First Floor & Thirteenth Floor of the Justice Center, the Housing Court hosts a Clinic staffed by Housing Specialists who offer information to landlords, tenants, and property owners. On average, the Clinic annually provides information and services to more than 6,500 walk-in, and 18,000 phone-in residents. In response to this demonstrated need for information about landlord, tenant and property owner rights and responsibilities, the Housing Court established a popular series of Housing Clinics presented regularly in neighborhoods throughout the City. The Housing Court Clinic offers a Spanish speaking Court Specialist two (2) days per week to those in need of such services.



## **EDUCATIONAL MATERIALS**

In addition to the numerous community meetings that the Housing Court hosts or participates in each year, the Court has created more than fifty fliers, pamphlets, and videos available to the public, covering topics from hiring a contractor, nuisance abatement, trash collections, lead abatement, porch repair, and mediation. The Court makes these materials available at its Housing Clinic, as well as through its website. These materials enable the Court to expand its educational goal beyond the four walls of the courtroom or meeting place.

## NEW WEBSITE DESIGN

The Cleveland Housing Court is thrilled to announce the launch of its new website in November of 2022. The Housing Court aims to remain innovative by keeping abreast of current technology trends and meeting the tech demands of the community. The new site will have a number of new enhancements: The fluid design will make the website more compatible for mobile devices, which is how many Cleveland residents access the internet. The content will be optimized to fit whatever screen size you use. A translation function will allow most of the website to be read in your choice of a dozen different languages. Fillable forms, e-filing, and easy navigation are additional enhancements to look forward to.

www.clevelandhousingcourt.org



## **Expenditures**

		2021 Actual		2022 Actual		2023 Unaudited		2024 Budget
Salaries and Wages								
Full Time Permanent	\$	2,831,790	\$	2,668,272	\$	2,927,636	\$	4,077,277
Elected Officials		37,050		37,050		37,050		39,052
Part-Time Permanent		56,880		51,024		109,717		229,926
Longevity		12,575		11,775		10,975		10,325
Vacation Conversion		6,628		_		13,697		_
Separation Payments		13,376		113,633		81,468		115,000
Bonus Incentive		_		50,000		_		_
Overtime		_		2,258		2,417		2,000
	\$	2,958,300	\$	2,934,012	\$	3,182,961	\$	4,473,580
Benefits								
Hospitalization	\$	493,786	\$	·	\$	514,806	\$	907,637
Prescription		97,633		107,470		102,259		182,490
Dental		23,361		22,157		22,189		34,338
Vision Care		3,891		3,356		3,517		5,724
Public Employees Retire System		410,121		388,380		429,674		611,366
Fica-Medicare		41,564		41,056		44,638		63,162
Workers' Compensation		26,514		33,879		30,473		33,345
Life Insurance		1,861		1,743		1,454		3,186
Unemployment Compensation		281		8,836		2,849		6,200
Clothing Allowance		625		4,500		5,220		4,500
Firearm Allowance		_		_		1,176		2,000
	\$	1,099,636	\$	1,146,973	\$	1,158,254	\$	1,853,948
Other Training & Professional Dues								
Travel	\$	253	\$	1,554	\$	11,691	\$	27,000
Tuition & Registration Fees		9,374		4,440		7,693		10,000
Mileage (Priv Auto) Trng Prps		_		344		717		_
Professional Dues & Subscript		18,416		1,313		23,391		20,000
	\$	28,043	\$	7,651	\$	43,492	\$	57,000
Contractual Services Professional Services	\$	34,132	\$	91,282	\$	61,260	\$	261,000
Court Reporter	Ş	34,132	Ş	91,202	Ş	01,200	Ş	
·		484		1 201		1 022		1,500
Mileage (Private Auto)		404		1,201		1,933		6,000
Jury And Witness Fees		12.422		2 210		12.060		600
Parking In City Facilities		12,423		2,310		13,860		10,500
Insurance And Official Bonds				2,827	_		_	1,400
Materials & Supplies	\$	47,039	\$	97,620	\$	77,053	\$	281,000
Office Supplies	\$	_	\$	_	\$	_	\$	4,500



## **Expenditures (Continued)**

	 2021 Actual	 2022 Actual		2023 Unaudited	 2024 Budget
Postage	245	_		94	5,000
Computer Supplies	_	_		82	_
Computer Hardware	_	_		16,027	11,000
Clothing	443	50		7,582	9,400
Office Furniture & Equipment	307	10,987		4,692	10,000
Electrical Supplies	_	_		277	_
Other Supplies	4,135	380		16,239	11,220
Just In Time Office Supplies	3,827	2,705		5,318	12,000
	\$ 8,956	\$ 14,122	\$	50,312	\$ 63,120
Maintenance					
Maintenance Office Equipment	\$ _	\$ _	\$	_	\$ 1,000
Car Washes	 63	 35		495	 3,000
	\$ 63	\$ 35	\$	495	\$ 4,000
Interdepart Service Charges					
Charges From Telephone Exch	\$ 5,084	\$ 4,259	\$	4,177	\$ 6,859
Charges From Radio Comm System	19,485	13,803		14,243	15,752
Charges From Print & Repro	22,814	32,487		33,451	39,848
Charges From Central Storeroom	_	_		30	33
Charges From M.V.M.	 29,952	 15,044		22,809	20,860
	\$ 77,336	\$ 65,593	\$	74,710	\$ 83,352
	\$ 4,219,372	\$ 4,266,005	\$	4,587,277	\$ 6,816,000
Revenues					
	 2021 Actual	 2022 Actual	_	2023 Unaudited	 2024 Budget
Fines, Forfeitures & Settlements	\$ 711,884	\$ 608,040	\$	747,585	\$ 832,984
Miscellaneous	168,511	40		1,216	_
	\$ 880,395	\$ 608,080	\$	748,802	\$ 832,984



N	o. of Employees	5	
Budget 2023	December 2023	Budget 2024	
			_
48	42	42	FULL TIME
0	0	14	VACANT FULL TIME
48	42	56	TOTAL FULL TIME
			=
4	3	3	PART TIME
0	0	2	VACANT PART TIME
4	3	5	TOTAL PART TIME
			=
52	45	61	TOTAL DIVISION



## OFFICE OF PROFESSIONAL STANDARDS

## Administrator Marcus Perez

**Mission Statement:** To increase accountability and improve public confidence in the police by receiving and fairly, thoroughly, objectively, and timely investigating and resolving misconduct complaints against Cleveland Division of Police employees.

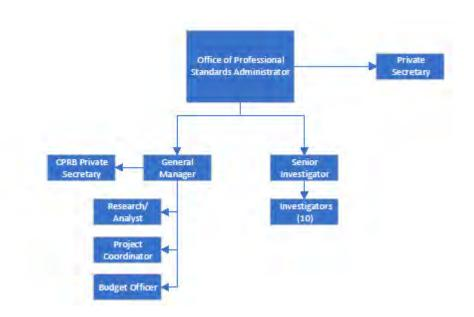
**Summary:** OPS is an independent agency within the City of Cleveland responsible for ensuring constitutional, lawful, accountable, effective, and respectful policing and to promote public safety between police and the community. It receives and investigates non-criminal complaints filed by members of the public against Division of Police employees. OPS is empowered to make findings and recommend action to the Civilian Police Review Board who may then submit findings and recommendations to the Chief of Police or Director of Public Safety. OPS also makes policy recommendations to improve the complaint process, reduce incidence of misconduct, and reduce the use of force by CDP officers.

**Key Programs:** CPRB Hearings, Non-Criminal Investigations, Accountability Database, Investigator Basic and Advanced Courses, Community Engagement and Outreach Programs

	0	His	storic Da	ta
	Output Metric	2021	2022	2023
1	# Complaints received	324	317	297
2	# Non-Criminal Investigations Completed	n/a	n/a	225
3	# External referrals (IA, CIT, City Hall Departments, etc.)	n/a	n/a	10
4	# Interviews Conducted (Complaints, Witnesses, CDP Officers and Employees)	n/a	n/a	561
5	# hours of WCS Videos Reviewed	n/a	n/a	2,560
6	# Public Records Completed	n/a	n/a	252
7	# CPRB Hearings	n/a	n/a	14
8	# CDP Chief Hearings	n/a	n/a	27
9	# Public Safety Director Hearings	n/a	n/a	16
10	# CDP Policy Recommendations	n/a	n/a	4
11	# OPS Administrative Dismissals, Closures notifications letters	n/a	n/a	88
12	# OPS Public Presentations and Community Engagements	n/a	n/a	9
13	# CPC Directed Investigations Completed	n/a	n/a	n/a
14	## CPC Records Completed	n/a	n/a	n/a
15	# Training hours per Investigator	n/a	n/a	60

# 119

# OFFICE OF PROFESSIONAL STANDARDS





# OFFICE OF PROFESSIONAL STANDARDS

## Expenditures

		2021 ctual	202 Acti		U	2023 naudited		2024 Budget
Salaries and Wages								
Full Time Permanent	\$		\$	_	\$	684,749	\$	1,209,944
Longevity		_		_		2,275		1,225
Separation Payments		_		_		34,773		_
Bonus Incentive		_		_		1,000		_
Overtime		_		_		4,972		1,500
	\$	_	\$	_	\$	727,769	\$	1,212,669
Benefits								
Hospitalization	\$	_	\$	_	\$	91,627	\$	245,966
Prescription		_		_		18,421		51,545
Dental		_		_		3,773		9,159
Vision Care		_		_		772		1,612
Public Employees Retire System		_		_		95,452		169,856
Fica-Medicare		_		_		10,289		17,497
Workers' Compensation		_		_		6,671		6,867
Life Insurance		_		_		316		781
	\$	_	\$		\$	227,321	\$	503,283
Other Training & Professional Dues								
Travel	\$	_	\$	_	\$	6,840	\$	10,000
Tuition & Registration Fees		_		_		2,985		4,000
Training		_		_		_		30,000
Professional Dues & Subscript		_		_		500		3,000
	\$	_	\$	_	\$	10,325	\$	47,000
Utilities								
Steam	\$		\$		\$	20,460	\$	23,098
	\$	<del>-</del> :	\$	_	\$	20,460	\$	23,098
Contractual Services	<b>*</b>		÷		<i>.</i>	100.000	¢	222.040
Professional Services	\$		\$	_	\$	180,000	\$	232,049
Advertising And Public Notice		_		_		_		600
Parking In City Facilities			_			8,188		8,100
	\$	<del>-</del> :	\$	_	\$	188,188	\$	240,749
Materials & Supplies Office Supplies	\$		\$		\$		\$	7,000
	ş	<del>-</del> .	Į.	_	Ş	_	Ş	
Computer Hardware		_		_		_		5,000
Hygiene And Cleaning Supplies		_		_		_		1,000
Just In Time Office Supplies			_		_	1,212	_	3,000
Interdeport Service Charges	\$	_ :	\$	_	\$	1,212	\$	16,000
Interdepart Service Charges Charges From Telephone Exch	\$		\$	_	\$	9,772	\$	16,047
charges from receptione Excit	Ų		7	_	Y	9,112	7	10,047



## OFFICE OF PROFESSIONAL STANDARDS

## **Expenditures (Continued)**

	2021 Actual		 2022 Actual	 2023 Jnaudited	 2024 Budget
Charges From Print & Repro		_	_	2,425	2,889
Charges From Central Storeroom		_	_	_	3,000
Charges From M.V.M.		_	_	5,169	4,727
	\$	_	\$ _	\$ 17,366	\$ 26,663
	\$	_	\$ _	\$ 1,192,641	\$ 2,069,462

ľ	lo. of Employees	;	
Budget 2023	December 2023	Budget 2024	_
17	12	12	FULL TIME
0	0	5	VACANT FULL TIME
17	12	17	TOTAL FULL TIME
17	12	17	TOTAL DIVISION

## POLICE REVIEW BOARD

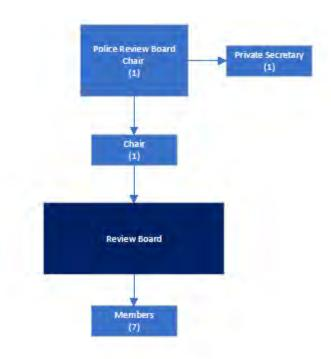
## Chair Billy Sharp

**Mission Statement:** To receive, cause investigation, and recommend resolution of citizen complaints filed with the Office of Professional Standards alleging misconduct by an Officer or employee of the Cleveland Division of Police, when such misconduct is directed toward any person who is not a member of the Cleveland Division of Police.

Summary: The Civilian Police Review Board (CPRB) conducts hearings on investigations of potential police misconduct. On its own complaint, the CPRB may cause investigation of incidents involving the use of deadly force by members of the Cleveland Division of Police (CDP) and incidents resulting in the injury or death of persons in the custody of CDP. The CPRB may compel the attendance of witnesses and production of evidence and various documentation and may issue subpoenas to be signed by the Chair. During its review of an investigation conducted by the Office of Professionals Standards, and prior to recommending any action be taken on a complaint or that a complaint warrants no action, the CPRB may hold a public hearing. If and when the CPRB determines that a civil violation of policy, training, or rules and regulations occurred, then it may recommend that discipline be imposed against an Officer or employee of CDP. Accordingly, the CPRB shall submit its recommendation to the Chief of Police or the Director of Public Safety. The CPRB also shall notify the citizen of its disposition of his/her complaint.

Key Programs: Civilian Police Review Board

Output Metrics: See Office of Professional Standards





# POLICE REVIEW BOARD

## Expenditures

		2021 Actual		2022 Actual		2023 Unaudited		2024 Budget
Salaries and Wages								
Full Time Permanent	\$	_	\$	_	\$	40,561	\$	45,747
Board Members		_		_		67,555		75,954
Part-Time Permanent		_		_		1,543		_
Bonus Incentive		_		_		1,000		_
Overtime		_		_		292		1,500
	\$	_	\$	_	\$	110,952	\$	123,201
Benefits								
Hospitalization	\$	_	\$	_	\$	16,487	\$	20,106
Prescription		_		_		3,702		4,249
Dental		_		_		752		776
Vision Care		_		_		81		100
Public Employees Retire System		_		_		14,513		17,093
Fica-Medicare		_		_		1,540		1,714
Workers' Compensation		_		_		989		1,117
Life Insurance		_		_		38		55
	\$	_	\$	_	\$	38,102	\$	45,210
Other Training & Professional Dues								
Travel	\$	_	\$	_	\$	_	\$	10,000
Tuition & Registration Fees		_		_		_		2,000
Training		_		_		_		1,500
Professional Dues & Subscript		_		_		_		1,000
	\$	_	\$	_	\$	_	\$	14,500
Contractual Services								
Professional Services	\$	_	\$	_	\$	25,000	\$	50,000
Parking In City Facilities		_		_		739		1,000
Other Contractual		_				_		1,000
	\$	_	\$	_	\$	25,739	\$	52,000
Materials & Supplies								
Greenhouse Maintenance Suppl	\$	_	\$	_	\$	_	\$	750
Just In Time Office Supplies						380		1,250
	\$	_	\$	_	\$	380	\$	2,000
Interdepart Service Charges	¢		Ļ		ċ		ċ	2,000
Charges From Telephone Exch	\$	_	\$	_	\$	700	\$	2,000
Charges From Print & Repro			_		<u>.</u>	700 <b>700</b>	<u> </u>	834
	\$		\$		\$		\$	2,834
	<u>\$</u>		\$		\$	175,873	\$	239,745



# POLICE REVIEW BOARD

N Budget 2023	o. of Employees December 2023	Budget 2024	_
1	1	1	FULLTIME
0	0	0	VACANT FULL TIME
1	1	1	TOTAL FULL TIME
			=
9	9	9	<b>BOARD MEMBERS</b>
0	0	0	VACANT BOARD MEMBERS
9	9	9	TOTAL BOARD MEMBERS
10	10	10	TOTAL DIVISION

## COMMUNITY POLICE COMMISSION

## Interim Executive Director Jason Goodrick

Summary: As a result of Issue 24, voters of the City of Cleveland established a new Community Police Commission (CPC) as an independent municipal commission. In accordance with Section 115-5 of Chapter 25 of the City Charter and Codified Ordinances, the CPC consists of 13 persons broadly representative of the racial, social, economic, and cultural interests of the community, including those of the racial-minority, immigrant/refugee, LGBTQ+, youth, faith, business, and other communities, to reflect the overall demographics of Cleveland residents. On December 5, 2022, City Council voted to approve of the Mayor's nominees and the commissioners were thereby appointed to two and four year terms.

**Key Programs:** Discipline; Recruitment; Training; Community Outreach; Grant making; Policy





# COMMUNITY POLICE COMMISSION

## Expenditures

·		2021 Actual		2022 Actual		2023 Unaudited		2024 Budget
Salaries and Wages								
Full Time Permanent	\$	_	\$	_	\$	292,277	\$	528,691
Board Members		_		_		124,997		117,672
Longevity						300		300
Danielite	\$	_	\$	_	\$	417,574	\$	646,663
Benefits Hospitalization	\$	_	\$	_	\$	65,154	¢	103,669
Prescription	*	_	4	_	4	13,569	4	22,773
Dental		_		_		2,672		4,435
Vision Care						400		708
Public Employees Retire System				_		56,695		94,658
Fica-Medicare						5,839		9,795
		_		<del>_</del>				
Workers' Compensation Life Insurance		_		_		3,837		4,333
Life insurance			_		_	162		364
Other Training & Professional Dues	\$	_	\$	_	\$	148,328	\$	240,735
Travel	\$	_	\$	_	\$	38,040	\$	25,000
Tuition & Registration Fees		_		_		8,674		20,000
Professional Dues & Subscript		_		_		500		_
·	\$		\$		\$	47,214	\$	45,000
Contractual Services	•		·		•	•	·	,
Professional Services	\$	_	\$	_	\$	30,000	\$	35,556
Mileage (Private Auto)		_		_		_		1,000
Janitorial Services		_		_		_		8,000
Advertising And Public Notice		_		_		62		_
Program Promotion		_		_		125		5,560
Parking In City Facilities		_		_		_		638
Property Rental		_		_		16,487		30,000
Equipment Rental		_		_		_		1,000
Subgrantees		_		_		1,080,000		1,154,604
Other Contractual		_		_		_		10,000
	\$	_	\$	_	\$	1,126,674	\$	1,246,358
Materials & Supplies								
Computer Software	\$	_	\$	_	\$	4,807	\$	8,100
Food		_		_		800		1,500
Special Events Supplies		_		_		_		3,000
Just In Time Office Supplies						428		1,950
Internal country Change	\$	_	\$	_	\$	6,034	\$	14,550
Interdepart Service Charges Charges From Telephone Exch	\$	_	\$	_	\$	7,712	\$	12,664
S. arges from relephone Exert	7		7		7	,,, 12	7	12,007



# COMMUNITY POLICE COMMISSION

## **Expenditures (Continued)**

	2021 Actual	2022 Actual	2023 Unaudited	2024 Budget
Charges From Utilities Admin	_	_	_	5,000
Charges From Print & Repro	_	_	2,340	2,788
Charges From Central Storeroom	_	_	_	400
	\$ —	\$ <u></u>	\$ 10,053	\$ 20,852
	\$ —	\$ —	\$ 1,755,878	\$ 2,214,158

	i	lo. of Employees	N
_	Budget 2024	December 2023	Budget 2023
FULLTIME	5	5	7
VACANT FULL TIME	2	0	0
TOTAL FULL TIME	7	5	7
_			
BOARD MEMBERS	13	13	13
VACANT BOARD MEMBER	0	0	0
TOTAL BOARD MEMBERS	13	13	13
<del>-</del> -			
TOTAL DIVISION	20	18	20



## DEPARTMENT OF AGING

## Director Mary McNamara

**Mission Statement:** To ensure Cleveland is an age friendly city by enhancing the quality of life for Cleveland seniors and adults with disabilities through advocacy, planning, service coordination and the delivery of needed services.

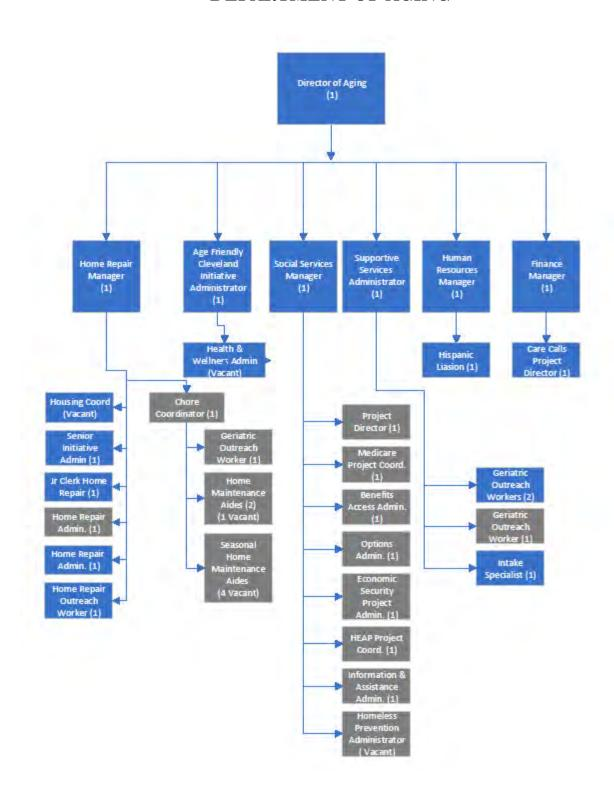
**Summary:** Twenty percent of Cleveland's residents are 60 years of age and older. 15.9 percent of Cleveland residents under 65 years of age have a disability. The Department of Aging provides resources, supports and information to help residents age in place. In addition to program delivery, the Department of Aging advocates for and leads efforts to become a more age friendly city.

**Key Programs:** Social Service Programs, Home Repair and Maintenance Programs, Health and Safety Programs, Aging and Disability Resource Center, Age Friendly Cleveland Initiatives

	0.4.435.4		Historic Data	
	Output Metric	2021	2022	2023
1	# of unduplicated clients served by the Chore Program (grass cutting, leaf raking, snow path shoveling)	1,144	1,255	1,275
2	# of houses provided a repair through the Age Friendly Home Investment Program	116	170	167
3	# of unduplicated clients served by the staff of Aging and Disability Resource Center (ADRC)	3,220	3,042	2,895
4	# of large scale outreach/ robo call telephone calls to residents providing information. Calls are made using City's Code Red phone system.	65	38	56

# 129

## DEPARTMENT OF AGING





# DEPARTMENT OF AGING

## Expenditures

Seasonal         25,085         2,098         4,132         ————————————————————————————————————			2021 Actual		2022 Actual		2023 Unaudited		2024 Budget
Seasonal         25,085         2,098         4,132         ————————————————————————————————————	Salaries and Wages								
Part-Time Permanent         64,375         28,690         33,002         94,999           Longevity         2,425         2,300         1,825         2,273           Vacation Conversion         4,286         —         —         —           Separation Payments         12,578         5,876         6,603         15,000           Bonus Incentive         —         4,000         1,000         —           Overtime         —         4,000         1,000         —           Overtime         —         4,000         1,000         —           Hospitalization         \$ 171,498         \$ 190,748         \$ 124,935         \$ 206,393           Prescription         32,225         27,593         24,270         41,955           Pescription         32,25         27,593         24,270         41,955           Public Employees Retire System         116,26         9,605         8,905         5,841         6,505		\$	722,400	\$	662,702	\$	585,163	\$	830,525
	Seasonal		25,085		2,998		4,132		_
Vacation Conversion         4,286         ————————————————————————————————————	Part-Time Permanent		64,375		28,690		33,002		94,996
Separation Payments         12,573         5,876         6,268         15,000           Bonus Incentive         —         4,000         1,000         —           Overtime         —         4,000         1,000         —           Senatis         5         81,143         5,705,66         5,815,38         9,942,790           Benefits         —         5         171,498         5         190,748         5         124,935         5         206,332           Prescription         3,2225         2,7593         2,4270         41,955         1,956           Dental         8,198         6,160         4,544         7,011           Vision Care         1,284         993         771         1,288           Public Employees Retire System         11,650         96,057         84,705         13,217         1,288           Eica-Medicare         11,507         10,280         8,800         1,348	Longevity		2,425		2,300		1,825		2,275
Bonus Incentive         — August 100 months         1,000 months         1,000 months         — August 100 months         — Augu	Vacation Conversion		4,286		_		_		_
Overtime         —<	Separation Payments		12,573		5,876		6,268		15,000
Benefits         \$ 831,143         \$ 706,566         \$ 631,538         \$ 942,794           Hospitalization         \$ 171,498         \$ 190,748         \$ 124,935         \$ 206,393           Prescription         32,225         27,593         24,270         41,955           Dental         8,198         6,160         4,544         7,710           Vision Care         11,284         993         777         1,286           Public Employees Retire System         116,263         96,057         84,705         3132,178           Fica-Medicare         11,507         10,280         8,806         5,843         6,599           Life Insurance         562         514         1,133         620           Unemployment Compensation         7,896         8,936         5,843         6,599           Life Insurance         502         514         1,133         620           Unemployment Compensation         7,896         8,936         5,843         6,599           Life Insurance         50         514         1,133         620           Unemployment Compensation         7,896         8,936         5,843         6,509           Travier Training & Professional Dues         8,906         8,906	Bonus Incentive		_		4,000		1,000		_
Benefits         Hospitalization         \$ 171,498         \$ 190,748         \$ 124,935         \$ 206,393           Prescription         32,225         27,593         24,270         41,957           Dental         8,198         6,160         45,444         7,014           Vision Care         12,824         99.357         48,705         12,217           Public Employees Retire System         116,263         96,057         48,705         132,178           Fica-Medicare         11,507         10,288         8,800         13,480           Workers' Compensation         7,896         8,936         5,843         6,599           Life Insurance         562         514         1,133         62,000           Unemployment Compensation         7,896         8,936         5,843         6,599           Life Insurance         562         514         1,133         62,000           Unemployment Compensation         7,896         8,936         8,936         8,936         8,936         6,200           Unemployment Compensation         7,896         8,937         8,946         8,936         8,936         8,936         8,936         8,936         8,936         8,936         8,936         8,936 <td< td=""><td>Overtime</td><td></td><td>_</td><td></td><td>_</td><td></td><td>147</td><td></td><td>_</td></td<>	Overtime		_		_		147		_
Prescription		\$	831,143	\$	706,566	\$	631,538	\$	942,796
Prescription         32,225         27,593         24,270         41,957           Dental         8,198         6,160         4,544         7,014           Vision Care         1,284         993         771         1,286           Public Employees Retire System         116,263         96,057         84,705         132,178           Fica-Medicare         11,507         10,280         8,800         13,480           Workers' Compensation         7,896         8,936         5,843         6,599           Life Insurance         562         514         1,133         620           Unemployment Compensation         562         514         1,133         620           Unemployment Compensation         59         59         59         59         4,000           Time In System         \$349,434         341,280         255,001         \$413,525         50           Other Training & Professional Dues         \$349,434         341,280         255,001         \$413,525           Travel         \$ 6         \$ 6         \$ 30,000         \$ 30,000         \$ 30,000         \$ 30,000         \$ 30,000         \$ 30,000         \$ 30,000         \$ 30,000         \$ 30,000         \$ 30,000         \$ 30,000 <td< td=""><td>Benefits</td><td></td><td></td><td></td><td></td><td></td><td></td><td></td><td></td></td<>	Benefits								
Dental         8,198         6,160         4,544         7,014           Vision Care         1,284         993         771         1,284           Public Employees Retire System         116,263         96,057         84,705         132,178           Fica-Medicare         11,507         10,280         8,800         13,480           Workers' Compensation         7,896         8,936         5,843         6,599           Life Insurance         562         514         1,133         620           Unemployment Compensation         ————————————————————————————————————	Hospitalization	\$	171,498	\$	190,748	\$	124,935	\$	206,393
Vision Care         1,284         993         771         1,284           Public Employees Retire System         116,263         96,057         84,705         132,178           Fica-Medicare         11,507         10,280         8,800         134,80           Workers' Compensation         7,896         8,936         5,843         6,595           Life Insurance         562         514         1,133         620           Unemployment Compensation         ————————————————————————————————————	Prescription		32,225		27,593		24,270		41,951
Public Employees Retire System         116,263         96,057         84,705         132,174           Fica-Medicare         11,507         10,280         8,800         13,480           Workers' Compensation         7,896         8,936         5,843         6,599           Life Insurance         562         514         1,133         620           Unemployment Compensation         —         —         —         —         4,000           Insurance         \$ 349,434         \$ 341,280         \$ 255,001         \$ 413,522         \$ 413,522           Other Training & Professional Dues           Travel         \$ 7         \$ 7         6         \$ 3,000	Dental		8,198		6,160		4,544		7,014
Fica-Medicare	Vision Care		1,284		993		771		1,288
Workers' Compensation         7,896         8,936         5,843         6,595           Life Insurance         562         514         1,133         620           Unemployment Compensation         ————————————————————————————————————	Public Employees Retire System		116,263		96,057		84,705		132,178
Life Insurance         562         514         1,133         620           Unemployment Compensation         —         —         —         —         4,000           \$ 349,434         \$ 341,280         \$ 255,001         \$ 413,525           Other Training & Professional Dues           Travel         \$ —         \$ —         \$ —         6 —         6 —         5 0,000         6 0,000         7 0,000         7 0,000	Fica-Medicare		11,507		10,280		8,800		13,480
Unemployment Compensation         —         —         4,000           \$ 349,434         \$ 341,280         \$ 255,001         \$ 413,522           Other Training & Professional Dues         \$         —         \$ 646         \$ 3,000           Travel         \$         —         \$ 646         \$ 3,000           Tuition & Registration Fees         310         285         1,460         5,000           Training         —         2         —         270         —           Professional Dues & Subscript         —         250         1,129         650           Professional Dues & Subscript         —         250         1,129         650           Sample of Subscript         —         250         1,129         650           Professional Dues & Subscript         —         250         1,129         650           Sample of Subscript         —         250         1,129         650           Contractual Services         \$ 50,550         64,850         \$ 20,850         \$ 97,120           Travel- Non-Training         —         —         —         —         500           Parking In City Facilities         678         1,336         1,523         2,500         2,500     <	Workers' Compensation		7,896		8,936		5,843		6,599
Other Training & Professional Dues         \$ 349,434         \$ 341,280         \$ 255,001         \$ 413,523           Travel         \$ —         \$ —         \$ —         \$ 646         \$ 3,000           Tuition & Registration Fees         310         285         1,460         5,000           Training         —         —         270         —           Professional Dues & Subscript         —         250         1,129         650           \$ 310         \$ 535         \$ 3,505         \$ 8,650           Contractual Services         \$ 50,550         \$ 64,850         \$ 20,850         \$ 97,120           Professional Services         \$ 50,550         \$ 64,850         \$ 20,850         \$ 97,120           Travel- Non-Training         —	Life Insurance		562		514		1,133		620
Other Training & Professional Dues           Travel         \$         —         \$         —         \$         3,000         \$         3,000         \$         5,000         \$         9,712         \$         5,000         \$         9,712         \$         5,000         \$         9,712         \$         7,000         \$         9,712         \$         7,000         \$         9,712         \$         7,000         \$         9,000         \$         9,000         \$         9,000         \$         9,000	Unemployment Compensation		_		_		_		4,000
Travel         \$         -         \$         646         \$         3,000           Tuition & Registration Fees         310         285         1,460         5,000           Training         -         -         -         270         -           Professional Dues & Subscript         -         -         250         1,129         650           \$         310         \$         535         \$         3,505         \$         8,650           Contractual Services         \$         50,550         \$         64,850         \$         20,850         \$         97,120           Travel- Non-Training         -         -         -         -         -         -         500           Mileage (Private Auto)         242         513         191         2,000         2,000           Property Rental         -         -         -         153,309         156,38°           Other Contractual         46,580         133,295         202,601         199,950           Materials & Supplies         \$         1,500         \$         378,474         \$         458,551           Computer Hardware         -         -         -         -         -		\$	349,434	\$	341,280	\$	255,001	\$	413,523
Tuition & Registration Fees         310         285         1,460         5,000           Training         —         —         270         —           Professional Dues & Subscript         —         250         1,129         650           \$ 310         \$ 535         \$ 3,505         \$ 8,650           Contractual Services         \$ 50,550         \$ 64,850         \$ 20,850         \$ 97,120           Professional Services         \$ 50,550         \$ 64,850         \$ 20,850         \$ 97,120           Travel- Non-Training         —         —         —         —         —         500           Mileage (Private Auto)         242         513         191         2,000         2,000           Parking In City Facilities         678         1,336         1,523         2,000         2,000           Property Rental         —         —         —         153,309         156,383           Other Contractual         46,580         133,295         202,601         199,950           Materials & Supplies         \$ 98,050         \$ 199,994         \$ 378,474         \$ 458,551           Computer Hardware         —         —         —         —         —									
Training         —         —         270         —           Professional Dues & Subscript         —         250         1,129         650           \$ 310         \$ 535         \$ 3,505         \$ 8,650           Contractual Services         \$ 50,550         \$ 64,850         \$ 20,850         \$ 97,120           Professional Services         \$ 50,550         \$ 64,850         \$ 20,850         \$ 97,120           Travel- Non-Training         —         —         —         500           Mileage (Private Auto)         242         513         191         2,000           Parking In City Facilities         678         1,336         1,523         2,600           Property Rental         —         —         —         153,309         156,381           Other Contractual         46,580         133,295         202,601         199,950           Materials & Supplies         \$ 98,050         199,994         \$ 378,474         458,551           Computer Hardware         —         —         —         —           Computer Hardware         —         —         —         —		\$	_	\$	_	\$		\$	
Professional Dues & Subscript         —         250         1,129         650           Contractual Services         \$ 310         \$ 535         \$ 3,505         \$ 8,650           Professional Services         \$ 50,550         \$ 64,850         \$ 20,850         \$ 97,120           Travel- Non-Training         —         —         —         —         500           Mileage (Private Auto)         242         513         191         2,000         2,000           Parking In City Facilities         678         1,336         1,523         2,600         2,600           Property Rental         —         —         —         153,309         156,381           Other Contractual         46,580         133,295         202,601         199,950           \$ 98,050         \$ 199,994         \$ 378,474         \$ 458,551           Materials & Supplies         \$ 108         \$ —         \$ —         \$ —           Computer Hardware         —         —         —         —         15,000			310		285				5,000
Contractual Services         \$ 310         \$ 535         \$ 3,505         \$ 8,650           Professional Services         \$ 50,550         \$ 64,850         \$ 20,850         \$ 97,120           Travel- Non-Training         —         —         —         —         500           Mileage (Private Auto)         242         513         191         2,000           Parking In City Facilities         678         1,336         1,523         2,600           Property Rental         —         —         —         153,309         156,381           Other Contractual         46,580         133,295         202,601         199,950           \$ 98,050         \$ 199,994         \$ 378,474         \$ 458,551           Materials & Supplies         \$ 108         \$ —         \$ —         \$ —           Computer Hardware         —         —         —         —         15,000	_		_		_				_
Contractual Services           Professional Services         \$ 50,550         \$ 64,850         \$ 20,850         \$ 97,120           Travel- Non-Training         —         —         —         —         500           Mileage (Private Auto)         242         513         191         2,000           Parking In City Facilities         678         1,336         1,523         2,600           Property Rental         —         —         153,309         156,381           Other Contractual         46,580         133,295         202,601         199,950           \$ 98,050         \$ 199,994         \$ 378,474         \$ 458,551           Materials & Supplies         \$ 108         \$ —         \$ —         \$ —           Computer Hardware         —         —         —         —         15,000	Professional Dues & Subscript				-				650
Professional Services         \$ 50,550         \$ 64,850         \$ 20,850         \$ 97,120           Travel- Non-Training         —         —         —         —         500           Mileage (Private Auto)         242         513         191         2,000           Parking In City Facilities         678         1,336         1,523         2,600           Property Rental         —         —         —         153,309         156,387           Other Contractual         46,580         133,295         202,601         199,950           \$ 98,050         \$ 199,994         \$ 378,474         \$ 458,551           Materials & Supplies         \$ 108         \$ —         \$ —         \$ —           Computer Hardware         —         —         —         —         15,000		\$	310	\$	535	\$	3,505	\$	8,650
Travel- Non-Training         —         —         —         500           Mileage (Private Auto)         242         513         191         2,000           Parking In City Facilities         678         1,336         1,523         2,600           Property Rental         —         —         153,309         156,387           Other Contractual         46,580         133,295         202,601         199,950           \$ 98,050         \$ 199,994         \$ 378,474         \$ 458,551           Materials & Supplies         \$ 108         \$ —         \$ —         \$ —           Computer Hardware         —         —         —         —         15,000		ė	50.550	ċ	64.950	ċ	20.050	ċ	07 120
Mileage (Private Auto)       242       513       191       2,000         Parking In City Facilities       678       1,336       1,523       2,600         Property Rental       —       —       —       153,309       156,387         Other Contractual       46,580       133,295       202,601       199,950         \$ 98,050       \$ 199,994       \$ 378,474       \$ 458,551         Materials & Supplies         Office Supplies       \$ 108       \$ —       \$ —       \$ —         Computer Hardware       —       —       —       —       15,000		Ş	30,330	ڔ	04,030	Ļ	20,830	Ļ	
Parking In City Facilities         678         1,336         1,523         2,600           Property Rental         —         —         —         153,309         156,387           Other Contractual         46,580         133,295         202,601         199,950           \$ 98,050         \$ 199,994         \$ 378,474         \$ 458,551           Materials & Supplies         \$ 108         \$ —         \$ —         \$ —           Computer Hardware         —         —         —         —         15,000			242				101		
Property Rental         —         —         —         153,309         156,387           Other Contractual         46,580         133,295         202,601         199,950           \$ 98,050         \$ 199,994         \$ 378,474         \$ 458,551           Materials & Supplies         \$ 108         \$ —         \$ —         \$ —           Computer Hardware         —         —         —         —         —	_								
Other Contractual         46,580         133,295         202,601         199,950           \$ 98,050         \$ 199,994         \$ 378,474         \$ 458,551           Materials & Supplies         \$ 108         \$ -         \$ -         \$ -           Computer Hardware         -         -         -         -         -         15,000			0/8		1,330				
\$ 98,050         \$ 199,994         \$ 378,474         \$ 458,551           Materials & Supplies         \$ 108         \$ — \$ — \$ —           Computer Hardware         — — — — — — — 15,000			46.500		122 205				
Materials & Supplies       Office Supplies     \$ 108 \$ - \$ - \$ - \$       Computer Hardware     15,000	Other Contractual	_	-	_		_		_	
Office Supplies         \$ 108 \$ - \$ - \$ -           Computer Hardware         15,000	Materials & Supplies	\$	98,050	\$	199,994	>	3/8,474	<b>&gt;</b>	458,551
Computer Hardware — — — 15,000		\$	108	\$	_	\$	_	\$	_
		•	_	-	_	•	_		15,000
	Computer Software		_		_		_		1,000

# 131

# DEPARTMENT OF AGING

## **Expenditures (Continued)**

	 2021 Actual	 2022 Actual	2023 Unaudited	 2024 Budget
Clothing	1,179	_	870	1,750
Hardware & Small Tools	_	581	_	100
Small Equipment	_	252	_	_
Office Furniture & Equipment	_	_	1,087	1,500
Hygiene And Cleaning Supplies	_	1,640	_	_
Food	_	20,077	29,036	30,000
Other Supplies	1,410	2,846	646	1,000
Special Events Supplies	270	2,115	12,363	15,000
Just In Time Office Supplies	4,091	2,544	6,262	7,500
	\$ 7,057	\$ 30,055	\$ 50,264	\$ 72,850
Maintenance				
Car Washes	\$ _	\$ 2,000	\$ _	\$ 
	\$ _	\$ 2,000	\$ _	\$ _
Interdepart Service Charges				
Charges From Telephone Exch	\$ 14,430	\$ 10,832	\$ 17,854	\$ 29,317
Charges From Print & Repro	35,230	49,903	52,896	63,011
Charges From Central Storeroom	16,034	13,510	28,235	31,292
Charges From M.V.M.	41,073	34,645	29,178	26,684
	\$ 106,768	\$ 108,889	\$ 128,164	\$ 150,304
	\$ 1,392,762	\$ 1,389,319	\$ 1,446,946	\$ 2,046,674
Revenues				
	 2021 Actual	 2022 Actual	 2023 Unaudited	 2024 Budget
Miscellaneous	\$ 50,275	\$ 249,492	\$ _	\$ _
	\$ 50,275	\$ 249,492	\$ _	\$ _



# DEPARTMENT OF AGING

N Budget 2023	o. of Employees December 2023	Budget 2024	_
15	13	13	FULLTIME
0	0	0	VACANT FULL TIME
15	13	13	TOTAL FULL TIME
			=
3	2	2	PART TIME
0	0	1	VACANT PART TIME
3	2	3	TOTAL PART TIME
		<del></del>	=
18	15	16	TOTAL DIVISION

## Director Matthew Cole

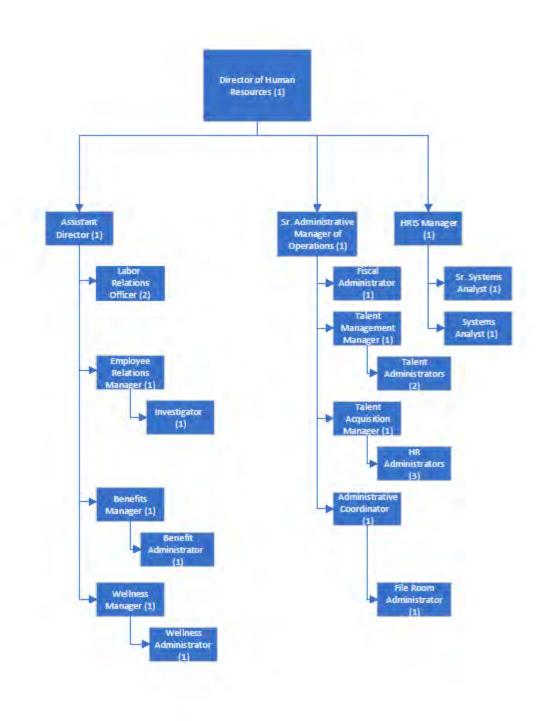
Mission Statement: To attract and retain qualified, productive, motivated and dedicated employees who will provide efficient and effective services to our citizens in an empathetic, flexible, confidential, responsive, and professional manner by investing in the talent and skills needed to meet the needs of the City. The Department of Human Resources is committed to providing quality, uniform, and cost effective services to City employees in the areas of Human Resources Administration, Talent Acquisition, Employee Benefits & Wellness, Equal Employment Opportunity (EEO), Labor Relations, Talent Management, and Human Resources Information Systems (HRIS).

Summary: The Department of Human Resources develops, implements, and administers work policies and procedures applicable to City of Cleveland employees. The Department implements affirmative action and equal employment policies and procedures throughout the City of Cleveland and ensures that the hiring processes comply with collective bargaining agreements and civil service rules. The Department serves as point of contact for federal and state agencies, municipalities, local businesses, outside agencies seeking employment, and statistical data concerning the City of Cleveland's workforce. The Department processes questionnaires, surveys and request for information and assists departments in filling vacancies by providing qualified candidates and ensuring compliance with EEO principles and guidelines.

**Key Programs:** General Administration, Talent Acquisition and Management, Employee Benefits and Wellness, Labor Relations, HRIS

	0.4.4.1.4.1		Historic Data	ı
	Output Metric	2021	2022	2023
1	Number of new applicants	11,760	19,596	24,089
2	Number of people hired	1,109	1,118	847
3	Number of PID's	5,513	5,132	3,247
4	Number of Step 3 Grievances	156	140	220
5	Number of Family and Medical Leave Act Requests (internal)	3,394	3,613	1,800





## Expenditures

		2021 Actual		2022 Actual		2023 Unaudited		2024 Budget
Salaries and Wages								
Full Time Permanent	\$	1,124,296	\$	1,430,626	\$	1,882,702	\$	2,226,602
Seasonal		1,786		_		_		15,944
Part-Time Permanent		30,423		5,089		4,047		_
Student Trainees		_		3,419		_		_
Longevity		4,750		4,775		4,500		5,150
Wage Settlements		_		_		35,000		_
Vacation Conversion		24,778		_		31,955		_
Separation Payments		15,021		15,707		8,670		50,000
Bonus Incentive		_		21,000		_		_
Overtime		212		366		1,111		_
	\$	1,201,267	\$	1,480,982	\$	1,967,985	\$	2,297,696
Benefits								
Hospitalization	\$	159,418	\$	235,980	\$	221,260	\$	287,552
Prescription		32,506		41,361		43,397		57,784
Dental		7,370		9,731		9,006		9,236
Vision Care		1,545		1,398		1,721		2,052
Public Employees Retire System		167,657		200,476		262,844		315,410
Fica-Medicare		16,771		20,710		27,140		32,599
Workers' Compensation		10,458		16,237		18,077		20,413
Life Insurance		698		799		884		1,265
Unemployment Compensation		810		464		_		9,000
Clothing Allowance		1,060		530		_		_
	\$	398,293	\$	527,686	\$	584,328	\$	735,311
Other Training & Professional Dues								
Travel	\$	_	\$	628	\$	230	\$	7,500
Tuition & Registration Fees		5,449		1,095		9,560		10,000
Other Training Supplies		_		_		390		_
Professional Dues & Subscript		9,724		8,458		8,867		10,000
	\$	15,173	\$	10,181	\$	19,046	\$	27,500
Contractual Services Professional Services	ė	1,411,468	ċ	1 207 605	ċ	1 060 772	ċ	2,533,285
COBRA-Medical Coverage	\$	45,000	\$	1,387,685	\$	1,860,772	\$	
•		45,000		49,999		32,659		35,000
Advertising And Public Notice		_		1 571		890		2,500
Parking In City Facilities		866		1,571		2,813		3,000
Other Contractual	_	215,000	_	555,000	_	306,000	_	290,000
Materials & Supplies	\$	1,672,334	\$	1,994,255	\$	2,203,134	Þ	2,863,785
Office Supplies	\$	785	\$	1,943	\$	634	\$	2,500



## **Expenditures (Continued)**

	 2021 Actual	 2022 Actual	 2023 Unaudited	2024 Budget
Postage	_	88	_	_
Computer Supplies	1,320	_	_	2,000
Computer Software	1,335	256	_	_
Medical Supplies	_	_	_	4,000
Food	798	_	_	2,000
Other Supplies	_	115,497	_	1,000
Special Events Supplies	_	_	_	30,000
Just In Time Office Supplies	2,334	4,790	5,491	5,000
	\$ 6,573	\$ 122,574	\$ 6,125	\$ 46,500
Maintenance				
Maintenance Contracts	\$ 150	\$ _	\$ _	\$ 1,000
	\$ 150	\$ _	\$ _	\$ 1,000
Interdepart Service Charges				
Charges From Telephone Exch	\$ 5,375	\$ 5,642	\$ 10,765	\$ 17,676
Charges From Print & Repro	77,313	62,863	86,754	103,343
Charges From Central Storeroom	63,775	43,633	45,901	50,870
Charges From M.V.M.	_	136	_	_
	\$ 146,464	\$ 112,274	\$ 143,419	\$ 171,889
	\$ 3,440,254	\$ 4,247,951	\$ 4,924,037	\$ 6,143,681
Revenues				
	 2021 Actual	 2022 Actual	 2023 Unaudited	 2024 Budget
Miscellaneous	\$ 56,154	\$ 1,568	\$ 733	\$ _
	\$ 56,154	\$ 1,568	\$ 733	\$ _

N	o. of Employees	•	
Budget 2023	December 2023	Budget 2024	
28	24	24	FULL TIME
0	0	1	VACANT FULL TIME
28	24	25	TOTAL FULL TIME
			=
0	0	0	PART TIME
0	0	1	VACANT PART TIME
0	0	1	TOTAL PART TIME
			_
28	24	26	TOTAL DIVISION



## DEPARTMENT OF LAW

## Chief Legal Counsel/ Director Mark D. Griffin

**Mission Statement:** To promote and protect the interests of the City of Cleveland and its residents by providing sound legal advice to the City, its agencies, officials, and employees; by defending the City's legal rights and interests in all legal proceedings; and by fairly and aggressively prosecuting all who undermine the quality of life in Cleveland by violating the City's laws.

Summary: The Civil Division handles all legal matters involving the City including providing legal advice and counsel to the various departments, boards and commissions, city council and the municipal court on all areas of the law including labor and employment, real estate, health, environment, utilities, aviation, economic development, and all aspects of municipal law; drafting and review of all legislation, contracts, and other legal instruments; representing the City in court actions filed on behalf of or against the City; managing and coordinating the City's response to public records; and enforcing the City's building, housing, health, fire and tax codes through prosecution of violations in the appropriate forum. The Criminal Division represents the City of Cleveland in misdemeanor criminal proceedings before the Municipal Court, processes felony charges on behalf of the State of Ohio, and works collaboratively with safety forces and witness/victim advocates to conduct criminal investigations and prosecute offenders of domestic violence and stalking crimes. It also conducts citizen complaint intake interviews.

**Key Programs:** Domestic Violence, Expungement Clinic, Public Records, Ethics Officer, Code Enforcement

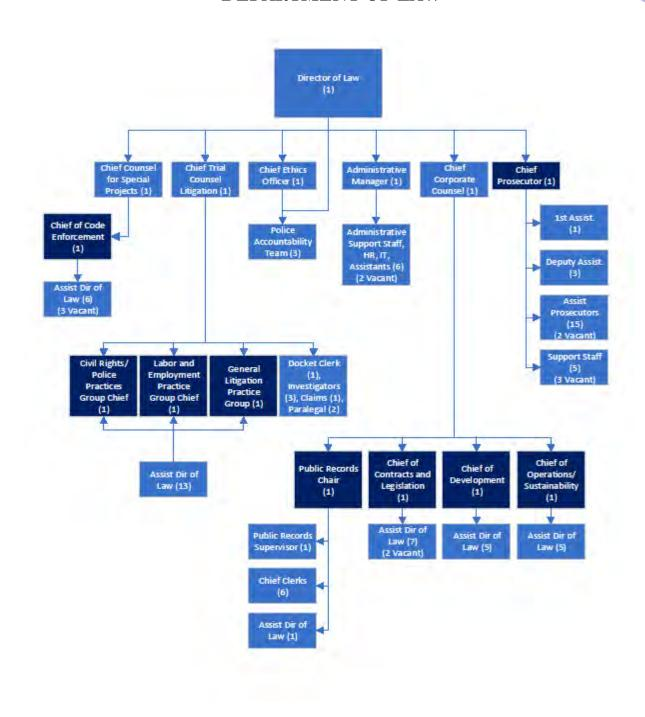
	Output Metric	Historic Data		
		2021	2022	2023*
1	# Contracts/Legislation Drafted and/or Reviewed	2,398	2,066	1,575
2	# Public Records Processed Through GOVQA	32,602	31,283	25,882
3	Criminal Prosecution matters (Non-Traffic Misdemeanor cases; Felony Reviews; Traffic)	48,857	41,051	37,422
4	#Liquor Permit Hearings/Requests Processed	190	139	130
5	Code Enforcement-Building and Housing Prosecutions	1,570	1,264	943
6	Civil Litigation matters (Lawsuits; Subpoenas; Claims; Labor and Employment)	1,341	1,193	1,243**

<sup>\*</sup>As of 9/30/23

<sup>\*\*</sup>As of 12/31/23

# 139

# DEPARTMENT OF LAW





# DEPARTMENT OF LAW

		2021 Actual		2022 Actual		2023 Unaudited		2024 Budget
Salaries and Wages								
Full Time Permanent	\$	4,721,996	\$	5,854,511	\$	6,709,103	\$	7,915,357
Part-Time Permanent		2,175		859		_		40,000
Longevity		26,125		23,875		20,575		21,925
Vacation Conversion		124,569		_		88,313		_
Separation Payments		71,072		391,392		198,388		80,000
Bonus Incentive		_		74,000		_		_
	\$	4,945,938	\$	6,344,637	\$	7,016,379	\$	8,057,282
Benefits								
Hospitalization	\$	759,839	\$	862,962	\$	873,251	\$	1,170,066
Prescription		161,302		160,844		192,674		240,946
Dental		36,968		37,167		36,661		42,329
Vision Care		6,902		6,569		6,830		8,592
Public Employees Retire System		714,283		834,918		957,447		1,116,828
Fica-Medicare		68,401		87,695		99,041		116,827
Workers' Compensation		44,681		71,236		65,920		74,441
Life Insurance		3,104		3,234		2,896		4,585
Unemployment Compensation		_		16,764		9,421		_
	\$	1,795,481	\$	2,081,388	\$	2,244,141	\$	2,774,614
Other Training & Professional Dues								
Travel	\$	1,805	\$	21,726	\$	21,156	\$	15,000
Tuition & Registration Fees		24,206		11,234		28,098		35,000
Professional Dues & Subscript		71,462		66,274		74,080		120,000
	\$	97,473	\$	99,235	\$	123,334	\$	170,000
Contractual Services								
Professional Services	\$	2,899,050	\$	3,213,137	\$	3,788,080	\$	3,000,000
Court Reporter		47,392		97,423		64,969		85,000
Parking In City Facilities		1,546		1,517		1,628		2,500
Insurance And Official Bonds		250		100		_		250
Other Contractual		18,077		8,504		2,013		100,000
Local Match-Grant Programs				92,214				64,219
	\$	2,966,314	\$	3,412,895	\$	3,856,691	\$	3,251,969
Materials & Supplies	¢	206	۰	F00	÷	F02	۲	2,000
Office Supplies	\$	296	\$	589	\$	503	\$	3,000
Postage		596		782		258		1,500
Computer Supplies		1,186		_		_		_
Computer Hardware		_		_		_		6,000
Computer Software		199		_		475		_
Office Furniture & Equipment		_		_		856		_

# 141

# DEPARTMENT OF LAW

# **Expenditures (Continued)**

	 2021 Actual	 2022 Actual	 2023 Unaudited	 2024 Budget
Just In Time Office Supplies	2,095	3,809	5,470	5,000
	\$ 4,372	\$ 5,180	\$ 7,562	\$ 15,500
Maintenance				
Computer Software Maintenance	\$ 82,456	\$ 92,582	\$ 96,732	\$ 107,000
	\$ 82,456	\$ 92,582	\$ 96,732	\$ 107,000
Claims, Refunds, Maintenance				
Court Costs	\$ 9,669	\$ 12,665	\$ 25,073	\$ 20,000
Judgments, Damages, & Claims	5,886,101	7,509,601	9,136,776	5,500,000
	\$ 5,895,770	\$ 7,522,266	\$ 9,161,850	\$ 5,520,000
Interdepart Service Charges				
Charges From Telephone Exch	\$ 28,204	\$ 26,341	\$ 21,377	\$ 35,102
Charges From Print & Repro	37,535	54,534	45,818	54,579
Charges From Central Storeroom	2,540	4,788	16,039	17,776
Charges From M.V.M.	1,461	1,108	2,963	2,710
	\$ 69,740	\$ 86,771	\$ 86,197	\$ 110,167
	\$ 15,857,543	\$ 19,644,954	\$ 22,592,886	\$ 20,006,532
Revenues				
	 2021 Actual	2022 Actual	 2023 Unaudited	 2024 Budget
Charges For Services	\$ _	\$ _	\$ 26,120	\$ _
Fines, Forfeitures & Settlements	108,413	9,941	175,735	6,000
Miscellaneous	289,077	10,646	(151)	1,100
	\$ 397,490	\$ 20,587	\$ 201,704	\$ 7,100



# DEPARTMENT OF LAW

Budget 2023	lo. of Employees December 2023	Budget 2024	_
85	84	84	FULLTIME
0	0	6	VACANT FULL TIME
85	84	90	TOTAL FULL TIME
			=
0	0	0	PART TIME
0	0	1	VACANT PART TIME
0	0	1	TOTAL PART TIME
		-	_
85	84	91	TOTAL DIVISION



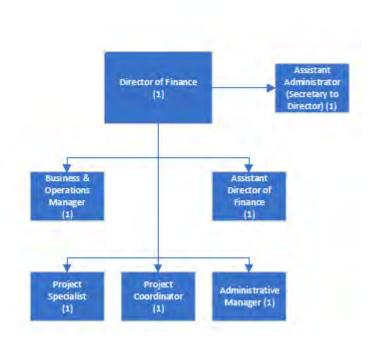
### FINANCE ADMINISTRATION

#### Chief Financial Officer and Director Ahmed A. Abonamah

**Mission Statement:** To responsibly steward the financial operations of the City in support of the reliable, efficient, and effective delivery of City services and meet the evolving needs of all members of our community by providing transparent, efficient, and innovative financial services consistent with generally accepted accounting principles and applicable laws.

**Summary:** The Division supports the operation of the City by overseeing the City's fiscal operations in accordance with the Government Accounting Standards Board (GASB) and Generally Accepted Accounting Principles (GAAP); and by providing strategic leadership, supervision, and support of the Finance Department's twelve Divisions. The Division coordinates the Finance Department's policy agenda, including legislation such as the City's annual operating and capital appropriations legislation; records management; and major projects. The Division also manages the travel bookings and payments for all City employees.

**Key Programs:** Strategic leadership and operational oversight of the Department of Finance; records management; citywide travel





# FINANCE ADMINISTRATION

Salaries and Wages         Full Time Permanent         \$ \$78,457         \$ 621,812         \$ \$90,440         \$ 939,840           Seasonal         23,281         3,627         ————————————————————————————————————			2021 Actual		2022 Actual		2023 Unaudited		2024 Budget
Seasonal         23,281         3,627         ————————————————————————————————————	Salaries and Wages								
Part-Time Permanent         133,935         7,618         ————————————————————————————————————	Full Time Permanent	\$	578,457	\$	621,812	\$	590,440	\$	939,840
Longevity         3,225         3,225         2,450         2,470           Vacation Conversion         4,082         —         3,397         —           Separation Payments         1,112         3,6570         1,821         —           Bonus Incentive         —         1,000         —         —           Bonus Incentive         5,744,002         5,682,852         5,981,002         5,942,015           Bonus Incentive         5,744,002         5,882,852         5,942,015         5,942,015           Bonus Incentive         5,744,002         5,883         5,1242         5,006,000         6,006         2,042,000         6,006         2,042,000         6,006         6,006         2,006         2,006         2,007,000         6,006         2,007,000         6,006         2,007,000         6,006         1,007,000	Seasonal		23,281		3,627		_		_
Vacation Conversion         4,082         ————————————————————————————————————	Part-Time Permanent		133,935		7,618		_		_
Separation Payments         1,112         36,570         1,000         1,000         - —         —	Longevity		3,225		3,225		2,450		2,175
Bonus Incentive         ————————————————————————————————————	Vacation Conversion		4,082		_		3,397		_
Benefits         Femoral (Companies)         Section (Companies) <th< td=""><td>Separation Payments</td><td></td><td>1,112</td><td></td><td>36,570</td><td></td><td>1,821</td><td></td><td>_</td></th<>	Separation Payments		1,112		36,570		1,821		_
Benefits           Prescription         \$ 57,036         \$ 80,303         \$ 51,242         \$ 106,686           Prescription         11,813         9,616         10,855         24,726           Dental         2,346         2,759         3,806         46,726           Whision Care         621         5,808         68,486           Public Employees Retire System         108,416         87,022         9,946         132,183           Fica-Medicare         10,519         9,550         9,998         13,686           Workers' Compensation         6,944         8,076         5,387         6,083           Life Insurance         322         281         287         4,388           Quality Allowarce         5,198,30         1,76,566         5,288,00           Life Insurance         3,289         9,984         3,287         5,287,00           Life Insurance         3,289         3,281         2,887,00         3,281         2,287,00           Life Insurance         3,289         3,984         3,175,66         3,287,00         3,287,00         3,287,00         3,287,00         3,287,00         3,287,00         3,287,00         3,287,00         3,287,00         3,287,00         3,287,	Bonus Incentive		_		10,000		_		_
Hospitalization         \$ 57,036         \$ 80,303         \$ 51,242         \$ 106,680           Prescription         11,813         9,616         10,850         22,429           Dental         2,346         2,759         3,017         4,717           Vision Care         621         520         588         864           Public Employees Retire System         108,416         8,708         9,4668         132,188           Fica-Medicare         10,519         9,550         9,998         13,658           Workers' Compensation         6,964         8,076         5,984         6,083           Life Insurance         322         281         287         287,082           Clothing Allowance         329         8,176,566         5,287,002           Clothing Allowance         329         8,176,566         5,287,002           Travel         5,964         9,804         \$,176,566         5,287,002           Clothing Allowance         8,37         9,849         \$,17,396         \$,217,002           Travel         3,38         9,89         \$,17,396         \$,217,002           Travel         3,37         5,75         7,20         \$,260           Williage (Priv Auto) Tring Prp		\$	744,092	\$	682,852	\$	598,108	\$	942,015
Prescription         11,813         9,616         10,809         22,426           Dental         2,346         2,759         3,017         4,717           Vision Care         621         520         588         864           Public Employees Retire System         108,416         87,082         94,668         132,183           Fica Medicare         10,519         9,550         9,998         13,658           Workers' Compensation         6,964         8,076         5,387         6,083           Life Insurance         322         281         287         438           Cloting Allowance         9         19,803         176,566         \$ 287,052           Cloting Allowance         9         9         176,566         \$ 287,052           Cloting Allowance         9         9         176,566         \$ 287,052           Cloting Allowance         9         9,849         176,566         \$ 287,052           Tain (s)         9         9,849         17,396         \$ 17,000           Tain (s)         9         9,849         17,396         \$ 17,000           Taining         3         7         7         2         2,000           Professional Due									
Dental         2,346         2,759         3,017         4,717           Vision Care         621         520         588         864           Public Employees Retire System         108,416         87,082         94,668         132,183           Fica-Medicare         10,519         9,550         9,998         13,658           Workers' Compensation         6,964         8,076         5,337         6,083           Life Insurance         322         281         287         438           Clothing Allowance         9,804         19,818         287         287,052           Clothing Allowance         9,804         19,818         287,052         287,052           Tavel         \$         9,849         17,396         287,050           Tavel         \$         9,849         17,396         17,000           Taining         383         725         72         2,000           Professional Dues & Subscript         12,000         7,200         261         6,700           Professional Dues & Subscript         12,000         7,200         261         6,700           Advertising And Public Notice         \$         25,000         9,95,000         12,002         1,000		\$	57,036	\$	80,303	\$		\$	106,680
Vision Care         621         520         588         864           Public Employees Retire System         108,416         87,082         94,668         132,183           Fica-Medicare         10,519         9,550         9,998         13,656           Workers' Compensation         6,964         8,076         5,387         6,083           Life Insurance         322         281         287         438           Clothing Allowance         9,984         198,187         176,566         287,052           Clothing Allowance         9,984         176,566         287,052           Cher Training & Professional Dues         8,72         9,849         17,396         17,000           Traivel         9,72         9,849         17,396         17,000           Titition & Registration Fees         837         7,25         7         2,600           Mileage (Priv Auto) Trng Prps         477         -         -         2,000           Professional Dues & Subscript         12,080         7,200         261         6,000           Contractual Services         9,250         95,000         120,924         150,000           Parking In City Facilities         6         6,70         1,405 <td< td=""><td>Prescription</td><td></td><td>11,813</td><td></td><td>9,616</td><td></td><td>10,850</td><td></td><td>22,429</td></td<>	Prescription		11,813		9,616		10,850		22,429
Public Employees Retire System         108,416         87,082         94,668         132,185           Fica-Medicare         10,519         9,550         9,998         13,658           Workers' Compensation         6,964         8,076         5,387         6,083           Life Insurance         322         281         287         438           Clothing Allowance         9         198,037         \$ 198,187         \$ 176,566         \$ 287,052           Cher Training & Professional Dues         837         \$ 19,849         \$ 17,396         \$ 17,000           Titation & Registration Fees         837         725         72         2,600           Titation & Registration Fees         837         725         72         2,600           Mileage (Priv Autor) Trng Prps         477         9         6         6,702           Mileage (Priv Autor) Trng Prps         477         9         12,000         6,000           Professional Dues & Subscript         12,000         7,000         26         6,000           Professional Services         \$ 25,000         9,500         12,002         9           Active Life Supplies         \$ 25,000         9,500         1,205         3,000           Active Life Supplie	Dental		2,346		2,759		3,017		4,717
Fica-Medicare         10,519         9,550         9,998         13,658           Workers' Compensation         6,964         8,076         5,387         6,083           Life Insurance         322         281         287         438           Clothing Allowance         -         -         530         -           Total         \$ 198,037         \$ 198,187         \$ 176,566         \$ 287,052           Chefer Training & Professional Dues           Travel         \$ 9,849         \$ 17,396         \$ 17,000           Tawle         \$ 337         725         72         2,600           Training         338         -	Vision Care		621		520		588		864
Workers' Compensation         6,964         8,076         5,387         6,084           Life Insurance         322         281         287         438           Clothing Allowance         -         -         530         -           Total Professional Dues         -         9,849         176,566         287,052           Travel         \$         9,849         17,396         2,000           Totalining         338         -         -         -         -           Mileage (Priv Auto) Trng Prps         477         -	Public Employees Retire System		108,416		87,082		94,668		132,183
Life Insurance         322         281         287         438           Clothing Allowance         9         -         530         -           \$ 198,037         198,187         \$ 176,566         287,052           Chiter Training & Professional Dues           Travel         \$ 9         9,849         \$ 17,396         \$ 17,000           Tuition & Registration Fees         837         725         72         2,600           Training         398         - <td>Fica-Medicare</td> <td></td> <td>10,519</td> <td></td> <td>9,550</td> <td></td> <td>9,998</td> <td></td> <td>13,658</td>	Fica-Medicare		10,519		9,550		9,998		13,658
Clothing Allowance         —         5         198,037         \$ 198,187         \$ 176,566         287,052           Cother Training & Professional Dues           Travel         \$ —         9,849         \$ 17,396         \$ 17,000           Taultion & Registration Fees         837         725         72         2,600           Training         398         —         —         —         200           Mileage (Priv Auto) Trng Prps         477         —         —         200           Professional Dues & Subscript         12,080         7,200         261         6,700           Professional Services         \$ 13,792         17,774         \$ 17,729         26,500           Advertising And Public Notice         —         —         —         —         2,000           Parking In City Facilities         660         670         1,405         3,000           Other Contractual         422,000         479,500         122,238         155,000           Materials & Supplies         \$ 47,600         575,170         122,328         155,000           Office Supplies         \$ 9,000         \$ 12,000         \$ 15,000         \$ 15,000         \$ 15,000         \$ 15,000         \$ 15,000         \$ 15,0	Workers' Compensation		6,964		8,076		5,387		6,083
Other Training & Professional Dues         \$ 198,037         \$ 198,187         \$ 176,566         \$ 287,052           Travel         \$ — \$ 9,849         \$ 17,396         \$ 17,000           Tuition & Registration Fees         837         725         72         2,600           Training         398         — — — — — — — — — 200         261         6,700           Mileage (Priv Auto) Trng Prps         477         — — — — — — — 200         261         6,700           Professional Dues & Subscript         12,080         7,200         261         6,700           Professional Services         \$ 25,000         \$ 95,000         \$ 17,729         \$ 150,000           Advertising And Public Notice         — — — — — — — — — — — — — — 2,000         201         200           Parking In City Facilities         660         670         1,405         3,000           Other Contractual         422,000         479,500         — — — — — — — — — — — — — — — — — — —	Life Insurance		322		281		287		438
Other Training & Professional Dues           Travel         \$ 9,849         \$ 17,396         \$ 17,000           Tuition & Registration Fees         837         725         72         2,600           Training         398         —         —         —         —           Mileage (Priv Auto) Trng Prps         477         —         —         —         200           Professional Dues & Subscript         12,080         7,200         261         6,700           Professional Services         \$ 13,792         \$ 17,774         \$ 17,729         \$ 26,500           Professional Services         \$ 25,000         \$ 95,000         \$ 120,924         \$ 150,000           Advertising And Public Notice         —         —         —         —         —         2,000           Parking In City Facilities         660         670         1,405         3,000         —	Clothing Allowance						530		_
Travel         \$         9,849         \$ 17,396         \$ 17,000           Tuition & Registration Fees         837         725         72         2,600           Training         398         -         -         -         -         -           Mileage (Priv Auto) Trng Prps         477         -         -         -         200           Professional Dues & Subscript         12,080         7,200         261         6,700           Professional Services         \$ 13,792         17,774         17,729         26,500           Advertising And Public Notice         -         -         -         -         2,000           Parking In City Facilities         660         670         1,405         3,000           Other Contractual         422,000         479,500         -         -         -           Materials & Supplies         \$ 447,660         5 755,170         122,328         155,000           Materials & Supplies         \$ -         \$ -         \$ 20           Postage         998         471         266         1,200           Computer Software         -         -         -         -         300           Food         -         - <t< td=""><td></td><td>\$</td><td>198,037</td><td>\$</td><td>198,187</td><td>\$</td><td>176,566</td><td>\$</td><td>287,052</td></t<>		\$	198,037	\$	198,187	\$	176,566	\$	287,052
Tuition & Registration Fees         837         725         72         2,600           Training         398         —         —         —           Mileage (Priv Auto) Trng Prps         477         —         —         200           Professional Dues & Subscript         12,080         7,200         261         6,700           \$ 13,792         \$ 17,774         \$ 17,729         \$ 26,500           Professional Services         \$ 25,000         \$ 95,000         \$ 120,924         \$ 150,000           Advertising And Public Notice         —         —         —         2,000           Parking In City Facilities         660         670         1,405         3,000           Other Contractual         422,000         479,500         —         —         —           Materials & Supplies         \$ 447,660         \$ 755,170         \$ 122,328         \$ 155,000           Materials & Supplies         \$ 9,00         \$ 755,170         \$ 200         —           Postage         998         471         266         1,200           Computer Software         —         —         —         —         —         —         —         —         —         —         —         —	_								
Training         398         —         —         —         —         —         —         —         —         —         200         —         200         —         —         200         —         200         —         200         —         —         200         —         —         200         —         —         —         200         —         —         —         —         200         —         —         —         —         200         —         —         200         —         —         200         —         —         200         —         —         200         —         —         200         —         200         —         —         200         —         200         —         —         200         —		\$	_	\$		\$		\$	
Mileage (Priv Auto) Trng Prps         477         —         —         200           Professional Dues & Subscript         12,080         7,200         261         6,700           \$ 13,792         17,774         17,729         26,500           Contractual Services         \$ 25,000         95,000         120,924         150,000           Advertising And Public Notice         —         —         —         2,000           Parking In City Facilities         660         670         1,405         3,000           Other Contractual         422,000         479,500         —         —         —           Materials & Supplies         447,660         575,170         122,328         155,000           Postage         998         471         266         1,200           Computer Software         —         —         —         —         300           Food         —         —         —         —         300					725		72		2,600
Professional Dues & Subscript         12,080         7,200         261         6,700           \$ 13,792         \$ 17,774         \$ 17,729         \$ 26,500           Contractual Services         \$ 25,000         \$ 95,000         \$ 120,924         \$ 150,000           Porfessional Services         \$ 25,000         \$ 95,000         \$ 120,924         \$ 150,000           Advertising And Public Notice         — —         — —         — —         2,000           Parking In City Facilities         660         670         1,405         3,000           Other Contractual         422,000         479,500         — —         — —           Materials & Supplies         \$ 447,660         \$ 575,170         \$ 122,328         \$ 155,000           Postage         998         471         266         1,200           Computer Software         — —         — —         — —         300           Food         — —         — —         — —         300	_				_		_		_
Contractual Services         \$ 13,792         \$ 17,774         \$ 17,729         \$ 26,500           Professional Services         \$ 25,000         \$ 95,000         \$ 120,924         \$ 150,000           Advertising And Public Notice         —         —         —         —         2,000           Parking In City Facilities         660         670         1,405         3,000           Other Contractual         422,000         479,500         —         —         —           Waterials & Supplies         \$ 447,660         \$ 575,170         \$ 122,328         \$ 155,000           Postage         998         471         266         1,200           Computer Software         —         —         —         —         300           Food         —         —         —         —         300			477		_		_		200
Contractual Services           Professional Services         \$ 25,000         \$ 95,000         \$ 120,924         \$ 150,000           Advertising And Public Notice         ————————————————————————————————————	Professional Dues & Subscript						-		
Professional Services         \$ 25,000         \$ 95,000         \$ 120,924         \$ 150,000           Advertising And Public Notice         —         —         —         —         2,000           Parking In City Facilities         660         670         1,405         3,000           Other Contractual         422,000         479,500         —         —           Materials & Supplies         *         575,170         \$ 122,328         \$ 155,000           Postage         \$         —         \$ —         \$ 200           Postage         998         471         266         1,200           Computer Software         —         —         —         —         300           Food         —         —         —         —         200		\$	13,792	\$	17,774	\$	17,729	\$	26,500
Advertising And Public Notice         —         —         —         2,000           Parking In City Facilities         660         670         1,405         3,000           Other Contractual         422,000         479,500         —         —         —           \$ 447,660         \$ 575,170         \$ 122,328         \$ 155,000           Materials & Supplies         \$         —         \$         —         \$         200           Postage         \$         998         471         266         1,200           Computer Software         —         —         —         —         300           Food         —         —         —         —         200		ė.	25.000	۲	05 000	<b>,</b>	120.024	۲	150,000
Parking In City Facilities         660         670         1,405         3,000           Other Contractual         422,000         479,500         —         —         —           \$ 447,660         \$ 575,170         \$ 122,328         \$ 155,000           Materials & Supplies         \$ —         \$ —         \$ —         \$ —         \$ 200           Postage         998         471         266         1,200           Computer Software         —         —         —         —         300           Food         —         —         —         —         200		Ş	25,000	Ş	95,000	Ş	120,924	Ş	
Other Contractual         422,000         479,500         —         —         —           KMaterials & Supplies         \$         447,660         \$         575,170         \$         122,328         \$         155,000           Postage         \$         —         \$         —         \$         200           Postage         998         471         266         1,200           Computer Software         —         —         —         —         300           Food         —         —         —         —         200			_		- 670		1 405		
Materials & Supplies         \$ 447,660         \$ 575,170         \$ 122,328         \$ 155,000           Office Supplies         \$ -         \$ -         \$ -         \$ 200           Postage         998         471         266         1,200           Computer Software         -         -         -         -         300           Food         -         -         -         -         200	- '						1,405		3,000
Materials & Supplies         Office Supplies       \$ \$ \$ \$ 200         Postage       998       471       266       1,200         Computer Software       200       300         Food	Other Contractual			_		_	422.220	_	455.000
Office Supplies         \$         -         \$         -         \$         200           Postage         998         471         266         1,200           Computer Software         -         -         -         -         -         300           Food         -         -         -         -         -         200	Materials & Sunnlies	<b>\$</b>	447,660	>	5/5,1/0	>	122,328	>	155,000
Postage         998         471         266         1,200           Computer Software         —         —         —         —         300           Food         —         —         —         —         200		\$	_	\$	_	\$	_	\$	200
Computer Software         —         —         —         300           Food         —         —         —         200		•	998	•	471		266	•	
Food — — 200	_		_		_				
	•		_		_		_		
Other Supplies — — — 250	Other Supplies		_		_		_		250

# FINANCE ADMINISTRATION

## **Expenditures (Continued)**

	 2021 Actual	 2022 Actual	ι	2023 Jnaudited	 2024 Budget
Just In Time Office Supplies	1,106	647		1,386	2,000
	\$ 2,104	\$ 1,118	\$	1,652	\$ 4,150
Interdepart Service Charges					
Charges From Telephone Exch	\$ 14,335	\$ 11,735	\$	11,539	\$ 18,948
Charges From Print & Repro	9,093	10,743		11,793	14,084
Charges From Central Storeroom	195	55		197	218
Charges From M.V.M.	208	4,348		264	241
	\$ 23,831	\$ 26,882	\$	23,793	\$ 33,491
	\$ 1,429,516	\$ 1,501,984	\$	940,176	\$ 1,448,208
Revenues					
	2021 Actual	2022 Actual	ι	2023 Jnaudited	2024 Budget

	 Actual		Actual		Olladdited		Duaget	
Miscellaneous	\$ 35,534	\$	2,513	\$	_	\$	_	
	\$ 35,534	\$	2,513	\$	_	\$	_	

N Budget 2023	o. of Employees December 2023	Budget 2024	_
13	7	7	FULL TIME
0	0	1	VACANT FULL TIME
13	7	8	TOTAL FULL TIME
13		8	= _ TOTAL DIVISION
		0	- IOIAL DIVISION



### DIVISION OF ACCOUNTS

### Commissioner Lonya Moss Walker

**Mission Statement:** To accurately and efficiently record financial transactions and to provide centralized accounting services to the City's Departments.

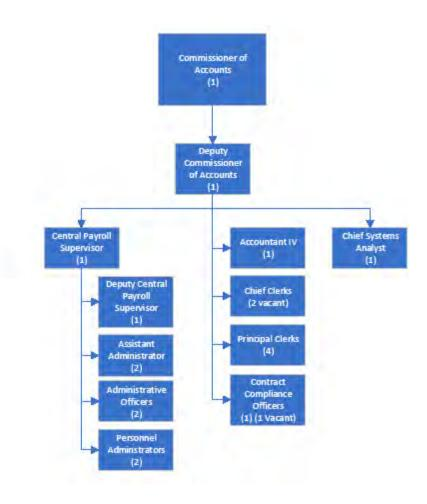
**Summary:** The Division is responsible for maintaining the City's financial accounting records and facilitating the timely payment of the City's liabilities. The Division also serves as the collection point for all payroll data and monitors the processing of the City's payrolls and related reports. The Division records cash receipts, performs reviews of cash disbursements, processes encumbrances, and maintains the City's document storage.

Key Programs: Accounts Payable, General Accounting, Payroll, Record Management

	O 4 4 M 4 :	Historic Data								
	Output Metric	2021	2022	2023						
1	Accounts Payable checks processed	5,000-10,000	10,000-15,000+	20,000+						
2	Accounts Payable processing time for payments	7 days	5 to 7 days	7 to 10 days						
3	Central Payroll checks processed bi- weekly	500	247	paperless						
4	Central Payroll W2(s) processed yearly	17 boxes	17 boxes	17 boxes						
5	Central Payroll processing time for separation vouchers	12-16 weeks	8-12 weeks	12 weeks						

# 147

# DIVISION OF ACCOUNTS





# DIVISION OF ACCOUNTS

		2021 Actual		2022 Actual		2023 Unaudited		2024 Budget
Salaries and Wages								
Full Time Permanent	\$	974,562	\$	973,173	\$	1,014,010	\$	1,222,596
Part-Time Permanent		31,490		29,510		19,933		_
Longevity		8,300		8,425		8,150		9,275
Vacation Conversion		14,417		_		11,415		_
Separation Payments		_		_		5,002		10,000
Bonus Incentive		_		13,000		4,000		_
Overtime		_		537		480		_
	\$	1,028,768	\$	1,024,645	\$	1,062,990	\$	1,241,871
Benefits								
Hospitalization	\$	131,036	\$	173,007	\$	178,387	\$	257,055
Prescription		27,233		30,199		33,181		48,010
Dental		6,275		7,024		7,343		9,495
Vision Care		1,341		1,358		1,469		1,912
Public Employees Retire System		146,440		141,994		145,401		173,614
Fica-Medicare		14,397		14,266		14,819		17,592
Workers' Compensation		9,008		11,483		9,827		11,097
Life Insurance		677		710		610		993
Unemployment Compensation		_		_		292		_
	\$	336,407	\$	380,042	\$	391,329	\$	519,768
Other Training & Professional Dues								
Travel	\$	_	\$	_	\$	_	\$	3,000
Tuition & Registration Fees		112		_		_		2,000
Professional Dues & Subscript		1,348		1,275		1,044		2,250
	\$	1,460	\$	1,275	\$	1,044	\$	7,250
Contractual Services	<u>,</u>		Ċ.	202.000	<b>,</b>	105 510	Ļ	350,000
Professional Services	\$	_	\$	392,000	\$	185,518	\$	350,000
Freight Expense		_		_		24		_
Insurance And Official Bonds		327		_		_		_
Other Contractual		722,118	_	390,660	_	550,000	_	550,000
Materials & Supplies	\$	722,445	\$	782,660	\$	735,542	\$	900,000
Office Supplies	\$	1,756	\$	1,038	\$	1,778	\$	2,000
Postage	¥	725	*	777	*	922	*	1,000
Computer Software		76		_		_		500
Just In Time Office Supplies		2,438		2,582		2,499		2,000
sast in time office supplies	\$	4,995	\$	4,397	\$	5,200	\$	5,500
Maintenance				•		•		
Maintenance Office Equipment	\$		\$		\$		\$	1,400
	\$	_	\$	_	\$	_	\$	1,400

# DIVISION OF ACCOUNTS

# **Expenditures (Continued)**

	 2021 Actual	 2022 Actual	 2023 Unaudited	 2024 Budget
Interdepart Service Charges				
Charges From Telephone Exch	\$ 3,962	\$ 4,371	\$ 5,250	\$ 8,620
Charges From Print & Repro	6,660	9,109	6,180	7,361
Charges From Central Storeroom	12,019	10,580	20,944	23,211
	\$ 22,642	\$ 24,060	\$ 32,373	\$ 39,192
	\$ 2,116,716	\$ 2,217,080	\$ 2,228,478	\$ 2,714,981
Revenues				
	 2021 Actual	 2022 Actual	 2023 Unaudited	 2024 Budget
Miscellaneous	\$ 53,609	\$ _	\$ _	\$ _
	\$ 53,609	\$ _	\$ _	\$ _

N	o. of Employees	•	
Budget 2023	December 2023	Budget 2024	_
20	16	16	FULL TIME
0	0	2	VACANT FULL TIME
20	16	18	TOTAL FULL TIME
			=
1	0	0	PART TIME
0	0	0	VACANT PART TIME
1	0	0	TOTAL PART TIME
		·	_
21	16	18	TOTAL DIVISION



### Commissioner Dedrick Stephens

**Mission Statement:** To provide value-added regulatory, financial, and administrative shared services that enhance the quality of life in the City of Cleveland by effectively regulating various professions and industries, efficiently billing for services, and fairly collecting revenues with the highest degree of integrity and ethics.

Summary: The Division administers and collects various excise and gross receipt taxes to fund City operations; regulates and enforces licensing and permitting laws to protect the public; and manages a city-wide billing and collection service in order to recoup monies expended on various services. The Bureau of Weights and Measures assures the accuracy of commercial weighing and measuring devices in the City through the uniform enforcement of local, State, and national laws. The Division's assessment activities support special improvement districts and recoup funds expended on public improvements. The Division also provides accounting, billing, and permit processing services for other City departments.

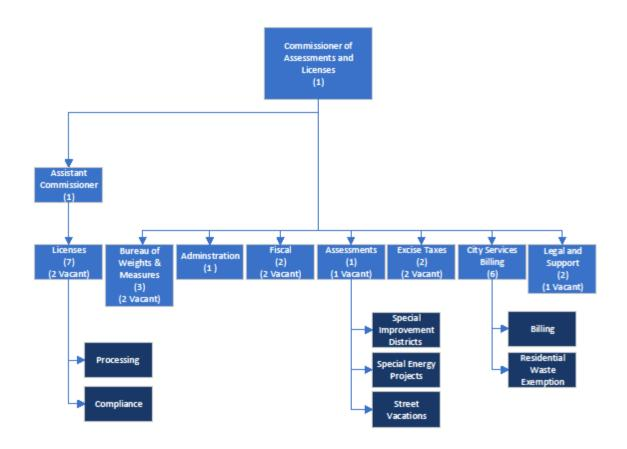
**Key Programs:** Assessments, Licenses and Permits, Excise Tax Administration, City Services Billing & Collections, Bureau of Weights & Measures

	Onton Matri	Historic Data							
	Output Metric	2021	2022	2023*					
1	Increase revenue by \$1 million from divisional activities to support municipal & community operations	\$44.3 M	\$54.8 M	\$55.8 M					
2	Entertainment Venues applications issued	176	43	210					
3	Total # of Weights & Measures inspections conducted	6,411	7,041	7,450					

<sup>\*</sup>As of 9/30/23

# 151

# DIVISION OF ASSESSMENTS AND LICENSES





•		2021 Actual		2022 Actual		2023 Unaudited		2024 Budget
Salaries and Wages								
Full Time Permanent	\$	2,179,611	\$	2,024,459	\$	1,862,125	\$	2,291,254
Injury Pay		_		_		1,200		_
Longevity		7,550		8,500		8,225		9,100
Vacation Conversion		4,633		_		15,606		_
Separation Payments		9,084		23,573		6,515		13,500
Bonus Incentive		_		16,000		12,000		_
Overtime		81,749		134,388		68,655		90,000
	\$	2,282,627	\$	2,206,920	\$	1,974,327	\$	2,403,854
Benefits								
Hospitalization	\$	453,831	\$	473,583	\$	638,377	\$	566,569
Prescription		91,487		91,855		77,705		111,042
Dental		22,058		19,167		15,722		20,162
Vision Care		3,430		2,874		2,360		3,304
Public Employees Retire System		322,065		306,746		272,613		336,635
Fica-Medicare		31,765		30,616		27,469		33,931
Workers' Compensation		20,046		25,198		17,758		22,526
Life Insurance		1,798		1,691		1,245		2,084
Unemployment Compensation				8,479		4,639		
	\$	946,481	\$	960,209	\$	1,057,888	\$	1,096,253
Other Training & Professional Dues Travel	\$	1,790	\$	2,102	\$	7,217	\$	5,800
Tuition & Registration Fees		2,631		340		1,895		6,000
Training		_		_		_		5,480
Professional Dues & Subscript		5,550		1,850		395		3,500
	\$	9,971	\$	4,292	\$	9,507	\$	20,780
Utilities								
Electricity - Other	\$	5,400	\$	4,200	\$	9,000	\$	4,500
	\$	5,400	\$	4,200	\$	9,000	\$	4,500
Contractual Services	Ė	102.204	۲	500.762	۲	00.105	÷	447,000
Professional Services	\$	193,294	\$	500,762	\$	88,185	\$	447,000
Court Reporter		57		_		100		2,000
Mileage (Private Auto)		_		9		188		500
Expense Account Reimbursement		_		24		_		250
Advertising And Public Notice		19,603		9,216		8,027		51,200
Insurance And Official Bonds		250		_		_		250
Property Rental		251,433		172,137		172,137		92,325
Other Contractual		_		4,940		1,976		_
Credit Card Processing Fees		156,477		243,364		221,947		225,000



# **Expenditures (Continued)**

	 2021 Actual	2022 Actual		2023 Unaudited		 2024 Budget
	\$ 621,115	\$	930,452	\$	492,460	\$ 818,525
Materials & Supplies						
Postage	\$ 1,844	\$	1,210	\$	541	\$ 600
Computer Supplies	1,395		_		_	2,295
Computer Hardware	_		_		_	750
Computer Software	_		_		_	3,000
Small Equipment	3,574		1,197		_	8,609
Other Supplies	646		2,258		495	4,000
Safety Equipment	5,989		7,257		_	6,605
Just In Time Office Supplies	4,315		6,068		4,787	11,000
	\$ 17,762	\$	17,989	\$	5,822	\$ 36,859
Maintenance						
Maintenance Contracts	\$ _	\$	_	\$	_	\$ 5,000
Computer Software Maintenance	 _		301,500		443,718	 447,168
	\$ _	\$	301,500	\$	443,718	\$ 452,168
Interdepart Service Charges						
Charges From Telephone Exch	\$ 51,882	\$	6,888	\$	7,298	\$ 11,984
Charges From Print & Repro	53,838		67,279		41,233	49,118
Charges From Central Storeroom	38,638		43,162		39,280	43,532
Charges From M.V.M.	 26,652		33,186		22,866	 20,912
	\$ 171,010	\$	150,515	\$	110,677	\$ 125,546
	\$ 4,054,366	\$	4,576,076	\$	4,103,400	\$ 4,958,485
Revenues						
	 2021 Actual		2022 Actual	_	2023 Unaudited	 2024 Budget
Charges For Services	\$ 134,237	\$	109,810	\$	128,558	\$ 162,625
Fines, Forfeitures & Settlements	_		475		_	_
Licenses & Permits	267,068		266,794		258,989	238,870
Miscellaneous	139,872		31,439		10,668	12,000
Other Tax	28,725,928		40,035,760		45,766,694	48,916,714
	\$ 29,267,105	\$	40,444,278	\$	46,164,909	\$ 49,330,209



Budget 2023	No. of Employees December 2023	Budget 2024	_
48	30	30	<b>FULL TIME</b>
0	0	8	VACANT FULL TIME
48	30	38	TOTAL FULL TIME
48	30	38	= - TOTAL DIVISION -

### DIVISION OF TREASURY

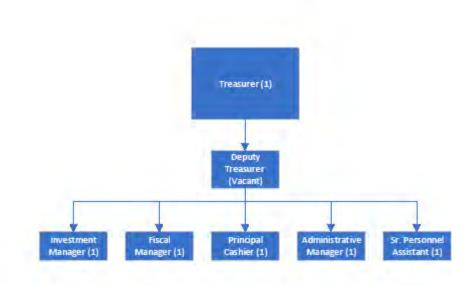
#### Treasurer Natalie Banks

**Mission Statement:** To collect, protect, and invest public monies in a professional manner that is consistent with the guidelines established by the Codified Ordinances of the City of Cleveland.

**Summary:** The City Treasurer is the custodian of all public money of the City. Treasury is the central office through which all banking, treasury management and related auxiliary services are provided to City departments and divisions. Treasury receives and disburses all public money of the City on warrants issued by the Commissioner of Accounts in accordance with the City Charter and Codified Ordinances. Funds are held in approved depositories protected by pledge collateral or invested in accordance with the City's Cash Management and Investment Policy. Treasury is the paymaster for all City employees and as such coordinates the distribution of payroll checks and manages employee direct deposit.

**Key Programs:** Cash Collection and Depository Services, Cash Management, Disbursements, Investments, Payroll Services

	0.4.4		Historic Data						
	Output Metric	2021	2022	2023					
1	Interest Earnings	\$284,769	\$8,389,870	\$28,773,061					
2	Number of Checks Processed/Printed	31,633	32,461	30,565					
3	Number of Bank Accounts Managed	86	86	90					





# DIVISION OF TREASURY

		2021 Actual		2022 Actual		2023 Unaudited		2024 Budget
Salaries and Wages								
Full Time Permanent	\$	480,718	\$	416,916	\$	430,828	\$	526,746
Part-Time Permanent		_		12,469		29,340		68,582
Longevity		3,600		3,725		2,900		3,075
Vacation Conversion		9,405		_		7,173		_
Separation Payments		_		13,316		39,213		_
Bonus Incentive		_		5,000		1,000		_
	\$	493,723	\$	451,426	\$	510,454	\$	598,403
Benefits								
Hospitalization	\$	72,338	\$	68,308	\$	61,903	\$	93,617
Prescription		14,928		13,150		12,945		19,519
Dental		3,802		2,936		2,797		3,666
Vision Care		578		454		450		640
Public Employees Retire System		70,301		60,881		65,334		79,997
Fica-Medicare		6,952		6,342		7,188		8,596
Workers' Compensation		4,320		5,117		4,762		7,027
Life Insurance		266		226		188		335
	\$	173,485	\$	157,413	\$	155,567	\$	213,397
Other Training & Professional Dues								
Tuition & Registration Fees	\$	235	\$	100	\$	200	\$	1,500
Mileage (Priv Auto) Trng Prps		62		_		_		500
Professional Dues & Subscript		411		572		378		1,000
	\$	708	\$	672	\$	578	\$	3,000
Contractual Services								250
Parking In City Facilities	\$	_	\$	_	\$	_	\$	350
Insurance And Official Bonds		_		11,060		2,056		15,000
Other Contractual		45,891		47,460	_	52,260		63,800
Matariala O Cumulias	\$	45,891	\$	58,520	\$	54,316	\$	79,150
Materials & Supplies Office Supplies	\$	716	\$	358	\$	345	\$	1,000
Postage	*	_	Ψ.	_	Ψ	_	4	200
Office Furniture & Equipment		393		733		6,729		7,000
Other Supplies		3,602		4,260		58		5,000
Just In Time Office Supplies		681		760		1,318		1,000
Just III Time Office Supplies	\$	5,392	\$	6,111	\$	8,451	ċ	14,200
Maintenance	Į.	3,392	Þ	0,111	ş	0,431	Þ	14,200
Maintenance Office Equipment	\$	1,495	\$	1,495	\$	1,495	\$	5,000
Maintenance Contracts		1,383		1,542		1,113		1,800
	\$	2,878	\$	3,037	\$	2,608	\$	6,800



28,958,583

# DIVISION OF TREASURY

## **Expenditures (Continued)**

	 2021 Actual	 2022 Actual	 2023 Unaudited	 2024 Budget
Interdepart Service Charges				
Charges From Telephone Exch	\$ 49,002	\$ 1,740	\$ 2,462	\$ 4,043
Charges From Print & Repro	4,194	4,606	4,913	5,853
Charges From Central Storeroom	23,098	24,492	35,940	39,831
	\$ 76,294	\$ 30,838	\$ 43,316	\$ 49,727
	\$ 798,371	\$ 708,016	\$ 775,289	\$ 964,677
Revenues				
	 2021 Actual	 2022 Actual	 2023 Unaudited	 2024 Budget
Miscellaneous	\$ 33,780	\$ _	\$ _	\$ _
Interest Earnings/Investment Income	 284,351	 8,372,396	 28,773,062	 28,958,583

#### **COMPARISON OF STAFFING LEVEL**

318,130 \$

Budget 2023	No. of Employees December 2023	Budget 2024	_
6	4	4	FULL TIME
0	0	2	VACANT FULL TIME
6	4	6	TOTAL FULL TIME
			=
1	1	1	PART TIME
0	0	0	VACANT FULL TIME
1	1	1	TOTAL PART TIME
			_
7	5	7	TOTAL DIVISION
			_



## DIVISION OF PURCHASES AND SUPPLIES

### Commissioner Tiffany White Johnson

**Mission Statement:** To purchase in a timely manner all goods and services for the City, of the correct quality and at the lowest possible cost, in support of the mission of the City of Cleveland and in compliance with all Codified Ordinances.

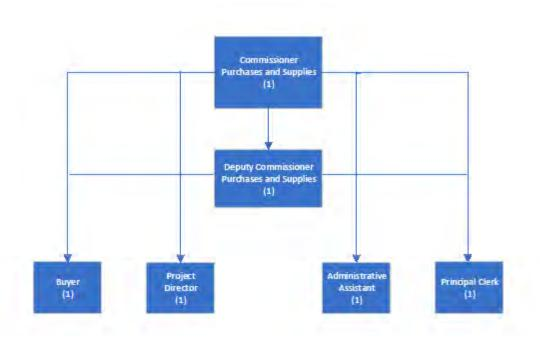
**Summary:** The Division is the central office through which all competitively bid purchases for the City are processed, under such regulations as are provided by ordinance and by the direction of the Board of Control. The Division also disposes of all property, real and personal, that has been deemed unsuitable for use, not needed by the City, or may have been condemned as useless. The procurement of goods and services and disposals are processed through the submission of requisitions and/or competitive bidding as required by ordinance authorization.

**Key Programs:** Procurement, Requirements Contracts, Competitive Bidding, Petty Cash Voucher Processing, Asset Disposal

	0.4.484	Historic Data					
	Output Metric	2021	2022	2023			
1	# Competitive Bids processed over \$50k	122	175	200			
2	# Competitive Bids processed under \$50k	1,599	2,106	2,200			
3	# Competitive Requirements Contracts processed	117	57	131			
4	# Competitive Public Improvement Contracts processed	37	53	52			
5	# Competitive Standard Contracts processed	2	2	5			

# 159

# DIVISION OF PURCHASES AND SUPPLIES





# DIVISION OF PURCHASES AND SUPPLIES

		2021 Actual		2022 Actual		2023 Unaudited		2024 Budget
Salaries and Wages								
Full Time Permanent	\$	333,593	\$	466,004	\$	399,825	\$	602,490
Longevity		3,225		1,775		2,075		1,875
Vacation Conversion		6,156		_		6,752		_
Separation Payments		16,447		2,845		2,023		_
Bonus Incentive		_		6,000		1,000		_
Overtime		_		_		987		_
	\$	359,421	\$	476,624	\$	412,662	\$	604,365
Benefits								
Hospitalization	\$	69,783	\$	114,899	\$	77,858	\$	135,016
Prescription		15,225		19,328		16,850		28,566
Dental		3,856		4,619		3,531		5,222
Vision Care		452		620		534		856
Public Employees Retire System		49,405		65,107		56,678		84,934
Fica-Medicare		4,768		6,509		5,658		8,703
Workers' Compensation		3,273		5,236		3,804		4,296
Life Insurance		248		344		230		450
Unemployment Compensation		173		_		_		_
	\$	147,183	\$	216,663	\$	165,143	\$	268,043
Other Training & Professional Dues								
Travel	\$	_	\$	3,021	\$	435	\$	_
Tuition & Registration Fees		1,162		1,232		426		8,000
Professional Dues & Subscript		2,419		1,500		2,854		4,185
	\$	3,581	\$	5,753	\$	3,715	\$	12,185
Contractual Services								
Mileage (Private Auto)	\$	_	\$		\$	_	\$	500
	\$	_	\$	_	\$	_	\$	500
Materials & Supplies								
Office Supplies	\$	204	\$	1,649	\$	1,632	\$	3,000
Postage		222		54		213		200
Just In Time Office Supplies		4,104		3,636		2,700		5,000
	\$	4,530	\$	5,340	\$	4,545	\$	8,200
Maintenance Office Equipment	<b>,</b>		¢		ċ		ċ	400
Maintenance Office Equipment	\$		\$		\$		\$	
	\$	_	\$	_	\$	_	\$	400



# DIVISION OF PURCHASES AND SUPPLIES

## **Expenditures (Continued)**

	 2021 Actual	2022 Actual	u	2023 Inaudited	 2024 Budget
Interdepart Service Charges					
Charges From Telephone Exch	\$ 3,761	\$ 3,535	\$	3,910	\$ 6,420
Charges From Print & Repro	6,298	6,597		5,466	6,511
Charges From Central Storeroom	1,110	541		1,063	1,178
	\$ 11,170	\$ 10,673	\$	10,439	\$ 14,109
	\$ 525,885	\$ 715,054	\$	596,503	\$ 907,802
Revenues					
	 2021 Actual	 2022 Actual	U	2023 Inaudited	 2024 Budget
Miscellaneous	\$ 26,273	\$ 1,500	\$	4,320	\$ 2,000
	\$ 26,273	\$ 1,500	\$	4,320	\$ 2,000

o. of Employees December 2023	Budget 2024	_
5	5	FULL TIME
0	3	VACANT FULL TIME
5	8	TOTAL FULL TIME
	8	= _ TOTAL DIVISION
	5 0 5	2023 2024  5 5 0 3 5 8



### BUREAU OF INTERNAL AUDIT

### Manager Natasha Brandt, CPA, JD, CGMA

**Mission Statement:** To assist departments and divisions in the achievement of financial and operational goals by planning and conducting financial and administrative audits.

**Summary:** The Division of Internal Audit acts as an independent Division within the Department of Finance to provide objective assurance and consulting activity designed to add value and improve the City's operations. The Division assists City divisions in the achievement of financial and operational goals by planning and conducting financial and administrative audits and providing continuous monitoring reviews on selected City programs.

**Key Programs:** Financial & Operational Auditing

Output Matria		Historic Data						
	Output Metric	2021	2022	2023				
1	Petty cash audits	73	70	70				
2	Physical inventory audits	28	19	5				
3	Review of bi-weekly payroll	26	26	26				





# BUREAU OF INTERNAL AUDIT

		2021 Actual		2022 Actual		2023 Unaudited		2024 Budget
Salaries and Wages								
Full Time Permanent	\$	331,920	\$	248,120	\$	276,437	\$	417,681
Seasonal		_		_		16,722		_
Part-Time Permanent		3,555		11,434		7,231		63,774
Longevity		775		775		475		475
Vacation Conversion		_		_		6,752		_
Separation Payments		_		15,970		_		_
Bonus Incentive		_		3,000		_		_
Overtime		_		1		_		_
	\$	336,251	\$	279,299	\$	307,616	\$	481,930
Benefits								
Hospitalization	\$	49,500	\$	51,803	\$	21,390	\$	45,334
Prescription		11,299		7,888		4,733		9,759
Dental		2,370		1,758		1,001		1,835
Vision Care		356		229		184		324
Public Employees Retire System		48,233		37,099		41,809		64,034
Fica-Medicare		4,689		3,896		4,325		6,622
Workers' Compensation		3,095		3,203		2,808		3,171
Life Insurance		192		126	-	106		443
01 7	\$	119,734	\$	106,002	\$	76,356	\$	131,522
Other Training & Professional Dues Travel	\$		\$		\$		\$	3,000
	¥	1,956	ڔ	420	ڔ	1,735	ڔ	6,000
Tuition & Registration Fees		1,930		420		1,755		900
Mileage (Priv Auto) Trng Prps Professional Dues & Subscript		4,916		2,815		3,526		5,200
Professional Dues & Subscript	\$	6,872	\$	3,235	\$	5,261	\$	15,100
Contractual Services	7	0,072	Ţ	3,233	,	3,201	,	13,100
Professional Services	\$	150,000	\$	_	\$	_	\$	175,000
Mileage (Private Auto)		277		409		243		_
Parking In City Facilities		97		75		57		1,500
State Auditor Examination		363,134		206,969		226,385		380,000
Refunds & Miscellaneous		_		_		976		_
	\$	513,508	\$	207,453	\$	227,660	\$	556,500
Materials & Supplies								
Office Supplies	\$	_	\$	_	\$	_	\$	800
Computer Software		23,133		24,000		23,000		23,000
Just In Time Office Supplies		1,980		494		769		2,000
	\$	25,113	\$	24,494	\$	23,769	\$	25,800



# BUREAU OF INTERNAL AUDIT

## **Expenditures (Continued)**

	 2021 Actual	 2022 Actual	u	2023 Inaudited	 2024 Budget
Interdepart Service Charges					
Charges From Telephone Exch	\$ 1,701	\$ 1,627	\$	1,843	\$ 3,026
Charges From Print & Repro	1,734	2,343		1,581	1,183
Charges From Central Storeroom	9	2		11	12
	\$ 3,444	\$ 3,972	\$	3,435	\$ 4,221
	\$ 1,004,921	\$ 624,455	\$	644,096	\$ 1,215,073
Revenues					
	 2021 Actual	 2022 Actual	U	2023 Inaudited	 2024 Budget
Miscellaneous	\$ 26,595	\$ _	\$	54	\$ _
	\$ 26,595	\$ _	\$	54	\$ _

N Budget 2023	o. of Employees December 2023	Budget 2024	_
6	3	3	FULLTIME
0	0	2	VACANT FULL TIME
6	3	5	TOTAL FULL TIME
			=
0	1	1	PART TIME
0	0	1	VACANT PART TIME
0	1	2	TOTAL PART TIME
			_
6	4	7	TOTAL DIVISION

### DIVISION OF FINANCIAL REPORTING AND CONTROL

City Controller James E. Gentile, CPA

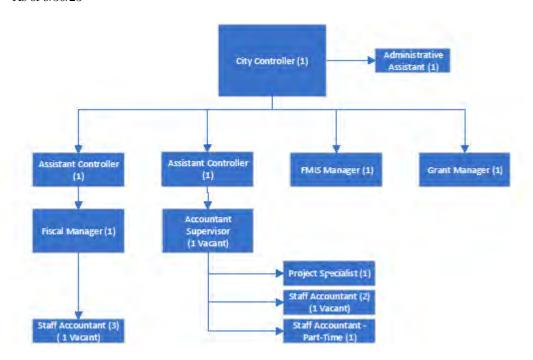
**Mission Statement:** To maintain controls over the City's accounting system and the integrity of the information submitted to that system as well as prepare and issue financial statements for the City on an annual basis.

**Summary:** The Division of Financial Reporting and Control performs the reconciliation of cash and investments. It maintains control over the City's accounting system and the integrity of the information submitted to it. The Division prepares and issues numerous required financial reports including the Comprehensive Annual Financial Report. The Division also performs certain accounting tasks that are not applicable to any outside division or department and issues best practice accounting policies and procedures throughout the City

**Key Programs:** Cash Reconciliations, General Accounting, Proprietary/ Capital Fund Accounting, Special Revenue Accounting

	0.4.474.4	Historic Data							
	Output Metric	2021	2022	2023*					
1	City-wide financial reports completed by June 30th	7	7	7					
2	Monthly financial reports distributed after close of month (yearly basis)	84	84	84					
3	Monthly bank reconciliations performed after close of month	255	260	236					

<sup>\*</sup>As of 9/30/23





# DIVISION OF FINANCIAL REPORTING AND CONTROL

		2021 Actual		2022 Actual		2023 Unaudited		2024 Budget
Salaries and Wages								
Full Time Permanent	\$	968,174	\$	951,405	\$	948,262	\$	1,118,040
Seasonal		5,841		6,338		1,556		_
Part-Time Permanent		49,949		69,775		76,720		182,432
Longevity		3,925		3,050		2,525		2,825
Vacation Conversion		32,627		_		7,603		_
Separation Payments		5,770		91,068		26,313		_
Bonus Incentive		_		15,000		_		_
Overtime		9,970		13,556		36,472		40,000
	\$	1,076,256	\$	1,150,192	\$	1,099,451	\$	1,343,297
Benefits								
Hospitalization	\$	122,442	\$	163,762	\$	122,028	\$	180,370
Prescription		25,604		24,888		25,625		37,701
Dental		6,243		6,340		5,705		7,332
Vision Care		1,201		1,047		958		1,296
Public Employees Retire System		150,945		145,818		149,369		188,452
Fica-Medicare		15,119		16,146		15,520		19,468
Workers' Compensation		9,137		12,838		10,234		11,556
Life Insurance		607		570		413		725
	\$	331,299	\$	371,407	\$	329,851	\$	446,900
Other Training & Professional Dues								
Travel	\$	2,199	\$	3,629	\$	2,817	\$	15,000
Tuition & Registration Fees		880		2,166		1,684		3,000
Professional Dues & Subscript		2,974		1,882		2,540		3,400
	\$	6,053	\$	7,677	\$	7,041	\$	21,400
Contractual Services	Ė		٠		۲	100 000	۲	100.000
Professional Services	\$		\$		\$	100,000	\$	100,000
Advertising And Public Notice		58		58		58		100
Parking In City Facilities		45		94		67		200
Other Contractual		6,155	_	152	_	100 125	_	100 300
Materials & Supplies	\$	6,258	\$	152	\$	100,125	Þ	100,300
Office Supplies	\$	_	\$	_	\$	400	\$	_
Postage		8		222		221		40
Computer Software		_		_		_		2,000
Just In Time Office Supplies		2,519		1,440		1,876		2,600
•	\$	2,527	\$		\$	2,497	\$	4,640
Maintenance							,	400
Maintenance Office Equipment	\$		\$		\$		\$	120
	\$	_	\$	_	\$	_	\$	120



# DIVISION OF FINANCIAL REPORTING AND CONTROL

## **Expenditures (Continued)**

	 2021 Actual	 2022 Actual	 2023 Unaudited	 2024 Budget
Interdepart Service Charges				
Charges From Telephone Exch	\$ 9,158	\$ 9,053	\$ 10,890	\$ 17,881
Charges From Print & Repro	11,228	12,189	11,184	13,322
Charges From Central Storeroom	57	28	35	39
	\$ 20,443	\$ 21,270	\$ 22,109	\$ 31,242
	\$ 1,442,836	\$ 1,552,358	\$ 1,561,073	\$ 1,947,899
Revenues				
	 2021 Actual	 2022 Actual	 2023 Unaudited	 2024 Budget
Miscellaneous	\$ 48,836	\$ _	\$ _	\$ _
	\$ 48,836	\$ _	\$ _	\$ _

N	o. of Employees	•	
Budget 2023	December 2023	Budget 2024	_
15	12	12	FULL TIME
0	0	1	VACANT FULL TIME
15	12	13	TOTAL FULL TIME
			=
7	1	1	PART TIME
0	0	6	VACANT PART TIME
7	1	7	TOTAL PART TIME
			_
22	13	20	TOTAL DIVISION



### Chief Technology Officer Froilan Roy Fernando

**Mission Statement:** To promote, develop, enhance, and substantiate the City of Cleveland's government services and community programs through effective use of technology, information systems, digital & mobility devices, and modern, innovative industry solutions.

Summary: The Division partners with all areas of Cleveland government to provide technology planning, acquisition, application & system development, testing, & deployment, automation, system integration, network & cyber security, training, and ongoing support & technical services inclusive of telecom & video communications and networking infrastructure services.

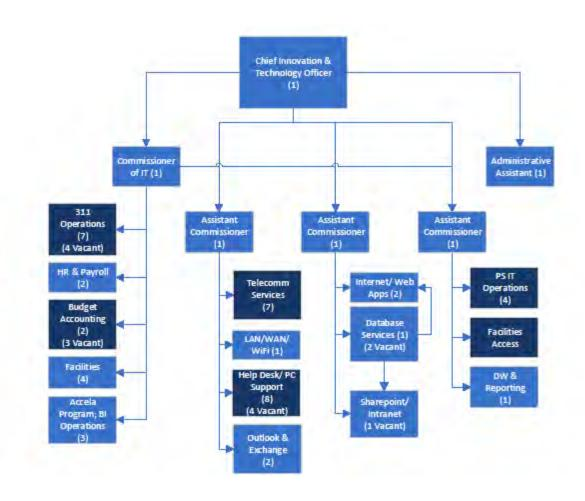
Key Programs: Applications, Systems and Network Computing Services, Technical Support, Telecommunications Delivery Services Objectives

		Historic Data							
	Output Metric	2021	2022	2023**					
1	Active Network Accounts (User IDs) Supported	-	7,370	7048					
2	Core Business Apps, Technology Solutions	-	55	62					
3	Help Desk Tickets, Service Requests Supported	6,299	8,101	9,104					
4	Active Projects and Business Initiatives	-	15	17					

 $<sup>^{</sup>c}$  Note: Figure for Metric 3 in 2022 through 10/2022. Blanks indicate unavailable or incomplete data \*\*As of 9/30/23

# 169

# INFORMATION SYSTEMS SERVICES





	 2021 Actual	 2022 Actual		2023 Unaudited	2024 Budget
Salaries and Wages					
Full Time Permanent	\$ 1,966,682	\$ 1,831,916	\$	2,280,332	\$ 4,040,601
Seasonal	_	_		12,663	_
Part-Time Permanent	33,589	33,055		30,733	63,328
Longevity	9,025	10,350		11,575	11,375
Vacation Conversion	32,648	_		45,021	_
Separation Payments	9,397	95,987		43,001	_
Bonus Incentive	_	26,000		_	_
Overtime	2,398	1,674		6,269	_
	\$ 2,053,739	\$ 1,998,982	\$	2,429,593	\$ 4,115,304
Benefits					
Hospitalization	\$ 322,166	\$ 297,100	\$	350,263	\$ 782,175
Prescription	64,302	55,533		70,186	158,639
Dental	17,213	14,045		14,963	28,388
Vision Care	2,574	2,006		2,214	4,728
Public Employees Retire System	293,212	261,370		326,258	578,122
Fica-Medicare	28,086	27,541		34,099	59,087
Workers' Compensation	18,084	22,385		22,234	25,108
Life Insurance	1,269	1,140		1,104	2,910
Clothing Allowance	1,414	1,436		1,478	900
Clothing Maintenance	1,050	350		792	525
	\$ 749,371	\$ 682,906	\$	823,591	\$ 1,640,582
Other Training & Professional Dues					
Travel	\$ 150	\$ 14,674	\$	20,442	\$ 10,000
Tuition & Registration Fees	_	33,935		57,594	50,000
Training	_	550		_	_
Professional Dues & Subscript	_	405		_	1,000
	\$ 150	\$ 49,565	\$	78,036	\$ 61,000
Utilities					
Cellular Servicess	\$ 182,225	\$ 40,900	\$	36,000	\$ _
Electricity - Cpp	_	625		319	810
Electricity - Other	73,483	606,843		227,956	562,200
Steam	 205,123	 229,293		248,842	 242,660
	\$ 460,832	\$ 877,662	\$	513,117	\$ 805,670
Contractual Services	207 272	207.17	_	204 == :	242.555
Professional Services	\$ 207,978	\$ 287,176	\$	291,524	\$ 363,293
Advertising And Public Notice	_	190		_	_
Program Promotion	_	_		80	_
Parking In City Facilities	40,315	9,130		39,715	43,000



## **Expenditures (Continued)**

	 2021 Actual	 2022 Actual	 2023 Unaudited	 2024 Budget
Other Contractual	19,325	_	978	_
	\$ 267,618	\$ 296,495	\$ 332,296	\$ 406,293
Materials & Supplies				
Postage	\$ _	\$ _	\$ 329	\$ _
Computer Supplies	9,825	1,844	425	3,000
Computer Hardware	7,585	29,047	32,525	25,000
Computer Software	195,415	129,421	271,563	344,075
Just In Time Office Supplies	3,457	6,682	6,821	10,000
	\$ 216,283	\$ 166,994	\$ 311,662	\$ 382,075
Maintenance				
Maintenance Contracts	\$ 16,112	\$ _	\$ 396	\$ 2,167,015
Computer Hardware Maintenance	5,000	35,727	_	728,971
Computer Software Maintenance	2,663,376	5,208,058	5,871,820	6,343,406
Maintenance Building	167,189	148,143	355,771	541,484
	\$ 2,851,677	\$ 5,391,928	\$ 6,227,987	\$ 9,780,876
Interdepart Service Charges				
Charges From Telephone Exch	\$ 1,140,706	\$ 1,362,209	\$ 1,441,032	\$ 2,366,224
Charges From Print & Repro	6,932	9,731	10,250	12,210
Charges From Central Storeroom	13	6	5	5
Charges From M.V.M.	12,803	36,061	10,193	9,322
	\$ 1,160,453	\$ 1,408,007	\$ 1,461,479	\$ 2,387,761
	\$ 7,760,123	\$ 10,872,539	\$ 12,177,761	\$ 19,579,561
Revenues				
	 2021 Actual	 2022 Actual	 2023 Unaudited	 2024 Budget
Charges For Services	\$ 432,908	\$ 430,519	\$ 434,794	\$ 425,000
Miscellaneous	132,074	2,381	1,238	_
	\$ 564,982	\$ 432,900	\$ 436,032	\$ 425,000



Budget 2023	lo. of Employees December 2023	Budget 2024	_
37	33	33	FULLTIME
0	0	19	VACANT FULL TIME
37	33	52	TOTAL FULL TIME
			<b>=</b> .
4	1	1	PART TIME
0	0	3	VACANT PART TIME
4	1	4	TOTAL PART TIME
	· <del></del> ·	<del></del>	=.
41	34	56	TOTAL DIVISION



### DIVISION OF RISK MANAGEMENT

#### Commissioner Eduardo Romero

**Mission Statement:** To protect the City of Cleveland's financial integrity and the subsequent consequences of accidental losses of catastrophic nature by identifying, evaluating, and analyzing risks and recommending appropriate solutions for mitigation which will safeguard the City of Cleveland's assets and promote an overarching culture of safety through education and accountability.

**Summary:** The Division is responsible for effectively managing the City of Cleveland exposures to accidental losses in order to protect the City's assets and assure operational continuity and the citizens we serve.

**Key Programs:** None

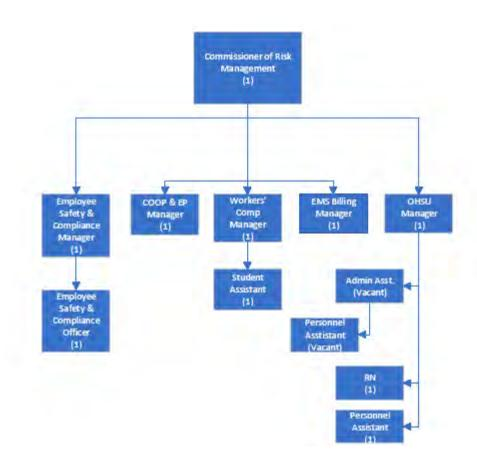
	0.4.484	Historic Data					
	Output Metric	2021	2022	2023**			
1	Number of work injury, COVID, or personal safety cases managed (Department of Safety personnel only)	-	824	658			
2	Total Medical Only Claims and Lost Time Claims filed (city-wide)	491	394	288			
3	Days absent from Medical Only claims (city-wide)	1,997	2,496	2,172			
4	Days absent from Lost Time claims (city-wide)	15,054	4,671	5,267			
5	Safety Medical Unit visits/assessments (Department of Public Safety personnel only)	1,667	1,648	1,543			

<sup>\*</sup>Notes: Blanks indicate unavailable or incomplete data for respective years and metrics.

<sup>\*\*</sup>As of 9/30/23



# DIVISION OF RISK MANAGEMENT





# DIVISION OF RISK MANAGEMENT

		2021 Actual	2022 Actual	2023 Unaudited		2024 Budget
Salaries and Wages						
Full Time Permanent	\$	_ \$	_	\$ 530,1	06 \$	490,292
Part-Time Permanent		_	_	6	90	_
Longevity		_	_	5	75	2,600
Separation Payments		_	_	3,1	91	_
Bonus Incentive		_	_	1,0	00	_
Overtime		_	_	2	62	_
	\$	_ \$	_	\$ 535,82	24 \$	492,892
Benefits						
Hospitalization	\$	_ \$	_	\$ 240,4		104,528
Prescription		_	_	8,6	45	21,955
Dental		_	_	2,4	64	4,442
Vision Care		_	_	3	95	756
Public Employees Retire System		_	_	71,6	20	69,194
Fica-Medicare		_	_	7,6	05	7,131
Workers' Compensation		_	_	5,0	12	_
Life Insurance		_	_	1	77	385
Clothing Allowance		_	_		_	530
	\$	<b>—</b> \$		\$ 336,3	79 \$	208,921
Other Training & Professional Dues						
Travel	\$	— \$	_	\$	<b>—</b> \$	3,000
Tuition & Registration Fees		_	_	1	00	_
Training		_	_	5,6	07	_
Other Training Supplies		_	_	2,6	96	_
Professional Dues & Subscript			_	2	99	10,000
	\$	<b>–</b> \$	<del>-</del>	\$ 8,70	02 \$	13,000
Contractual Services						
Professional Services	\$	_ \$	_	\$ 2,6		_
Mileage (Private Auto)		_	_		80	_
Parking Tax		_	_		17	_
Other Contractual				439,0		500,000
Manufala O Complian	\$	<b>—</b> \$	_	\$ 442,29	91 \$	500,000
Materials & Supplies Office Supplies	\$	_ \$	_	\$	_ \$	8,500
Office Furniture & Equipment	Ţ	— <b>ə</b>		·	_	10,000
Food		_	_		— 12	10,000
		_	_			_
Just In Time Office Supplies		_	_	3.	29	_

341 \$

100 \$

\$

100 \$

1,323,637

2024 **Budget** 

18,500

1,233,313

2023

Unaudited

\$

\$



## DIVISION OF RISK MANAGEMENT

2022

Actual

\$

#### **Expenditures (Continued)**

\$ \$ **Interdepart Service Charges** Charges From Print & Repro \$ \$ \$ **— \$** 

#### **COMPARISON OF STAFFING LEVEL**

2021

**Actual** 

N Budget 2023	o. of Employees December 2023	Budget 2024	_
10	6	6	FULL TIME
0	0	1	VACANT FULL TIME
10	6	7	TOTAL FULL TIME
			=
0	1	1	PART TIME
0	0	0	VACANT PART TIME
0	1	1	TOTAL PART TIME
			=
10	7	8	TOTAL DIVISION

\$



#### OFFICE OF BUDGET AND MANAGEMENT

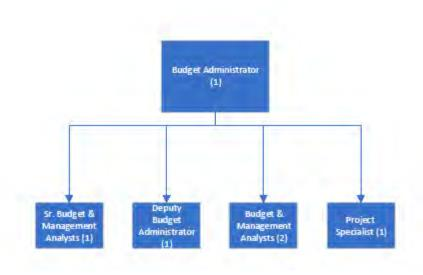
#### Budget Administrator Nicole Gallagher

**Mission Statement:** To assist decision makers in monitoring and controlling the financial performance of city departments by preparing balanced budgets and providing relevant information.

**Summary:** The office prepares the Mayor's Estimate for presentation to city council. After council approves the final budget, the office will prepare the budget book. Throughout the year, the office will monitor spending to make sure departments stay within their budget, approve any spending requests and approve any requests to hire.

**Key Programs:** Budget preparation, budget monitoring, and monthly expense and revenue forecasting

	O 4 4M4 :	Historic Data							
	Output Metric	2021	2022	2023					
1	Ongoing interdivisional budget meetings	40	49	89					
2	County legislation and other filing	4	4	4					
3	Days needed to upload appropriation ordinance into account software	7	0	0					





## OFFICE OF BUDGET AND MANAGEMENT

		2021 Actual		2022 Actual		2023 Unaudited		2024 Budget
Salaries and Wages								
Full Time Permanent	\$	515,619	\$	511,917	\$	505,620	\$	581,965
Longevity		2,075		3,025		2,650		2,825
Vacation Conversion		9,004		_		11,605		_
Separation Payments		_		_		29,120		_
Bonus Incentive		_		6,000		_		_
	\$	526,698	\$	520,942	\$	548,994	\$	584,790
Benefits								
Hospitalization	\$	53,064	\$	61,158	\$	56,284	\$	71,521
Prescription		11,421		11,112		12,026		15,196
Dental		2,715		2,557		2,428		2,668
Vision Care		596		517		500		648
Public Employees Retire System		75,588		70,491		71,151		82,266
Fica-Medicare		7,419		7,116		7,746		8,480
Workers' Compensation		4,652		8,182		4,765		5,381
Life Insurance		311		296		241		385
	\$	155,765	\$	161,431	\$	155,139	\$	186,545
Other Training & Professional Dues								
Travel	\$	1,005	\$	994	\$	_	\$	1,500
Tuition & Registration Fees		270		360		842		800
Professional Dues & Subscript		381		592		261		300
	\$	1,656	\$	1,946	\$	1,103	\$	2,600
Contractual Services								
Other Contractual	\$	<u> </u>	\$		\$	75,000	\$	10,000
	\$	_	\$	_	\$	75,000	\$	10,000
Materials & Supplies	¢		۲	Γ0	<b>,</b>		۲	
Postage	\$	- 245	\$	58	\$		\$	
Just In Time Office Supplies		245	_	146	_	237	_	500
Interdepart Service Charges	\$	245	\$	204	\$	237	\$	500
Charges From Print & Repro	\$	13,755	\$	1,865	\$	2,530	\$	3,014
analyse members	\$	13,755	\$	1,865	\$	2,530	\$	3,014
	\$	698,118	\$	686,387	\$	783,003	\$	787,449
	<u> </u>	070,110	Ě		Ě		Ě	707,110
Revenues								
		2021 Actual		2022 Actual		2023 Unaudited		2024 Budget
Miscellaneous	\$	32,506	\$	_	\$	_	\$	_
	\$	32,506	\$		\$	_	\$	_
					=			



# OFFICE OF BUDGET AND MANAGEMENT

#### **COMPARISON OF STAFFING LEVEL**

Budget 2023	o. of Employees December 2023	Budget 2024	_
8	6	6	FULL TIME
0	0	1	VACANT FULL TIME
8	6	7	TOTAL FULL TIME
8	6	7	= _ _ TOTAL DIVISION

#### DIVISION OF PUBLIC HEALTH ADMINISTRATION

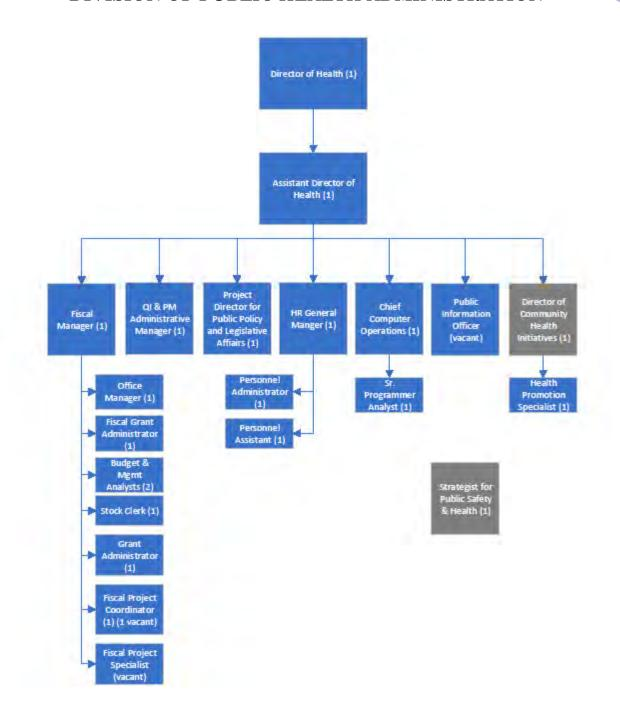
Director David M. Margolius, MD

**Mission Statement:** To coordinate, direct and supervise the activities of the department.

**Summary:** The administration section is responsible for providing additional management and oversight of health department services for the City of Cleveland. Specific activities of the administration section include providing fiscal management, legislative communication, technological support, and quality improvement analysis for health department programs and projects. Human resources is also part of the administration section, offering information about staff wellness activities, payroll, and medical and retirement benefits.

**Key Programs:** Human Resources, Fiscal, Information Technology, Quality Improvement and Performance Management, Public Policy and Legislative Affairs, Community Health Initiatives

# DIVISION OF PUBLIC HEALTH ADMINISTRATION





# DIVISION OF PUBLIC HEALTH ADMINISTRATION

	 2021 Actual	 2022 Actual	 2023 Unaudited	 2024 Budget
Salaries and Wages				
Full Time Permanent	\$ 670,455	\$ 927,218	\$ 963,695	\$ 1,411,285
Part-Time Permanent	_	_	9,795	_
Longevity	5,750	3,825	4,441	5,600
Vacation Conversion	11,606	_	25,276	_
Separation Payments	24,606	_	21,402	4,000
Bonus Incentive	_	12,000	1,000	_
Overtime	3,566	8,975	501	7,500
	\$ 715,983	\$ 952,017	\$ 1,026,109	\$ 1,428,385
Benefits				
Hospitalization	\$ 125,337	\$ 188,522	\$ 181,043	\$ 293,936
Prescription	25,073	30,666	30,895	50,409
Dental	6,047	7,429	7,544	10,522
Vision Care	928	1,034	1,036	1,672
Public Employees Retire System	102,644	131,125	139,040	199,457
Fica-Medicare	10,259	13,507	14,690	20,457
Workers' Compensation	7,532	13,447	7,797	10,653
Life Insurance	404	496	457	838
Unemployment Compensation	_	_	16,525	_
Clothing Allowance	240	_	120	_
	\$ 278,465	\$ 386,225	\$ 399,146	\$ 587,944
Other Training & Professional Dues				
Travel	\$ _	\$ _	\$ 7,375	\$ 2,000
Tuition & Registration Fees	_	_	3,195	5,500
Other Training Supplies	_	_	658	_
Mileage (Priv Auto) Trng Prps	_	49	_	2,500
Professional Dues & Subscript	21,886	19,731	17,975	21,000
	\$ 21,886	\$ 19,780	\$ 29,203	\$ 31,000
Contractual Services				
Professional Services	\$ 10,518	\$ 10,100	\$ 16,377	\$ 35,000
Mileage (Private Auto)	908	601	58	1,000
Parking In City Facilities	1,320	715	660	1,500
Property Rental	688,199	686,849	394,359	405,409
Other Contractual	 20,334	 53,005	 13,754	 23,428
	\$ 721,278	\$ 751,270	\$ 425,208	\$ 466,337
Materials & Supplies		4 224		
Office Furniture & Equipment	\$ _	\$ 1,321	\$ _	\$ 
Other Supplies	300	_	1,183	700
Just In Time Office Supplies	1,780	763	1,722	1,500

# DIVISION OF PUBLIC HEALTH ADMINISTRATION

## **Expenditures (Continued)**

		2021 Actual		2022 Actual		2023 Unaudited		2024 Budget	
	\$	2,080	\$	2,084	\$	2,904	\$	2,200	
Interdepart Service Charges									
Charges From Print & Repro	\$	2,098	\$	6,241	\$	3,238	\$	3,857	
Charges From M.V.M.		2,775		_		_		1,300	
	\$	4,873	\$	6,241	\$	3,238	\$	5,157	
	\$	1,744,565	\$	2,117,618	\$	1,885,808	\$	2,521,023	
Revenues									
		2021 Actual		2022 Actual		2023 Unaudited		2024 Budget	
Grant Revenue	\$	_	\$	6,446	\$	_	\$	_	
Miscellaneous		46,786		54,884		73,002		_	
	Ś	46.786	Ś	61.330	Ś	73.002	Ś		

#### **COMPARISON OF STAFFING LEVEL**

-	Budget 2024	Budget 2023	
FULL TIME	13	13	15
VACANT FULL TIMI	3	0	0
TOTAL FULL TIME	16	13	15
TOTAL DIVISION	16	13	15



#### DIVISION OF HEALTH

#### **Commissioner Frances Mills**

**Mission Statement:** To maximize the health and well-being of the people of Cleveland by preventing disease and injury, promoting wellness, assuring access to quality healthcare, and health education.

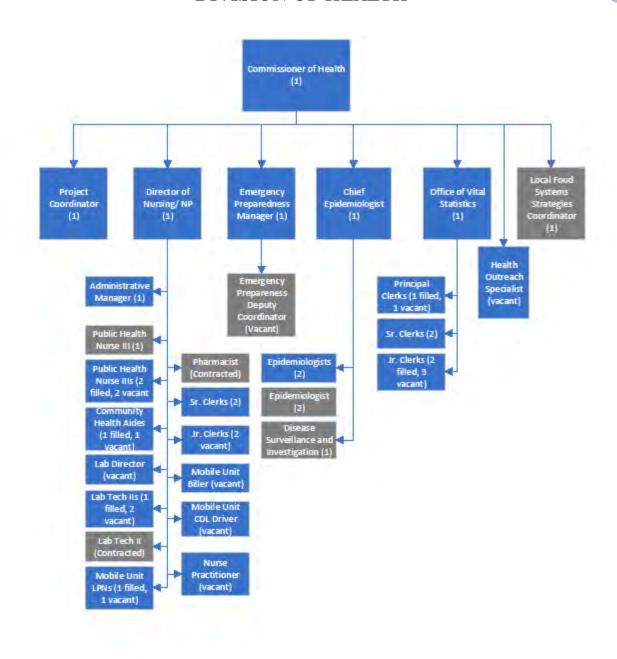
**Summary:** The Division is responsible for a broad array of programs and services designed to promote, maintain and improve the health status of Clevelanders. The objective of the Health Division is to interpret and enforce those sections of the State and City law that relate to public health and disease control. Specific activities of the Health Division include public health nursing, communicable disease surveillance, inspection and licensure of medical facilities, laboratory services, chronic disease awareness, and education, prevention and health promotion. Health and racial equity is the foundation of or planning, program and policy initiatives. We work to raise awareness of health disparities and health inequities and how social determinants factor into health outcomes and how we can address them.

**Key Programs:** Bureau of Vital Statistics, Emergency Preparedness, Office of Nursing, Office of Epidemiology and Population Health, Local Food Systems Coordination

	0.4.434.4		Historic Data	Data			
	Output Metric	2021	2022	2023*			
1	Birth Certificates Issued	30,535	43,633	44,000			
2	Death Certificates Issued	62,475	69,198	65,000			
3	COVID Vaccine Doses Administered	71,139	6,629	1,119			
4	Childhood Immunizations	297	295	465			
5	HIV Testing	1,463	1,185	734			

<sup>\*</sup>As of 9/30/23

## DIVISION OF HEALTH





# DIVISION OF HEALTH

•		2021 Actual		2022 Actual		2023 Unaudited	2024 Budget		
Salaries and Wages									
Full Time Permanent	\$	1,593,968	\$	1,615,400	\$	1,728,991	\$	1,891,600	
Longevity		9,550		9,150		9,820		8,100	
Vacation Conversion		12,657		_		20,317		_	
Separation Payments		25,464		63,952		22,583		31,000	
Bonus Incentive		_		13,000		14,000		_	
Overtime		21,708		4,498		7,300		4,000	
	\$	1,663,347	\$	1,706,000	\$	1,803,011	\$	1,934,700	
Benefits									
Hospitalization	\$	230,768	\$	318,868	\$	314,862	\$	321,684	
Prescription		48,597		55,626		64,847		64,651	
Dental		12,559		14,111		14,247		12,351	
Vision Care		2,181		2,415		2,497		2,696	
Public Employees Retire System		222,300		227,761		245,212		264,742	
Fica-Medicare		22,154		22,609		23,917		25,207	
Workers' Compensation		17,259		20,720		19,415		20,007	
Life Insurance		1,162		1,275		1,109		1,553	
Unemployment Compensation		254		2,057		1,693		_	
Clothing Allowance		2,090		1,840		1,310		1,590	
	\$	559,324	\$	667,281	\$	689,110	\$	714,481	
Other Training & Professional Dues Travel	\$	_	\$	3,823	\$	2,665	\$	5,000	
Tuition & Registration Fees		982		817		2,160		5,000	
Mileage (Priv Auto) Trng Prps		_		_		_		5,000	
Professional Dues & Subscript		1,650		1,745		1,937		8,000	
	\$	2,632	\$	6,385	\$	6,762	\$	23,000	
Utilities									
Brokered Gas Supply	\$	10,656	\$	17,767	\$	4,434	\$	4,567	
Gas		8,086		9,769		22,305		22,974	
Electricity - Cpp		147,620		138,945		138,702		142,863	
Electricity - Other		1,405		1,240					
Control storal Compiers	\$	167,767	\$	167,721	\$	165,441	\$	170,404	
Contractual Services Professional Services	\$	975,982	\$	1,072,153	\$	756,553	\$	1,422,000	
Mileage (Private Auto)	Ų	1,978	J	2,139	Ţ	2,203	Ţ	9,320	
_		1,570		2,139					
Security Services  Janitorial Services		20,000		20,000		54,511		54,649	
		20,000		30,000		30,000		30,000	
Freight Expense		_		_		77 575		520	
Advertising And Public Notice		_		_		27,575		1,000	

# DIVISION OF HEALTH

## **Expenditures (Continued)**

	 2021 Actual	 2022 Actual	 2023 Unaudited	 2024 Budget
Parking In City Facilities	715	55	_	1,400
Taxes	_	_	20	_
Property Rental	191,818	191,818	226,818	201,818
Subgrantees	322,864	_	_	_
Other Contractual	106,237	571,056	50,635	314,200
Indigent Relief	60,361	242,488	282,250	200,000
	\$ 1,679,954	\$ 2,109,709	\$ 1,430,565	\$ 2,234,907
Materials & Supplies				
Office Supplies	\$ _	\$ _	\$ 826	\$ 500
Postage	66	118	258	1,020
Computer Hardware	_	_	_	5,000
Fuel	_	_	7	_
Fuel Tax	_	_	8	_
Clothing	1,772	_	_	1,000
Office Furniture & Equipment	6,316	_	95	600
Hygiene And Cleaning Supplies	6,000	3,500	9,000	5,000
Medical Supplies	20,232	45,717	14,833	16,540
Food	999	36	_	1,000
Laboratory Supplies	20,698	991	18,043	25,874
Medical Equipment	_	_	512	_
Printed Materials	_	176	_	_
Other Supplies	_	1,607	628	2,000
Pharmaceutical Supplies	29,777	25,137	138,488	32,000
Just In Time Office Supplies	7,067	6,125	6,831	7,000
	\$ 92,927	\$ 83,407	\$ 189,528	\$ 97,534
Maintenance				
Maintenance Contracts	\$ _	\$ 640	\$ _	\$ 1,000
Car Washes	280	_	_	280
Maintenance Misc. Equipment	_	_	_	1,000
Maintenance Building	480	390	156	500
	\$ 760	\$ 1,030	\$ 156	\$ 2,780
Interdepart Service Charges				
Charges From Telephone Exch	\$ 263,401	\$ 462,453	\$ 369,152	\$ 606,160
Charges From W.P.C.	_	_	_	1,000
Charges From Print & Repro	48,861	50,741	51,729	61,621
Charges From Central Storeroom	14,774	7,980	11,665	12,927



## DIVISION OF HEALTH

## **Expenditures (Continued)**

	 2021 Actual	 2022 Actual	 2023 Jnaudited	 2024 Budget
Charges From M.V.M.	9,297	8,121	1,169	11,016
Charges From Waste Collection	3,588	3,588	3,105	5,000
Charges From Parks Maintenance	2,588	2,588	2,588	6,670
	\$ 342,509	\$ 535,470	\$ 439,408	\$ 704,394
	\$ 4,509,220	\$ 5,277,003	\$ 4,723,980	\$ 5,882,200

#### **Revenues**

	 2021 Actual	 2022 Actual	 2023 Unaudited	 2024 Budget
Charges For Services	\$ 1,078,437	\$ 1,311,121	\$ 1,296,800	\$ 1,364,810
Grant Revenue	_	122,106	_	_
Miscellaneous	503,485	508,530	367,898	251,699
	\$ 1,581,921	\$ 1,941,756	\$ 1,664,698	\$ 1,616,509

#### **COMPARISON OF STAFFING LEVEL**

Budget 2023	No. of Employees December 2023	Budget 2024	_
40	25	25	FULLTIME
0	0	4	VACANT FULL TIME
40	25	29	TOTAL FULL TIME
40	25	29	TOTAL DIVISION

#### Commissioner Wallace Chambers

**Mission Statement:** To ensure citizens who reside in or visit the City of Cleveland are not negatively impacted by environmental hazard by promoting, preventing, and protecting the environment.

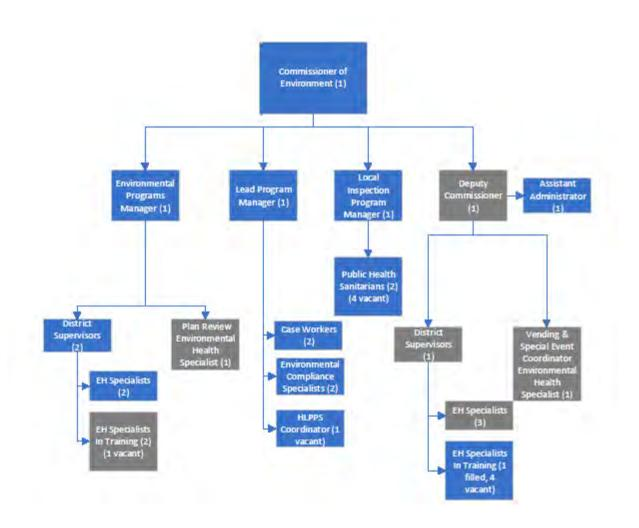
Summary: The Division is responsible for performing all of its investigations with the authority of Cleveland's codified ordinance, Ohio Department of Agriculture and the Ohio Department of Health. The Division strives to evoke confidence as we promote health and quality of life. The Division's daily objective is preventing and controlling those diseases or deaths that result from interactions between people and their environment. The environmental health programs seek to minimize or eliminate risk factors in the human environment that threaten life and health.

**Key Programs:** Food Safety Program, Lead Safe Living Program, Public Swimming Pools, Solid and Infectious Waste Program, Local Code Enforcement

	Ontard Matrix	]	Historic Data						
	Output Metric	2021	2022	2023*					
1	Food Safety Inspections Completed	4,420	4,456	4,521					
2	Food Complaints Addressed	298	239	350					
3	Nuisance Complaints Addressed	6,006	5,035	3,862					
4	Other Inspections Completed (i.e. Pools, Laundromats, Barbershops, Tattoo Parlors, etc.)	250	265	427					
5	Lead Poisoning Referrals Addressed	1,265	1,236	1,353					
6	Pool inspections Completed								

<sup>\*</sup>As of 9/30/23







		2021 Actual		2022 Actual		2023 Unaudited		2024 Budget
Salaries and Wages								
Full Time Permanent	\$	1,181,028	\$	1,050,718	\$	1,018,725	\$	1,376,629
Longevity		5,875		6,775		7,050		7,225
Wage Settlements		1,694		_		_		_
Vacation Conversion		7,077		_		1,391		_
Separation Payments		7,213		47,136		17,441		15,000
Bonus Incentive		_		6,000		9,000		_
Overtime		14,933		16,181		13,874		15,000
	\$	1,217,820	\$	1,126,810	\$	1,067,480	\$	1,413,854
Benefits								
Hospitalization	\$	187,416	\$	211,342	\$	175,037	\$	331,344
Prescription		40,222		39,074		37,509		69,964
Dental		10,025		8,899		7,840		12,817
Vision Care		1,546		1,366		1,253		2,084
Public Employees Retire System		171,230		153,784		147,699		196,453
Fica-Medicare		17,199		15,961		15,216		19,305
Workers' Compensation		10,567		11,769		16,495		11,394
Life Insurance		896		829		612		1,211
Unemployment Compensation		_		4,770		_		3,500
Clothing Allowance		2,160		840		960		_
	\$	441,261	\$	448,634	\$	402,620	\$	648,072
Other Training & Professional Dues								
Travel	\$	_	\$	1,018	\$	_	\$	2,000
Tuition & Registration Fees		2,609		2,092		2,000		2,000
Training		865		_		_		_
Mileage (Priv Auto) Trng Prps		_		4		_		1,000
Professional Dues & Subscript		2,911		1,471		1,510		4,500
	\$	6,385	\$	4,585	\$	3,510	\$	9,500
Contractual Services		242426		404007		2.47.500		224 552
Professional Services	\$	210,196	\$		\$	247,500	\$	236,550
COBRA-Medical Coverage		_		11		_		_
Mileage (Private Auto)		7,496		8,086		3,986		10,000
Advertising And Public Notice		_		_		6,900		_
Property Rental		132,770		132,770		132,770		142,770
Other Contractual		34,554		13,193		2,430		13,000
	\$	385,016	\$	348,298	\$	393,586	\$	402,320
Materials & Supplies	ė		ċ		ė		ċ	500
Postage  Computer Software	\$	_	\$	_	\$	_	\$	500
Computer Software				_		_		5,000



## **Expenditures (Continued)**

	 2021 Actual	 2022 Actual	 2023 Unaudited	 2024 Budget
Chemical	_	_	_	4,877
Fire/Ems Apparatus Parts	3,000	_	_	_
Small Equipment	_	_	160	19,700
Other Supplies	2,559	_	13	500
Safety Equipment	_	227	_	_
Just In Time Office Supplies	86	3,734	1,876	1,700
	\$ 5,644	\$ 3,961	\$ 2,050	\$ 32,277
Maintenance				
Maintenance Contracts	\$ _	\$ 4,873	\$ _	\$ 18,100
Computer Software Maintenance	_	_	_	722
Car Washes	_	300	_	300
	\$ _	\$ 5,173	\$ _	\$ 19,122
Interdepart Service Charges				
Charges From Telephone Exch	\$ 24,498	\$ _	\$ _	\$ 24,498
Charges From Print & Repro	20,823	24,220	20,462	24,375
Charges From Central Storeroom	_	_	4,898	5,428
Charges From M.V.M.	2,670	1,921	219	5,817
	\$ 47,991	\$ 26,142	\$ 25,579	\$ 60,118
	\$ 2,104,117	\$ 1,963,602	\$ 1,894,824	\$ 2,585,263

#### Revenues

	 2021 Actual	 2022 Actual	 2023 Jnaudited	 2024 Budget
Charges For Services	\$ 27,430	\$ 14,398	\$ 15,000	\$ 15,000
Licenses & Permits	29,610	21,065	34,520	22,200
Miscellaneous	58,575	54	27,495	_
	\$ 115,615	\$ 35,517	\$ 77,015	\$ 37,200

# DIVISION OF ENVIRONMENT

#### **COMPARISON OF STAFFING LEVEL**

Budget 2023	o. of Employees December 2023	Budget 2024	_
24	15	15	FULL TIME
0	0	7	VACANT FULL TIME
24	15	22	TOTAL FULL TIME
24	15	22	= - TOTAL DIVISION -



## DIVISION OF AIR QUALITY

#### Commissioner David Hearne

**Mission Statement:** To continuously improve air quality through citizen engagement and accountable, data-driven regulation of air pollution sources.

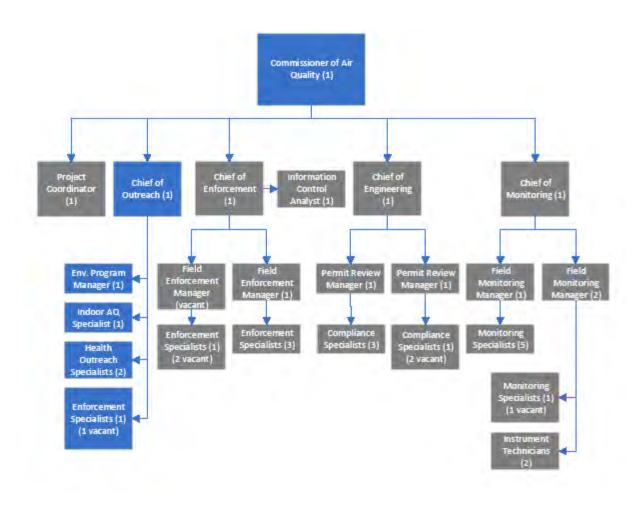
Summary: Since 1882, the Cleveland Division of Air Quality (CDAQ) has used state of the art approaches to protect the health of greater Clevelanders. CDAQ serves as Ohio EPA's delegated Local Air Agency for all of Cuyahoga County. CDAQ issues city air pollution permits under the Codified Ordinances of the City of Cleveland, and develops state air pollution control permits on behalf of Ohio EPA. Through facility inspections and investigation of citizen complaints, CDAQ ensures that regulated commercial and industrial sources are in compliance with their permits and any other conditions or requirements specified in Federal, State and local regulations. CDAQ installs, operates, and maintains air quality monitoring equipment, and reports resultant data to Ohio EPA, for ambient levels of criteria air pollutants throughout the Greater Cleveland area, including all of Cuyahoga County, as a component of the statewide monitoring network.

Key Programs: Community Outreach, Enforcement, Engineering, Monitoring

	Output Matria	]	Historic Data				
	Output Metric	2021	2022	2023*	2024		
1	Inspections Performed	134	144	150	140		
2	Complaints Investigated	363	298	492	400		
3	Permits Completed	165	172	192	175		
4	Outreach Events/Presentations	49	86	>25	90		

<sup>\*</sup>As of 9/30/23

# DIVISION OF AIR QUALITY





# DIVISION OF AIR QUALITY

		2021 Actual		2022 Actual		2023 Unaudited		2024 Budget
Salaries and Wages								
Full Time Permanent	\$	323,917	\$	311,747	\$	415,141	\$	511,856
Longevity		700		700		1,000		1,300
Separation Payments		_		5,840		_		7,500
Bonus Incentive		_		5,000		_		_
Overtime		1,651		139		252		17,000
	\$	326,268	\$	323,426	\$	416,393	\$	537,656
Benefits								
Hospitalization	\$	60,751	\$	73,746	\$	76,368	\$	117,859
Prescription		12,625		9,591		15,415		24,318
Dental		3,297		2,663		3,339		4,442
Vision Care		536		415		523		756
Public Employees Retire System		46,953		43,753		61,312		74,016
Fica-Medicare		4,498		4,508		5,730		7,608
Workers' Compensation		3,058		16,442		15,253		4,391
Life Insurance		229		228		232		390
Clothing Allowance		400		400		400		1,500
Clothing Maintenance		_		_		_		150
	\$	132,348	\$	151,745	\$	178,572	\$	235,430
Other Training & Professional Dues								
Travel	\$	_	\$	5,846	\$	3,723	\$	5,750
Tuition & Registration Fees		12,634		1,575		2,225		5,750
Mileage (Priv Auto) Trng Prps		48		_		480		1,000
Professional Dues & Subscript		242		75		452		500
	\$	12,924	\$	7,496	\$	6,880	\$	13,000
Utilities								
Electricity - Cpp	\$		\$		\$	2,326	\$	
Contractual Services	\$	_	\$	_	\$	2,326	\$	_
Mileage (Private Auto)	\$	52	\$	_	\$	_	\$	_
Participation Fee	*	2,655	*	6,996	Ψ	3,875	*	7,500
Property Rental		77,063		74,741		93,698		142,770
Other Contractual		77,003		77,771		22,000		142,770
Local Match-Grant Programs		276,100		276,100		276,100		276,100
Local Match-Grant Programs	\$	355,869	<u> </u>	357,837	<u></u>	395,673	<u> </u>	426,370
Materials & Supplies	Þ	333,009	\$	331,031	Ą	373,073	Ţ	720,370
Postage	\$	_	\$	156	\$	_	\$	_
Computer Software								
		755		_		_		1,200
Clothing		755 —				_		1,200 2,500

# DIVISION OF AIR QUALITY

## **Expenditures (Continued)**

	 2021 Actual	 2022 Actual	 2023 Unaudited	 2024 Budget
Shop Supplies	166	_	_	_
Other Supplies	_	10,005	_	_
Special Events Supplies	6,110	13,309	7,540	7,300
Just In Time Office Supplies	165	104	1,641	1,800
	\$ 10,014	\$ 26,389	\$ 9,339	\$ 17,800
Interdepart Service Charges				
Charges From Telephone Exch	\$ 26,371	\$ _	\$ _	\$ 20,000
Charges From Print & Repro	995	1,520	4,200	5,003
Charges From Central Storeroom	_	_	676	749
	\$ 27,366	\$ 1,520	\$ 4,876	\$ 25,752
Expenditure Recovery				
Expenditure Recovery	\$ _	\$ 330	\$ _	\$ 
	\$ _	\$ 330	\$ _	\$ _
	\$ 864,789	\$ 868,743	\$ 1,014,060	\$ 1,256,008
Revenues				
	 2021 Actual	 2022 Actual	 2023 Unaudited	 2024 Budget
Charges For Services	\$ 147,539	\$ 133,357	\$ 141,206	\$ 135,000
Miscellaneous	26,943	23,214	27	_
	\$ 174,482	\$ 156,571	\$ 141,233	\$ 135,000

#### **COMPARISON OF STAFFING LEVEL**

-	Budget 2024	lo. of Employees December 2023	Budget 2023
FULL TIME	7	7	8
VACANT FULL TIME	1	0	0
TOTAL FULL TIME	8	7	8
TOTAL DIVISION	8	7	8
<b>i</b>			



## HEALTH EQUITY AND SOCIAL JUSTICE

#### Commissioner Lita Wills

**Mission Statement:** To improve the health outcomes and the overall quality of life by removing barriers to resources needed to create thriving neighborhoods and a thriving city.

Summary: In November 2020, Cleveland City Council introduced legislation to create the Division of Health Equity & Social Justice (HESJ) within the Cleveland Department of Public Health. The HESJ Division focuses on finding solutions to health inequities and disparities. The root causes of health inequities are systematic social, economic, and environmental disadvantages that affect groups of people. Health inequities are unfair and avoidable differences in health status and include outcomes such as rates of chronic diseases like asthma, diabetes, and hypertension, life expectancy, likelihood of incarceration, and economic disparities.

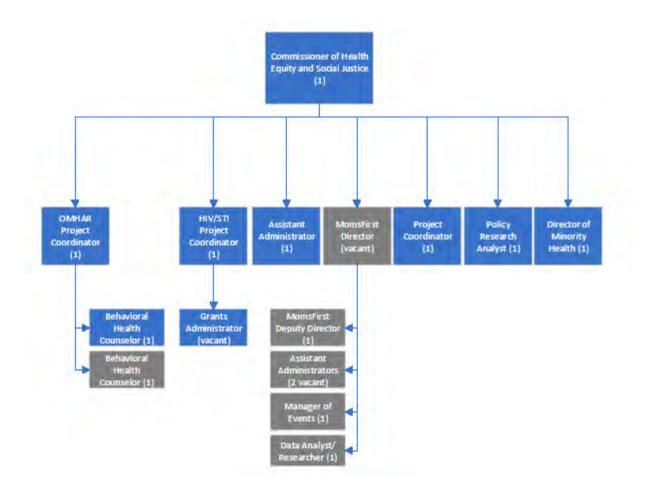
**Key Programs:** Interdepartmental Equity Team (IET), MomsFirst Program, HIV/AIDS Program, Office of Mental Health Addiction and Recovery Services (OHMAR), Office of Minority Health

	0.4.4844		Historic Dat	a
	Output Metric	2021	2022	2023*
	MomsFirst Program			
1	# New Participant Mothers, Fathers, Infants	318	389	182
2	# Visits with Mothers that Resulted in Service	11,020	9,312	4,438
3	# New Births	281	321	158
4	Infant Mortality Rate (IMR) of MomsFirst Participants	3.5	3.0	n/a
5	Infant Mortality Rate (IMR) for Cleveland**	8.6	11.3	n/a
	HIV/AIDS Program			
1	# HOPWA Clients REceiving Rental or Mortgage Assistance	718	507	508
2	# HOPWA Clients Receiving Nutrition, Transportation, or Other Assistance	7,291	1,344	744
3	# Persons Reached at CDBG Community Outreach	1,191	2,900	3,346
4	# HIV and STI Tests Administered thru CDBG	158	421	279

<sup>\*</sup>As of 9/30/23

<sup>\*\*</sup> Infant Mortality Rate is the probability of a child born in a specific year or period dying before reaching the age of one. IMR Data is collected and calculated at the end of the calendar year. There is a delay in the data due to delays in state data availability.

# HEALTH EQUITY AND SOCIAL JUSTICE





# HEALTH EQUITY AND SOCIAL JUSTICE

	 2021 Actual		2022 Actual	 2023 Unaudited	 2024 Budget
Salaries and Wages					
Full Time Permanent	\$ 38,600	\$	117,942	\$ 339,225	\$ 715,969
Longevity	_		_	700	2,275
Vacation Conversion	_		_	6,552	_
Separation Payments	_		_	1,555	8,000
Bonus Incentive	_		1,000	_	_
Overtime	_		_	_	3,000
	\$ 38,600	\$	118,942	\$ 348,031	\$ 729,244
Benefits					
Hospitalization	\$ 5,406	\$	53,493	\$ 212,809	\$ 167,831
Prescription	1,152		3,148	11,191	34,698
Dental	301		770	2,309	6,511
Vision Care	37		91	370	972
Public Employees Retire System	4,864		16,512	45,290	102,230
Fica-Medicare	543		1,682	4,908	10,588
Workers' Compensation	620		1,762	3,122	3,525
Life Insurance	7		48	137	525
Unemployment Compensation	_		_	_	2,000
	\$ 12,931	\$	77,507	\$ 280,136	\$ 328,880
Other Training & Professional Dues					
Travel	\$ _	\$	_	\$ _	\$ 4,000
Tuition & Registration Fees	_		125	_	4,000
Professional Dues & Subscript	_		_	_	3,000
	\$ _	\$	125	\$ _	\$ 11,000
Contractual Services					
Professional Services	\$ 200,000	\$	5,000	\$ 33,500	\$ 230,000
Mileage (Private Auto)	_		_	271	1,000
Property Rental	_		31,248	31,248	94,748
Subgrantees	_		_	20,400	_
Other Contractual	 _		_	411,960	 561,864
	\$ 200,000	\$	36,248	\$ 497,379	\$ 887,612
Materials & Supplies					
Computer Hardware	\$ _	\$	_	\$ _	\$ 5,000
Computer Software	_		_	_	5,000
Purchase Of Tests	_		_	_	2,000
Printed Materials	_		_	4,148	_
Just In Time Office Supplies	 _	·-	665	 _	 5,200
	\$ _	\$	665	\$ 4,148	\$ 17,200



# HEALTH EQUITY AND SOCIAL JUSTICE

## **Expenditures (Continued)**

	 2021 Actual	 2022 Actual	 2023 Unaudited	 2024 Budget
Interdepart Service Charges				
Charges From Telephone Exch	\$ _	\$ _	\$ _	\$ 40,000
Charges From Print & Repro	_	250	10,162	12,105
Charges From Central Storeroom	_	_	_	500
	\$ _	\$ 250	\$ 10,162	\$ 52,605
	\$ 251,531	\$ 233,737	\$ 1,139,856	\$ 2,026,541

#### **COMPARISON OF STAFFING LEVEL**

Budget 2023	o. of Employees December 2023	Budget 2024	_
11	9	9	FULL TIME
0	0	0	VACANT FULL TIME
11	9	9	TOTAL FULL TIME
11	9	9	= TOTAL DIVISION



#### Chief Director Karrie D. Howard

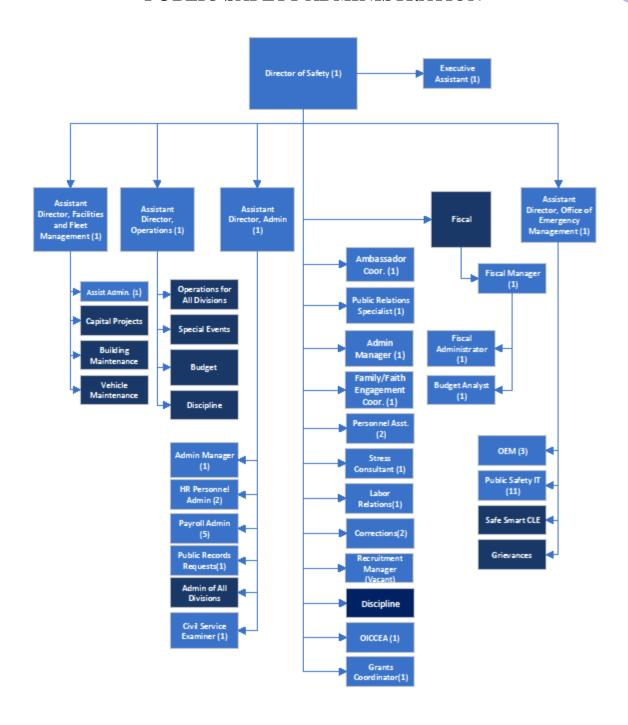
**Mission Statement:** To preserve a safe city for those who live, work and play in the City of Cleveland by diligent and effective facilitation of the Divisions of Police, Fire, Emergency Medical Service, Animal Care and Control, Corrections, Office of Emergency Management, and Information Technology.

**Summary:** The Division is responsible for evaluating Department-wide operations, developing and implementing policies to sustain and evolve Department operations, providing direction and oversight of the operating Departmental divisions, researching, developing, and updating policies, maintaining ethical and responsible fiscal control and coordinating efficient and effective personnel support. The Division is also responsible for the Office of Emergency Management, which assists first responders in preventing, planning for, protecting against, responding to and recovering from disasters and major events, natural or otherwise. The Division

maintains and provides technical support for all Public Safety IT needs, as well as ensures integrity control, compliance, and employee accountability.

**Key Programs:** Public Safety Ambassador Program, Recruitment, Office of Emergency Management

## PUBLIC SAFETY ADMINISTRATION





		2021 Actual		2022 Actual		2023 Unaudited		2024 Budget
Salaries and Wages								
Full Time Permanent	\$	2,560,661	\$	2,482,743	\$	3,152,019	\$	2,989,330
Part-Time Permanent		_		_		96,697		316,646
Longevity		11,675		10,325		12,425		13,400
Vacation Conversion		40,956		_		73,662		_
Separation Payments		76,938		101,180		79,805		90,000
Bonus Incentive		_		33,000		4,000		_
Overtime		17,373		47,976		33,565		22,500
	\$	2,707,604	\$	2,675,224	\$	3,452,174	\$	3,431,876
Benefits								
Hospitalization	\$	396,838	\$	410,107	\$	435,365	\$	429,680
Prescription		83,235		90,238		89,894		89,105
Dental		22,451		20,226		19,954		17,046
Vision Care		3,322		3,003		3,360		3,128
Public Employees Retire System		379,386		352,293		460,169		467,990
Fica-Medicare		37,499		37,562		48,689		49,646
Workers' Compensation		24,131		30,028		31,004		35,012
Life Insurance		1,565		1,454		1,363		1,615
Clothing Maintenance		_		_		(130)		_
	\$	948,427	\$	944,912	\$	1,089,667	\$	1,093,222
Other Training & Professional Dues								
Travel	\$	8,048	\$	10,041	\$	8,486	\$	66,000
Tuition & Registration Fees		1,195		3,337		7,641		155,000
Professional Dues & Subscript		593		2,280		2,036		2,000
	\$	9,836	\$	15,658	\$	18,164	\$	223,000
Utilities  Reduced Gas Supply	\$		\$		\$	29	\$	
Brokered Gas Supply Gas	,	17,031	ڔ	20,525	ڔ	26,925	ڔ	27,763
Electricity - Cpp		220		234		133		140
Electricity - Other		7,938		4,862		7,015		7,225
Steam		70,050		74,673	_	81,840		84,300
Contractual Services	\$	95,240	\$	100,293	\$	115,942	\$	119,428
Professional Services	\$	4,333	\$	10,827	\$	177,931	\$	8,000
Court Reporter	•	_		_	•	272	•	_
Advertising And Public Notice		_		_				2,500
Parking In City Facilities		7,196		10,724		10,533		8,000
Property Rental		196,350		203,100		508		207,750
Other Contractual		50,068		43,318		35,627		165,000
Other Contractual		30,008		43,310		33,027		103,000



## **Expenditures (Continued)**

		2021 Actual		2022 Actual		2023 Unaudited		2024 Budget
County Aud & Treas Coll Fee		3		58		9		_
	\$	257,950	\$	268,026	\$	224,880	\$	391,250
Materials & Supplies Office Supplies	\$	1,872	\$	1,174	\$	159	\$	10,500
Postage	Y	1,072	Ý		Ţ		Ÿ	350
Computer Supplies		_		87		_		
Computer Hardware		4,749		975		284		8,000
Clothing		7,772		913		204		30,500
Small Equipment		889		_		— 37,421		2,000
Office Furniture & Equipment		791		_		827		2,000
		791		_				_
Medical Supplies Food		7.002		_		2,666		10,000
		7,902		_		2 222		10,000
Printed Materials		_		_		2,332		50,000
Other Supplies		_		_		64,892		90,315
Safety Equipment		_		_		7,460		_
Just In Time Office Supplies		3,905		3,305		7,652		95,000
Maintenance	\$	20,107	\$	5,541	\$	123,692	\$	296,665
Maintenance  Maintenance Contracts	\$	1,191,295	\$	1,457,972	\$	1,314,241	\$	25,000
Computer Hardware Maintenance	4	127,662	7	335,381	Ÿ	359,417	4	23,000
Computer Software Maintenance		231,667		333,301		JJJ,+17		_
Maintenance Building		3,319		20,584		16,216		5,000
Maintenance building	\$	1,553,943	\$	1,813,938	\$	1,689,873	<u> </u>	30,000
Interdepart Service Charges	ş	1,333,343	Þ	1,013,730	Þ	1,007,073	ş	30,000
Charges From Telephone Exch	\$	616,433	\$	299,848	\$	275,838	\$	452,935
Charges From Print & Repro		23,997		27,997		27,654		32,942
Charges From Central Storeroom		5,274		6,153		5,086		5,637
S	\$	645,704	\$	333,998	\$	308,579	\$	491,514
Capital Outlay								
Transfer To Capital Project	\$	30,000	\$		\$		\$	
	\$	30,000	\$	_	\$	_	\$	_
	\$	6,268,811	\$	6,157,591	\$	7,022,971	\$	6,076,955



#### **Revenues**

	 2021 Actual	 2022 Actual	 2023 Unaudited	 2024 Budget
Charges For Services	\$ 9,539	\$ 1,830	\$ 980	\$ 3,000
Fines, Forfeitures & Settlements	603	5,899	919	1,500
Miscellaneous	194,062	194	220	5,000
	\$ 204,203	\$ 7,923	\$ 2,119	\$ 9,500

#### **COMPARISON OF STAFFING LEVEL**

N	o. of Employees	5	
Budget 2023	December 2023	Budget 2024	_
45	28	28	FULLTIME
0	0	3	VACANT FULL TIME
45	28	31	TOTAL FULL TIME
			=
12	13	13	PART TIME
0	0	2	VACANT PART TIME
12	13	15	TOTAL PART TIME
			=
57	41	46	TOTAL DIVISION



#### Chief Dornat A. Drummond

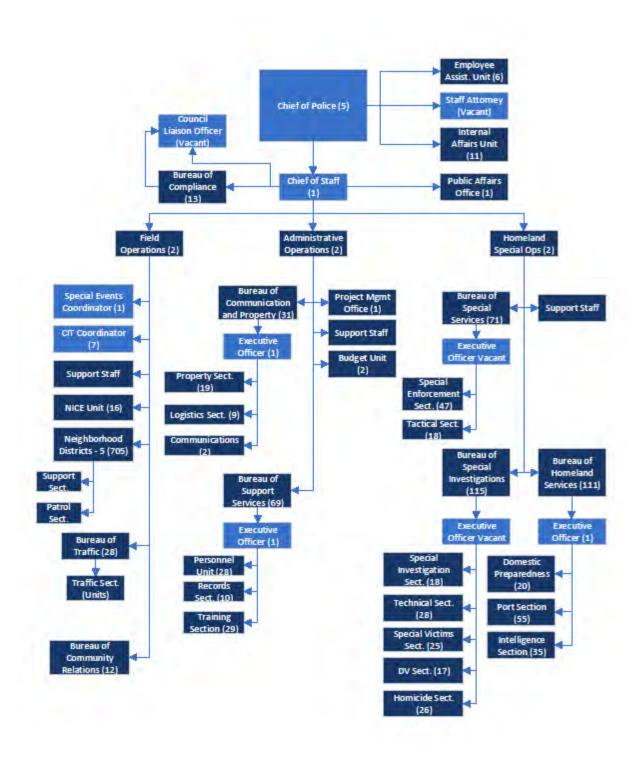
**Mission Statement:** To serve as guardians of the Cleveland community by enforcing the law, maintaining order, and protecting the lives, property, and rights of all people as guided by the Constitution. The Division shall carry out duties with a reverence for human life and in partnership with members of the community through professionalism, respect, integrity, dedication and excellence in policing.

**Summary:** The highest priority of the Division of Police is providing basic police services to the community. The Division is organized into three main functional operations in order to deliver these services in the most efficient and cost-effective manner possible. Administrative Operations provides the necessary support services that enable Field Operations and Homeland Special Operations to function as effectively as possible. Field Operations provides response to citizen calls for assistance through uniformed patrol activities in five districts and interacts with citizens via community programs. Homeland Special Operations is composed of three main sections which provide a variety of investigative, technical, and preventative services along with establishing security initiatives.

**Key Programs:** Crisis Intervention Team Co-Responder Program, Park, Walk, and Talk, Technology, Violent Crime Reduction Partnerships, Violence Reduction Task Force

	0 / / / / / /		Historic Data	
	Output Metric	2021	2022	2023
1	# Criminal Homicides	170	155	127
2	# Guns Confiscated	1,308	649	472
3	# Drugs Confiscated and Seized Cases (Similar to Drug Property)	2,574	1,919	1,250
4	# Drugs Confiscated/Seized Property Item (Similar to Drug Cases)	4,196	4,234	2,771
5	# Calls Dispatched	320,074	299,119	228,513
6	# Tickets	31,623	28,250	23,728







•		2021 Actual		2022 Actual		2023 Unaudited		2024 Budget
Salaries and Wages								
Full Time Permanent	\$	10,341,843	\$	9,131,340	\$	8,996,273	\$	10,486,012
Seasonal		41		_		_		_
Military Leave		181,815		191,847		49,525		100,000
Part-Time Permanent		231,795		147,413		139,980		457,942
Student Trainees		1,725,382		1,201,526		1,645,444		2,200,000
School Guards		652,179		879,225		844,436		1,425,000
Uniformed Personnel		99,975,647		98,270,541		93,140,799		114,800,044
Uniformed Overtime		18,310,546		22,068,556		26,394,444		12,500,000
Longevity		750,000		695,800		647,525		662,350
Wage Settlements		1,581		115,489		72,000		_
Vacation Conversion		11,962		_		3,492		_
Separation Payments		6,101,765		6,051,004		6,794,593		5,000,000
Bonus Incentive		_		28,000		2,412,876		_
Overtime		1,895,700		2,015,446		2,668,211		1,700,000
Deferred Overtime Payments		566,947		567,221		626,306		600,000
	\$	140,747,201	\$	141,363,407	\$	144,435,904	\$	149,931,348
Benefits								
Hospitalization	\$	18,633,791	\$	18,524,599	\$	18,987,282	\$	23,151,556
Prescription		3,887,513		3,705,332		3,750,679		4,771,549
Dental		967,141		854,685		759,177		864,139
Vision Care		155,821		132,506		121,955		154,492
Public Employees Retire System		1,843,303		1,715,176		1,751,703		1,947,726
Police & Firemens Disab & Pens		23,556,757		23,849,744		23,760,461		25,420,667
Fica-Medicare		2,006,407		2,014,088		2,088,227		2,162,148
Workers' Compensation		3,430,877		3,507,623		2,663,551		2,967,691
Life Insurance		75,746		69,919		53,934		83,636
Unemployment Compensation		12,057		58,963		76,306		60,000
Clothing Allowance		663,993		540,802		563,670		1,170,540
Clothing Maintenance		1,240,000		1,127,142		1,044,183		1,809,430
	\$	56,473,406	\$	56,100,578	\$	55,621,128	\$	64,563,574
Other Training & Professional Dues	<b>.</b>	10.611	<b>,</b>	122.642	,	177.021	<b>,</b>	200.000
Travel	\$	19,611	\$	133,642	\$	177,031	\$	200,000
Tuition & Registration Fees		23,157		31,260		62,972		20,000
Professional Dues & Subscript		3,213		5,780		12,304		10,000
Ohio Municipal League			_		_	160	_	
Utilities	\$	45,981	\$	170,682	\$	252,467	\$	230,000
Brokered Gas Supply	\$	58,699	\$	103,662	\$	25,813	\$	26,588
	*	30,033	4	.05,002	~	25,015	4	20,500



## **Expenditures (Continued)**

	 2021 Actual	 2022 Actual	2023 Unaudited	 2024 Budget
Gas	33,439	40,851	90,760	93,484
Electricity - Cpp	1,185,346	1,102,163	1,143,467	1,177,771
Electricity - Other	72,339	71,114	70,632	72,751
Steam	101,715	76,957	68,713	70,774
	\$ 1,451,538	\$ 1,394,747	\$ 1,399,385	\$ 1,441,368
Contractual Services				
Professional Services	\$ 566,450	\$ 530,083	\$ 338,730	\$ 893,280
Court Reporter	33,178	21,674	28,636	30,000
Referee Services	44,383	40,948	33,706	50,000
Mileage (Private Auto)	_	_	219	3,000
Medical Services	_	2,063	_	10,000
Advertising And Public Notice	1,624	1,301	2,121	12,000
Parking In City Facilities	116,021	107,883	156,824	120,000
Insurance And Official Bonds	_	1,782	_	_
Property Rental	62,025	66,477	58,645	65,000
Towing	235,000	223,238	148,000	250,000
Other Contractual	92,211	69,968	57,186	100,000
Refunds & Miscellaneous	250	_	_	_
Local Match-Grant Programs	39,475	147,708	393,225	352,684
	\$ 1,190,617	\$ 1,213,124	\$ 1,217,291	\$ 1,885,964
Materials & Supplies				
Office Supplies	\$ 4,983	\$ 4,815	\$ _	\$ 10,000
Postage	787	2,037	416	6,000
Computer Hardware	106,422	38,296	28,581	50,000
Computer Software	8,564	1,235	2,090	30,000
Fuel	68,607	89,441	42,007	75,000
Clothing	143,733	24,330	51,782	285,000
Hardware & Small Tools	19,923	71,191	_	75,000
Small Equipment	120,388	56,859	51,020	80,000
Office Furniture & Equipment	12,556	53,482	29,838	15,000
Ammunition	209,651	281,702	224,391	250,000
Hygiene And Cleaning Supplies	7,319	6,000	5,364	10,000
Lumber, Glass, And Drywall	4,233	_	_	2,000
Medical Supplies	1,760	1,376	6,811	8,000
Food	14,774	66	950	15,000
Laboratory Supplies	11,000	10,016	6,257	15,000
Photographic Supplies	24,574	12,931	_	40,000
Paper And Other Printing Suppl	_	115	_	_

# DIVISION OF POLICE

## **Expenditures (Continued)**

Printed Materials Other Supplies Safety Equipment Batteries Just In Time Office Supplies Misc Maintenance Supplies  Maintenance Maintenance Office Equipment Maintenance Contracts Computer Software Maintenance Maintenance Machinery & Tools	<b>\$</b>	34,657 129,700 5,257 — 45,115 — <b>974,004</b>	\$	9,751 209,289 — — 36,855 — 909,789	\$	7,837 164,650 — — 51,908		15,000 110,000 — 1,000 55,000
Safety Equipment Batteries Just In Time Office Supplies Misc Maintenance Supplies  Maintenance Maintenance Office Equipment Maintenance Contracts Computer Software Maintenance		5,257 — 45,115 —	\$	  36,855 	\$	_ _		1,000 55,000
Batteries Just In Time Office Supplies Misc Maintenance Supplies  Maintenance Maintenance Office Equipment Maintenance Contracts Computer Software Maintenance		45,115 —	\$		\$	  51,908 		55,000
Just In Time Office Supplies Misc Maintenance Supplies  Maintenance Maintenance Office Equipment Maintenance Contracts Computer Software Maintenance			\$		\$	51,908 —		55,000
Misc Maintenance Supplies  Maintenance  Maintenance Office Equipment  Maintenance Contracts  Computer Software Maintenance			\$		\$	51,908 —		
Maintenance Maintenance Office Equipment Maintenance Contracts Computer Software Maintenance		974,004	\$	909,789	\$			
Maintenance Office Equipment  Maintenance Contracts  Computer Software Maintenance		974,004	\$	909,789	\$			3,000
Maintenance Office Equipment  Maintenance Contracts  Computer Software Maintenance	\$	_				673,902	\$	1,150,000
Maintenance Contracts  Computer Software Maintenance	\$	_						
Computer Software Maintenance			\$	826	\$	_	\$	2,000
		107,956		1,206,208		1,446,856		1,825,039
Maintenance Machinery & Tools		129,017		177,459		117,309		_
		_		_		_		2,000
Maintenance Vehicles		20,000		35,000		_		_
Repair Parts		10,000		_		_		_
Car Washes		18,990		27,763		26,860		45,000
Maintenance Misc. Equipment		17,292		15,000		_		20,000
Maintenance Building		47,050		129,352		55,982		76,000
Repair Of Overhead Doors		8,000		31,643		2,095		24,000
	\$	358,305	\$	1,623,251	\$	1,649,103	\$	1,994,039
Claims, Refunds, Maintenance								
Judgments, Damages, & Claims	\$	2,250	\$	100,000	\$	101,890	\$	_
Police Chief Expense Fund		80,000		85,276		95,000		250,000
	\$	82,250	\$	185,276	\$	196,890	\$	250,000
Interdepart Service Charges	ċ	4 17E 017	ċ	2 496 206	Ļ	2 256 201	ċ	2 705 055
Charges From Telephone Exch	\$	4,175,017	\$	2,486,296	\$	2,256,381	\$	3,705,055
Charges From Radio Comm System		2,218,019		1,512,754		1,801,406		1,992,298
Charges From W.P.C.		417.244		470 200		2,530		
Charges From Print & Repro		417,244		470,299		430,558		512,890
Charges From Central Storeroom		95,189		88,645		126,602		140,309
Charges From M.V.M.		3,185,216		3,545,443		3,415,849		3,123,903
Charges From Parking Garage		14						
Canital Outlay	\$	10,090,698	\$	8,103,436	\$	8,033,326	\$	9,474,455
Capital Outlay Transfer To Capital Project	\$	_	\$	_	\$	182,625	\$	_
	\$		\$		\$	182,625	\$	
	\$	211,414,000	\$	211,064,290	\$	213,662,022	\$	230,920,748



## DIVISION OF POLICE

#### **Revenues**

	 2021 Actual	 2022 Actual	 2023 Unaudited	 2024 Budget
Charges For Services	\$ 504,755	\$ 522,095	\$ 502,576	\$ 434,688
Fines, Forfeitures & Settlements	15,521	18,145	1,139	_
Grant Revenue	1,955,759	2,766,174	1,643,215	1,916,666
Miscellaneous	17,779,130	9,212,335	8,676,746	11,710,000
	\$ 20,255,165	\$ 12,518,750	\$ 10,823,677	\$ 14,061,354

Budget 2023	No. of Employees December 2023	Budget 2024	-
240 0	189	189 17	FULL TIME VACANT FULL TIME
240	189	206	TOTAL FULL TIME
1,498 180	1,169 17	1,169 180	UNIFORM POLICE TRAINEE *
0	0	181	VACANT UNIFORM
1,498	1,169	1,350	TOTAL UNIFORM
375 0	199 0	199 176	PART TIME VACANT PART TIME
375	199	375	TOTAL PART TIME
2,113	1,557	1,931	TOTAL DIVISION

<sup>\*</sup> Denotes amount not included in Total Headcount



#### Chief Anthony Luke

**Mission Statement:** To prevent and mitigate emergency situations where life and property are at risk by serving the City of Cleveland with the highest degree of quality and professionalism through proactive commitment.

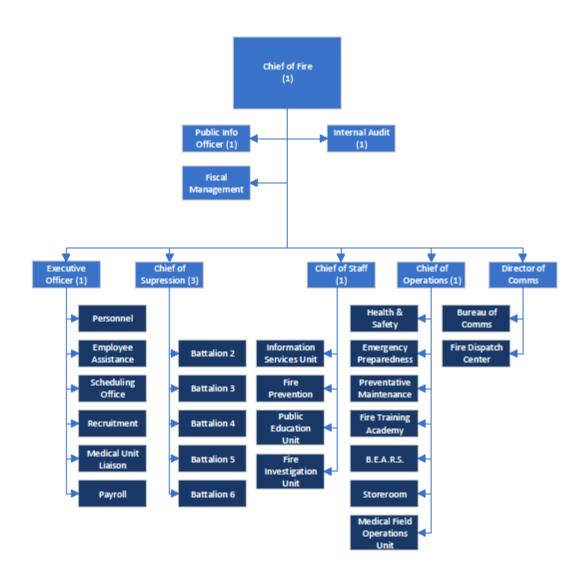
**Summary:** The Division is responsible for providing fire suppression, fire code enforcement, fire safety education, technical rescue operations, hazardous material regulation and response, basic and advanced life support, and pre-hospital care in support of the Division of Emergency Medical Service (EMS), for the City of Cleveland through a coordinated system of response assets located strategically throughout the community. The Division of Fire supports the response system by conducting administrative operations, communications, and training of its employees to ensure the community receives superior fire, rescue, and emergency medical response.

Key Programs: Administration, Communications, Operations, Fire Prevention, Education

		Historic Data									
	Output Metric	2021	2022	2023*							
1	# Fire calls – incoming for services	74,657	72,629	48,453							
2	# Fires	2,057	2,103	1,534							
3	# Fires with loss	232	1121	798							
4	# Fires with losses exceeding \$10K	77	-	345							
5	Fire losses \$	\$4,765,800	\$20,543,044	\$13,941,006							
6	Fire safety inspections	2,020	2,705	2,222							
7	Number of times mutual aid given to fire	0	1	4							

<sup>\*</sup>As of 9/30/23





# DIVISION OF FIRE

•		2021 Actual		2022 Actual		2023 Unaudited		2024 Budget
Salaries and Wages								
Full Time Permanent	\$	664,691	\$	500,097	\$	527,708	\$	795,766
Military Leave		82,335		115,628		120,855		_
Student Trainees		1,059,218		570,313		473,429		580,800
Uniformed Personnel		50,482,422		53,469,308		62,182,721		62,449,410
Uniformed Overtime		13,101,741		8,972,664		9,719,562		7,670,000
Longevity		379,325		374,625		343,050		352,500
Wage Settlements		255		_		_		_
Vacation Conversion		5,830		_		6,423		_
Separation Payments		1,169,326		2,760,671		1,151,946		1,200,000
Bonus Incentive		_		6,500		7,000		_
Overtime		9,498		13,864		20,124		20,000
Deferred Overtime Payments		127,255		104,292		199,986		200,000
	\$	67,081,895	\$	66,887,962	\$	74,752,805	\$	73,268,476
Benefits								
Hospitalization	\$	8,856,919	\$	9,870,206	\$	9,971,218	\$	12,397,898
Prescription		1,838,708		1,876,989		2,087,160		2,514,544
Dental		467,225		448,827		432,703		452,563
Vision Care		67,827		64,569		65,173		76,632
Public Employees Retire System		85,638		73,445		75,649		114,514
Police & Firemens Disab & Pens		15,468,091		15,219,198		17,194,439		17,100,650
Fica-Medicare		949,121		943,261		1,055,652		1,062,092
Workers' Compensation		1,486,888		2,367,569		1,367,265		1,765,936
Life Insurance		31,753		33,751		28,549		42,309
Unemployment Compensation		0		6,890		35,903		_
Clothing Allowance		301,396		307,470		299,300		302,000
Clothing Maintenance		445,340		472,225		472,085		490,750
	\$	29,998,909	\$	31,684,401	\$	33,085,097	\$	36,319,888
Other Training & Professional Dues	<b>.</b>	2.462	<b>,</b>	10.003	٠.	22.607	÷	15.000
Travel	\$	2,462	\$	19,993	\$	23,687	\$	15,000
Tuition & Registration Fees		36,394		22,742		16,603		25,000
Training		8,692		4.520		-		-
Other Training Supplies		16,954		4,538		13,812		14,500
Mileage (Priv Auto) Trng Prps		5,277		3,039		430		5,000
Professional Dues & Subscript		3,151	_	2,659	_	6,537	_	6,000
Utilities	\$	72,929	\$	52,971	\$	61,069	\$	65,500
Brokered Gas Supply	\$	85,253	\$	140,835	\$	42,221	\$	43,489
Gas	*	41,642	4	54,831	~	156,192	Ψ	160,878
<b>-</b>		71,072		J-1,031		130,132		100,070



### **Expenditures (Continued)**

	 2021 Actual	 2022 Actual	2023 Unaudited	 2024 Budget
Electricity - Cpp	499,539	511,935	515,496	530,961
Electricity - Other	24,866	28,096	27,067	27,880
Steam	46,015	31,524	38,256	36,248
	\$ 697,315	\$ 767,221	\$ 779,232	\$ 799,456
Contractual Services				
Professional Services	\$ 55,162	\$ 59,028	\$ 55,708	\$ 38,000
Court Reporter	_	13,650	2,420	750
Referee Services	16,610	8,016	650	_
Mileage (Private Auto)	6,892	6,916	14,020	15,000
Medical Services	695	_	875	10,000
Freight Expense	370	856	80	_
Parking In City Facilities	1,980	1,980	3,163	6,500
Property Rental	27,869	4,853	4,200	4,200
Equipment Rental	1,500	_	_	_
Other Contractual	81,110	33,379	85,595	136,000
Local Match-Grant Programs	14,034	_	_	85,900
Credit Card Processing Fees	_	51	1,380	_
	\$ 206,221	\$ 128,728	\$ 168,090	\$ 296,350
Materials & Supplies				
Office Supplies	\$ 76	\$ 2,699	\$ —	\$ 5,000
Postage	261	_	_	1,000
Computer Supplies	49	204	_	2,000
Computer Hardware	_	_	_	2,000
Computer Software	140	862	_	_
Fire/Ems Apparatus Parts	196,078	5,485	44,720	87,840
Clothing	150,145	51,765	35,823	90,000
Hardware & Small Tools	2,490	17,481	20,237	15,000
Small Equipment	37,130	14,126	14,522	45,000
Office Furniture & Equipment	23,263	14,797	80,281	20,000
Electrical Supplies	5,020	_	_	4,000
Hygiene And Cleaning Supplies	47,500	39,730	66,032	40,000
Lumber, Glass, And Drywall	2,760	2,506	_	5,000
Medical Supplies	16,249	49,043	3,837	50,000
Printed Materials	24,307	46,503	19,595	30,000
Other Supplies	182,056	94,458	103,146	76,000
Safety Equipment	141,009	89,994	108,959	150,000
Special Events Supplies	_	950	3,993	6,000
Batteries	2,318	13,037	_	5,000



## **Expenditures (Continued)**

	 2021 Actual	 2022 Actual	 2023 Unaudited	 2024 Budget
Just In Time Office Supplies	9,042	9,983	12,135	10,000
	\$ 839,894	\$ 453,623	\$ 513,280	\$ 643,840
Maintenance				
Maintenance Office Equipment	\$ _	\$ _	\$ _	\$ 950
Maintenance Contracts	3,995	5,000	43,363	49,000
Computer Hardware Maintenance	_	25,328	_	_
Computer Software Maintenance	159,988	122,773	185,389	285,059
Maintenance Electrical Equip	_	_	4,937	3,000
Maintenance Fire Apparatus	10,700	22,016	_	_
Maintenance Vehicles	_	_	_	5,000
Repair Parts	31,567	54,418	30,000	52,000
Car Washes	518	900	999	1,000
Maintenance Misc. Equipment	63,601	101,322	61,245	65,000
Maintenance Building	13,111	114,350	38,507	15,200
Repair Of Overhead Doors	104,682	63,772	60,000	66,950
	\$ 388,163	\$ 509,878	\$ 424,441	\$ 543,159
Claims, Refunds, Maintenance				
Judgments, Damages, & Claims	\$ 364	\$ _	\$ 100,000	\$ 4,000
	\$ 364	\$ _	\$ 100,000	\$ 4,000
Interdepart Service Charges				
Charges From Telephone Exch	\$ 395,505	\$ 324,526	\$ 161,947	\$ 265,923
Charges From Radio Comm System	459,182	363,192	409,283	452,654
Charges From W.P.C.	_	_	1,024	_
Charges From Print & Repro	41,824	43,154	46,839	55,796
Charges From Central Storeroom	446	772	968	1,072
Charges From M.V.M.	1,510,098	2,020,901	2,081,376	1,903,485
	\$ 2,407,055	\$ 2,752,545	\$ 2,701,437	\$ 2,678,930
Capital Outlay				
Fixtures	\$ _	\$ _	\$ 11,955	\$ _
Transfer To Capital Project	 215,466	 	 	
	\$ 215,466	\$ 	\$ 11,955	 
	\$ 101,908,211	\$ 103,237,329	\$ 112,597,407	\$ 114,619,599



#### **Revenues**

	2021 Actual		 2022 Actual	 2023 Unaudited	2024 Budget	
Charges For Services	\$	249,842	\$ 112,109	\$ 114,812	\$	604,250
Fines, Forfeitures & Settlements		160	_	_		_
Grant Revenue		310,161	_	_		_
Licenses & Permits		584,208	879,897	963,472		1,018,000
Miscellaneous		3,296,657	15,232	27,049		14,000
	\$	4,441,028	\$ 1,007,237	\$ 1,105,333	\$	1,636,250

Budget 2023	No. of Employees December 2023	Budget 2024	_
15	13	13	FULLTIME
0	0	0	VACANT FULL TIME
15	13	13	TOTAL FULL TIME
757	746	746	UNIFORM
80	1	40	FIRE TRAINEE *
0	0	11	VACANT UNIFORM
757	746	757	TOTAL UNIFORM
772	759	770	= _ TOTAL DIVISION

<sup>\*</sup> Denotes amount not included in Total Headcount

### DIVISION OF EMERGENCY MEDICAL SERVICE

#### Commissioner Orlando Wheeler

**Mission Statement:** To provide the highest level of prehospital emergency medical care and community education to ensure the safety and wellness of the citizens of Cleveland.

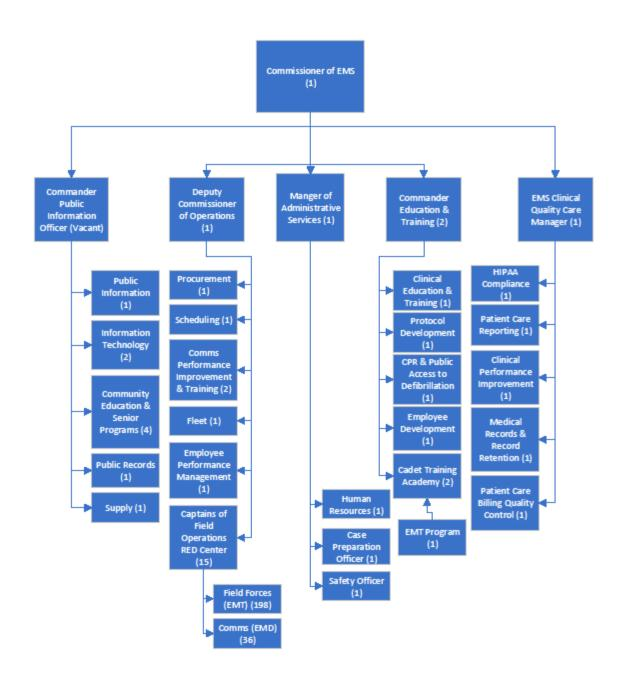
Summary: The Division is responsible for the delivery of advanced life support pre-hospital medical care and transportation to the appropriate medical facility to victims of illness or injury, for the City of Cleveland through a coordinated communications network. The Division of EMS ensures that patients receive optimal care through an initial cadet training program, Certificate of Accreditation #309 for EMT and continuing education by the State of Ohio Department of Public Safety, a comprehensive performance improvement program, state of the art technologies, and medical oversight from prominent medical professionals throughout the greater Cleveland area.

**Key Programs:** Community Education, First Aid, CPR, Health Screenings and 911 Education

	O 4 4 M 4 *	Historic Data							
Output Metric		2021	2022	2023					
1	Average Response Time to Echo Calls	9:15 minutes	9:09 minutes	8:54 minutes					
2	Average Response Time to Delta Calls	9:38 minutes	9:49 minutes	9:42 minutes					
3	Average Time to Answer 911 Calls	5.1 seconds	6 seconds	5.3 seconds					



## DIVISION OF EMERGENCY MEDICAL SERVICE





# DIVISION OF EMERGENCY MEDICAL SERVICE

		2021 Actual		2022 Actual		2023 Unaudited		2024 Budget
Salaries and Wages								
Full Time Permanent	\$	14,609,861	\$	14,876,956	\$	19,324,923	\$	17,635,596
Military Leave		79,188		55,559		57,917		_
Injury Pay		58,910		18,137		28,821		_
Student Trainees		276,786		342,954		54,925		700,000
Longevity		90,000		93,650		98,850		104,375
Wage Settlements		24,501		2,018		_		_
Vacation Conversion		8,273		_		_		_
Separation Payments		159,413		168,155		127,720		160,000
Bonus Incentive		_		4,000		1,000		_
Overtime		4,091,595		3,960,995		4,201,727		4,000,000
Deferred Overtime Payments		92,735		90,210		70,754		102,500
	\$	19,491,262	\$	19,612,635	\$	23,966,637	\$	22,702,471
Benefits								
Hospitalization	\$	2,935,307	\$	3,014,305	\$	3,658,359	\$	3,846,962
Prescription		602,500		593,903		645,220		801,924
Dental		136,293		136,436		132,745		161,076
Vision Care		20,826		21,844		21,855		28,404
Public Employees Retire System		3,404,038		2,719,228		3,315,026		3,156,933
Fica-Medicare		277,118		277,978		341,547		328,198
Workers' Compensation		376,755		453,678		299,682		376,355
Life Insurance		12,432		12,299		10,430		16,677
Unemployment Compensation		_		0		11,812		15,000
Clothing Allowance		131,700		127,350		134,425		140,275
Clothing Maintenance		83,850		89,525		103,200		93,025
	\$	7,980,820	\$	7,446,548	\$	8,674,301	\$	8,964,829
Other Training & Professional Dues								
Travel	\$	1,749	\$		\$	20,361	\$	15,000
Tuition & Registration Fees		14,686		19,770		24,363		320,000
Other Training Supplies		45,413		7,064				25,000
	\$	61,848	\$	33,570	\$	44,724	\$	360,000
<b>Utilities</b> Brokered Gas Supply	\$	2,878	\$	5,082	ċ	1,848	\$	1,903
	Ş		Ş		Ş		Ş	
Gas		1,675		1,925		5,605		5,773
Electricity - Cpp		1.502		2 2 2 1 1		3 106		2 252
Electricity - Other		1,503	_	2,311	_	2,186		2,252
Contractual Services	\$	6,058	\$	9,320	\$	9,641	\$	9,932
Professional Services	\$	37,208	\$	11,752	\$	10,432	\$	50,000



# DIVISION OF EMERGENCY MEDICAL SERVICE

### **Expenditures (Continued)**

•		2021 Actual	 2022 Actual	 2023 Unaudited		2024 Budget
Court Reporter		476	114	216		1,000
Referee Services		14,576	11,051	5,788		15,000
Janitorial Services		15,000	15,000	23,920		23,000
Medical Services		1,383	1,197	_		2,000
Parking In City Facilities		13	145	1,646		1,500
Property Rental		23,336	_	_		_
Other Contractual		32,440	22,273	524		20,000
	\$	124,431	\$ 61,531	\$ 42,526	\$	112,500
Materials & Supplies						
Office Supplies	\$	25,833	\$ 35,483	\$ 35,410	\$	10,000
Postage		599	162	836		2,500
Computer Hardware		2,927	69,220	4,231		11,000
Clothing		31,470	36,350	24,598		52,000
Hardware & Small Tools		_	91	21		200
Electrical Supplies		_	_	599		1,500
Hygiene And Cleaning Supplies		20,989	15,000	_		35,000
Medical Supplies		695,829	746,948	818,030		680,000
Medical Equipment		179,821	90,737	130,376		200,000
Printed Materials		47,347	35,312	60,218		50,000
Other Supplies		3,318	73	106		500
Safety Equipment		243,474	264,997	230,448		350,000
Pharmaceutical Supplies		490,000	443,700	530,000		775,000
Batteries		12,411	11,611	_		30,000
Just In Time Office Supplies		4,492	5,581	6,440		6,000
	\$	1,758,509	\$ 1,755,266	\$ 1,841,314	\$	2,203,700
Maintenance						
Maintenance Contracts	\$	252,853	\$ 468,366	\$ 83,298	\$	419,000
Computer Hardware Maintenance		31,121	_	_		_
Computer Software Maintenance		21,755	49,686	41,883		_
Maintenance Misc. Equipment		37,082	19,979	52,033		107,200
Maintenance Building		9,941	65,323	351		25,000
Repair Of Overhead Doors		4,831	 8,926	 _		3,000
	\$	357,584	\$ 612,281	\$ 177,565	\$	554,200
Claims, Refunds, Maintenance						4 44 -
Judgments, Damages, & Claims	\$		\$ 	\$ 46,666	\$	1,000
Interdepart Service Charges	\$	_	\$ _	\$ 46,666	\$	1,000
Charges From Telephone Exch	\$	331,718	\$ 73,876	\$ 81,837	\$	134,679
Charges From Radio Comm System	·	136,163	98,354	115,332	-	127,554
J		. 50, . 55	20,001	,		, 5 5 1

20,121

8,549,269

6,318

14,374,653 \$



2,200

11,012,400

# DIVISION OF EMERGENCY MEDICAL SERVICE

### **Expenditures (Continued)**

**Grant Revenue** 

Miscellaneous

	 2021 Actual	 2022 Actual	 2023 Unaudited	 2024 Budget
Charges From Print & Repro	54,014	43,813	36,993	44,066
Charges From Central Storeroom	333	618	1,035	1,148
Charges From M.V.M.	1,600,199	1,895,197	1,361,539	1,245,170
	\$ 2,122,427	\$ 2,111,859	\$ 1,596,736	\$ 1,552,617
	\$ 31,902,938	\$ 31,643,010	\$ 36,400,108	\$ 36,461,249
Revenues				
	 2021 Actual	 2022 Actual	 2023 Unaudited	 2024 Budget
Charges For Services	\$ 15,788,537	\$ 14,368,334	\$ 8,528,500	\$ 11,010,200

#### **COMPARISON OF STAFFING LEVEL**

1,013,219

16,801,756 \$

Budget 2023	No. of Employees December 2023	Budget 2024	_
304	289	289	FULL TIME
0	0	15	VACANT FULL TIME
304	289	304	TOTAL FULL TIME
304	289	304	TOTAL DIVISION



#### Manager Bruce Campbell

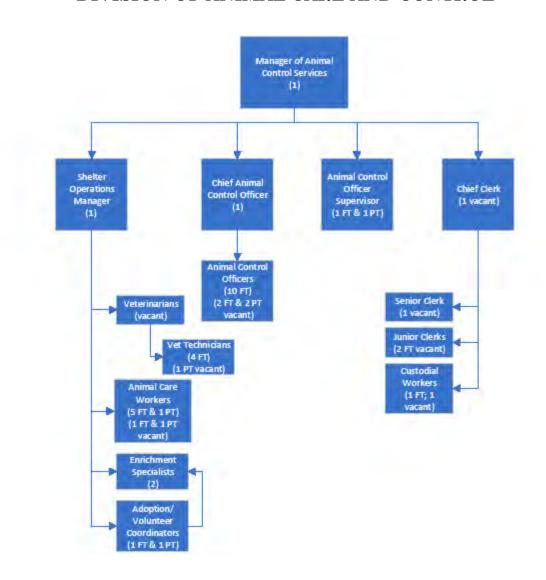
**Mission Statement:** To protect the safety of residents by impounding stray dogs and nuisance wildlife, promoting responsible pet ownership through providing education and animal resources available to the public, enforcing city animal ordinances, and facilitating animal adoption and identification programs.

**Summary:** The Division is responsible for responding to all calls for services or complaints concerning all dogs and nuisance wildlife. The Division is committed to the reduction of the City's nuisance animal population by contracting services to trap and dispose of unwanted skunks, raccoons, opossums, and groundhogs. The Division is also committed to reducing the number of euthanized animals at the kennel by providing humane care for animals in Division care, locating owners of lost dogs, and promoting animal adoptions, rescues, and transfers to other shelters.

Key Programs: Animal Control, Animal Removal, Animal Adoption

	0 4 475 4 5		Historic Data	ta		
	Output Metric	2021	2022	2023		
1	# of Strays Rescued	2,399	3,141	3,535		
2	# of Animals Trapped	1,851	2,133	2,191		
3	# of Adoptions	531	913	957		

# DIVISION OF ANIMAL CARE AND CONTROL





		2021 Actual		2022 Actual		2023 Unaudited		2024 Budget
Salaries and Wages								
Full Time Permanent	\$	1,267,360	\$	1,211,671	\$	1,269,660	\$	1,600,286
Military Leave		_		2,103		_		_
Part-Time Permanent		119,409		97,198		94,766		337,340
Longevity		3,825		3,300		3,900		5,975
Wage Settlements		1		_		_		_
Separation Payments		21,860		8,416		17,627		18,000
Bonus Incentive		_		17,000		4,000		_
Overtime		78,939		108,593		108,497		60,000
	\$	1,491,393	\$	1,448,280	\$	1,498,449	\$	2,021,601
Benefits								
Hospitalization	\$	247,621	\$	277,037	\$	239,170	\$	382,593
Prescription		52,377		47,602		48,169		77,138
Dental		10,430		9,221		8,743		12,570
Vision Care		2,105		1,719		1,807		2,668
Public Employees Retire System		207,728		199,835		206,440		284,293
Fica-Medicare		21,138		20,440		21,209		28,287
Workers' Compensation		90,249		56,989		135,437		70,994
Life Insurance		1,302		1,199		1,022		1,761
<b>Unemployment Compensation</b>		_		_		2,290		_
Clothing Allowance		4,750		4,100		4,750		6,925
Clothing Maintenance		7,000		6,300		6,825		7,750
	\$	644,699	\$	624,442	\$	675,862	\$	874,979
Other Training & Professional Dues								
Travel	\$	_	\$	_	\$	_	\$	2,000
Tuition & Registration Fees		1,050		_		2,597		3,000
Training		40		_		_		_
Professional Dues & Subscript		1,108		_		4,102		10,000
	\$	2,197	\$	_	\$	6,699	\$	15,000
Utilities								
Brokered Gas Supply	\$	9,008	\$	10,230	\$	7,649	\$	7,879
Gas		1,282		1,363		2,428		2,155
Electricity - Cpp		33,072		30,777		30,366		31,277
Security & Monitoring System		1,630		8,191		581		16,000
	\$	44,992	\$	50,560	\$	41,025	\$	57,311
Contractual Services Professional Services	\$	302,704	\$	340,314	\$	373,921	\$	400,000
	į.		Ą	340,314	ڔ		Ļ	400,000
Country Software Postel		208		1 000		357		2.000
Computer Software Rental		1,800		1,800		1,800		3,000



### **Expenditures (Continued)**

	 2021 Actual		2022 Actual		2023 Unaudited		2024 Budget
Other Contractual	_		1,200		1,200		2,300
Credit Card Processing Fees	1,144		1,293		1,082		2,000
	\$ 305,857	\$	344,607	\$	378,360	\$	407,300
Materials & Supplies							
Computer Software	\$ _	\$	1,200	\$	_	\$	_
Hardware & Small Tools	161		296		39		1,500
Small Equipment	5,278		6,195		4,281		5,000
Hygiene And Cleaning Supplies	18,974		22,265		7,365		15,000
Medical Supplies	127,095		141,150		122,915		135,000
Other Supplies	32,177		21,821		47,085		35,000
Safety Equipment	6,719		2,319		17,381		15,000
Special Events Supplies	_		_		_		5,000
Just In Time Office Supplies	1,244		2,109		658		2,000
	\$ 191,647	\$	197,355	\$	199,724	\$	213,500
Maintenance							
Maintenance Contracts	\$ 301	\$	4,590	\$	5,248	\$	7,500
Computer Software Maintenance	 _		1,080		_		_
	\$ 301	\$	5,670	\$	5,248	\$	7,500
Interdepart Service Charges							
Charges From Telephone Exch	\$ 66,603	\$	4,397	\$	3,089	\$	5,073
Charges From Radio Comm System	25,092		14,766		24,825		27,456
Charges From Print & Repro	8,367		13,833		11,795		14,050
Charges From Central Storeroom	1,438		1,410		1,909		2,116
Charges From M.V.M.	 76,770		93,125		119,238		109,047
	\$ 178,269	\$	127,531	\$	160,856	\$	157,742
	\$ 2,859,355	\$	2,798,445	\$	2,966,223	\$	3,754,933
Revenues							
	 2021 Actual		2022 Actual		2023 Unaudited		2024 Budget
Charges For Services	\$ 67,839	\$	52,187	\$	34,169	\$	80,000
Miscellaneous	63,983		3,109		921		_
	\$ 131,823	\$	55,296	\$	35,090	\$	80,000
		_		_		_	



Budget 2023	No. of Employees  December 2023	Budget 2024	-
36	28	28	FULLTIME
0	0	5	VACANT FULL TIME
36	28	33	TOTAL FULL TIME
			=
11	6	6	PART TIME
0	0	5	VACANT PART TIME
11	6	11	TOTAL PART TIME
			=
47	34	44	TOTAL DIVISION



#### DIVISION OF CORRECTION

#### Corrections Liaison Lisa Scafidi

**Mission Statement:** To provide for the constitutional and physically responsible incarceration of persons under the care of the Criminal Justice System.

**Summary:** The City of Cleveland and Cuyahoga County entered into an agreement transferring all Cleveland jail operations to the County Sheriff. The County Sheriff provides all prisoner services. The Division of Correction continues to monitor the process to ensure compliance with the negotiated terms of the contract between the City and County and ensure the County provides the level of services required by the Agreement and Ohio Administrative code chapter 5120:1-8 "minimum standards for jails in Ohio", and validates County invoices for services provided.

**Key Programs:** Daily Prisoner Population Audit, Invoice Review and Processing

	0.4.4.14.1	Historic Data							
	Output Metric	2021	2022	2023					
1	# Inmates received from County Fiscal for verification	10,008	8,322	8,737					
2	# Inmates verified as "Cleveland" inmates for payment	7,644	6,031	6,154					
3	# Inmate days received from County Fiscal for verification	55,988	47,012	54,261					
4	# Inmate days approved for payment – per diem	25,033	22,050	23,167					
5	Savings from billing reconciliations (\$)	\$3,064,545	\$2,471,238	\$3,078,306					





# DIVISION OF CORRECTION

		Actual		2022 Actual		2023 Unaudited		2024 Budget
Salaries and Wages								
Full Time Permanent	\$	109,363	\$	139,784	\$	147,196	\$	153,290
Part-Time Permanent		4,395		_		_		_
Longevity		575		1,500		1,500		1,500
Wage Settlements		220		_		_		_
Vacation Conversion		_		_		3,503		_
Bonus Incentive		_		2,000		_		_
Overtime		293				543		_
	\$	114,847	\$	143,284	\$	152,741	\$	154,790
Benefits								
Hospitalization	\$	17,627	\$	24,609	\$	24,179	\$	29,358
Prescription		3,901		4,473		5,076		6,061
Dental		951		1,047		1,022		1,055
Vision Care		149		182		184		216
Public Employees Retire System		16,484		19,780		20,889		21,881
Fica-Medicare		1,580		1,997		2,131		2,244
Workers' Compensation		78,794		315,318		43,018		92,346
Life Insurance		67		89		75		110
	\$	119,551	\$	367,495	\$	96,574	\$	153,271
Contractual Services	÷	774 220	۲	424.520	۲	624 542	۲	750,000
Medical Services	\$	774,229	\$	434,539	\$	624,543	\$	750,000
Other Contractual	\$	3,000,000 <b>3,774,229</b>	\$	4,030,000 <b>4,464,539</b>	\$	2,374,000 <b>2,998,543</b>	_	3,000,000 <b>3,750,000</b>
Materials & Supplies	ş	3,774,229	ş	4,404,559	ş	2,770,743	\$	3,750,000
Office Supplies	\$	_	\$	414	\$	_	\$	1,000
	\$	_	\$	414	\$	_	\$	1,000
Interdepart Service Charges								
Charges From Print & Repro	\$	840	\$	890	\$	910	\$	1,084
	\$	840	\$	890	\$	910	\$	1,084
	\$	4,009,467	\$	4,976,622	\$	3,248,769	\$	4,060,145
Revenues								
		2021 Actual		2022 Actual		2023 Unaudited		2024 Budget
Miscellaneous	\$	191,988	\$	1,746	\$	2,401	\$	_
	\$	191,988	\$	1,746	\$	2,401	\$	_

# DIVISION OF CORRECTION

Budget 2023	o. of Employees December 2023	Budget 2024	_
2	2	2	FULL TIME
0	0	0	VACANT FULL TIME
2	2	2	TOTAL FULL TIME
			=
2	2	2	TOTAL DIVISION



### PUBLIC SAFETY INSPECTOR GENERAL

#### Chief Director Karrie D. Howard

**Mission Statement:** To assist the Department of Public Safety in achieving compliance with policies, procedures, and the requirements set forth by the Consent Decree, General Police Orders, General Orders, Civil Service Rules and by planning and conducting reviews and audits.

Summary: In accordance with paragraphs 250-254 of the Consent Decree, the Public Safety Inspector General will work in the Office of the Mayor, but will report to the Director of Public Safety. The Public Safety Inspector General will serve as the lead internal investigative official within the Department of Public Safety and serves to provide an additional layer of oversight for the Department of Public Safety and its employees in an effort to eliminate and deter misconduct and inefficiency within department operations. The PSIG's primary responsibility is to conduct objective investigations and issue reports, independently or as directed by the Chief Director, which analyze, audit, inspect and evaluate compliance with the Public Safety divisions' policies, procedures and practices, including compliance with federal and state law.





# PUBLIC SAFETY INSPECTOR GENERAL

	2021 Actual	2022 Actual	023 udited	1	2024 Budget
Salaries and Wages					
Full Time Permanent	\$ 11,279	\$ _	\$ _	\$	107,998
Separation Payments	 7,218	 	 		
	\$ 18,497	\$ _	\$ _	\$	107,998
Benefits					
Hospitalization	\$ 1,201	\$ _	\$ _	\$	20,112
Prescription	384	_	_		4,248
Dental	67	_	_		780
Vision Care	8	_	_		108
Public Employees Retire System	2,835	_	_		15,122
Fica-Medicare	264	_	_		1,564
Workers' Compensation	179	_	_		_
Life Insurance	4	_	_		60
	\$ 4,942	\$ _	\$ _	\$	41,994
Other Training & Professional Dues					
Travel	\$ _	\$ _	\$ _	\$	2,000
Tuition & Registration Fees	_	_	_		3,000
Professional Dues & Subscript	_	_	_		1,000
	\$ _	\$ _	\$ _	\$	6,000
Contractual Services					
Professional Services	\$ 600	\$ _	\$ _	\$	_
Mileage (Private Auto)	_	_	_		700
	\$ 600	\$ 	\$ _	\$	700
Materials & Supplies					
Office Furniture & Equipment	\$ _	\$ _	\$ _	\$	3,750
Just In Time Office Supplies	_	_	_		1,500
	\$ _	\$ _	\$ _	\$	5,250
Interdepart Service Charges					
Charges From Print & Repro	\$ 	\$ 	\$ 	\$	500
	\$ 	\$ 	\$ 	\$	500
	\$ 24,039	\$ 	\$ 	\$	162,442



# PUBLIC SAFETY INSPECTOR GENERAL

N Budget 2023	o. of Employees December 2023	Budget 2024	-
2	0	0	<b>FULL TIME</b>
0	0	1	VACANT FULL TIME
2	0	1	TOTAL FULL TIME
			_
2	0	1	TOTAL DIVISION

#### DEPARTMENT OF JUSTICE

Chief Dornat D, Drummond

**Mission Statement:** To account for expenses directly related to the Consent Decree in the areas of recruiting, training, independent monitor review, additional personnel and information technology needs.

Summary: In addition to the Divisions of Office of Professional Standards, Police Review Board, Community Police Commission, and the Police Inspector General, the Consent Decree also requires additional functions that include: recruiting, training, independent monitor review, additional personnel and information technology needs. The recruitment plan will include specific strategies for attracting a diverse group of applicants, including officers that are familiar with the different neighborhoods of Cleveland, who possess strategic thinking and problem solving skills, emotional maturity, interpersonal skills, and the ability to collaborate with a diverse cross-section of the community (Paragraph 304). The Division of Police will ensure all officers receive adequate training to understand: (a) how to police effectively and safely in accordance with policies; and (b) the requirements of the Consent Decree, Ohio Law, and the Constitution and laws of the Unites States (Paragraph 269). An independent monitor jointly selected by the City of Cleveland and the Department of Justice will serve as an agent of the court to assess and report whether the requirements of the Consent Decree have been implemented, and whether this implementation is resulting in constitutional and effective policing, professional treatment of individuals, and increased community trust of the Division of Police (Paragraph 350).

Key Programs: IT Collection/ Tracking/ Reporting; Recruitment Planning; Training



# DEPARTMENT OF JUSTICE

		2021 Actual		2022 Actual		2023 Unaudited		2024 Budget
Salaries and Wages								
Full Time Permanent	\$	376,417	\$	398,978	\$	347,780	\$	320,475
Part-Time Permanent		80,801		_		_		_
Uniformed Personnel		253,908		105,588		357,124		515,360
Uniformed Overtime		458,677		398,559		543,584		159,121
Longevity		1,975		2,275		2,350		2,350
Vacation Conversion		10,421		_		3,231		_
Separation Payments		6,819		106,491		47,460		_
Bonus Incentive		_		6,000		8,032		_
Overtime		2,533		66		475		4,000
	\$	1,191,550	\$	1,017,957	\$	1,310,035	\$	1,001,306
Benefits								
Hospitalization	\$	80,636	\$	111,391	\$	536,367	\$	142,120
Prescription		16,746		19,237		24,599		27,467
Dental		3,390		2,794		4,589		4,326
Vision Care		628		526		677		756
Public Employees Retire System		67,455		56,550		48,708		45,424
Police & Firemens Disab & Pens		139,174		100,845		172,342		131,982
Fica-Medicare		17,095		14,508		18,768		14,523
Workers' Compensation		9,903		9,323		12,375		14,430
Life Insurance		355		289		311		445
Clothing Allowance		1,200		133		_		1,200
Clothing Maintenance		2,400		2,400		_		2,400
	\$	338,983	\$	317,996	\$	818,736	\$	385,073
Other Training & Professional Dues								
Travel	\$	_	\$	11,719	\$	12,641	\$	18,850
Tuition & Registration Fees		4,565		21,397		15,782		37,050
Professional Dues & Subscript					_		_	500
Control to al Constant	\$	4,565	\$	33,116	\$	28,423	\$	56,400
Contractual Services Professional Services	\$	255,000	\$	15,784	\$	_	\$	530,900
Mileage (Private Auto)	Ţ	233,000	Ţ	13,704	7	_	7	1,000
Advertising And Public Notice		75		297				1,000
Program Promotion		2,503		4,386		4,469		22,780
Parking In City Facilities		660		660		605		22,700
Other Contractual		1,063,519		1,143,593		728,284		— 2,619,839
Other Contractual	\$	1,321,758	\$	1,164,721	\$	733,358	Ċ	3,174,519
Materials & Supplies	¥	1,341,730	Ą	1,104,721	Þ	133,330	\$	3,17 <del>4</del> ,313
Office Supplies	\$	_	\$	_	\$	3,725	\$	_

# DEPARTMENT OF JUSTICE

### **Expenditures (Continued)**

	 2021 Actual	 2022 Actual	 2023 Unaudited	 2024 Budget
Computer Software	_	_	_	10,900
Special Events Supplies	45	146	1,325	15,000
Just In Time Office Supplies	_	_	1,945	6,500
	\$ 45	\$ 146	\$ 6,995	\$ 32,400
Maintenance				
Maintenance Contracts	\$ 375,713	\$ 156,754	\$ 375,890	\$ _
	\$ 375,713	\$ 156,754	\$ 375,890	\$ _
Interdepart Service Charges				
Charges From Telephone Exch	\$ 4,375	\$ 2,749	\$ 2,588	\$ 3,234
Charges From Print & Repro	7,295	9,520	6,300	10,587
	\$ 11,670	\$ 12,269	\$ 8,888	\$ 13,821
	\$ 3,244,283	\$ 2,702,958	\$ 3,282,326	\$ 4,663,519
Revenues				
	 2021 Actual	 2022 Actual	 2023 Unaudited	 2024 Budget
Miscellaneous	\$ 42,365	\$ _	\$ _	\$ _
	\$ 42,365	\$ _	\$ _	\$ _

	<b>;</b>	lo. of Employees	N
-	Budget 2024	December 2023	Budget 2023
FULL TIME	2	2	8
VACANT FULL TIME	1	0	0
TOTAL FULL TIME	3	2	8
=			
UNIFORM	5	5	5
VACANT UNIFORM	0	0	0
TOTAL UNIFORM	5	5	5
-			
TOTAL DIVISION	8	7	13
-	·-	· ———	



## DIVISION OF PUBLIC WORKS ADMINISTRATION

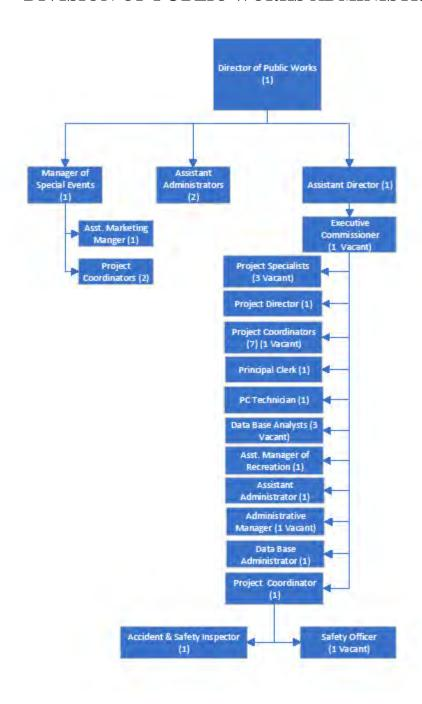
#### Director Frank Williams

**Mission Statement:** To ensure safe right-of-ways, access to public parking, clean neighborhoods, diverse sports and entertainment venues, and vibrant greenspaces by providing sustainable and proactive service delivery and recreational programming.

**Summary:** The Department is responsible for providing a number of services that ensure public spaces and programs are safe, efficient, and accessible to the residents of the City of Cleveland. The Department oversees a number of services, including traffic engineering, streets and right-of-way maintenance, curbside waste and recyclable material collection, tree maintenance, vacant properties abatement services, and sports and recreational activities. The Department also supports fee-based services, including burial/ internment services, on and off-street parking, Public Auditorium and the West Side Market, and Highland Golf Course. The Department is responsible for the maintenance of city vehicles and property. The Department is tasked with managing special events throughout the City.

**Key Programs:** Office of Administration, Operation and Support Services, and Special Events

## DIVISION OF PUBLIC WORKS ADMINISTRATION





# DIVISION OF PUBLIC WORKS ADMINISTRATION

		2021 Actual		2022 Actual		2023 Unaudited		2024 Budget
Salaries and Wages								
Full Time Permanent	\$	1,842,753	\$	1,771,758	\$	1,832,043	\$	2,001,546
Longevity		15,475		12,425		12,450		12,350
Vacation Conversion		13,630		_		21,030		_
Separation Payments		39,249		92,333		6,139		_
Bonus Incentive		_		25,000		1,000		_
Overtime		8,745		3,959		518		_
	\$	1,919,853	\$	1,905,476	\$	1,873,180	\$	2,013,896
Benefits								
Hospitalization	\$	330,152	\$	331,934	\$	293,504	\$	357,892
Prescription		68,366		63,395		60,962		69,269
Dental		17,010		15,945		12,897		12,839
Vision Care		2,934		2,496		2,270		2,584
Public Employees Retire System		274,077		250,340		259,298		276,984
Fica-Medicare		26,728		26,571		25,526		27,158
Workers' Compensation		19,315		48,691		41,124		37,000
Life Insurance		1,317		1,247		1,011		1,380
Unemployment Compensation		1,925		_		21,115		_
Clothing Allowance		400		400		400		400
Clothing Maintenance		150		150		150		150
	\$	742,374	\$	741,170	\$	718,257	\$	785,656
Other Training & Professional Dues								
Tuition & Registration Fees	\$	_	\$	_	\$	_	\$	15,000
Professional Dues & Subscript				365		16,477		2,000
Contractual Consissa	\$	_	\$	365	\$	16,477	\$	17,000
Contractual Services Professional Services	\$	598	\$	_	\$	_	\$	2,150
Parking In City Facilities	Į.	2,231	¥	2,233	Ţ	2,198	7	5,780
Insurance And Official Bonds		2,231		2,233		2,190		250
Property Rental		166,347		166,347		166,347		166,347
Other Contractual		100,547		101,412		100,547		100,547
Credit Card Processing Fees		_		101,412		_		2,000
Credit Card Processing Fees	\$	169,176	\$	269,991	\$	168,545	\$	176,527
Materials & Supplies	Ţ	109,170	Ą	209,991	۶	100,545	J	170,327
Office Supplies	\$	_	\$	_	\$	450	\$	_
Computer Hardware		_		_		_		10,000
Computer Software		_		_		_		50,000
Clothing		_		_		_		1,200
Office Furniture & Equipment		_		7,502		17,440		17,804



# DIVISION OF PUBLIC WORKS ADMINISTRATION

### **Expenditures (Continued)**

	 2021 Actual	 2022 Actual	 2023 Unaudited	 2024 Budget
Other Supplies	5,842	3,474	_	200
Special Events Supplies	_	2,000	14,802	20,000
Just In Time Office Supplies	2,973	4,059	5,736	5,200
	\$ 8,815	\$ 17,034	\$ 38,427	\$ 104,404
Interdepart Service Charges				
Charges From Telephone Exch	\$ 8,318	\$ 8,567	\$ 10,024	\$ 10,078
Charges From Print & Repro	11,691	20,392	15,815	22,677
Charges From Central Storeroom	242	659	725	1,000
Charges From M.V.M.	3,133	10,841	4,644	10,110
	\$ 23,384	\$ 40,459	\$ 31,208	\$ 43,865
Capital Outlay				
Transfer To Capital Project	\$ _	\$ 175,000	\$ _	\$ _
	\$ _	\$ 175,000	\$ _	\$ _
	\$ 2,863,603	\$ 3,149,495	\$ 2,846,096	\$ 3,141,348

#### **Revenues**

	 2021 Actual	 2022 Actual	 2023 Jnaudited	 2024 Budget
Charges For Services	\$ 36,430	\$ 39,263	\$ 43,590	\$ 70,000
Fines, Forfeitures & Settlements	_	_	153	_
Miscellaneous	137,829	18,097	42,641	20,000
Sale Of City Assets	_	_	416,600	_
	\$ 174,259	\$ 57,360	\$ 502,985	\$ 90,000

Budget 2023	o. of Employees December 2023	Budget 2024	-
36	23	23	FULL TIME
0	0	3	VACANT FULL TIME
36	23	26	TOTAL FULL TIME
36	23	26	TOTAL DIVISION



### DIVISION OF RECREATION

#### Commissioner Samuel Gissentaner

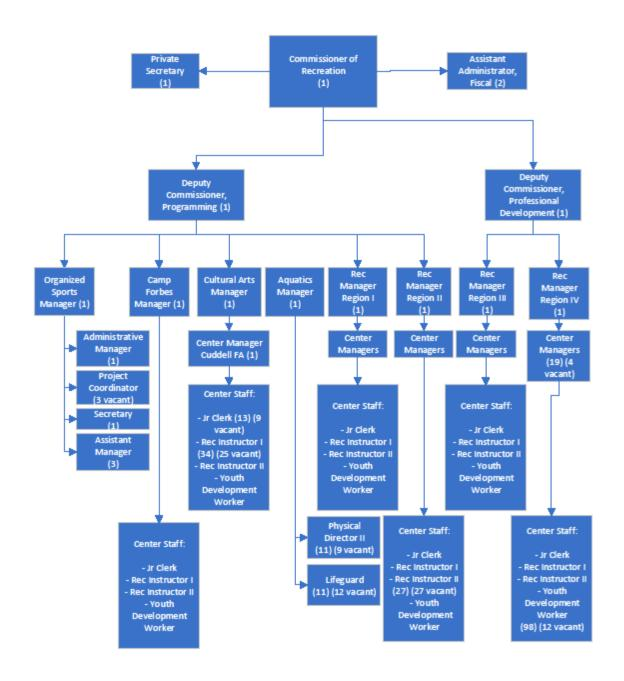
**Mission Statement:** To enrich the quality of life for patrons by developing, operating and maintaining a recreation division that continues to evolve for future generations.

**Summary:** The Division provides programs and opportunities that result in individual, community, environmental and economic benefits to the residents of the City of Cleveland. Through participation, individuals experience personal growth and development, enhance their self-esteem, reduce stress, and cultivate their inner creativity while strengthening social bonds, connecting families and neighborhoods in addition to striving for ethnic and cultural harmony.

**Key Programs:** Organized Sports, Aquatics, Cultural Arts, Meal Program, Youth Development Program

	O 4 4 M 4 :	Historic Data							
	Output Metric	2021	2022	2023					
1	Admittances (# of visitors)	160,984	326,331	481,561					
2	Organized Program Participation – Run by the City (# of participants)	22,403	33,856	47,075					
3	Total Lifeguards	62	72	60					
4	Summer Camp Attendance	470	575	720					
5	Summer Arts Programs	-	-	4,245					

### DIVISION OF RECREATION





# DIVISION OF RECREATION

		2021 Actual		2022 Actual		2023 Unaudited		2024 Budget
Salaries and Wages								
Full Time Permanent	\$	4,922,503	\$	4,488,557	\$	4,436,245	\$	5,241,712
Seasonal		525,851		989,399		1,198,001		1,130,000
Part-Time Permanent		1,218,600		1,622,976		1,923,312		1,332,351
Injury Pay		9,161		2,942		_		_
Longevity		31,550		28,625		31,575		38,675
Wage Settlements		151		_		_		_
Vacation Conversion		45,160		_		33,269		_
Separation Payments		156,048		41,054		58,148		30,000
Bonus Incentive		_		42,000		108,000		_
Overtime		203,082		157,566		151,147		175,000
	\$	7,112,108	\$	7,373,118	\$	7,939,697	\$	7,947,738
Benefits	÷	1 044 501	÷	000 530	÷	1 225 602	۲	1 172 021
Hospitalization	\$	1,044,581	\$	998,530	\$	1,225,603	\$	1,173,921
Prescription		221,358		195,979		201,490		242,073
Dental		51,001		43,635		38,516		41,631
Vision Care		8,253		7,067		6,650		8,304
Public Employees Retire System		1,030,253		1,025,599		1,085,907		1,104,372
Fica-Medicare		98,031		102,101		110,872		107,538
Workers' Compensation		121,850		176,072		119,197		154,000
Life Insurance		5,291		5,002		3,690		5,345
Unemployment Compensation		9,362		2,382		12,062		6,000
Clothing Allowance		4,500		4,700		5,400		400
Clothing Maintenance		1,950				900	_	150
Other Training & Burfassiana I Bura	\$	2,596,428	\$	2,561,066	\$	2,810,288	\$	2,843,734
Other Training & Professional Dues Travel	\$	20,188	\$	40,231	\$	128,171	\$	100,000
Tuition & Registration Fees	4	93,768	7		7	-	¥	570
Professional Dues & Subscript				_		_		360
Troicissional Dues & Subscript	\$	113,956	\$	40,231	\$	128,171	\$	100,930
Utilities	•	113,730	7	40,231	7	120,171	•	100,550
Brokered Gas Supply	\$	254,118	\$	524,158	\$	180,785	\$	267,800
Gas		149,777		205,988		464,001		480,000
Electricity - Cpp		1,072,312		1,155,086		1,097,862		1,131,000
Electricity - Other		92,175		123,162		109,321		115,000
Security & Monitoring System		13,872		23,555		12,692		15,000
Contractual Utilities		24,851		33,170		23,277		99,000
	\$	1,607,104	\$	2,065,119	\$	1,887,938	\$	2,107,800

# DIVISION OF RECREATION

### **Expenditures (Continued)**

		2021 Actual	 2022 Actual	 2023 Unaudited	 2024 Budget
Contractual Services					
Professional Services	\$	24,818	\$ 30,851	\$ 18,615	\$ 48,270
Mileage (Private Auto)		_	7,638	6,981	9,000
Waste Disposal Fee - Ohio EPA		681	_	_	_
Parking In City Facilities		4,981	5,193	5,964	7,840
Taxes		_	2,008	_	_
Other Contractual		2,052,430	2,153,618	2,479,039	3,659,370
Bank Service Fees		(427)	_	(1,809)	_
	\$	2,082,483	\$ 2,199,308	\$ 2,508,790	\$ 3,724,480
Materials & Supplies	·			, ,	, ,
Chemical	\$	81,463	\$ 110,902	\$ 209,165	\$ 475,000
Clothing		10,546	6,863	7,308	8,835
Small Equipment		3,946	3,808	_	83,000
Electrical Supplies		1,184	_	_	2,250
Hygiene And Cleaning Supplies		1,630	1,854	2,113	3,600
Aquatics (Pool) Supplies		19,687	999	19,611	17,000
Playground Equipment And Suppl		2,201	_	6,483	15,000
Medical Supplies		_	959	3,132	1,350
Food		11,967	27,098	25,032	25,000
Other Supplies		15,325	5,593	21,078	12,300
Arts & Crafts Supplies		33,204	39,522	46,250	35,000
Sporting Goods Supplies		97,299	66,382	57,970	150,000
Just In Time Office Supplies		4,960	5,173	7,365	8,300
	\$	283,413	\$ 269,152	\$ 405,508	\$ 836,635
Maintenance		•	·		
Maintenance Contracts	\$	2,183	\$ 2,183	\$ 2,183	\$ 3,600
Maintenance Machinery & Tools		5,020	3,450	8,000	8,000
Maintenance Fire Apparatus		4,950	6,330	6,955	7,000
Repair Parts		26,245	_	34,000	50,000
Car Washes		180	_	_	450
Maintenance Misc. Equipment		3,740	10,688	600	4,000
Maintenance Building		750	720	450	_
	\$	43,067	\$ 23,371	\$ 52,188	\$ 73,050
Interdepart Service Charges					
Charges From Telephone Exch	\$	139,775	\$ 111,947	\$ 100,526	\$ 165,070
Charges From Radio Comm System		9,274	5,671	6,474	9,491
Charges From W.P.C.		432	664	3,062	_
Charges From Print & Repro		16,948	26,366	28,927	35,000



# DIVISION OF RECREATION

### **Expenditures (Continued)**

	 2021 Actual	 2022 Actual	 2023 Unaudited	 2024 Budget
Charges From Central Storeroom	434	396	440	490
Charges From M.V.M.	157,793	209,176	201,454	185,000
Charges From Waste Collection	16,380	16,350	13,423	20,000
	\$ 341,037	\$ 370,569	\$ 354,305	\$ 415,051
	\$ 14,179,597	\$ 14,901,933	\$ 16,086,885	\$ 18,049,418
Revenues				

#### **Revenues**

	 2021 Actual	 2022 Actual	 2023 Unaudited	 2024 Budget
Grant Revenue	\$ 15,000	\$ _	\$ _	\$ _
Licenses & Permits	_	20	30	_
Miscellaneous	426,932	54,589	15,558	9,000
	\$ 441,932	\$ 54,609	\$ 15,588	\$ 9,000

r	No. of Employees	;	
Budget 2023	December 2023	Budget 2024	
130	91	91	FULLTIME
0	0	13	VACANT FULL TIME
130	91	104	TOTAL FULL TIME
	-		_
195	136	136	PART TIME
0	0	59	VACANT PART TIME
195	136	195	TOTAL PART TIME
			_
263	23	23	SEASONAL
0	0	240	VACANT SEASONAL
263	23	263	TOTAL SEASONAL
·			=
588	409	562	TOTAL DIVISION

### DIVISION OF PARKING FACILITIES

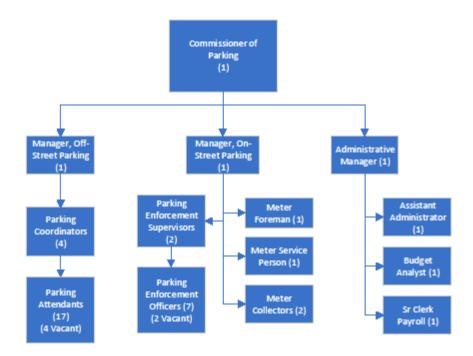
### Commissioner Kim Johnson

**Mission Statement:** To provide convenient, affordable parking options for off-street parkers in the downtown area and on-street parkers throughout the City of Cleveland.

**Summary:** The Division is responsible for the off-street operation of two (2) garages and five (5) parking lots in or near Downtown Cleveland as well as providing off-street parking for downtown workers and transient parkers seeking to do business, receive services or attend events in the Central Business District. The Division also provides equipment, services, and enforcement to promote curb turnover in order to maintain convenient on-street parking needs throughout the City of Cleveland. The Division endeavors to provide quality service to customers and to encourage participation and engagement from a dedicated staff of parking professionals as we strive to improve services through observation and the evaluation of data.

Key Programs: On-Street Parking, Off-Street Parking

		Historic Data							
	Output Metric	2021	2022	2023					
1	Willard Garage Revenue	\$1,407,018	\$1,849,431	\$2,051,127					
2	Gateway East Garage Revenue	\$1,496,125	\$2,401,769	\$2,589,819					
3	Municipal Lot Revenue	\$567,221	\$611,242	\$657,879					
4	Meter Collection Revenue	\$736,698	\$1,029,528	\$1,133,743					
5	West Side Market Parking Lots Revenue	\$226,627	\$524,513	\$583,702					





# DIVISION OF PARKING FACILITIES

	 2021 Actual	 2022 Actual	 2023 Unaudited	 2024 Budget
Salaries and Wages				
Full Time Permanent	\$ 529,457	\$ 470,386	\$ 484,049	\$ 617,394
Longevity	5,850	5,775	6,350	6,875
Separation Payments	1,143	2,179	254	_
Bonus Incentive	_	3,000	1,000	_
Overtime	_	_	4,950	5,000
	\$ 536,450	\$ 481,340	\$ 496,603	\$ 629,269
Benefits				
Hospitalization	\$ 153,812	\$ 168,426	\$ 159,648	\$ 229,414
Prescription	32,222	31,979	35,080	49,186
Dental	8,006	7,266	6,885	8,434
Vision Care	1,364	1,152	1,117	1,504
Public Employees Retire System	76,096	66,624	69,421	91,801
Fica-Medicare	7,442	6,593	6,801	8,626
Workers' Compensation	20,286	25,973	15,986	17,000
Life Insurance	673	607	501	768
Clothing Allowance	3,075	2,500	2,575	3,725
Clothing Maintenance	3,850	3,500	3,150	5,350
	\$ 306,827	\$ 314,620	\$ 301,163	\$ 415,808
Interdepart Service Charges				
Charges From Telephone Exch	\$ 7,613	\$ 6,396	\$ 6,218	\$ 10,210
Charges From Radio Comm System	29,925	19,280	27,876	37,000
Charges From Central Storeroom	_	_	76	_
Charges From M.V.M.	62,601	45,615	37,727	40,000
	\$ 100,139	\$ 71,292	\$ 71,897	\$ 87,210
	\$ 943,416	\$ 867,251	\$ 869,662	\$ 1,132,287
Revenues				
	 2021 Actual	 2022 Actual	 2023 Unaudited	 2024 Budget
Miscellaneous	\$ 36,667	\$ _	\$ _	\$ _
	\$ 36,667	\$ 	\$ _	\$ _



# DIVISION OF PARKING FACILITIES

### **COMPARISON OF STAFFING LEVEL**

Budget 2023	lo. of Employees December 2023	Budget 2024	_
14	12	12	FULL TIME
0	0	2	VACANT FULL TIME
14	12	14	TOTAL FULL TIME
14	12	14	TOTAL DIVISION



Commissioner Thomas A. Nagel

**Mission Statement:** To provide building maintenance service to the City of Cleveland general fund and minor enterprise facilities by implementing best practices for cleaning, maintaining and operating a public facility.

**Summary:** The Division provides planned, reactive and emergency maintenance and repairs to nearly 200 facilities and custodial housekeeping services to 24 buildings. Summer facilities readiness activities includes outdoor pools, spray playgrounds and drinking fountains.

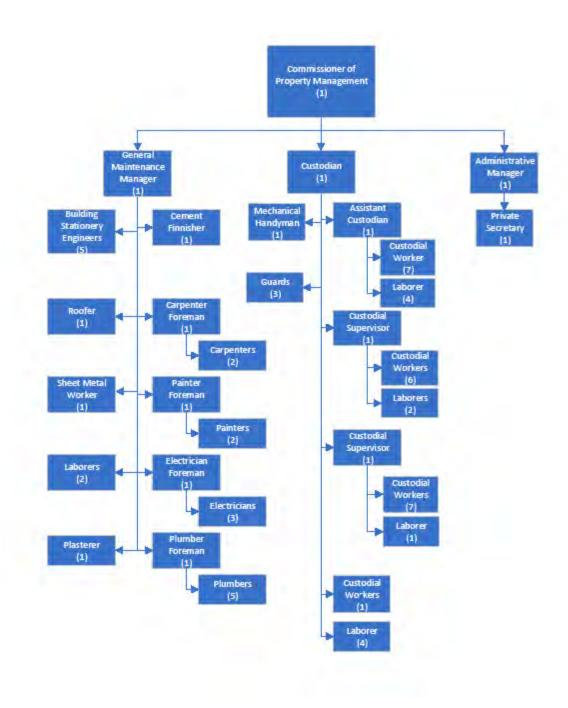
Key Programs: Citywide facilities management, general maintenance, custodial

	0.4.4.14.1	Historic Data							
	Output Metric	2021	2022	2023*					
1	Service Requests, Received/Completed	N/A	1,670 / 1,034	1,968 / 1,181					
2	Work Orders, Issued/Completed	N/A	1,551 / 1,308	2,486 / 2,216					
3	Capital Maintenance Number Contracts / Money Utilized	N/A	6 / \$1,715,187	6 / \$2,930,750					
4	Staffing % of Budgeted	N/A	92%	97%					

<sup>\*</sup>As of 9/30/23

# 251

## DIVISION OF PROPERTY MANAGEMENT





		2021 Actual		2022 Actual		2023 Unaudited		2024 Budget
Salaries and Wages								
Full Time Permanent	\$	4,026,112	\$	4,239,648	\$	4,210,122	\$	4,686,593
Part-Time Permanent		34,401		_		_		_
Injury Pay		_		12,813		_		_
Longevity		24,100		25,525		25,100		27,900
Wage Settlements		30		_		_		_
Vacation Conversion		17,408		_		4,149		_
Separation Payments		5,839		93,186		43,605		20,000
Bonus Incentive		_		26,000		7,000		_
Overtime		346,639		444,083		422,141		350,000
	\$	4,454,529	\$	4,841,255	\$	4,712,118	\$	5,084,493
Benefits								
Hospitalization	\$	722,215	\$	709,532	\$	748,904	\$	934,341
Prescription		149,036		159,399		158,084		194,810
Dental		37,139		36,424		32,841		35,145
Vision Care		6,138		5,667		5,526		6,688
Public Employees Retire System		622,905		659,892		653,000		671,486
Fica-Medicare		61,225		67,278		65,447		65,965
Workers' Compensation		45,545		59,111		149,305		105,000
Life Insurance		2,956		3,064		2,576		3,755
Unemployment Compensation		1,523		513		_		2,000
Clothing Allowance		4,530		5,350		5,400		13,175
Tool Insurance		800		1,000		1,000		_
Clothing Maintenance		7,425		8,200		7,975		7,625
Automoible Maintenance Allow		_		_		_		600
	\$	1,661,436	\$	1,715,429	\$	1,830,057	\$	2,040,590
Other Training & Professional Dues								
Tuition & Registration Fees	\$	_	\$	_	\$	1,375	\$	10,000
Professional Dues & Subscript				68				650
Hailtai	\$	_	\$	68	\$	1,375	\$	10,650
<b>Utilities</b> Brokered Gas Supply	\$	22,371	\$	44,226	\$	24,386	\$	47,210
Gas	*	9,293	¥	13,095	7	26,950	¥	28,000
Electricity - Cpp		503,529		515,707		551,409		575,000
Electricity - Other		2,438		3,585		3,535		4,079
Steam		773,851		1,245,862		1,301,238		1,390,500
Seam	\$	1,311,482	\$	1,822,475	\$	1,907,518	\$	2,044,789
Contractual Services	•	1,311,702	¥	1,022,713	Ţ	1,201,310	7	2,077,103
Professional Services	\$	11,454	\$	2,100	\$	17,640	\$	7,396



## **Expenditures (Continued)**

	 2021 Actual	 2022 Actual	 2023 Unaudited	 2024 Budget
Mileage (Private Auto)	_	739	_	_
Security Services	31,056	67,141	41,995	75,000
Parking In City Facilities	3,769	4,969	5,283	3,600
Other Contractual	_	7,260	_	2,103
	\$ 46,278	\$ 82,209	\$ 64,918	\$ 88,099
Materials & Supplies				
Chemical	\$ 9,000	\$ 25,032	\$ 15,000	\$ 4,500
Clothing	12,850	19,824	25,000	6,000
Hardware & Small Tools	10,000	_	3,329	1,000
Office Furniture & Equipment	_	_	_	90,000
Electrical Supplies	30,000	30,000	_	35,000
Hygiene And Cleaning Supplies	65,000	113,402	171,713	160,000
Painting Equipment & Supplies	3,302	3,100	4,000	_
Heating And Air Filters	11,000	20,000	_	5,000
Medical Supplies	_	_	_	800
Other Supplies	965	1,327	1,170	_
Safety Equipment	3,144	_	3,659	30,000
Just In Time Office Supplies	1,174	653	18,632	1,750
Building Maintenance Supplies	24,163	3,999	_	160,000
	\$ 170,597	\$ 217,337	\$ 242,503	\$ 494,050
Maintenance				
Maintenance Contracts	\$ 40,000	\$ _	\$ _	\$ 2,500
Maintenance Machinery & Tools	70,371	47,993	15,000	102,417
Maintenance Fire Apparatus	_	72,673	3,000	63,581
Repair Parts	2,495	_	_	_
Maintenance Building	 29,872	55,489	 58,532	 8,100
	\$ 142,738	\$ 176,155	\$ 76,532	\$ 176,598
Interdepart Service Charges	52.671	45.04.4	50.061	07.000
Charges From Telephone Exch	\$ 52,671	\$ 45,014	\$ 59,061	\$ 97,000
Charges From Radio Comm System	17,753	11,779	47,981	53,065
Charges From Water	_	_	_	500
Charges From W.P.C.	_	_	243	900
Charges From Print & Repro	3,405	4,867	4,169	5,415
Charges From Central Storeroom	320	234	175	195
Charges From M.V.M.	130,944	161,480	128,713	120,000
Charges From Waste Collection	 2,346	 2,185	2,162	 5,000
	\$ 207,439	\$ 225,559	\$ 242,504	\$ 282,075
	\$ 7,994,500	\$ 9,080,487	\$ 9,077,524	\$ 10,221,344



### **Revenues**

	 2021 Actual	 2022 Actual	 2023 Unaudited	 2024 Budget
Charges For Services	\$ 77,258	\$ 73,473	\$ 64,316	\$ 77,248
Miscellaneous	1,278,097	65,161	1,310,339	1,300,000
	\$ 1,355,355	\$ 138,634	\$ 1,374,655	\$ 1,377,248

### **COMPARISON OF STAFFING LEVEL**

		No. of Employees	N
_	Budget 2024	December 2023	Budget 2023
FULLTIME	63	63	71
VACANT FULL TIME	5	0	0
TOTAL FULL TIME	68	63	71
_			
TOTAL DIVISION	68	63	71



### Commissioner Toi Porch

**Mission Statement:** To ensure the safety and upkeep of parks, trees, gardens, vacant properties and cemeteries within the City of Cleveland and its various neighborhoods.

**Summary:** The Division is responsible for tasks focused on preserving the beauty, safety, and functionality of various public areas such as park, cemeteries, greenhouse, urban forestry and vacant lot/structures. Activities include cleaning, mowing and landscaping to maintain visually appealing and safe grounds. The dedicated maintenance staff plays a crucial role in sustaining these community spaces, ensuring they remain pleasant and accessible for everyone.

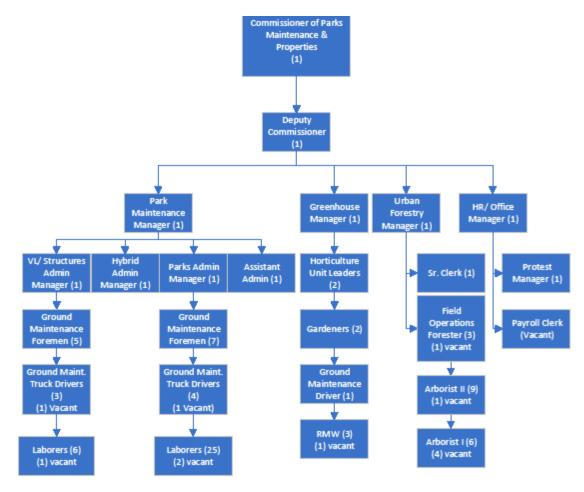
**Key Programs:** Horticulture, Mall & Gardens, Vacant Property Cutting and Cleaning, Park Ground Maintenance, Urban Forestry Preservation, Athletic Field Maintenance

	Ontrod Matri	Historic Data						
	Output Metric	2021	2022	2023				
1	Trees removed	1,035	1,179	1,335				
2	Trees pruned	3,433	2,105	1,466				
3	New trees planted	1,246	350	15				
4	Stumps grinded	338	162	22				
5	Vacant lots serviced	-	27,039	24,864				
6	Vacant structures serviced	2,550	3,555	4,136				
7	Illegal dump sites serviced (Winter)	233	110	6,275				

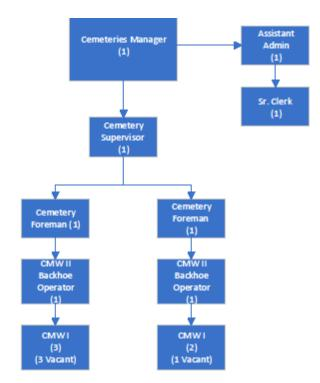
#### **Cemeteries**

	Outunt Mathia	Historic Data						
	Output Metric	2021	2022	2023				
1	Internments Performed	1,511	1,316	1,142				
2	Headstones Set	1,005	1,004	723				
3	Service Requests Completed	1,673	1,158	1,588				





### **Cemeteries:**





Seasonal         1,957,048         1,697,852         1,709,001         1,817,320           Longevity         36,259         36,950         35,925         41,025           Wage Settlements         11         351         100         —           Vacation Conversion         2,168         —         7,364         —           Separation Payments         13,252         53,694         63,283         44,428           Bonus Incentive         50         13,500         10,00         —           Overtime         204,477         611,656         401,822         35,000           Overtime         204,477         611,656         401,822         35,000           Post         7,799,755         7,333,029         8,046,265         7,839,685           Benefits         7,799,757         7,133,029         8,046,265         7,839,685           Prescription         267,629         251,761         240,615         252,739           Dental         50,600         5,000         43,258         43,489           Prescription         2,958         8,311         7,414         58,24           Public Employees Retire System         1,093,833         1,020,81         59,61         661,290	•		2021 Actual		2022 Actual		2023 Unaudited		2024 Budget
Full Time Permanent         \$ 5,866,277         \$ 4,929,025         \$ 4,620,872         \$ 5,606,012           Seasonal         1,957,048         1,697,852         1,709,000         1,817,320           Longevity         36,250         36,595         35,595         41,025           Wage Settlements         11         351         100         ————————————————————————————————————	Salaries and Wages								
Longevity         36,25         36,950         35,955         41,022           Wage Settlements         11         351         100         ————————————————————————————————————	Full Time Permanent	\$	5,586,277	\$	4,929,025	\$	4,620,872	\$	5,606,912
Wage Settlements         11         351         100         ————————————————————————————————————	Seasonal		1,957,048		1,697,852		1,709,900		1,817,320
Vacation Conversion         2,168         —         7,364         —           Separation Payments         13,252         53,694         63,283         44,428           Bonus Incentive         500         13,500         1,000         —           Overtime         20,447         61,655         40,822         35,000           Bonefits         7,799,953         7,734,020         \$ 1,600,000         \$ 1,260,466           Prescription         267,629         22,1761         240,615         \$ 25,73,900           Dental         5,9568         5,170         43,260         \$ 3,480           Vision Care         9,958         8,311         7,441         \$ 3,224           Public Employees Retire System         1,033,833         1,002,891         94,677         1,070,834           Fica-Medicare         1,093,833         1,002,891         94,677         1,070,834           Fica-Medicare         1,093,833         1,002,891         94,677         1,007,834           Unimployment Compensation         174,656         3,473,81         585,619         661,290           Unimployment Compensation         7,176         2,447         1,417         1,510,00           Clothing Allowance         5,372 <td< td=""><td>Longevity</td><td></td><td>36,250</td><td></td><td>36,950</td><td></td><td>35,925</td><td></td><td>41,025</td></td<>	Longevity		36,250		36,950		35,925		41,025
Separation Payments         13,252         53,694         63,283         44,428           Bonus Incentive         50         13,500         1,000         ————————————————————————————————————	Wage Settlements		11		351		100		_
Bonus Incentive         500         13,500         1,000	Vacation Conversion		2,168		_		7,364		_
Overtime         204,447         611,656         40,182         350,000           Benefits         Frescription         2,779,957         5,12,530,02         1,469,079         5,1264,666           Prescription         267,622         251,761         240,615         257,379         6           Dental         59,968         8,311         7,441         8,522         1,000,000         1,00	Separation Payments		13,252		53,694		63,283		44,428
Benefits         Formation (Continuing Agreement Continuing Con	Bonus Incentive		500		13,500		1,000		_
Place   Plac	Overtime		204,447		611,656		401,822		350,000
Prescription		\$	7,799,953	\$	7,343,029	\$	6,840,265	\$	7,859,685
Prescription         267,629         251,761         240,615         257,839           Dental         59,968         51,704         43,258         43,487           Vision Care         9,958         8,311         7,441         8,524           Public Employees Retire System         1,093,833         1,020,891         946,778         1,070,834           Fica-Medicare         108,900         101,997         95,421         99,811           Workers' Compensation         174,656         347,381         585,619         661,290           Life Insurance         4,836         4,329         3,374         473,00           Unemployment Compensation         71,163         244,749         144,791         145,000           Clothing Allowance         5,000         5,000         6,800         5,000           Clothing Maintenance         13,725         12,900         11,005         13,875           Other Training & Professional Dues         7         7         7         7         13,700         13,705         13,704         \$ 25,000           Utilities         8         7         7         7         7         7         13,704         \$ 25,000           Utilities         9         7	Benefits								
Dental         59,968         51,704         43,258         43,887           Vision Care         9,958         8,311         7,441         8,524           Public Employees Retire System         1,093,833         1,020,891         946,778         1,070,834           Fica-Medicare         108,900         101,997         95,421         99,811           Workers' Compensation         174,656         347,381         585,619         661,290           Life Insurance         4,836         4,329         3,374         4,730           Unemployment Compensation         71,163         244,749         144,791         145,000           Clothing Allowance         5,000         5,000         6,800         5,000           Clothing Maintenance         5,000         5,000         6,800         5,000           Clothing Maintenance         5,700         17,500         11,000         13,875           Tuition & Registration Fees         5         7         175         13,784         25,000           William         5         7         175         13,784         25,000           Gas         7         7         175         13,784         25,000           Gas         27,179 <td< td=""><td>Hospitalization</td><td>\$</td><td>1,277,457</td><td>\$</td><td>1,253,024</td><td>\$</td><td>1,469,079</td><td>\$</td><td>1,264,466</td></td<>	Hospitalization	\$	1,277,457	\$	1,253,024	\$	1,469,079	\$	1,264,466
Vision Care         9,958         8,311         7,441         8,524           Public Employees Retire System         1,093,833         1,020,891         946,778         1,070,834           Fica-Medicare         108,900         101,997         95,421         99,811           Workers' Compensation         174,656         347,331         585,619         661,290           Life Insurance         4,836         4,329         3,374         4,730           Unemployment Compensation         71,163         244,749         144,791         145,000           Clothing Allowance         35,707         32,200         29,250         28,525           Tool Insurance         5,000         5,000         6,800         5,000           Clothing Maintenance         13,725         12,900         11,050         3,762,938           Clothing Maintenance         3,722,832         3,334,246         3,583,475         3,602,938           Clothing Maintenance         5         70         175         13,784         25,000           Clothing Maintenance         5         70         175         13,785         3,602,938           Utilities         8         70         175         13,784         25,000 <t< td=""><td>Prescription</td><td></td><td>267,629</td><td></td><td>251,761</td><td></td><td>240,615</td><td></td><td>257,396</td></t<>	Prescription		267,629		251,761		240,615		257,396
Public Employees Retire System         1,093,833         1,020,891         946,778         1,070,834           Fica-Medicare         108,900         101,997         95,421         99,811           Workers' Compensation         174,656         347,381         585,619         661,290           Life Insurance         4,836         4,329         3,374         4,730           Unemployment Compensation         71,163         244,749         144,791         145,000           Clothing Allowance         35,707         32,200         29,250         28,525           Tool Insurance         5,000         5,000         6,800         5,000           Clothing Maintenance         13,725         12,900         11,050         13,875           Tuition & Registration Fees         \$ 70         \$ 175         \$ 13,784         \$ 25,000           William         \$ 70         \$ 175         \$ 13,784         \$ 25,000           Gas         27,179         31,962         81,555         85,000           Gas         27,179         31,962         81,555         85,000           Electricity - Cope         492,223         470,775         476,520         495,000           Electricity - Other         30,657         3,8	Dental		59,968		51,704		43,258		43,487
Fica-Medicare         108,900         101,997         95,421         99,811           Workers' Compensation         174,656         347,381         585,619         661,290           Life Insurance         4,836         4,329         3,374         4,730           Unemployment Compensation         71,163         244,749         144,791         145,000           Clothing Allowance         35,707         32,200         29,250         28,525           Tool Insurance         5,000         5,000         6,000         5,000           Clothing Maintenance         13,725         12,900         11,050         13,875           Clothing Allowance         3,122,832         3,334,246         3,583,475         3,602,938           Other Training & Professional Dues         5         70         175         13,784         25,000           Tuition & Registration Fees         5         70         175         13,784         25,000           Gas         27,179         31,962         81,555         85,000           Gas         27,179         31,962         81,555         85,000           Electricity - Cup         492,223         470,775         476,520         495,000           Steam         11,	Vision Care		9,958		8,311		7,441		8,524
Workers' Compensation         174,656         347,381         585,619         661,290           Life Insurance         4,836         4,329         3,374         4,730           Unemployment Compensation         71,163         244,749         144,791         145,000           Clothing Allowance         35,707         32,200         29,250         28,525           Tool Insurance         5,000         5,000         6,800         5,000           Clothing Maintenance         13,725         12,900         11,050         13,827           Clothing Mercessional Dues         \$ 70         175         13,784         \$ 25,000           Tuition & Registration Fees         \$ 70         175         13,784         \$ 25,000           Willities         \$ 70         175         13,784         \$ 25,000           Gas         27,179         31,962         81,555         85,000           Gas         27,179         31,962         81,555         85,000           Electricity - Cpp         492,223         470,775         476,520         495,000           Steam         11,210         12,515         13,924         14,780           Security & Monitoring System         763         3,081         4,108 <td>Public Employees Retire System</td> <td></td> <td>1,093,833</td> <td></td> <td>1,020,891</td> <td></td> <td>946,778</td> <td></td> <td>1,070,834</td>	Public Employees Retire System		1,093,833		1,020,891		946,778		1,070,834
Life Insurance         4,836         4,329         3,374         4,730           Unemployment Compensation         71,163         244,749         144,791         145,000           Clothing Allowance         35,707         32,200         29,250         28,525           Tool Insurance         5,000         5,000         6,800         5,000           Clothing Maintenance         13,725         12,900         11,050         13,787           Clothing & Professional Dues         \$ 70         175         13,784         25,000           Tuition & Registration Fees         \$ 70         175         13,784         25,000           Utilities         8         27,179         31,962         81,555         85,000           Gas         27,179         31,962         81,555         85,000           Electricity - Cpp         492,223         470,775         476,520         495,000           Steam         11,210         12,515         13,924         14,781           Security & Monitoring System         763         3,081         4,108         4,108           Contractual Services         \$ 616,877         652,655         656,709         686,042	Fica-Medicare		108,900		101,997		95,421		99,811
Unemployment Compensation         71,163         244,749         144,791         145,000           Clothing Allowance         35,707         32,200         29,250         28,525           Tool Insurance         5,000         5,000         6,800         5,000           Clothing Maintenance         13,725         12,900         11,050         13,875           Sa,122,832         3,334,246         3,583,475         3,602,938           Other Training & Professional Dues           Tuition & Registration Fees         5         70         175         13,784         25,000           Willities           Brokered Gas Supply         5         54,844         95,857         41,281         45,000           Gas         27,179         31,962         81,555         85,000           Electricity - Copp         492,223         470,775         476,520         495,000           Electricity - Other         30,657         38,465         39,322         42,184           Security & Monitoring System         763         3,081         4,108         4,108           Contractual Services         5         651,6877         652,655         656,709         686,042	Workers' Compensation		174,656		347,381		585,619		661,290
Clothing Allowance         35,707         32,200         29,250         28,525           Tool Insurance         5,000         5,000         6,800         5,000           Clothing Maintenance         13,725         12,900         11,050         13,875           \$ 3,122,832         \$ 3,334,246         \$ 3,583,475         \$ 3,602,938           Other Training & Professional Dues           Tuition & Registration Fees         \$ 70         \$ 175         \$ 13,784         \$ 25,000           \$ 70         \$ 175         \$ 13,784         \$ 25,000         \$ 25,000           Willities         \$ 70         \$ 175         \$ 13,784         \$ 25,000	Life Insurance		4,836		4,329		3,374		4,730
Tool Insurance         5,000         5,000         6,800         5,000           Clothing Maintenance         13,725         12,900         11,050         13,875           S 3,122,832         3,334,246         3,583,475         \$ 3,602,938           Other Training & Professional Dues           Tuition & Registration Fees         \$ 70         175         \$ 13,784         \$ 25,000           \$ 70         175         \$ 13,784         \$ 25,000         \$ 25,000           Utilities         8         70         \$ 95,857         \$ 41,281         \$ 45,000         \$ 30,000           Gas         27,179         31,962         81,555         85,000         \$ 495,000         \$ 495,000         \$ 495,000         \$ 495,000         \$ 495,000         \$ 495,000         \$ 495,000         \$ 476,520         \$ 495,000         \$ 495	Unemployment Compensation		71,163		244,749		144,791		145,000
Clothing Maintenance         13,725         12,900         11,050         13,875           S 3,122,832         3,334,246         \$ 3,583,475         \$ 3,602,938           Other Training & Professional Dues           Tuition & Registration Fees         \$ 70         \$ 175         \$ 13,784         \$ 25,000           \$ 70         \$ 175         \$ 13,784         \$ 25,000         \$ 175         \$ 13,784         \$ 25,000           Utilities         Brokered Gas Supply         \$ 54,844         \$ 95,857         \$ 41,281         \$ 45,000         \$ 45,000         \$ 50,000         \$ 63         \$ 27,179         31,962         81,555         85,000         \$ 85,000         \$ 65,000         \$ 476,520         495,000         \$ 495,000         \$ 476,520         495,000         \$ 405,000 </td <td>Clothing Allowance</td> <td></td> <td>35,707</td> <td></td> <td>32,200</td> <td></td> <td>29,250</td> <td></td> <td>28,525</td>	Clothing Allowance		35,707		32,200		29,250		28,525
Sand Sand Sand Sand Sand Sand Sand Sand	Tool Insurance		5,000		5,000		6,800		5,000
Other Training & Professional Dues           Tuition & Registration Fees         \$ 70         \$ 175         \$ 13,784         \$ 25,000           Willities           Brokered Gas Supply         \$ 54,844         \$ 95,857         \$ 41,281         \$ 45,000           Gas         27,179         31,962         81,555         85,000           Electricity - Cpp         492,223         470,775         476,520         495,000           Steam         11,210         12,515         13,924         14,750           Security & Monitoring System         763         3,081         4,108         4,108           Contractual Services         \$ 616,877         \$ 652,655         \$ 656,709         \$ 686,042           Professional Services         \$ -         \$ 20,517         \$ 3,000         \$ 12,176	Clothing Maintenance		13,725		12,900		11,050		13,875
Tuition & Registration Fees         \$ 70         \$ 175         \$ 13,784         \$ 25,000           Utilities           Brokered Gas Supply         \$ 54,844         \$ 95,857         \$ 41,281         \$ 45,000           Gas         27,179         31,962         81,555         85,000           Electricity - Cpp         492,223         470,775         476,520         495,000           Electricity - Other         30,657         38,465         39,322         42,184           Steam         11,210         12,515         13,924         14,750           Security & Monitoring System         763         3,081         4,108         4,108           Contractual Services         \$ 616,877         652,655         656,709         686,042           Professional Services         \$ -         \$ 20,517         \$ 3,000         \$ 12,176		\$	3,122,832	\$	3,334,246	\$	3,583,475	\$	3,602,938
Utilities         \$ 70         \$ 175         \$ 13,784         \$ 25,000           Brokered Gas Supply         \$ 54,844         \$ 95,857         \$ 41,281         \$ 45,000           Gas         27,179         31,962         81,555         85,000           Electricity - Cpp         492,223         470,775         476,520         495,000           Electricity - Other         30,657         38,465         39,322         42,184           Steam         11,210         12,515         13,924         14,750           Security & Monitoring System         763         3,081         4,108         4,108           Contractual Services         \$ 616,877         \$ 652,655         \$ 656,709         \$ 686,042           Professional Services         \$ -         \$ 20,517         \$ 3,000         \$ 12,176	_								
Utilities         Brokered Gas Supply       \$ 54,844       \$ 95,857       \$ 41,281       \$ 45,000         Gas       27,179       31,962       81,555       85,000         Electricity - Cpp       492,223       470,775       476,520       495,000         Electricity - Other       30,657       38,465       39,322       42,184         Steam       11,210       12,515       13,924       14,750         Security & Monitoring System       763       3,081       4,108       4,108         Contractual Services       \$ 616,877       \$ 652,655       \$ 656,709       \$ 686,042         Professional Services       \$ -       \$ 20,517       \$ 3,000       \$ 12,176	Tuition & Registration Fees							-	25,000
Brokered Gas Supply         \$ 54,844         \$ 95,857         \$ 41,281         \$ 45,000           Gas         27,179         31,962         81,555         85,000           Electricity - Cpp         492,223         470,775         476,520         495,000           Electricity - Other         30,657         38,465         39,322         42,184           Steam         11,210         12,515         13,924         14,750           Security & Monitoring System         763         3,081         4,108         4,108           Contractual Services         \$ 616,877         \$ 652,655         \$ 656,709         \$ 686,042           Professional Services         \$ -         \$ 20,517         \$ 3,000         \$ 12,176		\$	70	\$	175	\$	13,784	\$	25,000
Gas       27,179       31,962       81,555       85,000         Electricity - Cpp       492,223       470,775       476,520       495,000         Electricity - Other       30,657       38,465       39,322       42,184         Steam       11,210       12,515       13,924       14,750         Security & Monitoring System       763       3,081       4,108       4,108         \$ 616,877       \$ 652,655       \$ 656,709       \$ 686,042         Contractual Services       \$ -       \$ 20,517       \$ 3,000       \$ 12,176		ċ	51 911	ċ	05 957	ċ	<i>A</i> 1 201	ċ	45 000
Electricity - Cpp       492,223       470,775       476,520       495,000         Electricity - Other       30,657       38,465       39,322       42,184         Steam       11,210       12,515       13,924       14,750         Security & Monitoring System       763       3,081       4,108       4,108         Contractual Services       \$ 616,877       \$ 652,655       \$ 656,709       \$ 686,042         Professional Services       \$ -       \$ 20,517       \$ 3,000       \$ 12,176		Ş		ļ		ļ		ڔ	
Electricity - Other       30,657       38,465       39,322       42,184         Steam       11,210       12,515       13,924       14,750         Security & Monitoring System       763       3,081       4,108       4,108         \$ 616,877       \$ 652,655       \$ 656,709       \$ 686,042         Contractual Services         Professional Services       \$ -       \$ 20,517       \$ 3,000       \$ 12,176									
Steam         11,210         12,515         13,924         14,750           Security & Monitoring System         763         3,081         4,108         4,108           \$ 616,877         \$ 652,655         \$ 656,709         \$ 686,042           Contractual Services           Professional Services         \$ -         \$ 20,517         \$ 3,000         \$ 12,176					•				
Security & Monitoring System         763         3,081         4,108         4,108           \$ 616,877         \$ 652,655         \$ 656,709         \$ 686,042           Contractual Services         \$ -         \$ 20,517         \$ 3,000         \$ 12,176									
\$ 616,877       \$ 652,655       \$ 656,709       \$ 686,042         Contractual Services       \$ 20,517       \$ 3,000       \$ 12,176									
Contractual Services       Professional Services     \$ - \$ 20,517 \$ 3,000 \$ 12,176	Security & Monitoring System			_		_		_	
Professional Services \$ — \$ 20,517 \$ 3,000 \$ 12,176	Contractual Services	\$	616,8/7	>	652,655	>	656,/09	>	686,042
		\$	_	\$	20.517	\$	3.000	\$	12,176
,		•	610	-		-		-	1,450
Medical Services — — 1,349			_		_		_		1,349



## **Expenditures (Continued)**

• ,		2021 Actual		2022 Actual		2023 Unaudited		2024 Budget
Program Promotion		_		440		230		_
Parking In City Facilities		1,163		1,328		1,210		1,360
Property Rental		43,676		43,676		43,676		43,676
Other Contractual		2,357,689		2,538,619		3,629,433		3,579,088
County Aud & Treas Coll Fee		12,760		12,015		13,666		_
	\$	2,415,898	\$	2,620,605	\$	3,693,744	\$	3,639,099
Materials & Supplies								
Chemical	\$	_	\$	_	\$	_	\$	927
Salt & De-Icer		_		_		_		7,200
Clothing		_		_		_		1,030
Hardware & Small Tools		900		11,807		5,545		10,000
Seed, Fertilizer & Herbicide		4,911		252		4,271		13,000
Small Equipment		14,238		22,306		45,660		24,500
Office Furniture & Equipment		6,986		_		_		_
Fence, Posts & Bars		_		_		_		15,000
Hygiene And Cleaning Supplies		37,087		33,970		27,280		30,636
Clay, Soil & Turf		9,118		6,970		12,567		10,000
Playground Equipment And Suppl		28,009		26,608		24,309		40,857
Lumber, Glass, And Drywall		3,000		4,585		5,000		10,000
Other Supplies		28,892		23,810		50,659		23,500
Sporting Goods Supplies		2,085		3,825		_		5,000
Safety Equipment		27,923		14,861		15,330		26,278
Greenhouse Maintenance Suppl		43,830		37,515		46,763		39,000
Just In Time Office Supplies		497		705		90		1,009
Misc Maintenance Supplies		8,145		1,200		2,894		15,500
	\$	215,621	\$	188,414	\$	240,367	\$	273,437
Maintenance								
Maintenance Contracts	\$	1,575	\$	8,984	\$	8,800	\$	15,000
Computer Software Maintenance		_		_		4,080		4,500
Repair Parts		270,000		284,690		294,896		370,000
Maintenance Building		197						
	\$	271,772	\$	293,674	\$	307,776	\$	389,500
Claims, Refunds, Maintenance	<b>,</b>	100.000	<b>,</b>		÷		÷	6 500
Judgments, Damages, & Claims	\$	100,000	\$	_	\$	_	\$	6,500
Other Refunds & Adjustments		89	_		_		_	
Interdepart Service Charges	\$	100,089	\$	_	\$	_	\$	6,500
Charges From Telephone Exch	\$	94,875	\$	109,162	\$	122,023	\$	200,366
Charges From Radio Comm System	·	170,031	•	107,321	•	131,376	-	150,000
J		., 0,001		,		,		. 5 5,5 5 6

40

4,951

1,523,501



61,880

1,578,967

## DIVISION OF PARK MAINTENANCE

### **Expenditures (Continued)**

Fines, Forfeitures & Settlements

Licenses & Permits
Miscellaneous

	 2021 Actual	 2022 Actual	2023 Unaudited	 2024 Budget
Charges From W.P.C.	2,783	66	_	4,058
Charges From Print & Repro	19,441	21,038	21,536	26,000
Charges From Central Storeroom	1,307	1,484	1,437	2,000
Charges From M.V.M.	2,306,382	2,871,794	2,830,828	2,678,000
Charges From Waste Collection	175,694	104,500	62,302	365,000
	\$ 2,770,513	\$ 3,215,365	\$ 3,169,502	\$ 3,425,424
	\$ 17,313,623	\$ 17,648,163	\$ 18,505,623	\$ 19,907,625
Revenues				
	 2021 Actual	 2022 Actual	 2023 Unaudited	 2024 Budget
Charges For Services	\$ 1,377,502	\$ 1,390,689	\$ 1,518,509	\$ 1,517,087

#### **COMPARISON OF STAFFING LEVEL**

7

26,191

1,416,880

406,099

1,783,609

N	o. of Employees	5	
Budget 2023	December 2023	Budget 2024	_
105	90	90	FULL TIME
0	0	2	VACANT FULL TIME
105	90	92	TOTAL FULL TIME
			=
379	21	21	SEASONAL
0	0	358	VACANT SEASONAL
379	21	379	TOTAL SEASONAL
			_
484	111	471	TOTAL DIVISION



### Commissioner Terrell H. Pruitt

**Mission Statement:** To reduce public health hazards resulting from the accumulation of refuse throughout the neighborhoods of the City of Cleveland.

**Summary:** The Division services residential and commercial waste, recyclable materials, and oversees the safe disposal of municipal solid waste to approximately 155,000 dwelling units on a weekly basis. The Division is responsible for servicing municipal buildings, commercial accounts, dead animal collection, and public street receptacles located throughout the city. The Division is responsible for adhering to the Ohio EPA regulations for the safe handling, transfer and disposal of the municipal solid waste collected throughout the city of Cleveland.

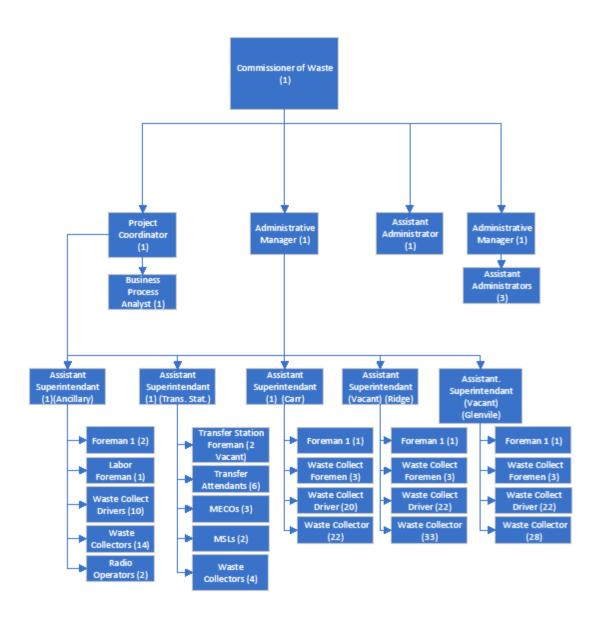
**Key Programs:** Residential Waste Collection, Curbside Recycling Collection, Bulk Item Pick Up, Public Street Receptacle Service, Illegal Dumping Support

	O 4 4 M 4 *	Historic Data							
	Output Metric	2021	2022	2023*					
1	Weekly Average Number of Collection Stops	N/A	330,000	330,000					
2	Daily Average Waste Collector Attendance	N/A	93	77					
3	Daily Average Waste Collections Driver Attendance	N/A	74	61					
4	Daily Average Truck Availability	N/A	64	58					

<sup>\*</sup>As of 9/30/23

# 261

## DIVISION OF WASTE COLLECTION AND DISPOSAL





		2021 Actual	2022 Actual		2023 Unaudited		2024 Budget	
Salaries and Wages								
Full Time Permanent	\$	9,350,986	\$	9,499,857	\$	9,286,237	\$	10,843,257
Seasonal		898,352		730,403		1,090,775		850,000
Military Leave		_		_		6,318		_
Part-Time Permanent		25,909		6,015		_		25,004
Injury Pay		2,444		_		391		_
Longevity		52,825		59,025		60,775		65,900
Wage Settlements		30,805		_		_		_
Vacation Conversion		5,525		_		26,434		_
Separation Payments		35,409		47,455		53,038		40,000
Bonus Incentive		_		6,000		_		_
Overtime		1,386,269		1,601,931		2,590,019		1,200,000
	\$	11,788,524	\$	11,950,686	\$	13,113,987	\$	13,024,161
Benefits								
Hospitalization	\$	1,997,382	\$	1,960,452	\$	1,989,078	\$	2,362,016
Prescription		417,082		414,027		409,680		476,627
Dental		100,393		94,607		85,522		87,001
Vision Care		16,792		15,650		15,008		17,172
Public Employees Retire System		1,641,468		1,904,325		1,817,384		1,823,953
Fica-Medicare		165,613		167,308		185,278		168,326
Workers' Compensation		901,381		1,116,267		681,219		870,000
Life Insurance		8,695		8,595		7,151		9,960
Unemployment Compensation		_		4,187		15,735		10,000
Clothing Allowance		75,358		73,208		71,671		63,725
Clothing Maintenance		24,338		24,650		23,200		49,625
	\$	5,348,501	\$	5,783,276	\$	5,300,926	\$	5,938,405
Other Training & Professional Dues						4.4.04		40.000
Travel	\$	_	\$	537	\$	14,121	\$	10,000
Tuition & Registration Fees		_		192		_		1,000
Training		_		_		250		1,000
Mileage (Priv Auto) Trng Prps		_		_		_		90
Professional Dues & Subscript	-			669	_	1,070		270
Hailia!	\$	_	\$	1,398	\$	15,441	\$	12,360
<b>Utilities</b> Brokered Gas Supply	\$	91,150	\$	176,070	\$	133,837	\$	175,154
Gas	Ļ	59,261	Ļ	83,069	Ţ	105,919	ڔ	110,000
Electricity - Cpp		198,945		194,684		246,498		255,000
Licentify Cpp	\$	349,356	\$	453,823	\$	486,254	\$	540,154



## **Expenditures (Continued)**

		2021 Actual	2022 Actual		2023 Unaudited		2024 Budget	
Contractual Services								
Professional Services	\$	40,846	\$	95,250	\$	43,330	\$	81,300
Referee Services		_		_		_		250
Waste Disposal		10,764,900		9,189,867		8,167,476		9,432,833
Security Services		_		_		_		1,024
Janitorial Services		30,907		11,500		44,000		2,060
Medical Services		_		_		_		3,500
Waste Disposal Fee - Ohio EPA		1,577,093		1,328,991		1,333,098		1,721,990
Advertising And Public Notice		_		100,000		63,230		100,000
Program Promotion		42,230		1,507		1,142		_
Parking In City Facilities		55		715		998		1,100
Transfer Station		_		_		_		119,572
Special Assessment		199		65		995		4,000
Other Contractual		657,820		433,295		586,530		600,000
Local Match-Grant Programs		_		_		600		_
Credit Card Processing Fees		19,447		5,513		478		26,480
-	\$	13,133,496	\$	11,166,703	\$	10,241,876	\$	12,094,109
Materials & Supplies								
Office Supplies	\$	_	\$	_	\$	841	\$	1,000
Postage		530		_		_		10,000
Computer Supplies		_		_		_		800
Computer Software		_		174		_		_
Hardware & Small Tools		_		_		_		2,000
Office Furniture & Equipment		_		_		1,688		_
Fence, Posts & Bars		_		_		_		1,000
Hygiene And Cleaning Supplies		13,804		10,044		3,800		4,500
Other Supplies		35		11,908		26,174		12,500
Safety Equipment		9,799		_		2,896		4,678
Just In Time Office Supplies		2,170		3,056		5,484		3,000
	\$	26,339	\$	25,182	\$	40,883	\$	39,478
Maintenance								
Maintenance Misc. Equipment	\$	_	\$	29,880	\$	24,049	\$	25,000
Maintenance Building		27,839		3,180		32,546		15,000
Repair Of Overhead Doors		15,000		23,009		18,607		5,000
	\$	42,839	\$	56,068	\$	75,202	\$	45,000
Claims, Refunds, Maintenance		2.24.5						0.000
Judgments, Damages, & Claims	\$ <b>\$</b>	3,210	\$ <b>c</b>		\$ <b>e</b>		\$ <b>c</b>	8,000
	\$	3,210	\$	_	\$	_	\$	8,000



## **Expenditures (Continued)**

	 2021 Actual	2022 Actual				 2024 Budget	
Interdepart Service Charges							
Charges From Telephone Exch	\$ 116,392	\$	112,995	\$	68,943	\$ 132,930	
Charges From Radio Comm System	143,408		110,634		115,846	135,000	
Charges From W.P.C.	4,119		7,272		7,844	8,300	
Charges From Print & Repro	38,855		136,572		95,986	120,000	
Charges From Central Storeroom	293		2,737		5,430	10,000	
Charges From M.V.M.	4,926,748		5,723,468		6,545,223	6,000,000	
	\$ 5,229,815	\$	6,093,678	\$	6,839,272	\$ 6,406,230	
Capital Outlay							
Transfer To Capital Project	\$ _	\$	_	\$	190,000	\$ _	
	\$ _	\$	_	\$	190,000	\$ _	
	\$ 35,922,081	\$	35,530,813	\$	36,303,841	\$ 38,107,897	
Revenues							
	 2021 Actual		2022 Actual		2023 Unaudited	 2024 Budget	
Charges For Services	\$ 14,860,589	\$	13,459,548	\$	13,890,335	\$ 13,517,000	
Grant Revenue	1,277		10,000		_	_	
Miscellaneous	619,648		201		16,406	_	
	\$ 15,481,514	\$	13,469,749	\$	13,906,741	\$ 13,517,000	

### **COMPARISON OF STAFFING LEVEL**

	o. of Employees		
Budget 2023	December 2023	Budget 2024	
			_
217	164	164	FULL TIME
0	0	19	VACANT FULL TIME
217	164	183	TOTAL FULL TIME
			=
36	51	51	SEASONAL
0	0	0	VACANT SEASONAL
36	51	51	TOTAL SEASONAL
			_
1	0	0	PART TIME
0	0	1	VACANT PART TIME
1	0	1	TOTAL PART TIME
			<b>-</b> -
254	215	235	TOTAL DIVISION



## DIVISION OF TRAFFIC ENGINEERING

### Commissioner Rob Mavec

**Mission Statement:** To support the safe operations of the City's roadways by maintaining and improving traffic signals, signs, and pavement markings for all road users and modes of transportation.

**Summary:** The Division is responsible for yearly roadway maintenance and improvements. Through technology and new techniques, the Division repaints the city's pavement markings each year, proactively maintains traffic signs citywide, proactively inspects and maintains the city's traffic signal system, and reviews roadway plans and permits to endure the plans meet standards. The Division is also actively involved in city initiatives like Vision Zero and the residential traffic-calming program.

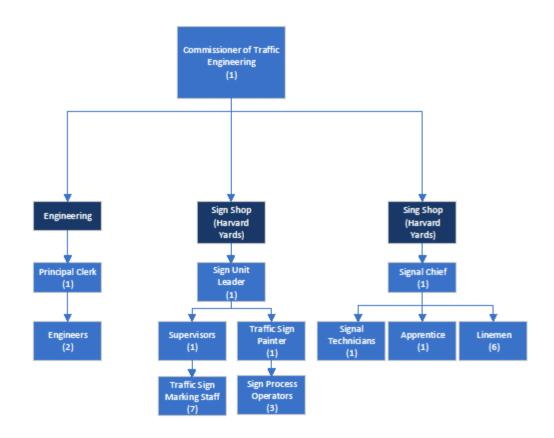
**Key Programs:** Annual Pavement Marking Painting, Faded Sign Replacement Program, Traffic Data Collection, Traffic Signal Upgrades, Permit and Plan Review

	0.4.474.4	Historic Data						
	Output Metric	2021	2022	2023*				
1	Miles of Lane Line Painted	342	333	530				
2	Crosswalks Painted	3,671	3,448	2,858				
3	Sign Replace Install	7,291	5,995	5,303				
4	Signal Upgrades	26	14	9				

<sup>\*</sup>As of 9/30/23

# 267

# DIVISION OF TRAFFIC ENGINEERING





# DIVISION OF TRAFFIC ENGINEERING

		2021 Actual		2022 Actual		2023 Unaudited		2024 Budget
Salaries and Wages								
Full Time Permanent	\$	1,971,296	\$	1,804,376	\$	1,863,193	\$	2,012,715
Longevity		11,525		10,400		11,300		11,275
Wage Settlements		5		_		_		_
Vacation Conversion		16,833		_		17,513		_
Separation Payments		17,465		11,996		14,438		50,000
Bonus Incentive		_		3,000		2,000		_
Overtime		88,570		85,965		93,919		93,000
	\$	2,105,695	\$	1,915,736	\$	2,002,363	\$	2,166,990
Benefits								
Hospitalization	\$	399,938	\$	413,297	\$	554,571	\$	489,731
Prescription		80,563		75,510		81,104		97,037
Dental		20,293		18,452		17,564		18,634
Vision Care		2,655		2,374		2,430		2,952
Public Employees Retire System		292,589		266,267		275,097		291,212
Fica-Medicare		27,992		25,241		26,461		24,534
Workers' Compensation		43,225		51,265		61,899		105,000
Life Insurance		1,314		1,225		1,037		1,545
Unemployment Compensation		_		2,650		_		2,453
Clothing Allowance		10,595		10,595		9,205		43,785
Clothing Maintenance		7,875		7,000		7,875		15,675
110000	\$	887,039	\$	873,874	\$	1,037,242	\$	1,092,558
<b>Utilities</b> Brokered Gas Supply	\$	10,287	\$	20,535	\$	15,626	\$	21,309
Gas	Ť	3,782	¥	5,473	7	4,951	7	6,173
Electricity - Cpp		223,124		204,509		217,354		247,612
Electricity - Other		190,376		290,109		301,813		366,676
Liectricity - Other	\$	427,568	\$	520,626	\$	539,744	\$	641,770
Contractual Services	J	427,300	Ţ	320,020	7	337,177	Ţ	041,770
Professional Services	\$	6,476	\$	8,194	\$	8,446	\$	1,700
Parking In City Facilities		1,499		1,612		1,576		5,000
Other Contractual		1,288		49,522		72,394		150,000
	\$	9,264	\$	59,328	\$	82,417	\$	156,700
Materials & Supplies								
Clothing	\$	_	\$	_	\$	_	\$	1,500
Hardware & Small Tools		_		2,490		_		10,000
Electrical Supplies		198		_		1,310		1,000
Hygiene And Cleaning Supplies		_		702		_		500
Other Supplies		91,494		67,949		56,919		83,300



# DIVISION OF TRAFFIC ENGINEERING

## **Expenditures (Continued)**

	 2021 Actual	 2022 Actual	 2023 Unaudited	 2024 Budget
Just In Time Office Supplies	804	399	416	1,000
	\$ 92,495	\$ 71,540	\$ 58,644	\$ 97,300
Interdepart Service Charges				
Charges From Telephone Exch	\$ 13,490	\$ 13,026	\$ 13,243	\$ 22,000
Charges From Radio Comm System	23,223	15,212	16,867	20,000
Charges From Light And Power	4,008	_	_	_
Charges From Print & Repro	7,709	10,985	6,318	8,000
Charges From Central Storeroom	142	11	52	155
Charges From M.V.M.	130,738	192,158	252,823	235,000
	\$ 179,310	\$ 231,392	\$ 289,302	\$ 285,155
	\$ 3,701,371	\$ 3,672,497	\$ 4,009,712	\$ 4,440,473

### **Revenues**

	 2021 Actual	 2022 Actual	 2023 Unaudited	 2024 Budget
Charges For Services	\$ 1,153	\$ 4,752	\$ 6,351	\$ 2,000
Licenses & Permits	6,900	5,900	3,000	6,000
Miscellaneous	124,012	4,967	8,920	30,500
	\$ 132,065	\$ 15,619	\$ 18,270	\$ 38,500

### **COMPARISON OF STAFFING LEVEL**

N Budget 2023	o. of Employees December 2023	Budget 2024	_
30	26	26	FULL TIME
0	0	2	VACANT FULL TIME
30	26	28	TOTAL FULL TIME
30	26	28	= TOTAL DIVISION



### COMMUNITY DEVELOPMENT DIRECTOR'S OFFICE

### Director Alyssa Hernandez

**Mission Statement:** To empower stakeholders to build the pathway to equity by creating quality housing and vibrant neighborhoods that serve as the foundation for generational wealth and community prosperity.

**Summary:** The Department is responsible for the financial management and budgeting, assessment, spending velocity, reallocation, and ongoing monitoring of selected federal grant awarded to the City of Cleveland. The Department is also responsible for managing legislation required to efficiently, effectively, and compliantly spend funds.

**Key Programs:** Community Development Block Grant, HOME Investment Partnership Grant Emergency Shelter/Solutions Grant, Housing Opportunities for Persons With AIDS Grant, Emergency Rental Assistance Program

	O 4 AM 4	Historic Data						
	Output Metric	2021	2022	2023				
1	Number of people/households served Right to Counsel <sup>1</sup> Consumer Affairs	2,027 1,976 51	3,133 3,089 44	2,153 2,126 27 <sup>2</sup>				
2	Number of housing units painted	68	78	$70^{3}$				
3	Number of community engagement survey interactions	16,737	19,660	14,802				

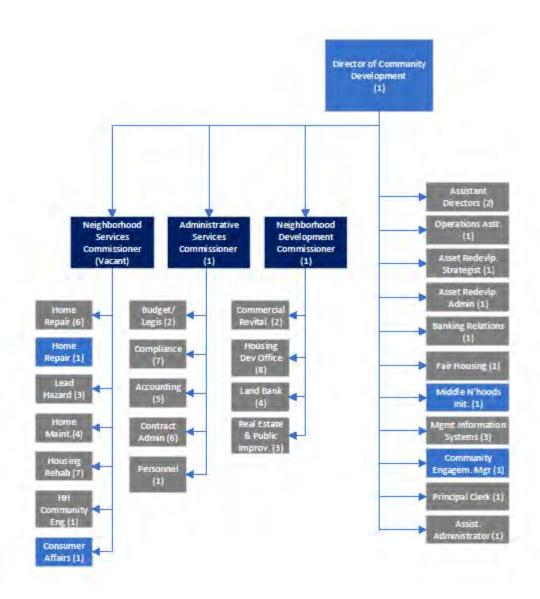
<sup>1 -</sup> Previous years revised as pending cases were closed

<sup>2</sup> – Thirty-one new complaints opened during Jan – Sept 2023. Twenty-seven resolved, nineteen currently in process

<sup>3 –</sup> Includes two units completed under the pilot paint program

# 271

## COMMUNITY DEVELOPMENT DIRECTOR'S OFFICE





# COMMUNITY DEVELOPMENT DIRECTOR'S OFFICE

Salaries and Wages Full Time Permanent \$ Board Members Longevity Vacation Conversion Separation Payments Bonus Incentive \$ Benefits Hospitalization \$ Prescription Dental Vision Care Public Employees Retire System Fica-Medicare Workers' Compensation	186,296 36,000 475 5,056	\$	187,640	\$	207.044		
Board Members Longevity Vacation Conversion Separation Payments Bonus Incentive  \$ Benefits Hospitalization Prescription Dental Vision Care Public Employees Retire System Fica-Medicare	36,000 475	\$	187,640	\$	207.064		
Longevity Vacation Conversion Separation Payments Bonus Incentive  \$ Benefits Hospitalization Prescription Dental Vision Care Public Employees Retire System Fica-Medicare	475			*	287,961	\$	421,506
Vacation Conversion Separation Payments Bonus Incentive  \$ Benefits Hospitalization \$ Prescription Dental Vision Care Public Employees Retire System Fica-Medicare			39,358		45,339		45,374
Separation Payments  Bonus Incentive  \$  Benefits  Hospitalization \$  Prescription  Dental  Vision Care  Public Employees Retire System  Fica-Medicare	5.056		775		775		875
Bonus Incentive  \$ Benefits Hospitalization \$ Prescription Dental Vision Care Public Employees Retire System Fica-Medicare	3,030		_		_		_
\$ Benefits Hospitalization \$ Prescription Dental Vision Care Public Employees Retire System Fica-Medicare	4,497		2,613		_		_
Benefits Hospitalization \$ Prescription Dental Vision Care Public Employees Retire System Fica-Medicare	_		3,000		_		_
Hospitalization \$ Prescription  Dental  Vision Care  Public Employees Retire System  Fica-Medicare	232,324	\$	233,386	\$	334,075	\$	467,755
Prescription  Dental  Vision Care  Public Employees Retire System  Fica-Medicare							
Dental Vision Care Public Employees Retire System Fica-Medicare	17,290	\$	54,540	\$	34,581	\$	73,511
Vision Care Public Employees Retire System Fica-Medicare	3,901		5,361		6,846		15,270
Public Employees Retire System Fica-Medicare	881		1,240		1,548		2,890
Fica-Medicare	249		258		322		1,080
	32,146		31,824		55,837		111,938
Workers' Compensation	3,279		3,248		5,607		11,575
·	6,758		2,600		3,779		4,268
Life Insurance	126		133		104		570
Unemployment Compensation	_		1,788		_		_
\$	64,630	\$	100,991	\$	108,626	\$	221,102
Other Training & Professional Dues							
Travel \$	_	\$	_	\$	_	\$	2,200
Tuition & Registration Fees	_		_		_		400
Mileage (Priv Auto) Trng Prps	_		_		_		200
Professional Dues & Subscript	40		_				_
\$	40	\$	_	\$	_	\$	2,800
Contractual Services	4 000 000		4.500.000		4.540.000		4.540.000
Professional Services \$	1,000,000	\$	1,500,000	\$	1,560,000	\$	1,560,000
Mileage (Private Auto)	_		_		_		200
Advertising And Public Notice	_		_		_		2,975
Parking In City Facilities	_		_		_		200
Other Contractual							250
\$	1,000,000	\$	1,500,000	\$	1,560,000	\$	1,563,625
Materials & Supplies Painting Equipment & Supplies \$	518,937	\$	521,232	\$	_	\$	_
Just In Time Office Supplies	210,237	Y	JZ 1,ZJZ	·			
\$	3,795		1,348	•	120	4	1,500



# COMMUNITY DEVELOPMENT DIRECTOR'S OFFICE

## **Expenditures (Continued)**

<u>.</u>	2021 Actual	 2022 Actual	 2023 Unaudited	 2024 Budget
Interdepart Service Charges				
Charges From Telephone Exch	\$ 14	\$ _	\$ _	\$ 20
Charges From Central Storeroom	_	_	2,684	_
-	\$ 14	\$ _	\$ 2,684	\$ 20
	\$ 1,819,739	\$ 2,356,957	\$ 2,005,504	\$ 2,256,802
Revenues				
	2021 Actual	 2022 Actual	 2023 Unaudited	 2024 Budget
Grant Revenue	\$ _	\$ 31,167	\$ _	\$ _
Miscellaneous	12,768	_	_	_
	\$ 12,768	\$ 31,167	\$ _	\$ _

#### **COMPARISON OF STAFFING LEVEL**

N	o. of Employees	<b>;</b>	
Budget 2023	December 2023	Budget 2024	_
5	4	4	FULL TIME
0	0	1	VACANT FULL TIME
5	4	5	TOTAL FULL TIME
			=
5	4	4	BOARD MEMBERS
0	0	1	VACANT BOARD MEMBERS
5	4	5	TOTAL BOARD MEMBERS
			_
10	8	10	TOTAL DIVISION

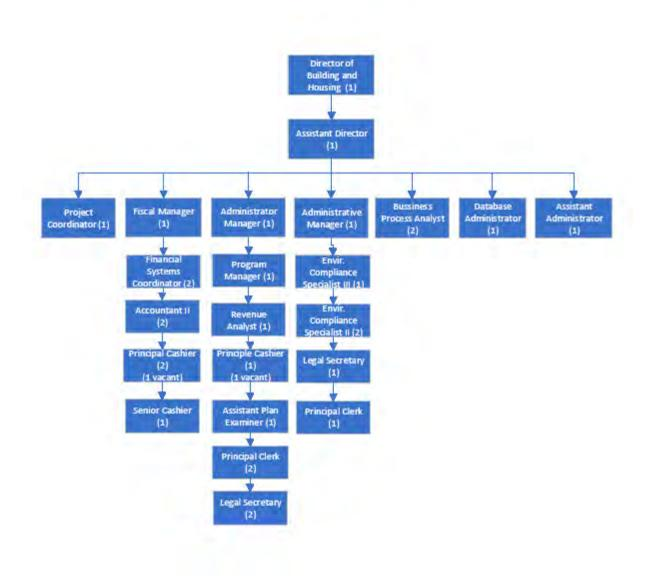


Director Sally Martin O'Toole

**Mission Statement:** To manage the Department's business operations.

**Summary:** The Director's Office is responsible for monitoring the Department expenditures and revenues and performs accounting functions. The staff in the Director's Office maintain records and provides information services. The Division also performs personnel, labor-relations, and technology functions.

Key Programs: Division Supervision, Rental Registry, Lead Safe Certificate





		2021 Actual	2022 Actual		2023 Unaudited		2024 Budget	
Salaries and Wages								
Full Time Permanent	\$	1,519,452	\$	1,498,042	\$	1,818,714	\$	2,257,317
Longevity		11,250		9,925		9,400		22,225
Vacation Conversion		12,874		_		13,909		_
Separation Payments		1,770		40,063		9,457		12,000
Bonus Incentive		_		13,000		9,000		_
Overtime		80		18,792		13,706		17,000
	\$	1,545,426	\$	1,579,822	\$	1,874,186	\$	2,308,542
Benefits								
Hospitalization	\$	252,951	\$	253,889	\$	266,644	\$	354,667
Prescription		52,993		48,562		55,419		71,318
Dental		11,964		10,381		11,531		12,943
Vision Care		2,086		1,845		1,927		2,412
Public Employees Retire System		220,993		213,191		253,391		304,632
Fica-Medicare		21,635		22,113		25,925		31,014
Workers' Compensation		13,597		18,037		16,795		20,223
Life Insurance		1,103		1,062		1,005		1,600
	\$	577,322	\$	569,081	\$	632,637	\$	798,809
Other Training & Professional Dues								
Travel	\$	_	\$	58	\$	5,010	\$	10,000
Tuition & Registration Fees		6,125		1,534		1,891		3,000
Other Training Supplies		_		237		_		500
Mileage (Priv Auto) Trng Prps		_		_		472		100
Professional Dues & Subscript						82		2,000
	\$	6,125	\$	1,829	\$	7,454	\$	15,600
Contractual Services Professional Services	\$	334,608	\$	537,946	\$	434,922	\$	652,150
Court Reporter	7	334,000	7	JJ7,J+0	Ţ	+J+,JZZ	¥	150
Travel- Non-Training		20				51		175
Mileage (Private Auto)		20		237		31		580
Medical Services		_		257		_		522
Freight Expense		_		_		_		225
Advertising And Public Notice		399		208		_		223
Parking In City Facilities		10,864				10 196		11,340
Property Rental		10,004		9,286		10,186		
• •		92.427		15 500		22 001		368,976
Other Contractual		82,427		15,580		22,881		147,580
County Aud & Treas Coll Fee		1,486		2,350		2,051		_
Refunds & Miscellaneous		20.070		20 120		198		26.000
Credit Card Processing Fees		20,079		29,130		42,741		26,000



## **Expenditures (Continued)**

	 2021 Actual	-	2022 Actual				2023 Unaudited		2024 Budget
	\$ 449,883	\$	594,737	\$	513,031	\$	1,207,698		
Materials & Supplies									
Office Supplies	\$ 229	\$	_	\$	182	\$	1,000		
Postage	198		160		262		725		
Computer Supplies	_		_		_		2,500		
Computer Software	_		_		_		2,700		
Office Furniture & Equipment	_		611		1,220		5,000		
Hygiene And Cleaning Supplies	_		192		_		_		
Shop Tools	65		_		_		_		
Other Supplies	_		_		_		520		
Special Events Supplies	_		11		_		_		
Batteries	74		40		28		200		
Just In Time Office Supplies	8,606		2,843		8,199		12,000		
	\$ 9,171	\$	3,857	\$	9,892	\$	24,645		
Maintenance									
Maintenance Office Equipment	\$ 1,190	\$	_	\$	_	\$	_		
Maintenance Contracts	_		_		_		7,000		
Computer Software Maintenance	76		_		_		_		
Car Washes	_		_		10		_		
	\$ 1,266	\$	_	\$	10	\$	7,000		
Claims, Refunds, Maintenance									
Judgments, Damages, & Claims	\$ 	\$		\$		\$	4,000		
	\$ _	\$	_	\$	_	\$	4,000		
Interdepart Service Charges	\$ 00.720	÷	66.600	¢	60.156	<b>,</b>	111.015		
Charges From Telephone Exch	\$ 80,730	\$	66,688	\$	68,156	\$	111,915		
Charges From Print & Repro	111,537		121,626		87,561		104,305		
Charges From Central Storeroom	145,174		127,599		109,271		121,100		
Charges From M.V.M.	17,366		27,030		14,950		13,672		
Charges From Parking Garage	 		13						
	\$ 354,808	\$	342,957	\$	279,938	\$	350,992		
	\$ 2,944,000	\$	3,092,284	\$	3,317,149	\$	4,717,286		



### Revenues

	 2021 Actual	 2022 Actual	 2023 Unaudited	 2024 Budget
Charges For Services	\$ 270,419	\$ 447,969	\$ 482,813	\$ 451,500
Fines, Forfeitures & Settlements	183	_	_	_
Licenses & Permits	18,749,095	22,005,451	22,111,912	23,811,232
Miscellaneous	99,367	13,198	19,595	23,875
Other Shared Revenue	_	17	_	_
	\$ 19,119,064	\$ 22,466,636	\$ 22,614,321	\$ 24,286,607

#### **COMPARISON OF STAFFING LEVEL**

	No. of Employees					
Budget 2024	December 2023	Budget 2023				
<u> </u>	·					
27 <b>FULL TIME</b>	27	33				
3 <b>VACANT FULL TIME</b>	0	0				
30 TOTAL FULL TIME	27	33				
	=======================================					
30 TOTAL DIVISION	27	33				



### DIVISION OF CODE ENFORCEMENT

### Commissioner Thomas Vanover

**Mission Statement:** To maintain uniform standards and requirements for residential, commercial, and industrial buildings by inspecting structures and enforcing the Cleveland Building, Housing, and Zoning Codes, the National Electrical Code, and the Ohio Building, Mechanical, Plumbing, and Elevator Codes.

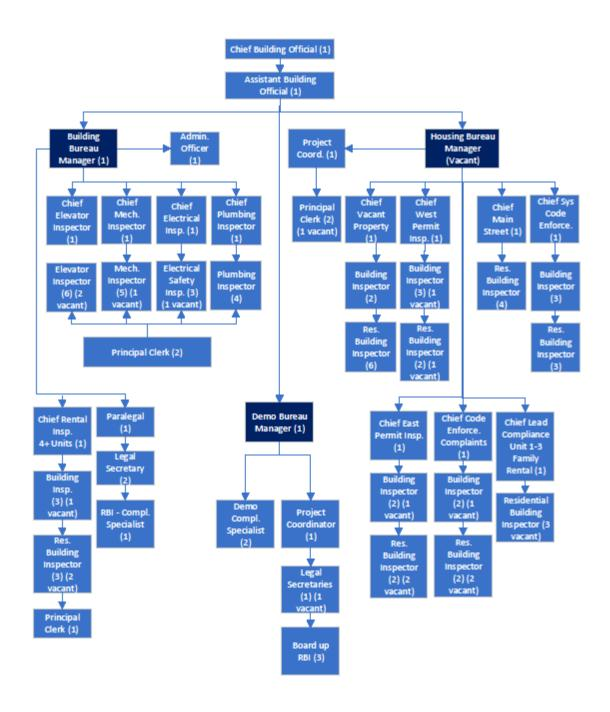
**Summary:** The Division is responsible for inspecting all new and rehabilitation construction, deploying a systematic and complaint-driven code-enforcement program for existing properties, and providing nuisance abatement to unsafe and/or condemned properties. The Division issues violation notices, condemn, board-up and secure, abate, or demolish those structures not in compliance with these codes when the structures constitute a nuisance and/or a hazard to the general public.

**Key Programs:** Permit Inspection, Code Violation Enforcement, Compliance

	Output Metric	Historic Data							
	Carpar Monte	2021	2022	2023					
1	Code Enforcement Inspections	47,197	39,979	34,606					
2	Complaints Received	6,083	5,984	7,001					
3	Violation Notices Issued	4,491	4,564	4,083					

# 279

# DIVISION OF CODE ENFORCEMENT





# DIVISION OF CODE ENFORCEMENT

		2021 Actual		2022 Actual	_	2023 Unaudited		2024 Budget
Salaries and Wages								
Full Time Permanent	\$	5,840,750	\$	5,277,876	\$	4,981,786	\$	5,986,789
Longevity		31,225		30,050		31,075		72,300
Vacation Conversion		4,226		_		8,835		_
Separation Payments		31,948		25,319		27,471		28,000
Bonus Incentive		_		19,000		6,000		_
Overtime		4,834		15,977		2,370		15,000
	\$	5,912,982	\$	5,368,222	\$	5,057,537	\$	6,102,089
Benefits		1 026 727		1 027 004		1 700 204		1 220 200
Hospitalization	\$	1,026,727	\$	1,037,884	\$	1,799,294	\$	1,228,290
Prescription		216,272		205,582		198,276		250,057
Dental		54,210		49,202		43,229		47,718
Vision Care		7,772		7,148		6,576		8,416
Public Employees Retire System		831,749		747,625		702,464		853,576
Fica-Medicare		82,899		74,775		70,534		81,729
Workers' Compensation		59,454		69,055		52,653		83,830
Life Insurance		4,362		4,107		3,155		4,836
Unemployment Compensation		_		_		1,060		_
Clothing Maintenance		1,050		900		1,050		1,450
Automoible Maintenance Allow								1,800
	\$	2,284,496	\$	2,196,279	\$	2,878,291	\$	2,561,702
Other Training & Professional Dues								
Travel	\$	_	\$	3,777	\$	9,803	\$	10,000
Tuition & Registration Fees		10,865		12,128		14,791		12,000
Other Training Supplies		_		2,585		455		10,000
Mileage (Priv Auto) Trng Prps		_		40		628		1,700
Professional Dues & Subscript		2,000		2,000				20,000
	\$	12,865	\$	20,531	\$	25,677	\$	53,700
Contractual Services	<b>,</b>	1 000	<b>,</b>		,	2.060	÷	
Professional Services	\$	1,000	\$	760	\$	2,068	\$	-
Travel- Non-Training		654		768		_		6,000
Mileage (Private Auto)		156,295		143,498		143,422		243,600
Parking In City Facilities		4,785		1,265		715		9,300
Wellness Expense Anthem		146		_		_		_
Other Contractual			_	15,600	_	7,000	_	32,000
Materials & Supplies	\$	162,880	\$	161,131	\$	153,205	\$	290,900
Office Supplies	\$	_	\$	_	\$	170	\$	2,200
Postage	₹	_	•	24	*	_	7	
·				-'				



# DIVISION OF CODE ENFORCEMENT

## **Expenditures (Continued)**

	 2021 Actual	 2022 Actual	 2023 Unaudited	 2024 Budget
Computer Supplies	65	_	_	2,850
Clothing	16,176	16,200	22,600	40,000
Small Equipment	903	_	_	_
Photographic Supplies	_	_	775	_
Other Supplies	_	36	_	_
Safety Equipment	12,189	9,855	2,498	15,000
Just In Time Office Supplies	5,099	4,416	5,127	5,700
	\$ 34,432	\$ 30,532	\$ 31,170	\$ 65,750
	\$ 8,407,654	\$ 7,776,694	\$ 8,145,880	\$ 9,074,141
Revenues				
	 2021 Actual	 2022 Actual	 2023 Unaudited	 2024 Budget
Miscellaneous	\$ 280,561	\$ _	\$ _	\$ _
	\$ 280,561	\$ _	\$ _	\$ _

### **COMPARISON OF STAFFING LEVEL**

Budget 2023	lo. of Employees December 2023	Budget 2024	_
105	82	82	FULL TIME
0	0	8	VACANT FULL TIME
105	82	90	TOTAL FULL TIME
105	82	90	TOTAL DIVISION



## DIVISION OF CONSTRUCTION PERMITTING

### Commissioner Navid Hussain

**Mission Statement:** To ensure that standards are met when structures are constructed, altered, or repaired.

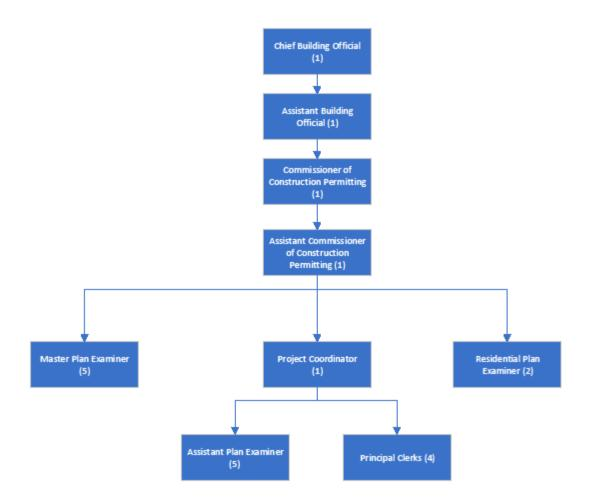
**Summary:** The Division is responsible for reviewing permit applications according to City and State standards. The Division registers contractors before the contractors obtain permits to perform construction work in the City.

Key Programs: Contractor Registration, Plan Review, Permit Issuance

	Output Metric	Historic Data		
		2021	2022	2023
1	Permits Issued	15,606	15,728	15,483
2	Construction Permit Value	\$1.09 B	\$1.27 B	\$1.80 B
3	Permit Inspections	42,295	37,524	36,479

# 283

### DIVISION OF CONSTRUCTION PERMITTING





# DIVISION OF CONSTRUCTION PERMITTING

		2021 Actual		2022 Actual		2023 Unaudited		2024 Budget
Salaries and Wages								
Full Time Permanent	\$	1,107,717	\$	1,042,858	\$	1,048,091	\$	1,406,518
Longevity		8,000		8,475		8,600		16,900
Vacation Conversion		1,477		_		_		_
Separation Payments		_		3,542		24,327		15,000
Bonus Incentive		_		7,000		8,000		_
Overtime		_		13,541		2,623		8,000
	\$	1,117,194	\$	1,075,416	\$	1,091,641	\$	1,446,418
Benefits								
Hospitalization	\$	171,793	\$	185,332	\$	186,660	\$	268,491
Prescription		36,451		35,597		38,274		54,611
Dental		9,073		8,340		7,768		9,764
Vision Care		1,487		1,398		1,325		1,828
Public Employees Retire System		159,949		149,114		147,826		199,998
Fica-Medicare		15,053		14,423		14,636		18,193
Workers' Compensation		9,919		12,153		10,182		11,499
Life Insurance		799		781		628		1,024
	\$	404,523	\$	407,138	\$	407,299	\$	565,408
Other Training & Professional Dues								
Tuition & Registration Fees	\$	798	\$	370	\$	1,850	\$	2,000
Other Training Supplies		_		_		_		1,500
Mileage (Priv Auto) Trng Prps		_		_		_		700
Professional Dues & Subscript								4,000
	\$	798	\$	370	\$	1,850	\$	8,200
Contractual Services		40.000		10.000				40.000
Professional Services	\$	10,000	\$	10,000	\$	_	\$	10,000
Mileage (Private Auto)		9		_		_		_
Freight Expense		_		_		_		200
Other Contractual	<del>.</del>			3,300		2,000		7,000
Matavials 9 Cumplies	\$	10,009	\$	13,300	\$	2,000	\$	17,200
Materials & Supplies Office Supplies	\$	_	\$	_	\$	_	\$	600
Computer Supplies	*	_	7	_	~	_	7	400
Just In Time Office Supplies		712		1,605		1,224		3,600
sast in time office supplies	\$	712	\$	1,605	\$	1,224	\$	4,600
	\$	1,533,236	\$	1,497,829	\$	1,504,014	\$	2,041,826
	<u> </u>	.,555,250	<u> </u>	1,-1,77,023	Ě	1,507,017	<u> </u>	2,0-11,020

# 285

### DIVISION OF CONSTRUCTION PERMITTING

#### Revenues

 
 2021 Actual
 2022 Actual
 2023 Unaudited
 2024 Budget

 Miscellaneous
 \$ 60,839
 \$ \$ \$ 

 \$ 60,839
 \$ \$ \$

#### **COMPARISON OF STAFFING LEVEL**

Budget 2023	lo. of Employees December 2023	Budget 2024	-
19	17	17	FULL TIME
0	0	3	VACANT FULL TIME
19	17	20	TOTAL FULL TIME
19	17	20	= _ TOTAL DIVISION



### DEPARTMENT OF ECONOMIC DEVELOPMENT

Director Thomas S. McNair

**Mission Statement:** To provide governmental leadership that will capitalize on Cleveland's economic strength by the encouragement of economic development, and to provide programs for the City, which will create jobs, and generate additional tax and property values.

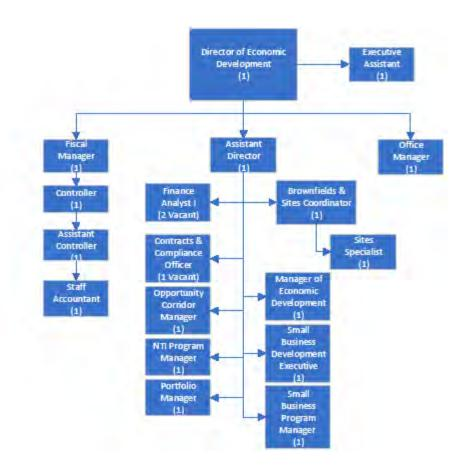
**Summary:** The Department is responsible for planning a comprehensive economic development program; operating major commercial/institutional development and redevelopment programs; developing and implementing a comprehensive industrial development strategy; operating business lending programs; serving as an ombudsman for small businesses within City government; coordinating small business assistance groups; organizing local neighborhood based retention and expansion plans; providing business development and marketing resources; and planning economic development policy support.

**Key Programs:** Enterprise Zone Commercial Tax Abatement Program; Job Creation Incentive Tax Credit Program; Neighborhood Retail Assistance Program; Title IX Equipment Loan Program; Industrial/Commercial Land Bank

	Outnut Matria	Historic Data								
	Output Metric	2021	2022	2023						
1	Number of Incentives	74	47	45						
2	Jobs Created / Retained	1,618	N/A	1,185						
3	Total Value of Project Costs	N/A	N/A	\$487,234,423						
4	Total Value of Incentives	N/A	N/A	\$41,269,252						
5	Cash Value of City Funding	\$20,317,936	\$8,186,217	\$8,431,163						

# 287

### DEPARTMENT OF ECONOMIC DEVELOPMENT





# DEPARTMENT OF ECONOMIC DEVELOPMENT

		2021 Actual		2022 Actual		2023 Unaudited		2024 Budget
Salaries and Wages								
Full Time Permanent	\$	1,118,910	\$	1,041,697	\$	1,214,318	\$	1,969,225
Part-Time Permanent		_		11,162		_		_
Longevity		4,525		4,525		3,450		3,725
Wage Settlements		_		_		56,313		_
Vacation Conversion		13,883		_		13,583		_
Separation Payments		5,075		74,713		8,579		_
Bonus Incentive		_		9,000		_		_
Overtime		_		_		1,366		_
	\$	1,142,393	\$	1,141,098	\$	1,297,609	\$	1,972,950
Benefits								
Hospitalization	\$	138,266	\$	165,607	\$	301,971	\$	420,959
Prescription		34,351		39,839		30,438		78,510
Dental		9,180		7,089		7,051		14,907
Vision Care		1,474		972		1,029		2,160
Public Employees Retire System		174,141		148,175		167,148		287,670
Fica-Medicare		17,077		16,115		18,141		28,041
Workers' Compensation		10,194		12,831		13,040		14,726
Life Insurance		696		507		493		1,286
Unemployment Compensation		_		4,108		18,295		_
	\$	385,379	\$	395,243	\$	557,608	\$	848,259
Other Training & Professional Dues								
Travel	\$		\$		\$	1,031	\$	50,000
	\$	_	\$	_	\$	1,031	\$	50,000
Contractual Services			,			40.000	,	
Professional Services	\$		\$		\$	40,000	\$	
Interdepart Service Charges	\$	_	\$	_	\$	40,000	\$	_
Charges From Print & Repro	\$	9,601	\$	7,646	\$	12,988	\$	15,472
Charges From Central Storeroom	Ψ'	2,630	*	3,211	7	1,723	7	4,237
Charges From M.V.M.		100		- J,Z11				
	\$	12,331	\$	10,857	\$	14,711	\$	19,709
	\$	1,540,103	\$	1,547,198	\$	1,910,959	\$	2,890,918
	<u> </u>	1,5 10,100	<u> </u>	.,,	<u> </u>	.,,,,,,,,,	_	_,000,00



# DEPARTMENT OF ECONOMIC DEVELOPMENT

#### Revenues

	 2021 Actual	 2022 Actual	 2023 Unaudited	 2024 Budget
Licenses & Permits	\$ 108,782	\$ 114,221	\$ 119,932	\$ 110,958
Miscellaneous	152,191	71,110	_	_
	\$ 260,973	\$ 185,331	\$ 119,932	\$ 110,958

#### **COMPARISON OF STAFFING LEVEL**

Budget 2023	lo. of Employees December 2023	Budget 2024	_
20	17	17	FULL TIME
0	0	7	VACANT FULL TIME
20	17	24	TOTAL FULL TIME
20	17	24	- TOTAL DIVISION



# COUNTY AUDITOR DEDUCTIONS

2021 Actual			2022 Actual		2023 Unaudited		2024 Budget
\$	22,924	\$	134,394	\$	53,126	\$	_
	_		1,167,955		954		750,000
	1,027,612		1,236,337		1,073,703		1,150,000
\$	1,050,536	\$	2,538,686	\$	1,127,783	\$	1,900,000
\$	1,050,536	\$	2,538,686	\$	1,127,783	\$	1,900,000
	\$	\$ 22,924 	\$ 22,924 \$	Actual       Actual         \$ 22,924       \$ 134,394         —       1,167,955         1,027,612       1,236,337         \$ 1,050,536       \$ 2,538,686	Actual       Actual         \$ 22,924       \$ 134,394       \$         — 1,167,955       1,027,612       1,236,337         \$ 1,050,536       \$ 2,538,686       \$	Actual         Actual         Unaudited           \$ 22,924         \$ 134,394         \$ 53,126           —         1,167,955         954           1,027,612         1,236,337         1,073,703           \$ 1,050,536         \$ 2,538,686         \$ 1,127,783	Actual       Actual       Unaudited         \$ 22,924       \$ 134,394       \$ 53,126       \$         —       1,167,955       954         1,027,612       1,236,337       1,073,703         \$ 1,050,536       \$ 2,538,686       \$ 1,127,783       \$



# TRANSFERS TO OTHER FUNDS

	 2021 Actual	 2022 Actual	 2023 Unaudited	 2024 Budget
Interfund Subsidies				
Transfer To Rainy Day Res Fund	\$ 7,691,000	\$ 20,000,000	\$ _	\$ _
Transfer To Stadium Fund	10,194,803	9,660,630	9,000,000	10,550,000
Subsidy To St Construction	17,000,000	17,226,982	21,119,200	19,601,569
Transfer to Other SubClasses	17,117,250	312,102,272	147,980,480	7,000,000
Transfer To Debt Service Fund	10,481,633	11,390,236	11,625,298	9,267,354
Transfer To Schools Rec Fund	1,125,000	1,125,000	1,125,000	1,125,000
Subsidy To Sinking Fund	713,819	616,992	731,308	750,000
Subsidy To Cemetery	_	249,480	40,612	476,799
Transfer To Parking Facilities	_	800,000	_	949,175
Subsidy to Golf Courses	605,000	602,817	1,098,794	339,290
Subsidy to Conv Center	1,717,000	1,830,456	2,260,859	2,494,548
Subsidy to Westside Market	493,000	540,375	180,440	465,752
	\$ 67,138,505	\$ 376,145,240	\$ 195,161,991	\$ 53,019,487
Capital Outlay				
Transfer To Capital Project	\$ 15,976,276	\$ 6,300,000	\$ 37,555,800	\$ 3,651,395
	\$ 15,976,276	\$ 6,300,000	\$ 37,555,800	\$ 3,651,395
	\$ 83,114,781	\$ 382,445,240	\$ 232,717,791	\$ 56,670,882



# OTHER ADMINISTRATIVE

		2021 2022 Actual Actual				2023 Unaudited	2024 Budget		
Salaries and Wages									
Full Time Permanent	\$	_	\$	_	\$	_	\$	6,000,000	
	\$	_	\$	_	\$	_	\$	6,000,000	
Benefits									
Hospitalization	\$	_	\$	_	\$	_	\$	2,010,600	
Prescription		_		_		_		424,896	
Dental		_		_		_		77,604	
Vision Care		_		_		_		10,800	
Public Employees Retire System		_		_		_		840,000	
Fica-Medicare		_		_		_		86,998	
Life Insurance		_		_		_		5,496	
	\$	_	\$	_	\$	_	\$	3,456,394	
Other Training & Professional Dues									
Tuition & Registration Fees	\$	_	\$	24,500	\$	_	\$	_	
Professional Dues & Subscript		2,468		14,403		60,517		26,000	
Ohio Municipal League		24,600		24,600		23,517		24,600	
NOACA		68,559		_		338,152		330,000	
Mayors & Mgrs Assoc.		19,500		19,500		_		19,500	
Global Cleveland		125,000		150,000		150,000		150,000	
U.S. Conference Of Mayors		17,511		_		35,022		17,511	
National League Of Cities		19,920		_		62,540		21,051	
Greater Cleveland Partnership		25,000		25,000		_		25,000	
	\$	302,558	\$	258,003	\$	669,748	\$	613,662	
Utilities									
Electricity - Cpp	\$	14,174,615	\$	13,785,551	\$	14,355,379	\$	15,044,400	
	\$	14,174,615	\$	13,785,551	\$	14,355,379	\$	15,044,400	
Contractual Services		077.620		1 125 000		1 210 747	,	1 000 000	
Professional Services	\$	877,628	\$	1,125,000	\$	1,210,747	\$	1,000,000	
Insurance And Official Bonds		5,901		-		_		-	
Property Rental		900,000		3,000,000		3,000,000		3,000,000	
Non Productive Land Sales		_		_		38,990		_	
Other Contractual		244,260		203,161		207,725		250,000	
Justice Center-Tower Maint		_		2,800,000		2,500,000		2,500,000	
Local Match-Grant Programs		_		160,000		100,000		_	
Bank Service Fees		124,102		107,746		68,408		272,798	
	\$	2,151,890	\$	7,395,908	\$	7,125,870	\$	7,022,798	
Expenditure Recovery	<b>*</b>		۲		۲	124464	÷		
Expenditure Recovery	\$		\$		\$	134,464	\$		
	\$		\$		\$	134,464	\$		
	<u>\$</u>	16,629,064	\$	21,439,461	\$	22,285,461	\$	32,137,254	



# OTHER ADMINISTRATIVE

#### Revenues

 2021 Actual		2022 Actual		2023 Unaudited		2024 Budget
\$ 1,688,745	\$	615,208	\$	672,676	\$	652,000
14,428		356,250		_		_
108,963,904		215,000,000		140,911,008		_
5,000		_		_		_
13,989,594		14,150,267		14,733,824		13,346,018
14,530,152		15,576,248		16,072,332		16,185,000
39,078,992		44,868,430		45,241,272		46,102,745
29,422,197		31,125,941		32,000,064		30,836,302
_		_		212,676		21,500,000
0		_		_		_
429,087,081		463,416,301		478,640,904		492,851,495
418		17,474		59,322		_
\$ 636,780,512	\$	785,126,119	\$	728,544,077	\$	621,473,560
\$	\$ 1,688,745 14,428 108,963,904 5,000 13,989,594 14,530,152 39,078,992 29,422,197 — 0 429,087,081 418	\$ 1,688,745 \$ 14,428 108,963,904 5,000 13,989,594 14,530,152 39,078,992 29,422,197 — 0 429,087,081 418	Actual       Actual         \$ 1,688,745       \$ 615,208         14,428       356,250         108,963,904       215,000,000         5,000       —         13,989,594       14,150,267         14,530,152       15,576,248         39,078,992       44,868,430         29,422,197       31,125,941         —       —         0       —         429,087,081       463,416,301         418       17,474	Actual         Actual           \$ 1,688,745         \$ 615,208         \$ 14,428         356,250           \$ 108,963,904         215,000,000         —           \$ 13,989,594         14,150,267         —           \$ 14,530,152         15,576,248         —           \$ 39,078,992         44,868,430         —           \$ 29,422,197         31,125,941         —           \$ 0         —         —           \$ 429,087,081         463,416,301         —           \$ 418         17,474         —	Actual         Actual         Unaudited           \$ 1,688,745         \$ 615,208         \$ 672,676           14,428         356,250         —           108,963,904         215,000,000         140,911,008           5,000         —         —           13,989,594         14,150,267         14,733,824           14,530,152         15,576,248         16,072,332           39,078,992         44,868,430         45,241,272           29,422,197         31,125,941         32,000,064           —         —         212,676           0         —         —           429,087,081         463,416,301         478,640,904           418         17,474         59,322	Actual         Actual         Unaudited           \$ 1,688,745         \$ 615,208         \$ 672,676         \$           14,428         356,250         —           108,963,904         215,000,000         140,911,008           5,000         —         —           13,989,594         14,150,267         14,733,824           14,530,152         15,576,248         16,072,332           39,078,992         44,868,430         45,241,272           29,422,197         31,125,941         32,000,064           —         —         212,676           0         —         —           429,087,081         463,416,301         478,640,904           418         17,474         59,322

 Budget 2023	No. of Employees December 2023	Budget 2024	_
0	0	0	FULL TIME
0	0	125	VACANT FULL TIME
 0	0	125	TOTAL FULL TIME
	-		=
0	0	125	TOTAL DIVISION

# Special Revenue Fund



- **1. Restricted Income Tax Fund:** Since 1981, this fund receives one-ninth of the City's income tax collections. These funds are restricted by law to expenditures for capital improvements and debt service to prevent default.
- **2. Street Construction:** This fund supports basic street maintenance such as snow removal, street repairs, and resurfacing. It is funded primarily by the State Auto License and Gasoline taxes and an operating transfer from the General Fund.
- **3. Rainy Day Reserve Fund:** This fund was created in 1993 in accordance with Ordinance 1987-92. Any general Fund revenues in excess of anticipated expenditures are put toward this fund to be used only during extraordinary circumstances such as significant economic downturns or to fund unanticipated one-time General Fund obligations.
- **4. School Activities:** School payments for recreation and cultural activities are made through this fund group. Revenue is derived from parking and vehicle lessor taxes by transfer payments from the General Fund.

		2021 Actual		2022 Actual		2023 Unaudited	_	2024 Budget	 \$ Change	% Change
RESTRICTED INCOME TAX FUND										
RECEIPTS	\$	53,660,393	\$	58,389,679	\$	61,475,761	\$	61,700,000	\$ 224,239	0%
EXPENDITURES		53,511,822		53,590,754		65,095,000		61,700,000	(3,395,000)	-5%
Net	\$	148,571	\$	4,798,925	\$	(3,619,239)	\$	_	\$ 3,619,239	-100%
Decertifications		98,444		197,244		_		_		_
Beginning Balance		38,172		285,187		5,281,356		1,662,117		
Ending Balance	\$	285,187	\$	5,281,356	\$	1,662,117	\$	1,662,117	\$ 	%
STREET CONSTRUCTION										
RECEIPTS	\$	36,731,084	\$	36,054,233	\$	39,831,809	\$	43,816,574	\$ 3,984,765	10%
EXPENDITURES	_	35,097,405	_	37,257,402	_	46,419,075	_	42,926,600	(3,492,475)	-8%
Net	\$	1,633,679	\$	(1,203,169)	\$	(6,587,266)	\$	889,974	\$ 7,477,240	-114%
Decertifications		45,273		87,952		38,077		_		_
Beginning Balance		6,155,704		7,834,656		6,719,439		170,250		
Ending Balance	\$	7,834,656	\$	6,719,439	\$	170,250	\$	1,060,224	\$ 889,974	523%
FT Staffing Levels		137		137		142		151		_
RAINY DAY RESERVE FUND										
RECEIPTS	\$	7,721,621	\$	20,824,876	\$	1,767,100	\$	_	\$ (1,767,100)	%
EXPENDITURES			·						_	<u></u> %
Net	\$	7,721,621	\$	20,824,876	\$	1,767,100	\$	_	\$ (1,767,100)	-100%
Beginning Balance		37,285,738		45,007,359		65,832,235	_	67,599,335		
Ending Balance	\$	45,007,359	\$	65,832,235	\$	67,599,335	\$	67,599,335	\$ 	%
SCHOOL ACTIVITIES										
RECEIPTS	\$	1,125,000	\$	1,125,000	\$	1,125,000	\$	1,125,000	\$ _	%
EXPENDITURES		1,125,000		1,125,000		1,125,000		1,125,000		%
Net	\$	_	\$	_	\$	_	\$	_		%
Beginning Balance										
Ending Balance	\$		\$		\$		\$		\$ 	%
PAYROLL RESERVE										
RECEIPTS	\$	_	\$	90,000,000	\$	_	\$	_	\$ _	%
EXPENDITURES		_						17,000,000	17,000,000	%
Net	\$	_	\$	90,000,000	\$	_	\$	(17,000,000)	\$ (17,000,000)	%
Beginning Balance										
Ending Balance	\$	_	\$	90,000,000	\$	90,000,000	\$	73,000,000	\$ (17,000,000)	-19%



	 2021 Actual	 2022 Actual	 2023 Jnaudited	 2024 Budget	_	\$ Change	% Change
CLEVELAND STADIUM							
RECEIPTS	\$ 15,321,179	\$ 14,784,784	\$ 14,558,104	\$ 14,900,000	\$	341,896	2%
EXPENDITURES	22,444,740	18,754,842	13,300,292	15,898,532		2,598,240	20%
Net	\$ (7,123,561)	\$ (3,970,058)	\$ 1,257,812	\$ (998,532)	\$	(2,256,344)	-179%
Decertifications	_	_	_	_		_	_
Beginning Balance	34,590,242	27,466,681	23,496,623	24,754,435		1,257,812	_
Ending Balance	\$ 27,466,681	\$ 23,496,623	\$ 24,754,435	\$ 23,755,903	\$	(998,532)	-4%

# Special Revenue Funds



# RESTRICTED INCOME TAX

		2021 Actual	 2022 Actual	 2023 Unaudited	 2024 Budget
Interfund Subsidies					
Transfer to Other SubClasses	\$	36,821,484	\$ 38,969,104	\$ 41,910,316	\$ 45,675,000
	\$	36,821,484	\$ 38,969,104	\$ 41,910,316	\$ 45,675,000
Capital Outlay					
Transfer To Capital Project	\$	14,612,047	\$ 12,519,535	\$ 22,223,074	\$ 15,225,000
	\$	14,612,047	\$ 12,519,535	\$ 22,223,074	\$ 15,225,000
Debt Service					
Professional Srvcs-Debt Srvc	\$	369	\$ 381	\$ 392	\$ _
Principal		1,522,971	1,582,848	473,353	400,000
Interest		554,950	518,886	487,865	400,000
	\$	2,078,290	\$ 2,102,114	\$ 961,611	\$ 800,000
	\$	53,511,821	\$ 53,590,753	\$ 65,095,001	\$ 61,700,000
Revenues					
		2021 Actual	 2022 Actual	 2023 Unaudited	 2024 Budget
Transfers In	\$	_	\$ _	\$ 340,000	\$ _
Income Tax		53,635,886	57,927,038	59,830,115	60,900,000
Interest Earnings/Investment Income	_	24,507	462,641	1,305,648	800,000
	\$	53,660,393	\$ 58,389,678	\$ 61,475,763	\$ 61,700,000



#### Commissioner Randall Scott

**Mission Statement:** To maintain a safe/clean pavement condition and bridge condition along the major, minor and residential streets within the City of Cleveland by deploying several programs aimed at maintaining and improving the city's infrastructure.

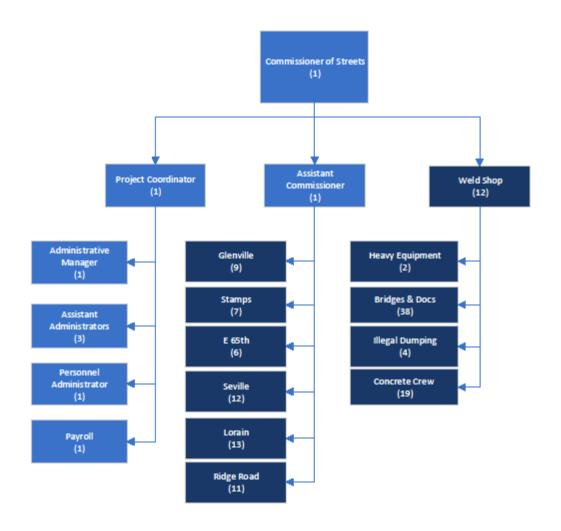
**Summary:** The Division is responsible for programs that ensure the safety and functionality of the city's streets, which are critical components of its infrastructure and economy. This includes all aspects of Snow and Ice Control, Pavement Repairs, Street Resurfacing, Bridge Maintenance, Streets Sweeping, Graffiti Abatement and Illegal Dumping Abatement.


**Key Programs:** Bridge Maintenance, Graffiti Abatement, Snow and Ice Control, Street Resurfacing, Illegal Dumping

			Historic Data	1
	Output Metric	2021	2022	2023*
1	Total Tons Used "Potholes"	2,232 tons	2,369 tons	2,369 tons
2	Street Sweeping Miles	3,780	2,520	2,520
3	Lineal Footage of Leaf Pick-Up	842 curb miles	842 curb miles	824 curb miles
4	Illegal dump sites serviced (Summer)	1,970	1,970	3,195

<sup>\*</sup>As of 9/30/23









		2021 Actual		2022 Actual		2023 Unaudited		2024 Budget
Salaries and Wages								
Full Time Permanent	\$	9,125,777	\$	8,607,901	\$	9,289,230	\$	10,985,201
Seasonal		4,281,692		5,719,270		6,617,161		5,635,747
Injury Pay		1,562		_		_		_
Longevity		54,775		51,850		54,850		53,500
Wage Settlements		137		_		_		_
Vacation Conversion		19,552		_		13,350		_
Separation Payments		185,783		68,618		97,995		100,000
Bonus Incentive		_		7,000		1,000		_
Overtime		1,210,103		2,003,035		1,635,340		1,500,000
	\$	14,879,379	\$	16,457,674	\$	17,708,925	\$	18,274,448
Benefits								
Hospitalization	\$	1,516,075	\$	1,473,016	\$	1,656,895	\$	1,861,955
Prescription		320,771		316,270		347,854		381,222
Dental		69,753		61,990		59,512		67,123
Vision Care		12,043		10,806		11,060		13,924
Public Employees Retire System		2,059,470		2,041,289		2,446,656		2,588,698
Fica-Medicare		207,544		230,587		249,038		241,948
Workers' Compensation		384,439		393,769		365,901		671,660
Life Insurance		6,016		5,687		4,990		7,481
Unemployment Compensation		50,837		100,709		116,136		150,000
Clothing Allowance		41,318		38,800		41,242		40,100
Tool Insurance		4,470		3,960		4,630		260
Clothing Maintenance		19,050		17,775		18,300		24,675
	\$	4,691,787	\$	4,694,657	\$	5,322,212	\$	6,049,046
Other Training & Professional Dues								
Travel	\$	_	\$	3,190	\$	10,788	\$	_
Training				_		4,125		_
	\$	_	\$	3,190	\$	14,913	\$	_
<b>Utilities</b> Brokered Gas Supply	خ	80,108	\$	145,413	\$	49,019	ċ	132,851
	\$	00,100	Ş	145,415	Ş	49,019	Ş	
Water		40,000		- 64 676		120 405		8,480
Gas		48,088		64,676		129,495		124,656
Electricity - Cpp		100,323		84,936		94,410		144,139
Electricity - Other		21,293		34,667		30,123		32,311
Security & Monitoring System		44,367	_			11,149	_	11,149
Contractual Services	\$	294,178	\$	329,693	\$	314,195	\$	453,586
Professional Services	\$	277,102	\$	416,798	\$	299,013	\$	261,550
	4	_,,,,,,	7	. 10,7 50	7		~	_0.,550

# **Special Revenue Funds**



# STREET CONSTRUCTION, MAINTENANCE & REPAIR

### **Expenditures (Continued)**

		2021 Actual		2022 Actual		2023 Unaudited		2024 Budget
Medical Services		_		_		_		2,500
Parking In City Facilities		4,308		4,758		7,589		6,604
Property Rental		169,989		125,000		125,000		125,000
Equipment Rental		85,999		147,400		42,000		80,000
Other Contractual		900		81,729		190,775		252,000
Other Contractual	\$	538,298	\$	775,685	\$	664,376	<u> </u>	727,654
Materials & Supplies	J	330,230	,	773,003	Ţ	004,370	Ţ	727,034
Postage	\$	_	\$	_	\$	154	\$	_
Salt & De-Icer		2,237,576		2,212,217		1,237,759		2,250,000
Construction Equipment Parts		_		49,999		_		_
Clothing		_		_		3,000		3,000
Hardware & Small Tools		_		_		17,753		10,000
Welding Supplies & Equipment		58,675		10,000		100,092		100,092
Boilers, Heaters & Cool Equip		20,000		10,000		_		15,450
Seed, Fertilizer & Herbicide		6,750		_		6,483		8,000
Small Equipment		67,145		60,975		47,864		45,500
Electrical Supplies		12,102		49,999		49,999		49,999
Fence, Posts & Bars		13,365		_		_		1,090
Hygiene And Cleaning Supplies		22,489		44,689		15,000		23,000
Painting Equipment & Supplies		25,192		20,331		26,630		17,630
Motors And Pumps		6,036		12,540		_		_
Lumber, Glass, And Drywall		28,506		34,256		48,404		13,600
Other Supplies		186,929		231,031		380,296		250,000
Guard Rail Supplies		49,944		72,703		1,366,270		30,000
Bridge Maintenance Supplies		270,625		247,485		465,119		639,885
Safety Equipment		51,472		43,204		28,639		30,000
Just In Time Office Supplies		7,461		4,007		1,940		4,000
Building Maintenance Supplies		_		8,349		_		6,000
Paving Material		2,150		_		131,295		150,000
Asphalt		194,250		185,455		80,288		450,000
Cement Sand & Gravel		382,828		380,339		68,023		475,000
Misc Maintenance Supplies		577,767		321,677		151,491		237,932
	\$	4,221,261	\$	3,999,256	\$	4,226,499	\$	4,810,178
Maintenance								
Computer Software Maintenance	\$	_	\$	138,877	\$	23,959	\$	24,000
Maintenance Machinery & Tools		_		_		_		15,450
Repair Of Overhead Doors		45,835		91,484		31,596		30,000
	\$	45,835	\$	230,361	\$	55,555	\$	69,450



#### **Expenditures (Continued)**

Expenditures (continued)				
	 2021 Actual	 2022 Actual	 2023 Unaudited	2024 Budget
Claims, Refunds, Maintenance				
Judgments, Damages, & Claims	\$ _	\$ 1,000	\$ _	\$ 5,000
	\$ _	\$ 1,000	\$ _	\$ 5,000
Interdepart Service Charges				
Charges From Telephone Exch	\$ 167,145	\$ 52,103	\$ 60,501	\$ 99,345
Charges From Radio Comm System	180,024	120,885	155,156	171,597
Charges From W.P.C.	2,472	7,246	11,515	10,000
Charges From Print & Repro	26,680	31,765	23,276	27,727
Charges From Central Storeroom	111	101	172	191
Charges From M.V.M.	3,140,654	3,915,868	6,116,700	5,593,917
Charges From Waste Collection	6,912	8,064	6,480	4,608
	\$ 3,523,997	\$ 4,136,032	\$ 6,373,799	\$ 5,907,385
Capital Outlay				
Building Betterments -Existing	\$ _	\$ _	\$ 170,600	\$ _
Local Resurfacing	1,602,668	2,773,081	2,711,230	2,773,081
Street Const/Reconst	300,000	_	_	_
Transfer To Capital Project	5,000,000	3,856,772	8,856,772	3,856,772
	\$ 6,902,668	\$ 6,629,853	\$ 11,738,602	\$ 6,629,853
	\$ 35,097,404	\$ 37,257,402	\$ 46,419,076	\$ 42,926,600
Revenues				 
	 2021 Actual	 2022 Actual	 2023 Unaudited	 2024 Budget
Charges For Services	\$ 13,413	\$ 12,889	\$ 8,280	\$ 5,035,000
Licenses & Permits	1,096,279	544,756	396,603	895,200
Miscellaneous	755,815	170,556	2,981	400

17,856,630

17,000,000

36,731,085

8,948

17,908,354

17,226,982

36,054,233

190,697

Other Shared Revenue

Interest Earnings/Investment Income

Transfers In

17,888,301

21,119,200

39,831,809

416,445

18,074,405

19,601,569

43,816,574

210,000



#### **COMPARISON OF STAFFING LEVEL**

	Budget 2024	lo. of Employees December 2023	Budget 2023
2 <b>FULL TIME</b>	142	142	151
VACANT FULL TIME	9	0	0
1 TOTAL FULL TIME	151	142	151
1 SEASONAL	161	161	177
VACANT SEASONAL	22	0	0
3 TOTAL SEASONAL (PEA	183	161	177
	<del></del>	· <del></del>	
4 TOTAL DIVISION	334	303	328

<sup>\*</sup> Due to the seasonal nature of the division, position titles vary throughout the year. Therefore, averages, rather than actual employees are used.



# SCHOOLS RECREATION & CULTURAL

	 2021 Actual	 2022 Actual	 2023 Unaudited	 2024 Budget
Contractual Services				
Other Contractual	\$ 1,125,000	\$ 1,125,000	\$ 1,125,000	\$ 1,125,000
	\$ 1,125,000	\$ 1,125,000	\$ 1,125,000	\$ 1,125,000
	\$ 1,125,000	\$ 1,125,000	\$ 1,125,000	\$ 1,125,000
Revenues				
	 2021 Actual	 2022 Actual	 2023 Unaudited	 2024 Budget
Transfers In	\$ 1,125,000	\$ 1,125,000	\$ 1,125,000	\$ 1,125,000
	\$ 1,125,000	\$ 1,125,000	\$ 1,125,000	\$ 1,125,000

# **Special Revenue Funds**



# CLEVELAND STADIUM

	 2021 Actual	 2022 Actual	 2023 Unaudited	 2024 Budget
Contractual Services				
Professional Services	\$ 177,853	\$ _	\$ 59,300	\$ 50,000
Insurance And Official Bonds	394,692	510,000	641,891	750,000
Stadium Property Tax	829,895	798,532	796,202	798,532
	\$ 1,402,440	\$ 1,308,532	\$ 1,497,393	\$ 1,598,532
Interfund Subsidies				
Transfer To Debt Service Fund	\$ 9,042,300	\$ 9,514,073	\$ 7,171,699	\$ 9,300,000
	\$ 9,042,300	\$ 9,514,073	\$ 7,171,699	\$ 9,300,000
Capital Outlay				
Transfer to other SubFunds	\$ 12,000,000	\$ 7,932,236	\$ 4,631,200	\$ 5,000,000
	\$ 12,000,000	\$ 7,932,236	\$ 4,631,200	\$ 5,000,000
	\$ 22,444,740	\$ 18,754,841	\$ 13,300,291	\$ 15,898,532
Revenues				
	 2021 Actual	 2022 Actual	 2023 Unaudited	 2024 Budget
Charges For Services	\$ 250,000	\$ 250,000	\$ 250,000	\$ 250,000
Miscellaneous	_	4,733	_	_
Other Shared Revenue	4,870,011	4,669,485	4,566,882	4,000,000
Transfers In	10,194,803	9,660,630	9,000,000	10,550,000
Interest Earnings/Investment Income	 6,365	 199,936	 741,222	 100,000
	\$ 15,321,179	\$ 14,784,784	\$ 14,558,104	\$ 14,900,000



# Payroll Reserve Fund

### **Expenditures**

			udited Budget
Capital Outlay			
Transfer to other SubFunds	\$ <u> </u>	<u> </u>	\$ 17,000,000
	\$ <b>—</b> \$	_ \$	\$ 17,000,000
	\$ <u> </u>	<u> </u>	<b>—</b> \$ 17,000,000

#### **Revenues**

	2021 Actual		2022 Actual	)23 Idited	 2024 Budget
Transfers In	\$	_	\$ 90,000,000	\$ _	\$ _
	\$	_	\$ 90,000,000	\$ _	\$ 

# **Major Enterprise Funds**



Enterprise Funds are used to account for operations that function like private business enterprises and are financed primarily by user fees to the general public. Major Enterprises, such as Public Utilities and Airports, are totally self-supporting.



		2021 Actual		2022 Actual	 2023 Unaudited	_	2024 Budget	 \$ Change	% Change
UTILITIES ADMINISTRATION									
RECEIPTS	\$	6,664,977	\$	8,161,291	\$ 6,738,097	\$	9,520,998	\$ 2,782,901	41%
EXPENDITURES		6,786,318		7,248,894	 6,767,965		8,907,797	 2,139,832	32%
Net	\$	(121,341)	\$	912,397	\$ (29,868)	\$	613,201	\$ 643,069	- 2,153 %
Decertifications		1,332		12,788	333		_		_
Beginning Balance		413,727		293,718	1,218,903		1,189,368		_
Ending Balance	\$	293,718	\$	1,218,903	\$ 1,189,368	\$	1,802,569	\$ 613,201	52%
FT Staffing Levels		57		48	54		74	20	37%
FISCAL CONTROL									
RECEIPTS	\$	7,679,630	\$	7,607,013	\$ 7,538,060	\$	9,565,804	\$ 2,027,744	27%
EXPENDITURES		7,854,058		7,689,164	6,064,230		8,668,806	2,604,576	43%
Net	\$	(174,428)	\$	(82,151)	\$ 1,473,830	\$	896,998	\$ (576,832)	-39%
Decertifications		1,326		_	138,220		_		-
Beginning Balance		293,620		120,518	38,367		1,650,417		-
Ending Balance	\$	120,518	\$	38,367	\$ 1,650,417	\$	2,547,415	\$ 896,998	54%
FT Staffing Levels		75		68	70		83	13	19%
WATER									
RECEIPTS	\$	323,234,887	\$	323,865,268	\$ 331,804,285	\$	382,916,888	\$ 51,112,603	15%
EXPENDITURES		328,330,826		339,638,136	349,510,707		345,435,242	(4,075,465)	-1%
Net	\$	(5,095,939)	\$	(15,772,868)	\$ (17,706,422)	\$	37,481,646	\$ 55,188,068	-3129
Decertifications		538,348		448,459	1,983,770		_		-
Beginning Balance		192,274,741		187,717,150	172,392,741		156,670,089		-
Ending Balance	\$ <b>1</b>	87,717,150	\$ 1	172,392,741	\$ 156,670,089	\$ '	194,151,735	\$ 37,481,646	24%
FT Staffing Levels		991		909	873		1,188	315	36%
WATER POLLUTION CONTROL									
RECEIPTS	\$	28,197,946	\$	31,379,041	\$ 35,475,225	\$	38,570,312	\$ 3,095,087	9%
EXPENDITURES		27,201,922		29,661,275	34,837,682		42,105,590	7,267,908	21%
Net	\$	996,024	\$	1,717,766	\$ 637,543	\$	(3,535,278)	\$ (4,172,821)	-6559
Decertifications		1,367		80,110	2,095		_		_
Beginning Balance		21,821,560		22,818,951	24,616,827		25,256,465		_
Ending Balance	\$	22,818,951	\$	24,616,827	\$ 25,256,465	\$	21,721,187	\$ (3,535,278)	-14%
FT Staffing Levels		127	_	125	126		171	45	36%



	2021 Actual	2022 Actual	2023 Unaudited	2024 Budget	\$ Change	% Change
CLEVELAND PUBLIC POWER						
RECEIPTS	\$ 200,033,650	\$ 192,856,233	\$ 199,391,641	\$ 213,159,743	\$ 13,768,102	7%
EXPENDITURES	197,231,864	202,262,488	188,899,941	213,908,556	25,008,615	13%
Net	\$ 2,801,786	\$ (9,406,255)	\$ 10,491,700	\$ (748,813)	\$ (11,240,513)	-107%
Decertifications	32,409	34,056	49,351	_		_
Beginning Balance	26,575,140	29,409,335	20,037,136	30,578,187		_
Ending Balance	\$ 29,409,335	\$ 20,037,136	\$ 30,578,187	\$ 29,829,374	\$ (748,813)	-2%
FT Staffing Levels	204	201	209	290	81	39%
PORT CONTROL						
RECEIPTS	\$ 167,495,302	\$ 156,166,157	\$ 151,951,288	\$ 185,415,029	\$ 33,463,741	22%
EXPENDITURES	149,025,510	157,261,097	168,752,835	185,415,029	16,662,194	10%
Net	\$ 18,469,792	\$ (1,094,940)	\$ (16,801,547)	\$ —	\$ 16,801,547	-100%
Receivables & Adjustments	4,228,920	(1,147,449)	_	_		_
Decertifications	57,065	1,786,765	294,198	_		_
Beginning Balance	95,656,034	118,411,811	117,956,187	101,448,838		_
Ending Balance	\$ 118,411,811	\$ <b>117,956,187</b>	\$ 101,448,838	\$ 101,448,838	\$ —	%
FT Staffing Levels	296	305	300	416	116	39%



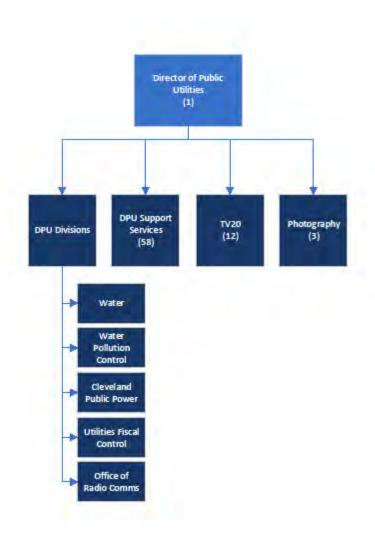
### UTILITIES GENERAL ADMINISTRATION

#### Director Martin J. Keane

**Mission Statement:** To provide administrative control and supervision over the Division of Utilities Fiscal Control, Water, Water Pollution Control, Cleveland Public Power, the Office of Radio Communication, TV20 and the Photography Lab.

**Summary:** The Division of Utilities Administration is specifically designed to have administrative charge, control, and supervision over the Divisions of Utilities Fiscal Control, Water, Water Pollution Control, Cleveland Public Power and the Office of Radio Communications. Functions and duties of the various divisions are treated separately under their respective headings. In addition, the Division of Utilities Administration is responsible for providing high quality customer service to customers of the Divisions of Water, Water Pollution Control, and Cleveland Public Power.

**Key Programs:** Strategic leadership and operational oversight of the Department of Public Utilities



# Major Enterprise Funds

# 311

# UTILITIES GENERAL ADMINISTRATION

		2021 Actual		2022 Actual		2023 Unaudited		2024 Budget
Salaries and Wages								
Full Time Permanent	\$	3,971,526	\$	3,560,983	\$	3,893,083	\$	5,237,127
Student Trainees		51,107		20,386		34,332		158,748
Longevity		20,275		21,400		20,288		22,025
Vacation Conversion		63,783		_		42,032		_
Separation Payments		118,051		175,921		59,592		72,000
Bonus Incentive		_		43,000		1,000		_
Overtime		18,464		53,981		72,590		54,500
	\$	4,243,205	\$	3,875,671	\$	4,122,917	\$	5,544,400
Benefits	<b>,</b>	C1C 024	¢	550.025	۲.	605 216	<b>,</b>	1 070 560
Hospitalization	\$	616,034	\$	550,025	\$	605,316	\$	1,070,560
Prescription		129,048		113,709		126,020		222,157
Dental		31,326		26,761		25,914		39,529
Vision Care		5,517		4,312		4,489		7,160
Public Employees Retire System		592,204		513,081		559,043		769,443
Fica-Medicare		57,709		53,082		57,827		80,094
Workers' Compensation		43,245		39,524		39,935		49,900
Life Insurance		2,583		2,222		1,868		3,698
Unemployment Compensation		1 477 665	_	3,549	_	6,222	_	2 242 541
Other Training & Professional Dues	\$	1,477,665	\$	1,306,264	\$	1,426,634	\$	2,242,541
Travel	\$	2,282	\$	823	\$	20,489	\$	36,000
Tuition & Registration Fees		2,696		4,987		10,198		20,000
Professional Dues & Subscript		414		914		2,050		10,000
·	\$	5,392	\$	6,724	\$	32,737	\$	66,000
Contractual Services								
Professional Services	\$	5,169	\$	140,142	\$	66,496	\$	285,000
Cable Professional Services		4,252		5,554		6,257		6,500
Mileage (Private Auto)		659		1,580		1,861		3,300
Advertising And Public Notice		1,146		3,500		18,800		79,000
Program Promotion		10,000		70,380		55,752		30,000
Parking In City Facilities		16,205		17,891		17,828		22,120
Insurance And Official Bonds		100		_		_		_
Property Rental		118,728		118,728		118,728		118,728
Other Contractual		155,090		192,063		253,106		277,250
	\$	311,349	\$	549,837	\$	538,827	\$	821,898
Materials & Supplies					,			
Postage	\$	97	\$	13	\$	74	\$	500
Computer Supplies		884		_		_		1,000



### UTILITIES GENERAL ADMINISTRATION

### **Expenditures (Continued)**

	 2021 Actual	 2022 Actual	 2023 Unaudited	 2024 Budget
Computer Hardware	472	7,455	1,320	6,000
Computer Software	2,443	468	_	4,500
Office Furniture & Equipment	_	1,414	_	3,000
Photographic Supplies	8,159	9,233	8,885	18,000
Other Supplies	14,795	526	6,895	52,500
Just In Time Office Supplies	1,818	3,528	2,614	7,600
	\$ 28,667	\$ 22,637	\$ 	\$ 93,100
Maintenance				
Maintenance Office Equipment	\$ _	\$ _	\$ 15,000	\$ 15,500
Maintenance Contracts	4,737	7,797	8,470	12,000
Computer Software Maintenance	1,000	10,922	5,933	7,700
Maintenance Utility Systems	3,024	13,251	4,893	20,000
Maintenance Misc. Equipment	4,607	8,614	9,698	10,000
	\$ 13,368	\$ 40,585	\$ 43,995	\$ 65,200
Claims, Refunds, Maintenance				
Judgments, Damages, & Claims	\$ _	\$ _	\$ 10,000	\$ _
Indirect Cost	670,053	670,052	_	_
	\$ 670,053	\$ 670,052	\$ 10,000	\$ _
Interdepart Service Charges				
Charges From Telephone Exch	\$ 2,874	\$ 4,529	\$ 4,164	\$ 6,837
Charges From Print & Repro	9,635	16,279	12,265	14,611
Charges From Central Storeroom	13	4	46	51
Charges From M.V.M.	 16,766	 2,483	2,988	 3,159
	\$ 29,289	\$ 23,295	\$ 19,463	\$ 24,658
Capital Outlay				
Trucks	\$ 7,330	\$ _	\$ _	\$ 50,000
Other Equipment	_	3,829	34,604	_
Transfer To Capital Project	_	750,000	250,000	_
Transfer To Water Capital Proj	 	 	 269,000	 
	\$ 7,330	\$ 753,829	\$ 553,604	\$ 50,000
	\$ 6,786,318	\$ 7,248,894	\$ 6,767,966	\$ 8,907,797
Revenues				
	 2021 Actual	 2022 Actual	 2023 Unaudited	 2024 Budget
Charges For Services	\$ 5,165,097	\$ 6,018,235	\$ 4,929,584	\$ 7,771,632
Miscellaneous	1,499,881	2,143,056	1,808,513	1,749,366
	\$ 6,664,977	\$ 8,161,291	\$ 6,738,097	\$ 9,520,998



# UTILITIES GENERAL ADMINISTRATION

#### **COMPARISON OF STAFFING LEVEL**

N	lo. of Employees	•	
Budget 2023	December 2023	Budget 2024	=
73	54	54	FULL TIME
0	0	20	VACANT FULL TIME
73	54	74	TOTAL FULL TIME
			_
10	1	1	TRAINEE
0	0	15	VACANT TRAINEE
10	1	16	TOTAL TRAINEE
			_
83	55	90	TOTAL DIVISION



#### UTILITIES FISCAL CONTROL

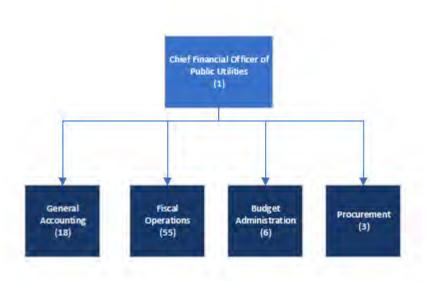
#### Chief Finance Officer Catherine Troy

**Mission Statement:** To provide professional financial management services and protect the fiscal integrity of funds and assets for all divisions of the City of Cleveland, Department of Public Utilities by monitoring collection of revenue and efficient allocation and expending of funds necessary to support the Public Utilities operation. The Division follows the guidance of the City of Cleveland Department of Finance for all fiscal matters

**Summary:** The Division works to support the operation of Utilities Administration, Office of Radio Communications, the Divisions of Water, Water Pollution Control, and Cleveland Public Power.

**Key Programs:** Long term financial planning, budgeting, procurement, accounts payable, utility payment processing, debt oversight, grant management, accurate and auditable financial statement, and inventory

	Ontant Matrix	Historic Data						
Ī	Output Metric	2021	2022	2023				
1	Payments Processed	8,033,453	7,966,244	7,776,900				



# Major Enterprise Funds

# 315

# UTILITIES FISCAL CONTROL

Stalries and Wages         Full Time Permanent         \$ 4,583,929         \$ 4,215,756         \$ 4,048,577         \$ 5,395,120           Millitary Leave         36,575         34,650         33,255         45,000         36,000			2021 Actual		2022 Actual		2023 Unaudited		2024 Budget
Pull Time Permanent	Salaries and Wages								
Longevity         36,575         34,605         33,225         33,225           Vacation Conversion         38,124         ————————————————————————————————————	Full Time Permanent	\$	4,583,929	\$	4,215,756	\$	4,048,577	\$	5,395,120
Vacation Conversion         38,124         ————————————————————————————————————	Military Leave		_		_		510		_
Separation Payments         134,49         9,755         47,130         65,000           Bonus Incentive         2,902         61,496         29,000         7,500           Overtime         2,902         61,496         69,004         7,500           Remefits         3,482,140         8,483,656         8,427,30         8,568,845           Benefits         8         7,974,84         8,749,00         8,755,128         8,124,000           Prescription         616,225         151,950         151,289         253,269           Dental         6,62,25         151,950         5,749         8,232           Public Employees Retire System         666,150         6,057,9         5,749         7,772,44           Fica-Medicare         66,375         60,851         5,793         7,772,44           Fica-Medicare         63,375         60,851         3,748         4,602           Unterpresentation Employees         1,800         1,600	Longevity		36,575		34,650		33,250		33,825
Bonus Incentive         29022         61,496         29,000         75,000           Overtime         29022         61,496         69,049         75,000           Benefits         8         4,439,656         \$ 4,227,530         \$ 5,568,945           Brescription         5         794,784         \$ 719,000         \$ 152,897         253,600           Prescription         665,225         151,590         515,289         253,600           Dental         39,291         33,310         29,370         44,222           Vision Care         66,692         5,790         5,494         8,376           Public Employees Retire System         66,615         66,050         5,793         777,294           Workers' Compensation         43,433         45,488         37,483         47,252           Life Insurance         3,360         3,124         2,498         4,602           Unemployment Compensation         1,80         1,60         1,30         1,50           Clothing Allowance         1,80         1,60         1,30         1,50           Clothing Allowance         1,80         1,60         1,30         1,50           Clothing Maintenance         5         1,80         3,30	Vacation Conversion		38,124		_		_		_
Overtime         29,022         61,486         69,048         75,000           Benefits         Benefits         Floorpitalization         \$ 794,788         \$ 149,000         \$ 152,899         25,269,000           Prescription         616,225         151,950         152,899         253,269           Dental         39,291         33,310         29,370         42,222           Vision Care         66,692         5,790         5,494         8,376           Public Employees Retire System         666,150         60,504         579,437         777,294           Fica-Medicare         66,375         60,851         5,793         772,94           Workers Compensation         4,343         45,488         37,483         4,602           Unemployment Compensation         3,360         1,102         1,500           Clothing Aliowance         1,800         1,680         1,320         1,500           Clothing Maintenance         5,783         1,680         1,320         1,500           Travel         5         1,800         1,610         1,500           Other Training & Professional Dues         3,24         3,368         4,167         1,000           Other Training Supplies         3,24	Separation Payments		134,490		92,753		47,130		65,000
Benefits         Benefits         Company of the part of the	Bonus Incentive		_		35,000		29,000		_
Benefits           Hostpalization         \$ 794,784         \$ 749,000         \$ 756,128         \$ 1,240,070           Prescription         165,225         151,950         152,000         23,269           Dental         39,291         33,301         29,370         44,222           Vision Care         66,602         5,700         5,743         8,772,94           Public Employees Retire System         66,615         60,504         5,743         7,772,94           Fica-Medicare         66,375         60,851         5,743         7,772,94           Workers' Compensation         43,433         45,488         37,483         4,602           Unemployment Compensation         7,000         1,000         1,000         1,000         1,000           Clothing Allowance         1,000         1,000         1,100         1,500 </td <td>Overtime</td> <td></td> <td>29,022</td> <td></td> <td>61,496</td> <td></td> <td>69,064</td> <td></td> <td>75,000</td>	Overtime		29,022		61,496		69,064		75,000
Hospitalization         \$ 794,784         \$ 749,000         \$ 756,128         \$ 1,240,070           Prescription         165,225         151,950         152,897         253,269           Dental         39,291         33,310         29,370         44,222           Vision Care         66,692         5,790         5,494         8,376           Public Employees Retire System         666,150         605,046         579,437         777,294           Fica-Medicare         663,55         60,851         579,733         772,94           Workers' Compensation         43,433         45,488         37,483         47,525           Life Insurance         3,360         3,124         2,498         4,602           Unemployment Compensation         —         —         —         1,902         —           Clothing Allowance         1,800         1,680         1,320         1,560           Clothing Maintenance         1,800         1,680         1,120         1,500           Total Straining Supplies         5         7,786,699         1,681         3,162         3,436         1,500           Travel Training Supplies         1,61         8.39         1,61         3,00         4,00		\$	4,822,140	\$	4,439,656	\$	4,227,530	\$	5,568,945
Prescription         165,225         151,950         152,875         253,269           Dental         39,291         33,310         29,370         44,222           Vision Care         6,692         5,790         5,494         8,376           Public Employees Retire System         666,150         605,046         579,437         777,294           Fica-Medicare         66,375         60,851         57,933         772,294           Workers' Compensation         43,433         45,488         37,483         47,252           Life Insurance         3,360         3,124         2,498         4,602           Unemployment Compensation         1,800         1,680         1,130         1,500           Clothing Allowance         1,800         1,680         1,100         1,500           Clothing Maintenance         1,800         1,400         1,100         1,500           Clothing Maintenance         9,788,609         1,687,698         1,625,450         \$2,455,439           Travel         \$ 7,788,609         1,251         \$ 3,465         \$ 15,000           Tutter Symplies         5         1,251         \$ 3,465         \$ 15,000           Other Training Supplies         7,30         5,	Benefits								
Dental         39,291         33,310         29,370         44,222           Vision Care         6,692         5,790         5,494         8,376           Public Employees Retire System         666,150         605,046         579,437         777,294           Fica-Medicare         66,375         60,851         57,793         77,294           Workers' Compensation         43,433         45,488         37,483         47,252           Life Insurance         3,360         3,124         2,498         4,602           Unemployment Compensation         -         -         -         1,932         -           Clothing Allowance         1,800         1,680         1,320         1,500           Clothing Maintenance         1,800         1,680         1,100         1,500           Clothing Maintenance         1,800         1,680         1,625,450         \$ 2,455,439           Total Clothing Maintenance         1,800         1,600         1,000         1,500           Total Clothing Maintenance         1,800         1,610         1,610         1,610         1,610         1,610         1,610         1,610         1,610         1,610         1,610         1,610         1,610         1,610         <	Hospitalization	\$	794,784	\$	749,060	\$	756,128	\$	1,240,070
Vision Care         6,692         5,790         5,494         8,376           Public Employees Retire System         666,150         605,046         579,437         777,294           Fica-Medicare         66,375         60,851         57,933         77,294           Workers' Compensation         43,433         45,488         37,483         47,252           Life Insurance         3,360         3,124         2,498         4,602           Unemployment Compensation         -         -         1,932         -           Clothing Allowance         1,800         1,680         1,320         1,500           Clothing Maintenance         1,500         1,600         1,100         1,500           Clothing Maintenance         1,500         1,657,698         1,625,450         2,2455,439           Other Training Symptics         5         1,251         3,466         5,150,00           Travel         5         3         3,368         4,167         10,000           Other Training Supplies         1,61         839         1,044         7,000           Torofessional Dues & Subscript         1,61         839         1,04         7,000           Other Supplies         7,75	Prescription		165,225		151,950		152,897		253,269
Public Employees Retire System         666,150         605,046         579,437         777,294           Fica-Medicare         66,375         60,851         57,793         77,294           Workers' Compensation         43,433         45,488         37,483         47,252           Life Insurance         3,360         3,124         2,498         4,602           Unemployment Compensation         —         —         1,932         —           Clothing Allowance         1,800         1,680         1,320         1,500           Clothing Maintenance         1,500         1,607,698         1,625,450         2,2455,439           Chrother Training & Professional Dues           Travel         \$         \$         1,501         1,557,698         1,625,450         \$         1,500           Travel         \$         \$         1,501         3,368         4,167         1,000           Other Training Supplies         173         —         —         —         —           Travel         1,641         839         1,044         7,000         —           Other Training Supplies         7         5,457         5,677         5,670         3,000           Parking In City Facilit	Dental		39,291		33,310		29,370		44,222
Fica-Medicare         66,375         60,851         57,793         77,294           Workers' Compensation         43,433         45,488         37,483         47,252           Life Insurance         3,360         3,124         2,498         4,602           Unemployment Compensation         —         —         1,932         —           Clothing Allowance         1,800         1,680         1,320         1,560           Clothing Maintenance         1,500         1,400         1,100         1,500           Town         5,178,860         1,625,400         1,500         1,500           Town         5         7,860         1,500         1,500         1,500           Other Training Supplies         1,614         8.3         1,041         7,000         1,500         1,500         1,500         1,500         1,500         1,500         1,500         1,500         1,500         1,500         1,500         1,500	Vision Care		6,692		5,790		5,494		8,376
Workers' Compensation         43,433         45,488         37,483         47,252           Life Insurance         3,360         3,124         2,498         4,602           Unemployment Compensation         ————————————————————————————————————	Public Employees Retire System		666,150		605,046		579,437		777,294
Life Insurance         3,360         3,124         2,498         4,602           Unemployment Compensation         -         -         1,932         -           Clothing Allowance         1,800         1,680         1,320         1,560           Clothing Maintenance         1,500         1,400         1,100         1,500           Clothing Maintenance         1,500         1,607,698         1,625,450         2,455,439           Other Training Marchenance         \$ 1,788,609         1,657,698         1,625,450         2,455,439           Travel         \$ 7         1,251         \$ 3,466         15,000           Travel         \$ 7         1,251         \$ 3,466         15,000           Other Training Supplies         173         -         -         -         -           Other Training Supplies         1,641         839         1,044         7,000         -           Professional Dues & Subscript         1,641         839         1,044         7,000         -           Professional Services         \$ 7,5         \$ 138,202         \$ 35,000         \$ 100,000         -           Parking In City Facilities         2,649         2,420         1,903	Fica-Medicare		66,375		60,851		57,793		77,294
Unemployment Compensation         —         —         1,932         —           Clothing Allowance         1,800         1,680         1,320         1,560           Clothing Maintenance         1,500         1,400         1,100         1,500           Clothing Maintenance         1,500         1,657,698         \$ 1,625,450         \$ 2,455,439           Other Training & Professional Dues           Travel         \$         1,251         \$ 3,466         \$ 15,000           Other Training Supplies         173         —         —         —         —           Other Training Supplies         173         —	Workers' Compensation		43,433		45,488		37,483		47,252
Clothing Allowance         1,800         1,680         1,320         1,500           Clothing Maintenance         1,500         1,600         1,600         1,500           Total Fraining & Professional Dues           Travel         \$ —         \$ 1,251         \$ 3,466         \$ 15,000           Total Training Supplies         \$ 5         1,251         \$ 3,466         \$ 15,000           Other Training Supplies         173         3,368         4,167         10,000           Other Training Supplies         173         8         1,041         7,000           Professional Dues & Subscript         1,641         89         1,041         7,000           Professional Services         \$ 75         \$ 138,220         8,677         32,000           Parking In City Facilities         2,649         2,420         1,980         3,000           Parking In City Facilities         3,264         140,640         45,980         8,000           Other Contractual         3,000         3,000         3,000         3,000         3,000           Materials & Supplies         \$ 36,057         140,640         45,980         183,000           Postage         \$ 7         \$ 7         \$ 7         \$ 2	Life Insurance		3,360		3,124		2,498		4,602
Clothing Maintenance         1,500         1,400         1,100         1,500           Cother Training & Professional Dues         \$ 1,788,609         \$ 1,657,698         \$ 1,625,450         \$ 2,455,439           Travel         \$ 0         1,251         \$ 3,466         \$ 15,000           Tuition & Registration Fees         534         3,368         4,167         10,000           Other Training Supplies         173         0         0         0         0           Professional Dues & Subscript         1,641         839         1,044         7,000           Professional Services         \$ 7,547         \$ 35,007         \$ 32,000           Portractual Services         \$ 755         \$ 138,220         \$ 35,000         \$ 100,000           Parking In City Facilities         2,640         2,420         1,980         3,000           Other Contractual         3 36,057         \$ 140,640         45,980         8 0,000           Materials & Supplies         \$ 36,057         \$ 140,640         45,980         \$ 183,000           Postage         \$ 75         \$ 75         \$ 2         \$ 5         5         5         5         5         5         5         5         5         5         5         5	Unemployment Compensation		_		_		1,932		_
Other Training & Professional Dues         \$ 1,788,609         \$ 1,657,698         \$ 1,625,450         \$ 2,455,439           Travel         \$ —         \$ 1,251         \$ 3,466         \$ 15,000           Tuition & Registration Fees         534         3,368         4,167         10,000           Other Training Supplies         173         —         —         —           Professional Dues & Subscript         1,641         839         1,044         7,000           \$ 2,347         \$ 5,457         \$ 8,677         \$ 32,000           Contractual Services           Professional Services         \$ 775         \$ 138,220         \$ 35,000         \$ 100,000           Parking In City Facilities         2,640         2,420         1,980         3,000           Other Contractual         32,642         —         9,000         80,000           Materials & Supplies         \$ 36,057         \$ 140,640         \$ 45,980         \$ 183,000           Office Supplies         \$ 9         \$ 9         \$ 5,000           Postage         \$ 9         \$ 9         \$ 5,000           Computer Hardware         \$ 9         \$ 9         \$ 3,000           Computer Software         \$ 9         \$ 9         \$ 3,000	Clothing Allowance		1,800		1,680		1,320		1,560
Other Training & Professional Dues           Travel         \$         -         \$         1,251         \$         3,466         \$         15,000           Tuition & Registration Fees         534         3,368         4,167         10,000           Other Training Supplies         173         -         -         -         -           Professional Dues & Subscript         1,641         839         1,044         7,000           \$         2,347         \$         5,457         \$         8,677         \$         32,000           Contractual Services           Professional Services         \$         775         \$         138,220         \$         35,000         \$         100,000           Parking In City Facilities         2,640         2,420         1,980         3,000           Other Contractual         32,642         -         9,000         80,000           Materials & Supplies         \$         36,057         140,640         \$         45,980         183,000           Postage         \$         -         -         -         -         -         1,500           Computer Hardware         -         -         -         -	Clothing Maintenance		1,500		1,400		1,100		1,500
Travel         \$         1,251         \$         3,466         \$         15,000           Tuition & Registration Fees         534         3,368         4,167         10,000           Other Training Supplies         173         —         —         —         —           Professional Dues & Subscript         1,641         839         1,044         7,000           \$         2,347         \$ 5,457         \$ 8,677         \$ 32,000           Contractual Services           Professional Services         \$ 775         \$ 138,220         \$ 35,000         \$ 100,000           Parking In City Facilities         2,640         2,420         1,980         3,000           Other Contractual         32,642         —         9,000         80,000           Materials & Supplies         \$ 36,057         \$ 140,640         \$ 45,980         \$ 183,000           Materials & Supplies         \$ 9         \$ 9         \$ 5,000           Postage         \$ 9         \$ 9         \$ 5,000           Computer Hardware         — 9         — 9         \$ 3,000           Computer Software         — 9         — 9         \$ 3,000		\$	1,788,609	\$	1,657,698	\$	1,625,450	\$	2,455,439
Tuition & Registration Fees         534         3,368         4,167         10,000           Other Training Supplies         173         —         —         —           Professional Dues & Subscript         1,641         839         1,044         7,000           \$ 2,347         \$ 5,457         \$ 8,677         \$ 32,000           Contractual Services           Professional Services         \$ 775         \$ 138,220         \$ 35,000         \$ 100,000           Parking In City Facilities         2,640         2,420         1,980         3,000           Other Contractual         32,642         —         9,000         80,000           Materials & Supplies         \$ 36,057         \$ 140,640         \$ 45,980         \$ 183,000           Postage         \$ \$ \$ \$ \$ \$ \$ \$ \$ \$ \$ \$ \$ \$ \$ \$ \$ \$ \$	_								
Other Training Supplies         173         —         —         —           Professional Dues & Subscript         1,641         839         1,044         7,000           \$ 2,347         \$ 5,457         \$ 8,677         \$ 32,000           Contractual Services         \$ 775         \$ 138,220         \$ 35,000         \$ 100,000           Parking In City Facilities         2,640         2,420         1,980         3,000           Other Contractual         32,642         —         9,000         80,000           Materials & Supplies         \$ 36,057         \$ 140,640         \$ 45,980         \$ 183,000           Postage         \$ —         \$ —         \$ 26         \$ 5,000           Computer Hardware         —         —         —         —         —         3,000           Computer Software         —         —         —         —         —         —         —         —         3,000		\$	_	\$		\$		\$	·
Professional Dues & Subscript         1,641         839         1,044         7,000           Contractual Services         \$ 2,347         5,457         \$ 8,677         \$ 32,000           Pofessional Services         \$ 775         \$ 138,220         \$ 35,000         \$ 100,000           Parking In City Facilities         2,640         2,420         1,980         3,000           Other Contractual         32,642         —         9,000         80,000           Materials & Supplies         \$ 36,057         \$ 140,640         \$ 45,980         \$ 183,000           Postage         \$ -         \$ -         \$ 26         \$ 5,000           Computer Hardware         -         -         -         -         3,000           Computer Software         -         -         -         -         3,000					3,368		4,167		10,000
Contractual Services         \$ 2,347         \$ 5,457         \$ 8,677         \$ 32,000           Professional Services         \$ 775         \$ 138,220         \$ 35,000         \$ 100,000           Parking In City Facilities         2,640         2,420         1,980         3,000           Other Contractual         32,642         — 9,000         80,000           Materials & Supplies         \$ 36,057         \$ 140,640         \$ 45,980         \$ 183,000           Postage         — \$ — \$ — \$ 26         \$ 5,000           Computer Hardware         — — — — — — — 3,000           Computer Software         — — — — — — — — 33,000					_		_		_
Contractual Services           Professional Services         \$ 775         \$ 138,220         \$ 35,000         \$ 100,000           Parking In City Facilities         2,640         2,420         1,980         3,000           Other Contractual         32,642         —         9,000         80,000           Materials & Supplies         \$ 140,640         \$ 45,980         \$ 183,000           Postage         \$ 9         \$ 9         \$ 5,000           Computer Hardware         —         —         —         —         3,000           Computer Software         —         —         —         3,000	Professional Dues & Subscript								
Professional Services         \$ 775         \$ 138,220         \$ 35,000         \$ 100,000           Parking In City Facilities         2,640         2,420         1,980         3,000           Other Contractual         32,642         —         9,000         80,000           Materials & Supplies         \$ 140,640         \$ 45,980         \$ 183,000           Postage         \$ -         \$ -         \$ 26         \$ 5,000           Computer Hardware         —         —         —         —         3,000           Computer Software         —         —         —         —         3,000		\$	2,347	\$	5,457	\$	8,677	\$	32,000
Parking In City Facilities         2,640         2,420         1,980         3,000           Other Contractual         32,642         —         9,000         80,000           Materials & Supplies         S         140,640         \$ 45,980         \$ 183,000           Postage         \$         —         \$         —         \$ 5,000           Computer Hardware         —         —         —         —         —         3,000           Computer Software         —         —         —         —         3,000		¢	775	¢	138 220	¢	35,000	¢	100 000
Other Contractual         32,642         —         9,000         80,000           Materials & Supplies         \$ 140,640         \$ 45,980         183,000           Postage         \$ —         \$ —         \$ 26         \$ 5,000           Postage         —         —         —         —         1,500           Computer Hardware         —         —         —         —         3,000           Computer Software         —         —         —         —         3,000		Ţ		J		J		J	
Materials & Supplies         \$ 140,640         \$ 45,980         \$ 183,000           Office Supplies         \$ -         \$ -         \$ 26         \$ 5,000           Postage         -         -         -         -         -         1,500           Computer Hardware         -         -         -         -         -         3,000           Computer Software         -         -         -         -         -         3,000	- ,				2,420				
Materials & Supplies         Office Supplies       \$       -       \$       -       \$       26       \$       5,000         Postage       -       -       -       -       -       -       -       1,500         Computer Hardware       -       -       -       -       -       -       -       3,000         Computer Software       -       -       -       -       -       -       -       3,000	Other Contractual			_	140.640	_		_	
Office Supplies         \$         -         \$         26         \$         5,000           Postage         -         -         -         -         -         -         1,500           Computer Hardware         -         -         -         -         -         -         3,000           Computer Software         -         -         -         -         -         -         3,000	Materials & Supplies	Þ	30,03/	Þ	140,040	Þ	45,980	Þ	183,000
Postage         —         —         —         1,500           Computer Hardware         —         —         —         3,000           Computer Software         —         —         —         3,000		\$	_	\$	_	\$	26	\$	5,000
Computer Hardware — — 3,000 Computer Software — — — 3,000			_		_		_		
Computer Software – – 3,000			_		_		_		
			_		_		_		
			5.488		4.635		3.234		



### UTILITIES FISCAL CONTROL

### **Expenditures (Continued)**

•	 2021 Actual	 2022 Actual	 2023 Unaudited	 2024 Budget
Other Supplies	_	3	_	2,000
Just In Time Office Supplies	4,172	8,123	7,545	20,000
	\$ 9,660	\$ 12,762	\$ 10,806	\$ 44,500
Maintenance				
Maintenance Office Equipment	\$ _	\$ _	\$ _	\$ 5,000
Maintenance Contracts	91,091	270,907	95,763	260,000
Computer Software Maintenance	_	42,859	_	35,000
	\$ 91,091	\$ 313,766	\$ 95,763	\$ 300,000
Claims, Refunds, Maintenance				
Indirect Cost	\$ 995,229	\$ 995,228	\$ _	\$ _
	\$ 995,229	\$ 995,228	\$ _	\$ _
Interdepart Service Charges				
Charges From Print & Repro	\$ 24,628	\$ 27,249	\$ 24,279	\$ 28,922
	\$ 24,628	\$ 27,249	\$ 24,279	\$ 28,922
Capital Outlay				
Computer Hardware	\$ _	\$ 96,709	\$ _	\$ _
Other Equipment	 84,295	 	 25,745	 56,000
	\$ 84,295	\$ 96,709	\$ 25,745	\$ 56,000
	\$ 7,854,058	\$ 7,689,164	\$ 6,064,230	\$ 8,668,806
Revenues				
	 2021 Actual	 2022 Actual	 2023 Unaudited	 2024 Budget
Charges For Services	\$ 7,428,060	\$ 7,573,540	\$ 7,402,750	\$ 9,558,304
Miscellaneous	250,052	216	54	_

1,498

7,679,630

\$

20

33,229

7,607,012 \$

27

Interest Earnings/Investment Income

Non Operating Other/Other

135,215

7,538,060 \$

41

7,500

9,565,804



# UTILITIES FISCAL CONTROL

#### **COMPARISON OF STAFFING LEVEL**

o. of Employees December 2023	Budget 2024	_
70	70	FULL TIME
0	13	VACANT FULL TIME
70	83	TOTAL FULL TIME
70	83	= _ TOTAL DIVISION
	70 0 70	2023         2024           70         70           0         13           70         83



#### DIVISION OF WATER

#### Commissioner Alex Margevicius

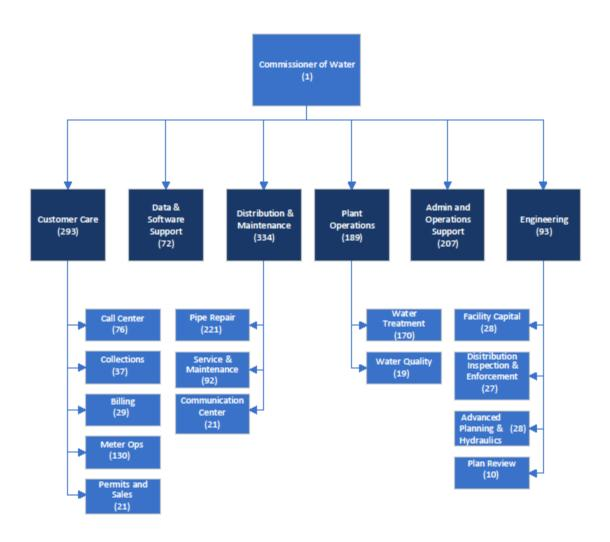
**Mission Statement:** To promote public health and safety, economy, and quality of life of Greater Cleveland by providing a reliable supply of high quality water and customer services.

**Summary:** The Division operates a major public water supply system, which services not only the City of Cleveland, but also approximately 79 suburban municipalities in Cuyahoga, Geauga, Lake, Medina, Portage, and Summit counties. The present service area covers about 680 square miles of which 593 square miles are for core services while 87 square miles are provisional emergency feed areas. CWD serves more than 1.4 million people. The City is empowered to establish rates and collect charges for the service provided by its Water Division, to acquire property and construct facilities to provide water services throughout the greater Cleveland service area and to perform other necessary functions with respect to the operation and maintenance of the water works system.

Key Programs: Water Operations, Customer Care and Billing, Capital Improvements

	0.4.434.1	Historic Data							
	Output Metric	2021	2022	2023					
1	Bills on Time	99.9%	99.8%	99.9%					
	Number of bills issued	5,340,418	5,355,773	5,353,780					
2	AMR Bills Issued Based on Actual Reads	99.5%	94.8%	95.6%					
	Number of bills issued	4,843,850	5,090,168	5,175,016					

### DIVISION OF WATER





## DIVISION OF WATER

		2021 Actual		2022 Actual		2023 Unaudited		2024 Budget
Salaries and Wages								
Full Time Permanent	\$	58,648,358	\$	54,936,430	\$	53,892,105	\$	61,006,955
Military Leave		9,418		9,978		5,250		_
Part-Time Permanent		83,948		53,987		_		752
Injury Pay		5,538		10,029		6,953		_
Student Trainees		89,025		142,883		97,007		393,522
Longevity		372,725		355,150		357,450		381,350
Wage Settlements		33,315		12,150		_		_
Vacation Conversion		228,718		_		163,208		_
Separation Payments		743,447		890,567		666,359		880,000
Bonus Incentive		12,646		251,706		318,162		_
Overtime		4,835,751		4,566,764		4,946,703		5,169,850
	\$	65,062,888	\$	61,229,643	\$	60,453,197	\$	67,832,429
Benefits								
Hospitalization	\$	10,419,462	\$	9,852,343	\$	11,237,663	\$	13,057,884
Prescription		2,178,852		2,056,240		2,139,601		2,657,976
Dental		530,782		479,856		435,396		475,022
Vision Care		83,218		74,709		71,399		89,096
Public Employees Retire System		9,083,341		8,450,248		8,274,719		8,743,485
Fica-Medicare		901,139		849,525		842,061		853,079
Workers' Compensation		998,684		1,488,292		1,377,796		1,478,323
Life Insurance		43,923		41,394		33,022		50,685
Unemployment Compensation		0		50,923		76,668		_
Clothing Allowance		230,200		210,160		203,120		239,577
Tool Insurance		9,490		10,030		10,620		9,624
Clothing Maintenance		122,020		121,735		112,525		148,320
Automoible Maintenance Allow		_		_		_		600
	\$	24,601,110	\$	23,685,455	\$	24,814,590	\$	27,803,671
Other Training & Professional Dues								
Travel	\$	_	\$	53,668	\$	92,661	\$	125,350
Tuition & Registration Fees		63,392		78,723		47,192		98,585
Training		_		48,575		1,496		18,500
Other Training Supplies		5,276		2,852		4,277		21,950
Mileage (Priv Auto) Trng Prps		_		_		_		500
Professional Dues & Subscript		279,096		304,408		299,279		329,764
	\$	347,764	\$	488,226	\$	444,905	\$	594,649
Utilities  Prologed Con Symphy	<i>*</i>	276.064	ċ	712.070	Ļ	470 267	÷	000 224
Brokered Gas Supply	\$	376,064	\$	712,970	\$	470,267	\$	980,334
Sewer-Other		7,770,988		6,158,672		7,763,533		7,995,721

# Major Enterprise Funds

# 321

## DIVISION OF WATER

	 2021 Actual	 2022 Actual	 2023 Unaudited	 2024 Budget
Telephone	1,115,615	1,078,474	721,116	1,513,500
Water	75,000	75,000	75,000	100,000
Gas	475,854	676,516	796,119	859,790
Electricity - Cpp	16,977,860	16,409,812	17,712,986	19,641,544
Electricity - Other	4,247,688	4,972,163	4,582,464	5,144,815
Steam	53,113	66,963	54,981	72,535
	\$ 31,092,182	\$ 30,150,570	\$ 32,176,465	\$ 36,308,239
Contractual Services				
Professional Services	\$ 6,671,637	\$ 10,891,101	\$ 10,761,330	\$ 11,887,852
Mileage (Private Auto)	_	1,019	1,950	3,725
Advertising And Public Notice	22,674	22,855	157,074	215,000
Program Promotion	115,825	64,132	20,605	126,200
Parking In City Facilities	8,975	3,708	5,863	8,730
Taxes	130,697	132,283	149,974	147,000
Property Rental	137,460	78,847	216,550	179,120
Equipment Rental	85,206	13,740	28,537	110,300
Other Contractual	2,936,131	1,897,129	3,132,418	4,834,154
State Auditor Examination	85,000	78,857	82,722	81,000
Bank Service Fees	263,875	257,248	226,136	264,000
Credit Card Processing Fees	3,280,057	3,477,065	3,856,275	3,326,567
	\$ 13,737,537	\$ 16,917,982	\$ 18,639,433	\$ 21,183,648
Materials & Supplies				
Postage	\$ 4,135,238	\$ 3,412,541	\$ 3,974,966	\$ 4,313,750
Computer Supplies	50	6,175	25,820	16,500
Computer Hardware	579,411	453,910	562,156	970,000
Computer Software	55,363	11,162	72,183	151,734
Fuel	30,000	153,702	171,064	413,000
Chemical	7,524,999	7,741,057	11,498,026	16,480,400
Salt & De-Icer	13,356	14,540	8,665	31,250
Clothing	27,503	17,088	27,066	23,400
Hardware & Small Tools	300,940	245,277	165,935	416,375
Small Equipment	305,053	271,123	194,074	463,000
Office Furniture & Equipment	36,091	59,348	76,866	79,000
Electrical Supplies	280,434	367,494	339,016	502,000
Hygiene And Cleaning Supplies	106,863	171,737	238,000	212,800
Motors And Pumps	23,080	95,041	94,602	543,000
Laboratory Supplies	244,937	400,735	345,900	506,000
Other Supplies	149,966	108,729	49,148	265,400



## DIVISION OF WATER

		2021 Actual		2022 Actual		2023 Unaudited		2024 Budget
Safety Equipment		562,195		481,755		628,574		490,798
Just In Time Office Supplies		37,016		38,270		42,409		79,600
Building Maintenance Supplies		48,476		35,819		12,936		126,600
Cement Sand & Gravel		2,479,902		3,191,744		2,881,135		3,555,000
Misc Maintenance Supplies		215,952		177,268		266,371		288,500
	\$	17,156,825	\$	17,454,513	\$	21,674,912	\$	29,928,107
Maintenance	•	.,,,,,,,,,,,,,,,,,,,,,,,,,,,,,,,,,,,,,,	•	.,, ., .,,	•	,	•	
Maintenance Office Equipment	\$	_	\$	_	\$	3,821	\$	1,200
Maintenance Contracts		3,551		52,883		9,724		407,000
Computer Hardware Maintenance		1,595,769		892,935		838,542		1,149,254
Computer Software Maintenance		5,071,063		4,723,934		3,450,192		6,167,523
Maintenance Machinery & Tools		146,683		240,102		197,955		370,500
Maintenance Vehicles		187,600		341,470		168,640		272,300
Maintenance Utility Systems		18,622,036		22,020,933		28,041,093		31,885,089
Maintenance Misc. Equipment		499,484		578,808		1,455,748		1,437,241
Maintenance Building		1,197,086		1,712,398		1,969,721		1,439,000
	\$	27,323,273	\$	30,563,461	\$	36,135,435	\$	43,129,107
Claims, Refunds, Maintenance								
Court Costs	\$	2,027	\$	600	\$	457	\$	2,500
Judgments, Damages, & Claims		348,581		258,965		317,519		300,000
Indirect Cost		4,751,819		4,751,820		5,080,380		5,080,380
	\$	5,102,427	\$	5,011,385	\$	5,398,356	\$	5,382,880
Interdepart Service Charges	¢		۲		۲		ċ	2,650
Charges From General Fund	\$	2 202 649	\$	501,884	\$	017 602	\$	2,650
Charges From Telephone Exch		2,392,648		,		917,603		1,506,735
Charges From Utilities Admin		3,731,211		4,327,770		3,499,584		5,958,200
Charges From Fiscal Control		5,348,200		5,452,950		5,255,230		6,697,407
Charges From Radio Comm System		511,184		327,290		383,915		424,598
Charges From W.P.C.		120,530		180,921		214,486		174,000
Charges From Print & Repro		166,795		168,716		246,081		295,662
Charges From M.V.M.		3,147,281		3,832,898		3,436,620		3,512,960
Charges Frm Str Cnst Mnt & Rep		340,725		_		_		100,000
Charges From Waste Collection		65,732		65,133		62,923		87,560
Carrital Outlan	\$	15,824,305	\$	14,857,562	\$	14,016,443	\$	18,759,772
Capital Outlay Infrastructure	\$	_	\$	_	\$	_	\$	34,000,000
Professional Services	Ţ	_	Ÿ	_	Ÿ	_	Ý	1,000,000
Building Betterments -Existing				_ <b>_</b>		_ <b>_</b>		8,000,000
Computer Software								2,750,000
Compater Software						<del></del>		2,7 30,000

# Major Enterprise Funds

# 323

## DIVISION OF WATER

	 2021 Actual	 2022 Actual	 2023 Unaudited	 2024 Budget
Computer Hardware	_	_	_	6,750,000
Motorized Equipment	_	_	_	547,482
Automobiles	_	_	_	182,494
Trucks	_	_	_	2,770,024
Machinery, Tools, Instruments	_	_	_	2,000,000
Other Equipment	_	_	_	2,000,000
Transfer To Water Capital Proj	67,000,000	78,300,000	75,000,000	1,504,943
	\$ 67,000,000	\$ 78,300,000	\$ 75,000,000	\$ 61,504,943
Debt Service				
Professional Srvcs-Debt Srvc	\$ 36,694	\$ 37,554	\$ 31,696	\$ 2,000,000
Principal	43,045,376	44,907,336	46,817,784	54,103,364
Interest	18,000,442	16,034,451	13,907,490	14,386,080
	\$ 61,082,512	\$ 60,979,341	\$ 60,756,970	\$ 70,489,444
	\$ 328,330,823	\$ 339,638,137	\$ 349,510,706	\$ 382,916,889
Revenues				
	 2021 Actual	 2022 Actual	 2023 Unaudited	 2024 Budget
Charges For Services	\$ 318,881,998	\$ 315,657,269	\$ 312,160,983	\$ 325,035,232
Fines, Forfeitures & Settlements	11,404	12,958	14,877	_
Licenses & Permits	571,219	1,063,095	1,500,599	600,000
Miscellaneous	3,424,023	66,778	28,522	600,000
Interest Earnings/Investment Income	338,501	7,064,238	18,099,275	19,200,000
Non Operating Other/Other	7,738	887	42	_
	\$ 323,234,883	\$ 323,865,225	\$ 331,804,299	\$ 345,435,232



## DIVISION OF WATER

#### **COMPARISON OF STAFFING LEVEL**

Budget 2023	No. of Employees December 2023	Budget 2024	_
1,187 0	873 0	873 315	FULL TIME VACANT FULL TIME
1,187	873	1,188	TOTAL FULL TIME  TOTAL FULL TIME
1 0	0	0	PART TIME VACANT PART TIME
1	0	1	TOTAL PART TIME
24 0	1 0	1 29	TRAINEE VACANT TRAINEE
24	1	30	TOTAL TRAINEE
1,212	874	1,219	TOTAL DIVISION

#### WATER POLLUTION CONTROL

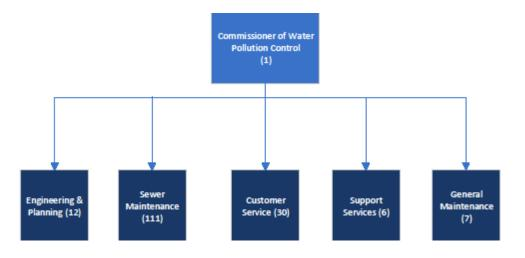
Commissioner Ramona N. Lowery-Ferrell

**Mission Statement:** To lead the stormwater and wastewater industry by protecting the health and safety of Cleveland Residents, maintaining a sustainable environment, providing excellent customer service, and regulating the city's sewer systems.

Summary: The Division (WPC) is responsible for overseeing matters related to water pollution within the city limits. As stormwater manager, WPC has the authority to set fines and stop water services if caught dumping substances down storm drains. One of the many measures put in place to ensure that WPC maintains a sustainable environment is to educate the public about the urban water cycle and sewer infrastructure. Cleveland's sewer system consists of 1,444 miles of sewer lines, approximately 43,500 catch basin/ storm drains and 11 pump stations. Water Pollution Control serves the city of Cleveland by cleaning and sustaining thousands of catch basins and storm drains annually to minimize street and basement flooding. Sewer collection systems transfer sanitary sewage and storm water from where it originated to three local wastewater facilities owned and operated by Northeast Ohio Regional Sewer District.

**Key Programs:** Test Tee, Stormwater Management Program, High School Apprentice Program

			Historic Data	
	Output Metric	2021	2022	2023
1	Response Time to Water in Basement Request (avg mins)			
	During Work Hours	42.2	38.91	46.85
	Total calls	4,540	4,684	4,509
	During Off Hours	49.4	42.06	69.73
	Total Calls	321	210	180
2	Catch Basins Inspected	19,989	25,675	34,347
3	House Connection Repairs – Time to complete (days)	2.40	2.80	2.46
	Total Repairs Completed	304	304	286





# WATER POLLUTION CONTROL

		2021 Actual		2022 Actual		2023 Unaudited		2024 Budget
Salaries and Wages								
Full Time Permanent	\$	7,369,776	\$	7,391,527	\$	7,044,714	\$	8,813,346
Injury Pay		11,619		7,375		_		_
Student Trainees		89,150		235,551		155,930		21,534
Longevity		38,750		43,225		43,475		48,750
Wage Settlements		74		_		_		_
Vacation Conversion		19,010		_		22,206		_
Separation Payments		37,951		33,854		100,164		45,000
Bonus Incentive		_		20,000		16,600		_
Overtime		241,194		231,385		234,510		300,000
	\$	7,807,524	\$	7,962,917	\$	7,617,599	\$	9,228,630
Benefits								
Hospitalization	\$	1,256,425	\$	1,230,635	\$	1,434,875	\$	2,023,207
Prescription		262,438		259,583		261,700		403,679
Dental		65,473		62,286		56,569		76,823
Vision Care		9,767		9,441		8,927		13,308
Public Employees Retire System		1,091,545		1,106,274		1,045,433		1,324,087
Fica-Medicare		110,032		111,028		106,236		128,799
Workers' Compensation		227,723		608,013		305,397		340,725
Life Insurance		5,676		5,657		4,437		7,602
Unemployment Compensation		_		3,513		2,747		_
Clothing Allowance		35,660		36,600		35,830		23,413
Tool Insurance		4,540		4,540		7,340		780
Clothing Maintenance		22,515		23,050		21,270		11,534
	\$	3,091,795	\$	3,460,620	\$	3,290,761	\$	4,353,957
Other Training & Professional Dues								
Travel	\$	9,365	\$	12,799	\$	19,988	\$	24,000
Tuition & Registration Fees		9,532		8,653		14,828		14,000
Professional Dues & Subscript		2,398		4,723		4,672		10,410
	\$	21,294	\$	26,174	\$	39,488	\$	48,410
Utilities  Prokorod Gos Supply	خ	10 160	ċ	07 226	\$	01 502	ċ	102 007
Brokered Gas Supply	\$	48,469	\$	87,336	Ş	91,592	\$	102,907
Sewer-Other		13,096		11,806		17,439		19,123
Telephone		17,978		124,867		613		31,000
Water		5,116		4,465		7,050		13,261
Gas		25,747		40,642		47,201		63,654
Electricity - Cpp		160,884		151,327		148,430		222,011
Electricity - Other		13,518	_	18,065	_	17,140	_	16,480
	\$	284,808	\$	438,508	\$	329,465	\$	468,436

# Major Enterprise Funds

# 327

# WATER POLLUTION CONTROL

	 2021 Actual	 2022 Actual	 2023 Unaudited	 2024 Budget
Contractual Services				
Professional Services	\$ 773,257	\$ 753,626	\$ 682,771	\$ 932,000
Mileage (Private Auto)	_	_	_	600
Advertising And Public Notice	500	1,000	4,000	17,000
Program Promotion	22,219	27,286	15,707	26,000
Parking In City Facilities	1,320	1,880	2,145	2,500
Property Rental	_	_	_	4,000
Equipment Rental	20,000	8,000	40,000	20,000
Other Contractual	184,834	236,577	246,021	413,850
State Auditor Examination	20,000	13,584	15,416	20,000
Bank Service Fees	1,480	1,758	2,261	2,500
Credit Card Processing Fees	1,424	1,462	2,042	3,000
	\$ 1,025,035	\$ 1,045,173	\$ 1,010,362	\$ 1,441,450
Materials & Supplies				
Office Supplies	\$ 240	\$ _	\$ _	\$ _
Postage	_	17	_	100
Computer Supplies	_	_	_	3,500
Computer Hardware	30,327	20,391	39,592	30,000
Clothing	4,372	3,314	2,313	3,000
Hardware & Small Tools	22,258	55,367	37,861	50,000
Small Equipment	4,684	224	_	5,000
Office Furniture & Equipment	8,260	23,450	28,560	2,500
Electrical Supplies	25,000	15,000	15,000	25,000
Hygiene And Cleaning Supplies	25,728	12,000	20,000	20,000
Shop Tools	60	_	_	_
Other Supplies	42,648	18,387	3,870	13,000
Safety Equipment	105,431	104,449	207,237	100,000
Just In Time Office Supplies	1,591	3,037	6,329	5,000
<b>Building Maintenance Supplies</b>	22,300	61,608	27,617	66,000
Paving Material	300,000	299,843	199,907	300,000
Cement Sand & Gravel	551,771	401,800	365,869	445,000
	\$ 1,144,669	\$ 1,018,887	\$ 954,155	\$ 1,068,100
Maintenance				
Maintenance Office Equipment	\$ 5,000	\$ 5,000	\$ _	\$ 5,000
Computer Hardware Maintenance	12,751	12,632	10,000	10,000
Computer Software Maintenance	141,001	103,672	142,130	178,552
Maintenance Vehicles	581,421	751,936	1,156,903	878,000
Maintenance Utility Systems	881,147	1,003,021	1,159,081	1,430,000
Maintenance Misc. Equipment	3,847	2,500	3,000	22,500



# WATER POLLUTION CONTROL

	 2021 Actual	 2022 Actual	 2023 Unaudited	 2024 Budget
Maintenance Building	420	_	_	_
	\$ 1,625,587	\$ 1,878,761	\$ 2,471,114	\$ 2,524,052
Claims, Refunds, Maintenance				
Judgments, Damages, & Claims	\$ 92,202	\$ 48,692	\$ 116,477	\$ 88,000
Indirect Cost	 1,094,079	 1,094,080	 610,759	 610,759
	\$ 1,186,281	\$ 1,142,772	\$ 727,236	\$ 698,759
Interdepart Service Charges				
Charges From Telephone Exch	\$ 76,090	\$ 112,301	\$ 169,546	\$ 278,400
Charges From Utilities Admin	507,807	601,080	542,192	813,284
Charges From Fiscal Control	742,810	757,350	814,190	977,029
Charges From Radio Comm System	101,883	64,597	76,020	84,075
Charges From Water	2,797,906	3,089,233	3,597,629	3,605,000
Charges From Print & Repro	26,145	30,830	29,122	34,691
Charges From M.V.M.	285,379	488,476	356,034	325,605
Charges Frm Str Cnst Mnt & Rep	118,646	_	_	100,000
Charges From Waste Collection	2,282	2,323	1,932	2,650
	\$ 4,658,949	\$ 5,146,191	\$ 5,586,665	\$ 6,220,734
Capital Outlay				
Infrastructure	\$ _	\$ _	\$ _	\$ 7,430,626
Professional Services	_	_	_	500,000
Building Betterments -Existing	_	_	_	225,000
Computer Software	_	_	_	114,187
Computer Hardware	_	_	_	114,187
Trucks	_	_	_	1,616,000
Transfer To Wpc Capital Proj	3,527,705	4,682,400	9,962,410	216,148
	\$ 3,527,705	\$ 4,682,400	\$ 9,962,410	\$ 10,216,148
Debt Service				
Professional Srvcs-Debt Srvc	\$ _	\$ 2,700	\$ 1,750	\$ 119,000
Principal	961,110	1,036,159	1,068,744	2,573,943
Interest	 1,867,166	 1,820,011	 1,777,934	 3,143,971
	\$ 2,828,276	\$ 2,858,870	\$ 2,848,428	\$ 5,836,914
	\$ 27,201,922	\$ 29,661,274	\$ 34,837,682	\$ 42,105,590

# Major Enterprise Funds

# 329

# WATER POLLUTION CONTROL

#### Revenues

	 2021 Actual	 2022 Actual	2023 Unaudited	 2024 Budget
Charges For Services	\$ 27,533,252	\$ 30,475,631	\$ 33,079,807	\$ 36,470,312
Licenses & Permits	248,234	281,038	273,989	300,000
Miscellaneous	389,540	334	1,154	_
Interest Earnings/Investment Income	26,920	622,036	2,120,276	1,800,000
	\$ 28,197,946	\$ 31,379,040	\$ 35,475,226	\$ 38,570,312

#### **COMPARISON OF STAFFING LEVEL**

Budget 2023	No. of Employees December 2023	Budget 2024	_
165	126	126	FULL TIME
0	0	45	VACANT FULL TIME
165	126	171	TOTAL FULL TIME
			=
16	1	1	TRAINEES
0	0	1	VACANT TRAINEES
16	1	2	TOTAL TRAINEES
		-	_
181	127	173	TOTAL DIVISION



#### CLEVELAND PUBLIC POWER

#### Commissioner Ammon Danielson

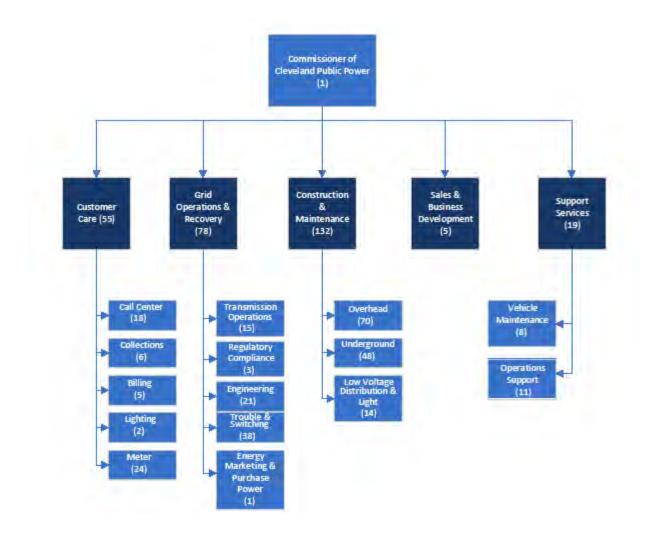
**Mission Statement:** To provide reliable and economical electric service to all electric customers in the City of Cleveland.

**Summary:** The Division of Cleveland Public Power is responsible for all electric generation, transmission, and distribution facilities owned by the city. The Division provides electricity to about 73,000 residential, commercial, industrial, and governmental customers. In addition, the Division provides service to over 67,000 streetlights in the City of Cleveland.

**Key Programs:** Electric Transmission and Distribution Systems Maintenance/ Upgrade, Wholesale Power Purchase and Import, Power Delivery Capacity Expansion, City Street

	0.4.4364	Historic Data							
	Output Metric	2021	2022	2023					
1	Minor Outages Repaired in 2 hrs	95%	94%	93%					
	Total Minor Outages	496	403	413					
2	Major Outages Repaired in 8 hrs	88%	86%	91%					
	Total Major Outages	175	189	243					
3	Bills on Time (within 4 days)	99.9%	99.9%	99.5%					
	Number of Bills Issued	916,594	911,467	903,093					
4	Percentage of Bills Outstanding 180+ days	-	13.1%	12%					
	Amount of Bills Outstanding 180+ Days	7,579,516	4,176,194	3,698,226					

### CLEVELAND PUBLIC POWER





# CLEVELAND PUBLIC POWER

		2021 Actual		2022 Actual		2023 Unaudited		2024 Budget
Salaries and Wages								
Full Time Permanent	\$	14,917,937	\$	14,626,177	\$	14,577,858	\$	17,924,156
Injury Pay		4,288		1,731		33,647		_
Student Trainees		199,356		281,443		360,986		299,900
Longevity		92,450		87,550		81,850		88,475
Wage Settlements		87		_		_		_
Vacation Conversion		58,072		_		17,105		_
Separation Payments		376,352		122,324		167,887		225,000
Bonus Incentive		200		39,200		27,000		_
Overtime		2,105,716		2,703,447		3,182,359		2,503,821
	\$	17,754,457	\$	17,861,871	\$	18,448,692	\$	21,041,352
Benefits								
Hospitalization	\$	2,350,931	\$	2,287,772	\$	2,695,717	\$	3,158,776
Prescription		491,603		477,379		511,610		690,389
Dental		116,655		106,940		100,508		120,091
Vision Care		19,139		16,957		16,807		22,044
Public Employees Retire System		2,461,365		2,475,491		2,552,243		2,635,868
Fica-Medicare		247,207		249,014		257,687		279,451
Workers' Compensation		487,261		863,771		858,388		496,937
Life Insurance		9,553		9,187		7,738		12,121
<b>Unemployment Compensation</b>		1,052		21,941		10,640		12,500
Clothing Allowance		2,940		4,140		9,180		5,092
Tool Insurance		7,875		9,500		15,275		10,000
Clothing Maintenance		103,485		93,260		94,520		100,044
	\$	6,299,066	\$	6,615,353	\$	7,130,313	\$	7,543,313
Other Training & Professional Dues								
Travel	\$	_	\$	10,873	\$	3,042	\$	28,500
Tuition & Registration Fees		_		1,387		400		7,825
Other Training Supplies		3,000		10,000		116		20,000
Professional Dues & Subscript		62,615		60,606		93,352		95,292
	\$	65,615	\$	82,866	\$	96,910	\$	151,617
Utilities  Prologed Cos Supply	ċ	60.005	÷	107.053	۲	F4 F20	÷	156 560
Brokered Gas Supply	\$	60,895	\$	107,953	\$	54,529	\$	156,560
Sewer-Other		48,113		45,222		45,266		44,133
Telephone		252,074		483,551		244,512		370,800
Water		20,356		19,732		18,432		21,218
Gas		47,743		69,893		144,752		108,212
Electricity - Other		1,266,197		1,487,476		1,442,045		2,428,224
Steam		49,238		50,021		62,377		58,350

# CLEVELAND PUBLIC POWER

	 2021 Actual	 2022 Actual	 2023 Unaudited	 2024 Budget
	\$ 1,744,617	\$ 2,263,848	\$ 2,011,912	\$ 3,187,497
Contractual Services				
Professional Services	\$ 1,468,333	\$ 3,456,254	\$ 1,190,782	\$ 2,020,310
Waste Disposal Fee - Ohio EPA	65	_	_	_
Advertising And Public Notice	_	_	8,333	48,527
Program Promotion	66,649	64,369	37,347	21,140
Parking In City Facilities	1,980	1,760	1,320	1,980
Taxes	_	_	1,168	_
Property Rental	265,377	262,896	277,915	337,220
Equipment Rental	30,000	_	_	30,000
Other Contractual	1,070,749	1,156,751	509,642	1,182,170
State Auditor Examination	31,000	12,571	13,981	31,000
Bank Service Fees	9,284	8,553	(30,391)	30,000
Credit Card Processing Fees	 464,960	 503,056	 580,822	 550,000
	\$ 3,408,397	\$ 5,466,209	\$ 2,590,919	\$ 4,252,347
Materials & Supplies	260			
Office Supplies	\$ 269	\$ 	\$ 	\$ _
Postage	381,740	377,451	374,496	445,025
Computer Hardware	39,655	41,100	49,846	55,000
Computer Software	6,500	26,035	_	_
Fuel	_	50,000	50,000	125,000
Purchased Power	91,017,232	96,382,872	90,613,384	104,559,960
Power Transmission Costs	27,227,360	30,551,912	27,534,410	27,430,488
Capacity Charges	8,677,755	4,855,631	812,533	4,102,717
Clothing	6,000	53,621	109,595	110,000
Hardware & Small Tools	83,940	95,466	49,766	150,000
Small Equipment	_	11,327	5,000	30,000
Office Furniture & Equipment	_	7,140	950	4,000
Electrical Supplies	384,032	511,129	194,193	600,000
Hygiene And Cleaning Supplies	17,227	15,301	27,000	25,000
Other Supplies	82,923	35,366	132,430	166,000
Safety Equipment	166,365	173,086	193,144	221,500
Capital Improvement Inventory	5,629,179	5,397,213	5,561,771	5,223,298
Just In Time Office Supplies	5,577	5,461	4,616	10,000
Paving Material	_	4,905	740	10,000
Cement Sand & Gravel	180,300	178,726	291,305	300,000
	\$ 133,906,056	\$ 138,773,744	\$ 126,005,177	\$ 143,567,988
Maintenance				
Computer Hardware Maintenance	\$ 62,603	\$ 19,221	\$ 150,685	\$ 241,000



## CLEVELAND PUBLIC POWER

	 2021 Actual	 2022 Actual	 2023 Unaudited	 2024 Budget
Computer Software Maintenance	304,342	371,079	350,009	716,222
Maintenance Vehicles	512,368	393,501	542,100	618,500
Maintenance Utility Systems	12,615	116,992	101,564	1,000,000
Maintenance Misc. Equipment	_	30,218	60,000	78,000
Maintenance Building	349,252	282,677	321,448	400,000
	\$ 1,241,179	\$ 1,213,689	\$ 1,525,806	\$ 3,053,722
Claims, Refunds, Maintenance				
Judgments, Damages, & Claims	\$ 72,004	\$ 33,157	\$ 14,133	\$ 60,000
Indirect Cost	 1,801,679	 1,801,680	2,244,949	 2,244,949
	\$ 1,873,683	\$ 1,834,837	\$ 2,259,082	\$ 2,304,949
Interdepart Service Charges				
Charges From General Fund	\$ 1,855	\$ _	\$ _	\$ _
Charges From Telephone Exch	4,088,124	4,007,524	1,797,687	2,951,864
Charges From Utilities Admin	914,049	1,081,940	887,216	1,330,829
Charges From Fiscal Control	1,337,050	1,363,240	1,333,330	1,600,000
Charges From Radio Comm System	193,830	130,034	149,986	165,879
Charges From Water	427,294	430,499	373,343	440,730
Charges From W.P.C.	3,053	3,537	1,380	10,000
Charges From Print & Repro	39,827	41,386	37,676	54,550
Charges From M.V.M.	343,814	514,708	447,137	496,116
Charges From Waste Collection	38,418	27,993	18,113	45,000
	\$ 7,387,315	\$ 7,600,861	\$ 5,045,867	\$ 7,094,968
Capital Outlay				
Infrastructure	\$ _	\$ _	\$ _	\$ 1,450,000
Professional Services	_	_	_	800,000
Building Betterments -Existing	_	_	_	100,000
Computer Software	_	_	_	505,000
Computer Hardware	_	_	_	120,000
Automobiles	_	_	_	325,393
Trucks	_	_	_	1,102,419
Other Equipment	_	_	_	597,188
Trans To Light&Power Cap Proj	7,625,000	4,655,936	8,060,000	361,787
	\$ 7,625,000	\$ 4,655,936	\$ 8,060,000	\$ 5,361,787
Debt Service				
Professional Srvcs-Debt Srvc	\$ 51,000	\$ 51,600	\$ 34,750	\$ 70,000
Principal	9,104,117	9,551,761	9,905,438	10,655,000
Interest	 6,771,362	 6,289,917	 5,785,073	 5,624,015
	\$ 15,926,479	\$ 15,893,278	\$ 15,725,261	\$ 16,349,015
	\$ 197,231,864	\$ 202,262,490	\$ 188,899,938	\$ 213,908,555

# CLEVELAND PUBLIC POWER

#### Revenues

	 2021 Actual	 2022 Actual	 2023 Unaudited	 2024 Budget
Charges For Services	\$ 198,247,568	\$ 191,503,933	\$ 196,010,922	\$ 209,698,496
Fines, Forfeitures & Settlements	_	_	200	_
Licenses & Permits	4,335	5,276	23,400	_
Miscellaneous	1,049,873	11,728	73,212	130,000
Other Tax	5,951,222	5,935,131	5,699,495	6,000,000
Interest Earnings/Investment Income	24,929	636,360	2,586,651	2,531,250
Non Operating Other/Other	(5,244,286)	(5,236,193)	(5,002,235)	(5,200,000)
	\$ 200,033,640	\$ 192,856,235	\$ 199,391,645	\$ 213,159,746

#### **COMPARISON OF STAFFING LEVEL**

Budget 2023	No. of Employees December 2023	Budget 2024	_
290	209	209	FULL TIME
0	0	81	VACANT FULL TIME
290	209	290	TOTAL FULL TIME
			=
15	2	2	TRAINEES
0	0	13	VACANT TRAINEES
15	2	15	TOTAL TRAINEES
			=
305	211	305	TOTAL DIVISION

#### AIRPORT GENERAL OPERATIONS

Director Bryant L. Francis

**Mission Statement:** To create a competitive airport of choice by providing an authentic, safe travel experience that exceeds our passengers' expectations and builds the trust of our partners, our people and our stakeholders.

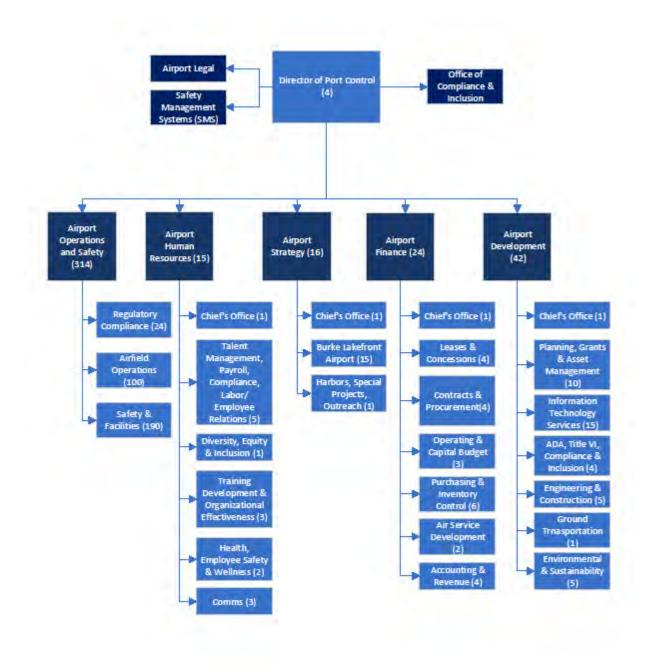
**Summary:** The Department is responsible for creating opportunities for growth of the airports and staff through the development, operations and maintenance of the airports through implementation of policies and procedures, regulations, safety standards and ensuring the financial health of the organization.

**Key Programs:** Airport Development, Airport Operations and Field Maintenance, Airport Public Safety and Facilities, Airport Regulatory Compliance, Airport Finance, Airport Human Resources, Training and Development and Communications

	0.4.474.4		Historic Data	l
	Output Metric	2021	2022	2023*
1	Total passengers	7,283,896	8,693,866	9,900,000
2	Landed Weights	4,609,992	5,222,496	5,700,000
3	Passenger Spend Per Enplanement	\$10.92	\$12.39	\$14.51
4	Cost Per Enplanement	\$20.46	\$14.71	\$13.03

<sup>\*</sup>As of 9/30/23

#### AIRPORT GENERAL OPERATIONS





# AIRPORT GENERAL OPERATIONS

		2021 Actual		2022 Actual		2023 Unaudited		2024 Budget
Salaries and Wages								
Full Time Permanent	\$	19,637,154	\$	18,122,661	\$	19,522,712	\$	26,532,310
Seasonal		653,496		413,369		314,098		425,000
Military Leave		7,842		3,060		28,718		_
Part-Time Permanent		125,125		98,823		51,320		47,998
Injury Pay		_		_		1,346		_
Longevity		116,100		103,550		103,765		228,625
Wage Settlements		313		_		5,252		_
Vacation Conversion		125,528		_		114,905		_
Separation Payments		362,424		306,108		205,456		365,000
Bonus Incentive		1,186		139,500		17,680		_
Overtime		2,480,703		3,080,284		2,472,687		2,400,000
	\$	23,509,871	\$	22,267,357	\$	22,837,940	\$	29,998,933
Benefits								
Hospitalization	\$	3,236,282	\$	2,987,316	\$	3,709,601	\$	4,843,925
Prescription		675,054		625,492		703,579		1,213,880
Dental		168,320		147,606		145,827		220,909
Vision Care		27,218		23,421		24,390		38,588
Public Employees Retire System		3,282,902		3,048,552		3,139,357		4,196,471
Fica-Medicare		330,922		312,428		320,669		419,062
Workers' Compensation		461,698		517,139		471,817		435,175
Life Insurance		13,997		12,908		11,086		21,026
Unemployment Compensation		49,315		104,002		74,415		_
Clothing Allowance		127,212		129,548		164,353		202,510
Tool Insurance		11,150		9,150		18,900		13,150
Clothing Maintenance		43,850		38,775		39,000		103,283
	\$	8,427,920	\$	7,956,337	\$	8,822,994	\$	11,707,979
Other Training & Professional Dues								
Travel	\$	4,336	\$	71,877	\$	91,980	\$	145,775
Tuition & Registration Fees		7,450		63,022		105,949		141,405
Professional Dues & Subscript		140,525		126,109		143,068	-	158,285
	\$	152,311	\$	261,008	\$	340,997	\$	445,465
Utilities		200.000		600 406		247.242		444.005
Brokered Gas Supply	\$	308,800	\$	623,436	\$	267,212	\$	441,295
Water		884,160		1,276,748		1,142,171		1,273,031
Gas		378,795		228,919		461,357		324,855
Electricity - Cpp		268,028		250,337		276,389		341,758
Electricity - Other	\$	3,443,591 <b>5,283,375</b>	<u> </u>	3,847,847 <b>6,227,287</b>	<u> </u>	3,739,351 <b>5,886,479</b>	<u> </u>	5,150,000
	<b>&gt;</b>	J,263,5/5	\$	0,22/,28/	\$	3,080,4/9	\$	7,530,939

# AIRPORT GENERAL OPERATIONS

	 2021 Actual	 2022 Actual	 2023 Unaudited	 2024 Budget
Contractual Services				
Professional Services	\$ 2,909,592	\$ 4,593,067	\$ 6,130,098	\$ 8,798,059
Travel- Non-Training	3,115	_	_	5,000
Waste Disposal	55,000	570,000	_	_
Advertising And Public Notice	785	795	_	3,750
Program Promotion	_	_	5,222	76,000
Participation Fee	13,542	14,826	14,719	_
Parking In City Facilities	1,738	2,792	2,577	4,000
Insurance And Official Bonds	1,347,328	1,500,461	1,940,025	2,661,910
Taxes	4,356,671	4,400,852	4,950,997	5,200,000
Parking Tax	1,125,808	2,451,346	2,653,917	3,037,131
Equipment Rental	24,850	163,962	128,280	75,000
Other Contractual	3,952,774	9,249,345	16,159,413	12,933,021
State Auditor Examination	35,000	13,179	24,834	40,000
Transfer To Other Airport Fnd	12,000,000	12,000,000	12,000,000	12,000,000
Bank Service Fees	10,874	20,752	(22,247)	18,000
Credit Card Processing Fees	14,336	14,764	18,389	20,000
	\$ 25,851,413	\$ 34,996,140	\$ 44,006,223	\$ 44,871,871
Materials & Supplies				
Office Supplies	\$ _	\$ _	\$ _	\$ 5,000
Postage	2,861	2,015	2,490	4,000
Computer Hardware	26,352	53,624	65,170	62,000
Computer Software	10,840	94,408	73,044	36,000
Chemical	886,939	1,808,240	1,954,883	1,521,000
Clothing	_	4,845	97,569	107,000
Hardware & Small Tools	400	30,602	30,606	27,000
Boilers, Heaters & Cool Equip	_	101,228	124	50,000
Seed, Fertilizer & Herbicide	5,000	30,000	10,000	35,000
Small Equipment	10,387	70,389	27,809	217,100
Office Furniture & Equipment	4,260	20,882	34,069	21,000
Electrical Supplies	15,000	948,462	1,156,465	1,260,000
Fence, Posts & Bars	400,000	20,132	50,000	150,000
Hygiene And Cleaning Supplies	451,630	332,285	351,770	458,875
Medical Supplies	71,950	59,256	84,701	94,000
Food	29,337	36,929	7,919	23,650
Other Supplies	875,691	1,012,912	942,371	1,085,450
Safety Equipment	76,255	117,744	99,283	195,828
Special Events Supplies	_	100	87	2,000



## AIRPORT GENERAL OPERATIONS

	 2021 Actual	 2022 Actual		2023 Unaudited		2024 Budget
Just In Time Office Supplies	21,769	25,144		24,663		25,000
Building Maintenance Supplies	203,213	10,959		35,000		36,250
Cement Sand & Gravel	29,917	109,033		49,982		31,500
Misc Maintenance Supplies	_	_		50,000		70,000
	\$ 3,121,800	\$ 4,889,190	\$	5,148,005	\$	5,517,653
Maintenance						
Computer Hardware Maintenance	\$ 75,546	\$ 77,475	\$	71,748	\$	82,000
Computer Software Maintenance	758,147	1,029,113		1,072,253		1,873,274
Maintenance Machinery & Tools	1,534,443	592,598		860,220		1,242,500
Maintenance Fire Apparatus	13,000	13,500		14,500		43,000
Maintenance Vehicles	394,388	678,956		802,118		628,000
Maintenance Utility Systems	6,043	_		_		_
Maintenance Misc. Equipment	861,786	1,012,382		1,033,957		1,318,000
Maintenance Building	13,026	15,470		11,523		1,500
	\$ 3,656,378	\$ 3,419,494	\$	3,866,319	\$	5,188,274
Claims, Refunds, Maintenance						
Judgments, Damages, & Claims	\$ 249,333	\$ 115,012	\$	232,809	\$	450,000
Indirect Cost	 3,219,380	 3,219,380		3,072,714		3,219,380
	\$ 3,468,713	\$ 3,334,392	\$	3,305,523	\$	3,669,380
Interdepart Service Charges						
Charges From General Fund	\$ 7,522,952	\$ 8,008,749	\$	8,715,544	\$	9,575,700
Charges From Telephone Exch	1,657,897	910,391		799,980		1,313,595
Charges From Utilities Admin	2,451	2,105		2,088		1,800
Charges From Radio Comm System	483,811	344,526		772,140		852,962
Charges From Water	_	_		10,826		_
Charges From W.P.C.	_	_		8,572		2,000
Charges From Print & Repro	55,419	60,506		69,225		82,463
Charges From Central Storeroom	2,652	3,112		3,290		2,000
Charges From M.V.M.	40,811	47,537		49,118		44,920
Charges From Division Of Maint	_	40,000		40,000		42,800
Charges From Waste Collection	82,945	77,902		48,584		86,000
	\$ 9,848,938	\$ 9,494,828	\$	10,519,367	\$	12,004,240
Capital Outlay			,		,	
Transfer To Airports Cap Proj	\$ 	\$ 1,850,000	\$	2,000,000	\$	2,000,000
	\$ _	\$ 1,850,000	\$	2,000,000	\$	2,000,000

# AIRPORT GENERAL OPERATIONS

#### **Expenditures (Continued)**

	 2021 Actual	 2022 Actual	 2023 Unaudited	 2024 Budget
Debt Service				
Principal	\$ 44,559,732	\$ 43,498,864	\$ 45,102,752	\$ 47,550,000
Interest	21,145,060	19,066,204	16,916,236	14,930,295
	\$ 65,704,792	\$ 62,565,068	\$ 62,018,988	\$ 62,480,295
	\$ 149,025,510	\$ 157,261,100	\$ 168,752,834	\$ 185,415,029
Revenues				_
	 2021 Actual	 2022 Actual	 2023 Unaudited	 2024 Budget
Charges For Services	\$ 131,347,359	\$ 120,201,342	\$ 130,275,123	\$ 153,501,556
Fines, Forfeitures & Settlements	1,100	140	1,753	_
Grant Revenue	20,306,626	16,919,386	1,037,245	4,545,700
Miscellaneous	15,363,951	16,997,719	19,258,877	19,300,000
Sale Of City Assets	399,611	_	100,000	_
Interest Earnings/Investment Income	76,417	2,047,572	3,003,426	8,067,774
Non Operating Other/Other	240	_	2,246	_
	\$ 167,495,303	\$ 156,166,159	\$ 153,678,670	\$ 185,415,030

#### **COMPARISON OF STAFFING LEVEL**

N	lo. of Employees	;	
Budget 2023	December 2023	Budget 2024	_
405	200	200	
405	300	300	FULL TIME
0	0	116	VACANT FULL TIME
405	300	416	TOTAL FULL TIME
			=
10	2	2	PART TIME
0	0	0	VACANT PART TIME
10	2	2	TOTAL PART TIME
			=
25	20	0	SEASONAL
0	0	0	VACANT SEASONAL
25	20	0	TOTAL SEASONAL
			_
440	322	418	TOTAL DIVISION
	·	•	





Enterprise Funds are used to account for operations that function like private business enterprises and are financed primarily by user fees to the general public. Small Enterprise Group, consisting of Cemeteries, Golf Courses, Municipal Parking Facilities, the Cleveland Public Auditorium and the West Side Market, may require tax support.

		2021 Actual		2022 Actual	U	2023 naudited		2024 Budget		\$ Change	% Change
	-										
CEMETERIES											
RECEIPTS	\$	1,845,125	\$	1,792,770	\$	1,599,660	\$	2,131,799	\$	532,139	33%
EXPENDITURES		1,736,744		1,752,104		1,808,065		2,145,871		337,806	19%
Net	\$	108,381	\$	40,666	\$	(208,405)	\$	(14,072)	\$	194,333	-93%
Decertifications		2,026		14,493		1,112		_			-
Beginning Balance		55,800		166,207		221,366		14,073			
Ending Balance	\$	166,207	\$	221,366	\$	14,073	\$	1	\$	(14,072)	-1009
FT Staffing Levels		17		16		13		18		5	38%
GOLF COURSES											
RECEIPTS	\$	1,366,079	\$	1,307,659	\$	2,264,444	\$	2,211,290	\$	(53,154)	-2%
EXPENDITURES		1,364,017		1,382,456		2,054,096		2,568,190		514,094	25%
Net	\$	2,062	\$	(74,797)	\$	210,348	\$	(356,900)	\$	(567,248)	-2709
Decertifications		216		217,390		93		_			-
Beginning Balance		1,589		3,867		146,460		356,901		_	-
Ending Balance	\$	3,867	\$	146,460	\$	356,901	\$	1	\$	(356,900)	-100
MUNICIPAL PARKING FACILITIES											
RECEIPTS	\$	5,216,912	\$	7,932,880	\$	8,205,176	\$	9,329,195	\$	1,124,019	14%
EXPENDITURES	•	5,751,587	•	8,701,308	•	8,157,029	•	9,507,816	•	1,350,787	17%
Net	\$	(534,675)	\$	(768,428)	\$	48,147	\$	(178,621)	\$	(226,768)	-4719
Receievables & Adjustments	·	_		10,000	•	_	·	_	·	( , , , , ,	_
Decertifications		787		3,995		_		_		_	_
Beginning Balance		1,418,796		884,908		130,475		178,622			-
Ending Balance	\$	884,908	\$	130,475	\$	178,622	\$	1	\$	(178,621)	-1009
FT Staffing Levels		13		13		15		15			%
PUBLIC AUDITORIUM											
RECEIPTS	\$	2,470,774	\$	2,854,019	\$	3,089,268	\$	3,333,865	\$	244,597	8%
EXPENDITURES	Y	2,541,012	Y	2,849,743	Y	3,074,083	7	3,361,457	Ţ	287,374	9%
Net	\$	(70,238)	\$	4,276	\$	15,185	\$	(27,592)	\$	(42,777)	-2829
Decertifications	7	10,039	7	2,418	~	.5,105	7	(Z, J3, Z) —	Ÿ	(12,777) —	
Beginning Balance		65,912		5,713		12,407		27,592			_
Ending Balance	\$	5,713	\$	12,407	\$	27,592	\$		\$	(27,592)	-100
FT Staffing Levels	Ě	11	Ě	11	Ě	10	Ě	11	Ť	1	10%



	 2021 Actual	 2022 Actual	U	2023 naudited	 2024 Budget		\$ Change	% Change
WEST SIDE MARKET								
RECEIPTS	\$ 1,623,822	\$ 1,716,498	\$	1,440,117	\$ 1,870,752	\$	430,635	30%
EXPENDITURES	1,667,336	1,331,677		1,725,692	1,999,717		274,025	16%
Net	\$ (43,514)	\$ 384,821	\$	(285,575)	\$ (128,965)	\$	156,610	-55%
Decertifications	_	13,269		_	_			_
Beginning Balance	59,965	16,451		414,541	128,966		_	_
Ending Balance	\$ 16,451	\$ 414,541	\$	128,966	\$ 1	\$	(128,965)	-100%
FT Staffing Levels	 6	 5		5	6		1	20%



### **CEMETERIES**

		2021 Actual		2022 Actual		2023 Unaudited		2024 Budget
Salaries and Wages								
Full Time Permanent	\$	830,347	\$	805,686	\$	784,326	\$	922,489
Longevity		6,575		6,225		7,100		7,025
Wage Settlements		20		_		_		_
Separation Payments		6,022		_		4,664		_
Bonus Incentive		_		2,000		1,000		_
Overtime		39,844		37,661		49,631		48,068
	\$	882,808	\$	851,571	\$	846,721	\$	977,582
Benefits								
Hospitalization	\$	180,240	\$	172,509	\$	183,428	\$	278,438
Prescription		37,232		35,135		37,439		56,033
Dental		8,776		7,917		7,630		9,931
Vision Care		1,455		1,319		1,257		1,720
Public Employees Retire System		123,341		118,649		118,047		160,145
Fica-Medicare		12,454		11,947		11,910		13,626
Workers' Compensation		9,066		17,276		53,908		57,160
Life Insurance		703		710		567		938
Unemployment Compensation		425		_		6,354		12,896
Clothing Allowance		5,477		4,400		5,400		5,200
Tool Insurance		1,000		1,000		1,700		1,700
Clothing Maintenance		1,950		1,650		1,938		1,950
	\$	382,121	\$	372,512	\$	429,578	\$	599,737
Other Training & Professional Dues								
Professional Dues & Subscript	\$		\$		\$		\$	52
	\$	_	\$	_	\$	_	\$	52
<b>Utilities</b> Brokered Gas Supply	\$	11,149	\$	20,836	\$	5,654	ċ	6 000
	Ş	•	Ş		Ş		\$	6,000
Gas		4,838		7,773		24,592		25,335
Electricity - Cpp		43,136		38,104		43,844		42,000
Electricity - Other		31,492		32,739		22,193		25,000
Security & Monitoring System		3,068	_	1,932	_	1,932	_	3,690
Contractual Services	\$	93,683	\$	101,384	Ş	98,216	Ş	102,025
Professional Services	\$	_	\$	_	\$	_	\$	2,000
Medical Services	·	_	·	_		_	·	309
Other Contractual		208,568		210,020		217,226		208,568
Bank Service Fees		3,797		2,632		2,908		2,060
Credit Card Processing Fees		19,411		18,160		14,133		13,650
-	\$	231,775	\$	230,812	\$	234,267	\$	226,587

# 346

# CEMETERIES

		2021 Actual		2022 Actual		2023 Unaudited		2024 Budget
Materials & Supplies								
Computer Software	\$	_	\$	_	\$	_	\$	15,000
Hardware & Small Tools		1,482		_		995		1,500
Seed, Fertilizer & Herbicide		3,294		8,598		4,488		10,000
Small Equipment		_		191		3,808		4,500
Hygiene And Cleaning Supplies		_		750		4,000		2,000
Clay, Soil & Turf		_		4,500		2,650		5,000
Lumber, Glass, And Drywall		8,406		12,612		8,619		10,000
Other Supplies		6,931		6,529		6,864		12,847
Safety Equipment		636		_		1,897		2,250
Just In Time Office Supplies		438		427		798		824
	\$	21,187	\$	33,607	\$	34,119	\$	63,921
Maintenance								
Maintenance Contracts	\$	_	\$	1,875	\$	_	\$	5,000
Maintenance Machinery & Tools		_		_		_		1,000
Maintenance Fire Apparatus		_		_		_		258
Maintenance Building				4,935				1,258
	\$	_	\$	6,810	\$	_	\$	7,516
Claims, Refunds, Maintenance								4.754
Judgments, Damages, & Claims	\$		\$		\$		\$	1,751
Interdepart Service Charges	\$	_	\$	_	\$	_	\$	1,751
Charges From Telephone Exch	\$	11,465	\$	9,897	\$	9,426	\$	16,000
Charges From W.P.C.	•	1,905	,	_	,	_	,	1,000
Charges From Print & Repro		3,937		4,428		5,064		7,000
Charges From Central Storeroom		1,187		1,288		958		1,700
Charges From M.V.M.		106,676		139,794		149,718		137,000
Charges From Division Of Maint		_		_		_		1,000
Charges From Waste Collection		_		_		_		3,000
<b>J</b>	\$	125,171	\$	155,406	\$	165,165	\$	166,700
	\$	1,736,744	\$	1,752,104	\$	1,808,065	\$	2,145,871
	<u>-</u>	• •	_		_		_	• •



### **CEMETERIES**

#### Revenues

	 2021 Actual	 2022 Actual	 2023 Unaudited	 2024 Budget
Charges For Services	\$ 1,159,427	\$ 960,219	\$ 837,322	\$ 915,000
Miscellaneous	44,360	_	265	_
Property Tax	_	_	1,445	_
Sale Of City Assets	636,954	496,350	452,473	490,000
Transfers In	_	249,480	40,612	476,799
Interest Earnings/Investment Income	3,946	83,229	267,542	250,000
Non Operating Other/Other	438	3,492	_	_
	\$ 1,845,125	\$ 1,792,770	\$ 1,599,659	\$ 2,131,799

#### **COMPARISON OF STAFFING LEVEL**

	N	lo. of Employees		
	Budget 2023	December 2023	Budget 2024	
-				_
	18	13	13	FULLTIME
	0	0	5	VACANT FULL TIME
	18	13	18	TOTAL FULL TIME
-				=
	18	13	18	TOTAL DIVISION

# 348

# GOLF COURSE

	 2021 Actual	 2022 Actual	 2023 Unaudited	 2024 Budget
Utilities				
Electricity - Other	\$ 19,859	\$ 44,562	\$ 36,013	\$ 48,190
Security & Monitoring System	2,512	540	90	_
	\$ 22,371	\$ 45,102	\$ 36,103	\$ 48,190
Contractual Services				
Professional Services	\$ 755,000	\$ 755,000	\$ 28,782	\$ _
Security Services	744	744	_	_
Taxes	2,794	3,218	40,418	20,000
Other Contractual	526,897	530,772	1,933,738	2,500,000
Credit Card Processing Fees	14,208	13,680	14,121	_
	\$ 1,299,643	\$ 1,303,415	\$ 2,017,059	\$ 2,520,000
Materials & Supplies				
Hygiene And Cleaning Supplies	\$ 2,825	\$ 4,929	\$ _	\$ _
Food	20,506	10,000	_	_
Other Supplies	10,585	8,779	655	_
Sporting Goods Supplies	6,964	9,394	_	_
	\$ 40,880	\$ 33,101	\$ 655	\$ _
Maintenance				
Maintenance Fire Apparatus	\$ 690	\$ 390	\$ 	\$ 
	\$ 690	\$ 390	\$ _	\$ _
Interdepart Service Charges				
Charges From Print & Repro	\$ 433	\$ 448	\$ 280	\$ 
	\$ 433	\$ 448	\$ 280	\$ 
	\$ 1,364,017	\$ 1,382,456	\$ 2,054,096	\$ 2,568,190
Revenues				
	 2021 Actual	 2022 Actual	 2023 Unaudited	 2024 Budget
Charges For Services	\$ 748,270	\$ 695,836	\$ 1,165,650	\$ 1,872,000
Miscellaneous	12,808	9,005	_	_
Transfers In	605,000	602,817	1,098,794	339,290
	\$ 1,366,079	\$ 1,307,659	\$ 2,264,444	\$ 2,211,290



# PARKING LOTS GENERAL OPERATIONS

		2021 Actual		2022 Actual		2023 Unaudited		2024 Budget
Salaries and Wages								
Full Time Permanent	\$	691,526	\$	773,638	\$	867,545	\$	993,864
Part-Time Permanent		134,319		119,220		100,302		130,014
Longevity		3,800		5,000		5,350		5,825
Wage Settlements		2		_		_		_
Separation Payments		16,764		_		_		_
Bonus Incentive		_		6,000		17,000		_
Overtime		25,986		51,228		46,667		55,000
	\$	872,397	\$	955,085	\$	1,036,864	\$	1,184,703
Benefits								
Hospitalization	\$	160,658	\$	159,756	\$	204,809	\$	242,015
Prescription		33,323		35,050		41,612		48,799
Dental		7,776		6,844		7,157		7,389
Vision Care		1,158		1,116		1,234		1,480
Public Employees Retire System		120,169		132,573		141,912		164,758
Fica-Medicare		12,286		13,407		14,525		16,049
Workers' Compensation		7,763		9,776		12,654		35,000
Life Insurance		566		581		565		830
Unemployment Compensation		_		7,187		(323)		5,000
Clothing Allowance		2,500		2,500		3,188		3,825
Clothing Maintenance		450		450		600		600
	\$	346,649	\$	369,240	\$	427,933	\$	525,745
Other Training & Professional Dues								
Professional Dues & Subscript	\$	595	\$	595	\$	1,020	\$	1,515
Utilities	\$	595	\$	595	\$	1,020	\$	1,515
Electricity - Cpp	Ś	134,772	\$	128,515	\$	135,851	\$	180,943
Electricity - Other	<b>4</b>	6,031	*	9,381	*	9,641	*	11,941
Electricity outer	\$	140,803	\$	137,896	\$		\$	192,884
Contractual Services	•	. 10,000	*	137,070	*	,	•	.,,,,,,,
Professional Services	\$	1,799,794	\$	1,717,179	\$	2,208,494	\$	3,058,800
Security Services		500		2,000		12,183		14,600
Taxes		260,599		250,750		250,018		250,750
Parking Tax		267,938		429,221		497,893		606,186
Property Rental		99,612		99,612		99,612		100,000
Equipment Rental		9,999		9,999		9,999		12,000
Special Assessment		4,582		4,426		4,426		4,750
Other Contractual		43,900		2,716,945		2,750,750		2,737,000
Bank Service Fees		16,160		6,808		3,338		30,000

# 350

# PARKING LOTS GENERAL OPERATIONS

		2021 Actual		2022 Actual		2023 Unaudited		2024 Budget
Credit Card Processing Fees		67,427		141,138		173,155		250,000
	\$	2,570,511	\$	5,378,078	\$	6,009,869	\$	7,064,086
Materials & Supplies								
Clothing	\$	_	\$	5,000	\$	2,500	\$	5,000
Hardware & Small Tools		_		_		_		2,000
Welding Supplies & Equipment		_		200		_		200
Electrical Supplies		2,500		1,200		_		_
Hygiene And Cleaning Supplies		2,465		_		1,350		1,350
Other Supplies		8,240		14,880		22,097		15,000
Batteries		11,720		16,000		16,000		16,000
Just In Time Office Supplies		1,097		1,519		1,593		2,100
	\$	26,022	\$	38,799	\$	43,540	\$	41,650
Maintenance								
Maintenance Contracts	\$	44,801	\$	63,577	\$	73,968	\$	120,000
Repair Parts		11,400		16,000		16,500		20,000
Car Washes		960		_		426		1,000
Maintenance Building		600		600		600		_
	\$	57,761	\$	80,177	\$	91,494	\$	141,000
Claims, Refunds, Maintenance								
Indirect Cost	\$	203,139	\$	226,040	\$	358,216	\$	247,463
luturdament Comitee Channel	\$	203,139	\$	226,040	\$	358,216	\$	247,463
Interdepart Service Charges Charges From Telephone Exch	\$	40,623	\$	42,533	\$	14,929	\$	50,040
Charges From Print & Repro	J	13,612	Ţ	5,524	Ţ	5,823	J	7,000
Charges From Central Storeroom		118		91		206		230
_								
Charges From M.V.M.		20,066		26,550		20,763		25,000
Charges From Waste Collection		1,040		1,060		880		1,500
Charges From Parks Maintenance				1,662				25,000
Interfund Subsidies	\$	75,459	<b>&gt;</b>	77,421	\$	42,602	<b>&gt;</b>	108,770
Transfer to Other SubClasses	\$	79,157	\$	15,705	\$	_	\$	_
	\$	79,157	\$	15,705	\$		\$	
Debt Service	•	,	•	15,7 65	•		•	
Principal	\$	1,344,709	\$	1,405,079	\$	_	\$	_
Interest		34,384		17,194		_		_
	\$	1,379,093	\$	1,422,273	\$	_	\$	_
	\$	5,751,587	\$	8,701,308	\$	8,157,029	\$	9,507,816
							_	



# PARKING LOTS GENERAL OPERATIONS

#### **Revenues**

	 2021 Actual	 2022 Actual	 2023 Unaudited	 2024 Budget
Charges For Services	\$ 4,667,016	\$ 6,647,257	\$ 7,682,609	\$ 7,823,400
Fines, Forfeitures & Settlements	240,000	_	_	_
Miscellaneous	41,956	56,263	31,149	15,000
Transfers In	_	800,000	_	949,175
Other Tax	267,938	429,221	497,893	541,600
Interest Earnings/Investment Income	2	138	525	20
	\$ 5,216,912	\$ 7,932,880	\$ 8,212,176	\$ 9,329,195

#### **COMPARISON OF STAFFING LEVEL**

N	o. of Employees	•	
Budget 2023	December 2023	Budget 2024	_
15	15	15	FULLTIME
0	0	0	VACANT FULL TIME
15	15	15	TOTAL FULL TIME
			=
19	10	10	PART TIME
0	0	9	VACANT PART TIME
19	10	19	TOTAL PART TIME
			=
34	25	34	TOTAL DIVISION



#### PUBLIC AUDITORIUM

Executive Commissioner Susie Claytor

**Mission Statement:** To strengthen Cleveland's economy by delivering efficient, excellent service through marketing and the management of the Public Auditorium and West Side Market.

**Summary:** Public Auditorium provides a venue for meetings, trade shows, theatrical events and receptions. The Executive Commissioner is responsible for coordinating the daily operations of the facility, including overall planning, labor management, fiscal activities and maintenance and provides promoters with assistance in producing profitable and successful theatrical events. They also supply skilled administration and labor in all areas pertaining to theatrical events and meetings.

**Key Programs:** Building Maintenance, Cleveland Browns Stadium, Public Auditorium & Conference Center, Security Functions, Theatrical Event Administration

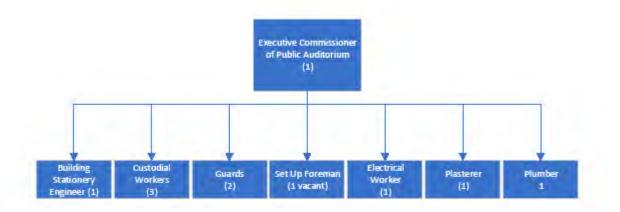
	0		Historic Data	
	Output Metric	2021	2022	2023**
1	Paid Events – Public Auditorium	5	20	20
2	Event Revenue	\$79,275	\$247,257.25	\$319,163
3	Attendees / Visitors	79,275	37,350	42,750
4	Permits Processed	252	783	1,100
5	Number of independent businesses leasing at West Side Market (short-term and long-term vendors)	70	69	67
6	Number of stands leased out at West Side Market (out of 181 total stands possible)	125	137	145*
7	West Side Market - Storage Locker revenue (total possible income is \$224,335 if all lockers currently used are paid for at current rate)	\$148,395	\$141,474	\$152,263
8	Customer foot-traffic at West Side Market	N/A	548,954	658,744

<sup>\*22</sup> stands not lessable due to construction

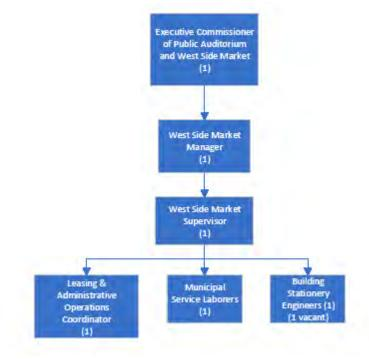


### PUBLIC AUDITORIUM

#### Public Auditorium:



#### Westside Market:



## PUBLIC AUDITORIUM

		2021 Actual		2022 Actual		2023 Unaudited		2024 Budget
Salaries and Wages								
Full Time Permanent	\$	695,274	\$	695,658	\$	689,860	\$	790,339
Seasonal		1,370		788		445		_
Part-Time Permanent		189,074		285,113		288,605		249,986
Longevity		3,675		3,525		3,525		5,000
Wage Settlements		1		_		_		_
Vacation Conversion		4,038		_		8,403		_
Separation Payments		_		6,542		59,428		_
Bonus Incentive		_		_		1,000		_
Overtime		72,655		144,887		112,050		120,000
	\$	966,087	\$	1,136,513	\$	1,163,316	\$	1,165,325
Benefits								
Hospitalization	\$	108,523	\$	96,691	\$	106,896	\$	111,759
Prescription		23,285		22,415		23,376		23,069
Dental		5,344		4,928		4,477		4,778
Vision Care		1,018		911		883		1,080
Public Employees Retire System		134,706		155,316		153,778		165,238
Fica-Medicare		13,778		16,237		16,589		16,613
Workers' Compensation		20,872		13,478		147,605		150,295
Life Insurance		500		459		402		605
Unemployment Compensation		1,020		5,879		394		5,000
Clothing Allowance		1,545		1,545		1,575		2,030
Tool Insurance		200		200		200		_
Clothing Maintenance		1,750		1,575		1,750		1,725
Automoible Maintenance Allow		_		13,861		_		_
Union Welfare Payment		14,908		6,860		22,393		25,000
	\$	327,449	\$	340,354	\$	480,318	\$	507,192
Other Training & Professional Dues								
Professional Dues & Subscript	\$		\$		\$		\$	250
	\$	_	\$	_	\$	_	\$	250
Utilities  Desired Conference	<b>.</b>	2.752	¢	4 200	÷	2.470	¢	2.755
Brokered Gas Supply	\$	2,752	\$	4,208	\$	2,470	\$	3,755
Gas		1,686		1,872		3,399		3,595
Electricity - Cpp		422,439		443,098		448,855		500,000
Steam		450,708	_	515,375	_	566,752	_	600,000
Contractual Services	\$	877,586	\$	964,552	Ş	1,021,476	\$	1,107,350
Professional Services	\$	500	\$	_	\$	332	\$	575
Parking In City Facilities	*	2,295	7	2,614	7	3,498	•	3,600
g e, . demaies		-,273		-,01 T		5,170		3,000



# PUBLIC AUDITORIUM

## **Expenditures (Continued)**

	 2021 Actual	 2022 Actual	 2023 Unaudited	 2024 Budget
Equipment Rental	_	_	_	2,500
Other Contractual	81,764	112,112	111,796	80,000
Credit Card Processing Fees	476	1,164	774	2,250
-	\$ 85,035	\$ 115,889	\$ 116,400	\$ 88,925
Materials & Supplies				
Electrical Supplies	\$ 13,000	\$ 12,359	\$ 1,511	\$ 12,000
Hygiene And Cleaning Supplies	9,500	6,456	9,000	12,000
Painting Equipment & Supplies	_	_	_	500
Plumbing Supplies And Equip	2,000	846	_	2,000
Motors And Pumps	1,239	_	_	3,000
Lumber, Glass, And Drywall	_	_	_	1,000
Other Supplies	_	_	1,073	1,000
Safety Equipment	175	_	_	500
Batteries	_	_	_	200
Just In Time Office Supplies	479	591	18	1,000
Building Maintenance Supplies	2,977	12,356	_	2,690
	\$ 29,370	\$ 32,608	\$ 11,602	\$ 35,890
Maintenance				
Maintenance Machinery & Tools	\$ 5,970	\$ _	\$ _	\$ 400
Maintenance Fire Apparatus	_	_	_	1,000
Maintenance Vehicles	_	_	_	4,000
Maintenance Utility Systems	5,000	_	_	6,000
Maintenance Misc. Equipment	1,100	3,154	_	1,000
Maintenance Building	4,450	1,731	936	4,120
	\$ 16,520	\$ 4,885	\$ 936	\$ 16,520
Interdepart Service Charges				
Charges From Telephone Exch	\$ 199,253	\$ 218,548	\$ 242,556	\$ 400,000
Charges From Radio Comm System	25,990	18,750	27,188	31,255
Charges From Print & Repro	2,230	3,141	2,549	3,500
Charges From Central Storeroom	184	113	218	250
Charges From M.V.M.	11,310	14,390	4,192	5,000
Charges From Waste Collection	 	 	 3,332	 _
	\$ 238,966	\$ 254,942	\$ 280,035	\$ 440,005
	\$ 2,541,012	\$ 2,849,743	\$ 3,074,083	\$ 3,361,457

# **Small Enterprise Funds**

# 356

# PUBLIC AUDITORIUM

#### Revenues

	 2021 Actual	 2022 Actual	 2023 Unaudited	 2024 Budget
Charges For Services	\$ 258,262	\$ 593,220	\$ 389,063	\$ 400,000
Miscellaneous	495,496	429,691	432,498	439,317
Transfers In	1,717,000	1,830,456	2,260,859	2,494,548
Interest Earnings/Investment Income	15	653	6,849	_
	\$ 2,470,773	\$ 2,854,019	\$ 3,089,268	\$ 3,333,865

Budget 2023	No. of Employees December 2023	Budget 2024	_
11	10	10	FULL TIME
0	0	1	VACANT FULL TIME
11	10	11	TOTAL FULL TIME
			=
48	26	26	PART TIME
0	0	22	VACANT PART TIME
48	26	48	TOTAL PART TIME
		-	_
59	36	59	TOTAL DIVISION



# WESTSIDE MARKET GENERAL OPERATIONS

## Expenditures

		2021 Actual		2022 Actual		2023 Jnaudited		2024 Budget
Salaries and Wages								
Full Time Permanent	\$	272,792	\$	248,295	\$	284,066	\$	361,465
Part-Time Permanent		32,583		_		_		36,292
Longevity		1,575		1,700		1,700		2,100
Vacation Conversion		828		_		_		_
Separation Payments		_		2,296		_		_
Bonus Incentive		_		3,000		1,000		_
Overtime		8,416		8,353		12,626		20,000
	\$	316,194	\$	263,644	\$	299,393	\$	419,857
Benefits								
Hospitalization	\$	76,689	\$	64,730	\$	75,108	\$	108,133
Prescription		15,263		12,686		14,237		20,856
Dental		3,040		2,715		2,984		3,841
Vision Care		521		434		461		648
Public Employees Retire System		44,815		36,334		41,676		59,392
Fica-Medicare		4,418		3,661		4,162		5,984
Workers' Compensation		24,289		18,634		82,048		85,000
Life Insurance		233		211		188		335
Clothing Allowance		1,390		1,390		925		480
Tool Insurance		400		400		200		_
Clothing Maintenance		400		400		275		250
	\$	171,457	\$	141,595	\$	222,264	\$	284,919
Other Training & Professional Dues								
Professional Dues & Subscript	\$		\$		\$		\$	1,000
	\$	_	\$	_	\$	_	\$	1,000
Utilities	,	16147		27.576		12.026		22.622
Brokered Gas Supply	\$	16,147	\$	37,576	\$	12,026	\$	33,632
Gas		9,325		13,900		35,038		36,000
Electricity - Cpp		250,252		164,529		194,775		306,139
Security & Monitoring System		8,950	_	7,000	_			10,000
Contractual Services	\$	284,673	\$	223,004	\$	241,839	\$	385,771
Professional Services	\$	40,000	\$	40,000	\$	29,736	\$	100,000
Mileage (Private Auto)	·	_	•	_	·	_	·	500
Security Services		87,637		197,290		125,759		99,000
Janitorial Services		203,400		169,500		310,499		203,400
Other Contractual		287,698		203,062		386,244		320,000
C Communication	\$	618,735	\$	609,852	Ś	852,239	Ś	722,900
Materials & Supplies	•	5.0,7.55	•	337,032	•	35-/237	•	,,,,,,
Chemical	\$	_	\$	_	\$	_	\$	1,600

## **Small Enterprise Funds**

# 358

# WESTSIDE MARKET GENERAL OPERATIONS

#### **Expenditures (Continued)**

		2021 Actual		2022 Actual		2023 Unaudited		2024 Budget
Fire/Ems Apparatus Parts		_		800		_		450
Salt & De-Icer		_		_		2,000		2,000
Boilers, Heaters & Cool Equip		14,205		16,826		20,415		16,500
Small Equipment		1,893		1,257		_		2,000
Electrical Supplies		6,000		5,000		5,035		6,000
Hygiene And Cleaning Supplies		_		1,000		_		1,000
Doors, Shutters And Windows		1,191		1,158		3,616		4,600
Plumbing Supplies And Equip		2,800		_		_		2,800
Medical Supplies		_		_		_		100
Other Supplies		_		_		_		1,350
Just In Time Office Supplies		3,849		469		1,342		3,500
	\$	29,937	\$	26,510	\$	32,407	\$	41,900
Maintenance								
Maintenance Fire Apparatus	\$	_	\$	900	\$	_	\$	900
Maintenance Building		17,020		9,416		8,250		30,000
	\$	17,020	\$	10,316	\$	8,250	\$	30,900
Claims, Refunds, Maintenance								
Indirect Cost	\$	161,058	\$	<u> </u>	\$		\$	_
	\$	161,058	\$	_	\$	_	\$	_
Interdepart Service Charges	<u></u>	1 002	<u> </u>	070	Ļ	1 227	÷	2.000
Charges From Telephone Exch	\$	1,002	\$	979	\$	1,227	\$	2,000
Charges From Print & Repro		906		1,450		2,082		1,215
Charges From M.V.M.		29,760		16,259		12,374		23,255
Charges From Waste Collection		36,593		38,068		53,617		80,000
Charges From Parks Maintenance		_			_			6,000
	\$	68,261	\$	56,756	\$	69,301	\$	112,470
	<u>\$</u>	1,667,336	<u>\$</u>	1,331,677	<u>\$</u>	1,725,692	<u>\$</u>	1,999,717
Revenues								
		2021 Actual		2022 Actual		2023 Unaudited		2024 Budget
Charges For Services	\$	1,110,110	\$	1,166,770	\$	1,236,277	\$	1,405,000
Miscellaneous		20,496		130		_		_

493,000

215

1,623,822 \$

540,375

1,716,498

9,224

Interest Earnings/Investment Income

Transfers In

465,752

1,870,752

180,440

23,400

1,440,117



# WESTSIDE MARKET GENERAL OPERATIONS

N Budget 2023	o. of Employees December 2023	Budget 2024	_
6	5	5	FULLTIME
0	0	1	VACANT FULL TIME
6	5	6	TOTAL FULL TIME
			=
1	0	0	PART TIME
0	0	1	VACANT PART TIME
1	0	1	TOTAL PART TIME
		·	=
7	5	7	TOTAL DIVISION

# **Debt Service Fund**



Debt Service payments are made through this fund group. Revenue is derived from property taxes, income taxes, TIF receipts, and transfer payments from various special revenue funds.



	 2021 Actual	 2022 Actual			 2024 Budget	 \$ Change	% Change
DEBT SERVICE							
RECEIPTS	\$ 81,341,946	\$ 85,215,122	\$	87,989,452	\$ 84,109,060	\$ (3,880,392)	-4%
EXPENDITURES	75,564,654	82,058,079		86,532,239	90,589,192	4,056,953	5%
Net	\$ 5,777,292	\$ 3,157,043	\$	1,457,213	\$ (6,480,132)	\$ (7,937,345)	-545%
Decertifications	_	_		_	_	_	%
Beginning Balance	29,088,277	34,865,569		38,022,612	39,479,825	1,457,213	4%
Ending Balance	\$ 34,865,569	\$ 38,022,612	\$	39,479,825	\$ 32,999,693	\$ (6,480,132)	-16%

#### 2023 ACTIVITY

On September 21, 2023, the City issued \$63,015,000 Various Purpose General Obligation Bonds, Series 2023A. The proceeds of these bonds are being used to provide funds to acquire heavy duty vehicles and equipment, other vehicles and equipment and to pay costs of permanent improvements to roads and bridges, to parks and recreation facilities and to various other public facilities.

On November 14, 2023, the City issued \$40,220,000 Refunding Certificates of Participation, Series 2023, for Cleveland Browns Stadium. These 2023 Certificates were issued to currently refund \$45,070,000 of the outstanding Series 2010B Refunding Certificates of Participation which had been purchased by a bank in 2021 in a Long Term Rate which was expiring on November 15, 2023.

#### 2024 ACTIVITY

In 2024, the City is planning or reviewing the feasibility of the following financings:

- Issuance of general obligation bonds to fund various public improvements to roads and bridges, recreation facilities and other public facilities;
- Issuance of approximately \$90 million of Water Revenue Bonds for upgrades to the water system;
- Issuance of approximately \$35 million of Water Pollution Control Revenue Bonds for rehabilitation and upgrades to the City's sewer system;
- Replacement of the existing direct placement of 2013A Core City Bonds which expires in May;
- Short term financing for Port Control to enable initial work in support of the Airport's Master Plan; and
- Refunding or other financing alternatives which meet the City's financial and operational goals and/or which respond to market conditions.



#### **BOND RATINGS**

As of December 31, 2023 the City's Bond Ratings for various types of obligations were as follows:

	Moody's Investors Service	Standard & Poor's	Fitch Ratings
General Obligation Bonds**	Aa3	AA+	AA-
Subordinate Lien Income Tax Bonds	Aa3	AA	N/A
Nontax Revenue Bonds	A1	AA-	N/A
Waterworks Revenue Bonds	Aa2	AA+	N/A
Water Pollution Control Bonds	Aa3	A+	N/A
Subordinate Lien Water Revenue Bonds	Aa3	AA	N/A
Cleveland Public Power Revenue Bonds	A3	A-	N/A
Airport Revenue Bonds	A2	A	A-
Stadium Certificates of Participation***	NR*	A+	N/A

<sup>\*</sup>NR = Not Rated

<sup>\*\*</sup> On June 30, 2023, Fitch Ratings upgraded its rating on the City's General Obligation Bonds from A+ to AA-. The City's Issuer Default Rating (IDR) was also upgraded to AA- from A+ with a stable outlook.

<sup>\*\*\*</sup> In conjunction with the issuance of the 2023 Stadium Certificates of Participation, the City applied for a rating from S&P Global Ratings. S&P assigned a rating of A+ to the COPS.



	 2022 Actual	2023 Unaudited		2024 Budget
Water Revenue Bonds + EXPENDITURES:				
Principal	\$ 34,905,000	\$ 36,470,000	\$	38,395,000
Interest	15,665,095	13,902,144		12,090,396
Total Expenditures	\$ 50,570,095	\$ 50,372,144	\$	50,485,396
RECEIPTS				
Utility Reimbursement	\$ 50,570,095	\$ 50,372,144	\$	50,485,396
Total Receipts	\$ 50,570,095	\$ 50,372,144	\$	50,485,396
Airport System Revenue Bonds + EXPENDITURES:				
Principal	\$ 44,575,000	\$ 43,535,000	\$	45,760,000
Interest	20,124,536	18,069,650		15,994,572
Total Expenditures	\$ 64,699,536	\$ 61,604,650	\$	61,754,572
RECEIPTS				
Enterprise Reimbursement	\$ 64,699,536	\$ 61,604,650	\$	61,754,572
Total Receipts	\$ 64,699,536	\$ 61,604,650	\$	61,754,572
Ohio Water Development Authority Loans - Water + EXPENDITURES:				
Principal	\$ 8,463,015	\$ 8,735,042	\$	8,600,955
Interest	1,278,388	1,041,090		795,687
Total Expenditures	\$ 9,741,403	\$ 9,776,132	\$	9,396,642
RECEIPTS				
Utility Reimbursement	\$ 9,741,403	\$ 9,776,132	\$	9,396,642
Total Receipts	\$ 9,741,403	\$ 9,776,132	\$	9,396,642
+ Amounts shown above are actual amounts paid to be therefore may not match the debt service amounts in the budget of enterprise funds which ref Water Pollution Control Revenue Bonds+ EXPENDITURES:	•			
Principal		695,000	\$	730,000
-	\$ 660,000	\$ 695,000	Ÿ	730,000
Interest	\$ 660,000 1,471,750	\$ 1,438,750	Ţ	1,404,000
Interest  Total Expenditures	\$	\$ •	\$	
	 1,471,750	 1,438,750		1,404,000
Total Expenditures	 1,471,750	 1,438,750		1,404,000



		2022 Actual	 2023 Unaudited	2024 Budget		
Ohio Water Development Authority Loans - Water EXPENDITURES:	Pollutio	on Control +				
Principal	\$	370,325	\$ 367,911	\$	371,315	
Interest		353,761	344,975		335,971	
Total Expenditures	\$	724,086	\$ 712,886	\$	707,286	
RECEIPTS						
Utility Reimbursement	\$	724,086	\$ 712,886	\$	707,286	
Total Receipts	\$	724,086	\$ 712,886	\$	707,286	
Public Power System - Revenue Bonds + EXPENDITURES:						
Principal	\$	9,485,000	\$ 9,960,000	\$	10,455,000	
Interest		6,396,265	5,922,015		5,424,015	
Total Expenditures	\$	15,881,265	\$ 15,882,015	\$	15,879,015	
RECEIPTS						
Utility Reimbursement	\$	15,881,265	\$ 15,882,015	\$	15,879,015	
Total Receipts	\$	15,881,265	\$ 15,882,015	\$	15,879,015	
Parking Facilities Revenue Refunding Bonds + EXPENDITURES:						
Principal	\$	3,930,000	\$ _	\$	_	
Interest		207,644	_		_	
Total Expenditures	\$	4,137,644	\$ _	\$	_	
RECEIPTS						
Enterprise Reimbursement	\$	4,137,644	\$ 	\$	_	
Total Receipts	\$	4,137,644	\$ 	\$		

<sup>+</sup> Amounts shown above are actual amounts paid to bondholders or swap counterparties during the year and therefore may not match the debt service

amounts in the budget of enterprise funds which reflect deposit requirements in anticipation of these payments.



	2021	2022		2023	2024
	ACTUAL	ACTUAL	U]	NAUDITED	BUDGET
PROPERTY TAXES	\$ 20,358,650	\$ 23,243,464	\$	23,545,375	\$ 22,021,733
INTERGOVERNMENTAL REVENUE	1,668,650	1,976,706		1,969,431	1,950,000
RESTRICTED INCOME TAX	36,821,484	38,969,104		41,910,315	44,049,103
GENERAL FUND INCOME TAX	5,680,168	5,719,256		5,682,100	1,776,880
INVESTMENT EARNINGS	16,725	693,490		2,892,588	2,092,090
BOND FEES & SERVICES	162,500	54,113		55,800	50,000
NOTE / BOND PROCEEDS	9,908,347	5,955,989		5,260,177	4,000,000
TRANSFERS FROM OTHER SUBFUNDS	854,792	1,957,104		-	-
TIF / DEVELOPER RECEIPTS	613,299	654,881		617,498	386,400
GENERAL FUND TRANSFER	5,515,284	6,287,972		6,674,506	8,356,194
FEDERAL SUBSIDY	627,411	376,620		173,755	473,000
DRAW/(ADD) OF FUND BALANCE	(5,934,100)	(3,108,317)		(1,338,897)	6,480,132
TOTAL RECEIPTS	\$ 76,293,210	\$ 82,780,382	\$	87,442,648	\$ 91,635,532



		2022 Actual	 2023 Unaudited	 2024 Budget
Unvoted Tax Supported General Obligation Bonds				
Bonds Redeemed	\$	25,905,000	\$ 28,455,000	\$ 30,000,000
Interest on Bonds		13,934,842	15,064,983	17,459,726
	\$	39,839,842	\$ 43,519,983	\$ 47,459,726
Subordinated Income Tax Bonds (Police & Fire Pension	on)			
Bonds Redeemed	\$	4,935,000	\$ 5,190,000	\$ 5,450,000
Interest on Bonds		655,375	402,250	136,250
	\$	5,590,375	\$ 5,592,250	\$ 5,586,250
2013A Core City Fund				
Bonds Redeemed	\$	1,050,000	\$ 1,100,000	\$ 1,150,000
Interest on Bonds		136,388	128,513	500,000
	\$	1,186,388	\$ 1,228,513	\$ 1,650,000
Lower Euclid TIF Bonds				
Bonds Redeemed	\$	260,000	\$ 253,000	\$ 263,000
Interest on Bonds		124,605	132,342	123,400
	\$	384,605	\$ 385,342	\$ 386,400
2014 Core City Bonds				
Bonds Redeemed	\$	1,405,000	\$ 1,455,000	\$ 1,505,000
Interest on Bonds		149,238	102,872	52,675
	\$	1,554,238	\$ 1,557,872	\$ 1,557,675
2015 Core City Bonds				
Bonds Redeemed	\$	2,425,000	\$ 2,495,000	\$ 2,575,000
Interest on Bonds		439,316	366,082	286,990
	\$	2,864,316	\$ 2,861,082	\$ 2,861,990
2020 Core City Bonds				
Bonds Redeemed	\$	190,000	\$ 195,000	\$ 200,000
Interest on Bonds		35,526	 31,897	 28,173
	\$	225,526	\$ 226,897	\$ 228,173
2021 Core City Bonds				
Bonds Redeemed	\$	780,000	\$ 795,000	\$ 800,000
Interest on Bonds		283,014	 267,740	 262,016
	\$	1,063,014	\$ 1,062,740	\$ 1,062,016
Subordinate Lien Income Tax Bonds				
Bonds Redeemed	\$	12,550,000	\$ 13,930,000	\$ 15,305,000
Interest on Bonds		15,674,174	 15,043,459	 14,491,962
	\$	28,224,174	\$ 28,973,459	\$ 29,796,962



	2022 Actual		 2023 Unaudited	2024 Budget		
Subordinate Lien Inc. Tax Bonds (2014A)						
Bonds Redeemed	\$	1,030,000	\$ 1,080,000	\$	_	
Interest on Bonds		95,600	44,100		_	
	\$	1,125,600	\$ 1,124,100	\$	_	
Sinking Fund Operations						
Personnel	\$	231,438	\$ 244,040	\$	292,970	
Other		490,867	666,370		753,370	
	\$	722,305	\$ 910,410	\$	1,046,340	
Total Expenditures	\$	82,780,383	\$ 87,442,648	\$	91,635,532	



CITY OF CLEVELAND SINKING FUND COMMISSION FUTURE DEBT SERVICE REQUIREMENTS UNVOTED TAX SUPPORTED OBLIGATIONS

PURPOSE	MONTH DUE	ISSUE DATE	MATURITY DATE	INTEREST RATE	12/31/23 BALANCE	2024 PRINCIPAL	2024 INTEREST	TOTAL DUE
BRIDGES & ROADS	JUNE/DEC.	2012	2030	VAR	1,175,000	1,175,000	58,750	1,233,750
BRIDGES & ROADS BRIDGES & ROADS	JUNE/DEC.	2012 2016A	2033	VAR	15,780,000	1,285,000	609,800	1,894,800
BRIDGES & ROADS	JUNE/DEC.	2018	2043	VAR	51,595,000	1,625,000	2,371,900	3,996,900
BRIDGES & ROADS BRIDGES & ROADS	JUNE/DEC.	2019A	2037	VAR	18,760,000	1,025,000	717,000	1,742,000
BRIDGES & ROADS	JUNE/DEC.	2020A	2038	VAR	19,425,000	1,035,000	578,450	1,613,450
BRIDGES & ROADS	JUNE/DEC.	2020A	2039	VAR	15,060,000	780,000	388,450	1,168,450
BRIDGES & ROADS	JUNE/DEC.	2022	2041	VAR	4,815,000	170,000	240.750	410,750
BRIDGES & ROADS	JUNE/DEC.	2023	2041	VAR	20,370,000	725,000	1,018,500	1,743,500
CEMETERY IMPROVEMENT	JUNE/DEC.	2012	2032	VAR	280,000	25,000	14,000	39,000
HEAVY VEHICLES	JUNE/DEC.	2022	2032	VAR	7,185,000	650,000	359,250	1,009,250
HEAVY VEHICLES	JUNE/DEC.	2023	2033	VAR	12,040,000	955,000	602,000	1,557,000
LIGHT VEHICLES	JUNE/DEC.	2022	2027	VAR	3,270,000	760,000	163,500	923,500
LIGHT VEHICLES	JUNE/DEC.	2023	2028	VAR	6,245,000	1,130,000	312,250	1,442,250
NEIGHBORHOOD DEVELOPMENT	JUNE/DEC.	2020A	2040	VAR	1,545,000	70,000	44,031	114,031
PARKS & RECREATION	JUNE/DEC.	2012	2032	VAR	200,000	200,000	10,000	210,000
PARKS & RECREATION	JUNE/DEC.	2016A	2027	VAR	275,000	65,000	13,750	78,750
PARKS & RECREATION	JUNE/DEC.	2018	2046	VAR	14,790,000	375,000	651,988	1,026,988
PARKS & RECREATION	JUNE/DEC.	2019A	2043	VAR	9,955,000	340,000	349,800	689,800
PARKS & RECREATION	JUNE/DEC.	2020A	2048	VAR	20,365,000	565,000	543,025	1,108,025
PARKS & RECREATION	JUNE/DEC.	2021A	2049	VAR	20,310,000	565,000	546,650	1,111,650
PARKS & RECREATION	JUNE/DEC.	2022	2051	VAR	14,465,000	250,000	723,250	973,250
PARKS & RECREATION	JUNE/DEC.	2023	2045	VAR	10,470,000	270.000	523,500	793,500
PUBLIC FACILITIES	JUNE/DEC.	2012	2030	VAR	835,000	835,000	41,750	876,750
PUBLIC FACILITIES	JUNE/DEC.	2016A	2026	VAR	1,745,000	555,000	87,250	642,250
PUBLIC FACILITIES	JUNE/DEC.	2018	2031	VAR	3,605,000	380,000	170,150	550,150
PUBLIC FACILITIES	JUNE/DEC.	2019A	2036	VAR	14,235,000	855,000	555,700	1,410,700
PUBLIC FACILITIES	JUNE/DEC.	2020A	2037	VAR	12,490,000	725,000	382,800	1,107,800
PUBLIC FACILITIES	JUNE/DEC.	2021A	2036	VAR	14,990,000	1,000,000	397,700	1,397,700
PUBLIC FACILITIES	JUNE/DEC.	2022	2050	VAR	14,190,000	260,000	709,500	969,500
PUBLIC FACILITIES	JUNE/DEC.	2023	2039	VAR	13,890,000	585,000	694,500	1,279,500
REFUNDING JUDGMENT BONDS	JUNE/DEC.	2016B	2033	VAR	4,260,000	0	207,882	207,882
SERIES 2007C REFUNDING	MAY/NOV	2007C	2027	VAR	4,740,000	2,040,000	248,850	2,288,850
SERIES 2015 REFUNDING	JUNE/DEC.	2015	2029	VAR	26,810,000	6,900,000	1,326,750	8,226,750
SERIES 2016 REFUNDING	JUNE/DEC.	2016A	2032	VAR	14,285,000	1,825,000	635,600	2,460,600
SERIES 2021 REFUNDING	JUNE/DEC.	2021A	2031	VAR	1,190,000	0	35,700	35,700
Total				-	395,640,000	30,000,000	16,334,725	46,334,725

# **Internal Service Funds**



Internal Service Funds (ISFs) supports the cost of providing internal support services to other City Divisions. Operations are supported by charges to user Divisions.



Internal Service Funds (ISFs) supports the cost of providing internal support services to other City Divisions. Operations are supported by charges to user Divisions.

ISFs ensure that the cost of services are controlled and help the City accurately monitor, plan, and budget for services. ISFs are required to recover all direct costs associated with each fund, ensuring the fund breaks even. There are eight different ISFs. Each ISF is tasked with satisfying customer needs, resource management, and fiscal management. ISFs should provide services that satisfy demand and offer lower rates than industry standards.

Type of ISF	Objective							
Sinking Fund	To assist and monitor debt service activity							
Telecommunication	Supervises the City's telephone communications network, equipment, services and customer services.							
Motor Vehicle and Maintenance	Control and supervise the procurement, custody, maintenance repair and assignment for use of all motorized equipment.							
Printing	Control and supervise the printing, microfilming, Photostatting, blueprinting, mimeographing or other reproduction of material required for use by any department or division of the City							
Storeroom	Properly stamp and mail departments and divisions outgoing mail.							
Radio	Oversee, monitor and regulate the City's radio communications system							
Health Fund	To service health care clams and program costs (Self Insurance)							
Prescription Fund	To service prescription claims and program costs (Self Insurance)							

#### Internal Service Fund Revenue Reimbursement Strategy

Revenue reimbursements (chargebacks) are usually done a monthly basis to individual divisions. Below is a breakdown of the reimbursement (rate) strategy maintained by each ISF:

Type of ISF	Reimbursement Strategy								
Sinking Fund	Chargeback to divisions that issue debt								
Telecommunication	Actual invoice: received from service providers (AT&T for example), based on								
	device numbers and service agreements								
	Overhead: Rate set to recover personnel service provided.								
Motor Vehicle and	Maintenance work: Labor hour and material usage								
Maintenance	Carpooling: Miles rate times miles driven								
	Fuel: Gallon rate times gallon refueled								
Printing	Paper Supply: Carton Rate times carton(s) ordered								
	Copier Meter: Rate times number of copier count (meter read)								
	Special Order: Various rates based on clients' needs								
Storeroom	Mailing rate times number of outgoing mail								
Radio	Chargeback to divisions that utilize radios on a per unit basis								
Health Fund	Medical Rate (driven by headcount in each division)								
Prescription Fund	Prescription Rate (driven by headcount in each division)								

Revenue reimbursements are monitored monthly, which are used to project ending retained earnings balance. If projection shows high retained earnings or low retained earnings, a rate review is instituted, and credits to divisions are planned if needed.

	 2021 Actual	 2022 Actual		2023 Unaudited		2024 Budget	 \$ Change	% Change
SINKING FUND								
RECEIPTS	\$ 885,365	\$ 673,581	\$	792,094	\$	1,046,340	\$ 254,246	32%
EXPENDITURES	 728,557	 722,305		910,410		1,046,573	136,163	15%
Net	\$ 156,808	\$ (48,724)	\$	(118,316)	\$	(233)	\$ 118,083	-100%
Decertifications	_	_		_		_		-
Beginning Balance	 128,208	 285,016	_	236,292		117,976		
Ending Balance	\$ 285,016	\$ 236,292	\$	117,976	\$	117,743	\$ (233)	0%
FT Staffing Levels	2	2		2		2	_	%
FELEPHONE EXCHANGE								
RECEIPTS	\$ 11,448,157	\$ 11,954,704	\$	9,922,943	\$	15,750,841	\$ 5,827,898	59%
EXPENDITURES	11,720,397	11,872,974		10,586,183		15,797,033	5,210,850	53%
Net	\$ (272,240)	\$ 81,730	\$	(663,240)	\$	(46,192)	\$ 617,048	-33%
Decertifications	18	43,996		20,044		_		-
Beginning Balance	900,635	628,413		754,139		110,943		-
Ending Balance	\$ 628,413	\$ 754,139	\$	110,943	\$	64,751	\$ (46,192)	-4029
FT Staffing Levels	16	16		16	_	23	7	44%
RADIO								
RECEIPTS	\$ 5,170,287	\$ 3,659,332	\$	4,934,054	\$	4,814,337	\$ (132,916)	-3%
EXPENDITURES	 5,499,357	 3,310,224		3,888,973		4,839,882	836,642	22%
Net	(329,070)	349,108		1,045,081		(25,545)	\$ (969,558)	-93%
Decertifications	4,948	11,756		1,524		_		-
Beginning Balance	 650,793	 326,671		687,535		1,734,140		
Ending Balance	\$ 326,671	\$ 687,535	\$	1,734,140	\$	1,708,595	\$ (525,894)	-30%
FT Staffing Levels	4	4		4		8	4	100%
MOTOR VEHICLE MAINTENANCE								
RECEIPTS	\$ 22,113,403	\$ 26,748,325	\$	28,836,950	\$	25,291,773	\$ (3,545,177)	-12%
EXPENDITURES	20,909,574	23,852,425		23,879,573		25,400,601	1,521,028	6%
Net	\$ 1,203,829	\$ 2,895,900	\$	4,957,377	\$	(108,828)	\$ (5,066,205)	-1029
Decertifications	9,115	5,033		52,424		_		_
Beginning Balance	2,463,436	3,676,380		6,577,313		11,587,114		_
Ending Balance	\$ 3,676,380	\$ 6,577,313	\$	11,587,114	\$	11,478,286	\$ (108,828)	-1%



		2021 Actual		2022 Actual	 2023 Unaudited	2024 Budget		\$ Change		% Change
PRINTING & REPRODUCTION										
RECEIPTS	\$	2,252,189	\$	2,561,978	\$ 2,581,040	\$	2,887,752	\$	306,712	12%
EXPENDITURES		2,139,238		2,438,011	2,587,977		2,899,143		311,166	12%
Net	\$	112,951	\$	123,967	\$ (6,937)	\$	(11,391)	\$	(4,454)	64%
Decertifications		208		2,145	29,690		_			_
Beginning Balance		7,919		121,078	247,190		269,943			_
Ending Balance	\$	121,078	\$	247,190	\$ 269,943	\$	258,552	\$	(11,391)	-4%
FT Staffing Levels		11		10	9		10		1	11%
STOREROOM										
RECEIPTS	\$	500,605	\$	471,780	\$ 583,248	\$	616,518	\$	33,270	6%
EXPENDITURES		508,897		546,812	530,203		618,569		88,366	17%
Net	\$	(8,292)	\$	(75,032)	\$ 53,045	\$	(2,051)	\$	(55,096)	-104%
Decertifications		4		_	_		_			_
Beginning Balance		83,719		75,431	399		53,444			_
Ending Balance	\$	75,431	\$	399	\$ 53,444	\$	51,393	\$	(2,051)	-4%
FT Staffing Levels		1		1	1		1			%
HEALTH SELF INSURANCE FUN	ND									
RECEIPTS	\$	83,823,892	\$	90,943,611	\$ 93,421,813	\$	103,000,001	\$	9,578,188	10%
EXPENDITURES		92,523,177		93,776,141	89,603,014		103,000,000		13,396,986	15%
Net	\$	(8,699,285)	\$	(2,832,530)	\$ 3,818,799	\$	1	\$	(3,818,798)	-100%
Decertifications		2,446		34,707	47,367		_			_
Beginning Balance		23,336,639		14,639,800	11,841,977		15,708,143			_
Ending Balance	\$	14,639,800	\$	11,841,977	\$ 15,708,143	\$	15,708,144	\$	1	0%
PRESCRIPTION SELF INSURAN	CE FUND				 					
RECEIPTS	\$	17,298,305	\$	12,116,088	\$ 17,672,568	\$	22,500,001	\$	4,827,433	27%
EXPENDITURES		16,173,356		16,161,873	17,729,078		22,500,000		4,770,922	27%
Net	\$	1,124,949	\$	(4,045,785)	\$ (56,510)	\$	1	\$	56,511	-100%
Decertifications		_		_	_		_			_
Beginning Balance	_	5,645,560	_	6,770,509	 2,724,724		2,668,214			
Ending Balance	\$	6,770,509	\$	2,724,724	\$ 2,668,214	\$	2,668,215	\$	1	0%



#### SINKING FUND GENERAL OPERATIONS

Sinking Fund Commission

Justin M. Bibb, President; Ahmed A. Abonamah, Secretary; Blaine A. Griffin, Member; Elizabeth C. Hruby, Assistant Secretary

**Summary:** The Sinking Fund is the bond retirement fund of the City and its operations are governed by the Ohio Revised Code, the City Charter and the General Bond Ordinance. The Sinking Fund Commission consists of the Mayor, Director of Finance, and City Council President. An Assistant Secretary is appointed by the members to conduct the business of The Commission. The Commission is responsible for the issuance and payment of all City debt including general obligation bonds, special revenue bonds, certificates of participation, non-tax revenue bonds and tax increment financing debt.

The Commission maintains detailed records of the City's outstanding debt obligations until their maturity and ensuring that all debt is paid when due. The Commission's composition is defined in the City Charter and its duties are outlined in the covenants of the General Bond and the Sinking Fund Ordinances. The Commission is the citywide coordinator for all debt issuance and monitoring, including the sale of all general obligation, special obligation and enterprise (revenue) bonds and notes. The Commission deposits on behalf of itself and the Enterprise Funds any moneys to be applied to the payment of debt charges, which includes money and investments derived from ad valorem property taxes, income tax collections, enterprise reimbursements, non-tax revenues and the proceeds of renewal bonds or notes. The Commission maintains and reconciles all bank accounts for General Obligation, Special Obligation and Enterprise (Proprietary) Obligations of the City. The Commission also ensures that all debt issued falls within the State's legal debt limits and that bonds issued to refund outstanding bonds achieve a minimum 3% debt service savings level. With legislative authority, bonds can also be refunded in order to eliminate/ modify restrictive covenants or to obtain more favorable debt structure. The City issues general obligation bonds in connection with the Capital Improvement Program. In recent years, the City has also issued subordinate lien income tax bonds for these purposes. The City's Enterprise Funds develop their own capital improvement programs and issue revenue debt as necessary to implement their CIP programs. The Commission works with each Enterprise Fund when issuing revenue debt, and ensures that the City complies with all debt covenants.

**Key Programs:** Debt Administration and Record Maintenance; Debt Issuance and Compliance

		Historic Data								
	Output Metric	2021	2022	2023						
1	Number of New Money Bond Issuances	2	1	1						
2	Number of Refunding Bond Issuances	2	0	1						
3	Savings from Bond Refunding	\$2.5 million	\$0	\$0						
4	Number of Bond Ratings Changes (Up/Down)	0	4	1						
5	Number of EMMA disclosure filings	16	17	33						



# SINKING FUND GENERAL OPERATIONS



## **Internal Service Funds**

2023

2022

2,475

673,580 \$

616,992



2024

# SINKING FUND GENERAL OPERATIONS

2021

## **Expenditures**

	 Actual	 Actual		Unaudited		Budget
Salaries and Wages						
Full Time Permanent	\$ 182,421	\$ 183,421	\$	192,660	\$	201,321
Longevity	1,000	1,000		1,175		1,175
Vacation Conversion	5,469	_		3,432		_
Separation Payments	_	_		_		41,500
Bonus Incentive	_	2,000		_		_
	\$ 188,890	\$ 186,421	\$	197,267	\$	243,996
Benefits						
Hospitalization	\$ 11,264	\$ 11,266	\$	12,435	\$	14,811
Prescription	2,638	2,689		1,861		1,812
Dental	485	464		519		558
Vision Care	199	182		184		216
Public Employees Retire System	26,670	25,777		27,081		28,514
Fica-Medicare	2,688	2,647		2,807		1,141
Workers' Compensation	1,435	1,902		1,811		2,045
Life Insurance	89	89		75		110
	\$ 45,467	\$ 45,017	\$	46,772	\$	49,207
Other Training & Professional Dues						
Professional Dues & Subscript	\$ 261	\$ 522	\$	261	\$	270
	\$ 261	\$ 522	\$	261	\$	270
Contractual Services						
Professional Services	\$ 283,630	\$ 189,010	\$	175,397	\$	228,000
County Aud & Treas Coll Fee	 210,242	 301,240		490,712		525,000
	\$ 493,872	\$ 490,250	\$	666,109	\$	753,000
Materials & Supplies Postage	\$ 66	\$ 95	\$		ċ	100
rostage	\$ 66	\$ 95	\$ \$		\$ <b>\$</b>	100
	\$ 728,557	\$ 722,305	\$	910,410	\$	1,046,573
Revenues						
	 2021 Actual	 2022 Actual		2023 Unaudited		2024 Budget
Miscellaneous	\$ 171,546	\$ 54,113	\$	55,800	\$	50,000

713,819

885,365 \$

Other Shared Revenue

Transfers In

996,340

1,046,340

4,986

731,308

792,094



# SINKING FUND GENERAL OPERATIONS

N Budget 2023	o. of Employees December 2023	Budget 2024	-
2	2	2	FULL TIME
0	0	0	VACANT FULL TIME
2	2	2	TOTAL FULL TIME
			=
2	2	2	TOTAL DIVISION

# **Internal Service Funds**



# TELEPHONE EXCHANGE

## Expenditures

		2021 Actual		2022 Actual		2023 Unaudited		2024 Budget
Salaries and Wages								
Full Time Permanent	\$	1,052,381	\$	947,779	\$	1,063,416	\$	1,490,173
Longevity		4,225		5,000		4,525		3,950
Wage Settlements		1		_		_		_
Vacation Conversion		6,691		_		9,328		_
Separation Payments		580		46,957		1,916		_
Bonus Incentive		_		4,000		1,000		_
Overtime		4,316		3,477		7,624		_
	\$	1,068,194	\$	1,007,212	\$	1,087,809	\$	1,494,123
Benefits								
Hospitalization	\$	198,879	\$	166,140	\$	186,410	\$	381,472
Prescription		41,454		34,956		37,456		77,985
Dental		10,209		8,182		7,979		14,607
Vision Care		1,445		1,185		1,259		2,344
Public Employees Retire System		150,607		133,933		150,262		212,792
Fica-Medicare		14,218		13,568		15,262		20,692
Workers' Compensation		9,369		10,345		10,179		11,495
Life Insurance		736		651		594		1,281
Clothing Allowance		4,500		3,600		5,400		4,500
Clothing Maintenance		4,375		3,500		5,250		2,625
	\$	435,793	\$	376,060	\$	420,053	\$	729,793
Utilities								
Cellular Servicess	\$	1,044,386	\$	1,446,270	\$	1,500,000	\$	1,510,449
At&T Equipment		471,875		319,152		_		1,169,540
Telephone-Ohio Bell		7,928,291		7,901,342		6,910,357		9,982,400
Telephone		631,490		725,493		574,238		658,182
Security & Monitoring System		21,869		27,337				23,868
	\$	10,097,911	\$	10,419,593	\$	8,984,595	\$	13,344,439
Contractual Services								
Professional Services	\$	60,000	\$	18,950	\$	6,000	\$	132,200
Parking In City Facilities		35,100				32,400		35,041
Makadala 0 Camadia	\$	95,100	\$	18,950	\$	38,400	\$	167,241
Materials & Supplies Computer Hardware	\$	5,328	\$	10,013	\$	24,102	\$	10,000
Computer Nationale  Computer Software	Y	J,J20 	Ý	2,500	Ý	27,102	Ý	5,000
compater software		<del>-</del>		2,500		<del></del>		5,000
Just In Time Office Supplies		1,909		3,793		701		5,000



## TELEPHONE EXCHANGE

## **Expenditures (Continued)**

	 2021 Actual	 2022 Actual	 2023 Unaudited	 2024 Budget
Maintenance				
Maintenance Contracts	\$ 259	\$ 23,256	\$ 28,095	\$ 29,781
Computer Software Maintenance	15,903	11,595	2,427	11,656
	\$ 16,161	\$ 34,852	\$ 30,522	\$ 41,437
	\$ 11,720,398	\$ 11,872,974	\$ 10,586,183	\$ 15,797,033
Revenues				
	 2021 Actual	 2022 Actual	 2023 Unaudited	 2024 Budget
Miscellaneous	\$ 11,447,174	\$ 11,925,007	\$ 9,846,706	\$ 15,725,841
Interest Earnings/Investment Income	982	29,698	76,237	25,000
	\$ 11,448,156	\$ 11,954,705	\$ 9,922,943	\$ 15,750,841

-	N Budget 2023	lo. of Employees December 2023	Budget 2024	_
	21	16	16	FULLTIME
	0	0	7	VACANT FULL TIME
-	21	16	23	TOTAL FULL TIME
		=======================================		=
-	21	16	23	TOTAL DIVISION



## OFFICE OF RADIO COMMUNICATIONS

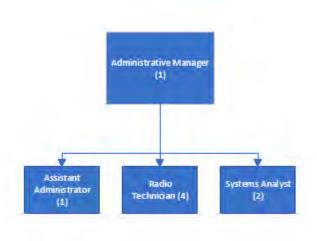
#### Administrative Manager Brad A. Handke

**Mission Statement:** To operate the Greater Cleveland Radio Communications Network in a reliable and secure manner suitable for use by all participants in the network by providing maintenance, programming services, interoperability, and improvements to the infrastructure to ensure sufficient system capacity to meet the critical communications needs of the participating entities.

**Summary:** The Office (ORC) is responsible for the maintenance, operations and oversight of the expansion of the Greater Cleveland Radio Communications Network (GCRCN), which services City Wide agencies as well as outside entities. ORC is tasked with making quick responses to requests for programming and reprogramming of mobile and portable radios, as well as other system requests. ORC works with participating entities to ensure that changes in radio templates are made in a timely manner and suggest changes or improvements in radio configuration. The Office of Radio Communications Service Center facilities provide services related to the installation, removal and repair of 800 MHz two-way radios from City divisions.

#### **Key Programs:** None

		Historic Data						
	Output Metric	2021	2022	2023				
1	Radio Installs	64	90	168				
2	Complete Removals	131	112	171				
3	Custom Radio Templates	34	4	19				





# OFFICE OF RADIO COMMUNICATIONS

## Expenditures

		2021 Actual		2022 Actual		2023 Unaudited		2024 Budget
Salaries and Wages								
Full Time Permanent	\$	332,750	\$	267,026	\$	279,747	\$	494,115
Injury Pay		1		_		_		_
Longevity		3,150		2,150		2,150		2,325
Separation Payments		3,257		35,565		_		_
Bonus Incentive		_		2,000		_		_
Overtime		_		47		61		_
	\$	339,158	\$	306,788	\$	281,957	\$	496,440
Benefits								
Hospitalization	\$	77,751	\$	60,846	\$	69,780	\$	154,674
Prescription		15,990		12,163		14,174		32,888
Dental		4,152		3,012		3,134		6,200
Vision Care		473		356		362		848
Public Employees Retire System		48,516		37,649		38,923		70,481
Fica-Medicare		4,660		4,209		3,849		7,082
Workers' Compensation		3,120		3,580		2,617		2,955
Life Insurance		229		172		151		436
Clothing Allowance		1,360		890		890		890
Clothing Maintenance		610		360		360		360
	\$	156,861	\$	123,238	\$	134,240	\$	276,814
Other Training & Professional Dues								
Travel	\$	_	\$	603	\$	_	\$	12,000
Tuition & Registration Fees		_		100		_		10,000
	\$	_	\$	703	\$	_	\$	22,000
Utilities								
Brokered Gas Supply	\$	376	\$	434	\$	241	\$	_
Telephone		142,000		193,881		_		257,500
Gas		5,540		6,212		7,855		7,186
Electricity - Cpp		16,794		17,166		16,985		20,062
Electricity - Other		67,312		67,452		74,282		93,171
	\$	232,022	\$	285,145	\$	99,362	\$	377,919
Contractual Services								
Professional Services	\$	5,280	\$	5,280	\$	5,940	\$	12,000
Parking In City Facilities		660		660		660		1,302
Taxes		11,227		11,341		11,313		15,000
Property Rental		304,510		148,729		187,353		250,000
	\$	321,677	\$	166,010	\$	205,266	\$	278,302
Materials & Supplies	,	C 100	÷	4 1 3 4	٠	0.350	÷	15.000
Hardware & Small Tools	\$	6,100	\$	4,124	\$	9,258	\$	15,000
Small Equipment		29,198		16,967		26,890		50,000

## **Internal Service Funds**



# OFFICE OF RADIO COMMUNICATIONS

## **Expenditures (Continued)**

	 2021 Actual	2022 Actual	 2023 Unaudited	 2024 Budget
Other Supplies	63,292	118,276	107,743	100,000
Just In Time Office Supplies	_	262	478	500
	\$ 98,590	\$ 139,629	\$ 144,369	\$ 165,500
Maintenance				
Maintenance Contracts	\$ 2,206,539	\$ 1,861,543	\$ 1,865,346	\$ 2,233,377
Computer Hardware Maintenance	_	5,013	_	_
Computer Software Maintenance	50,724	_	37,252	30,000
Maintenance Utility Systems	354,822	148,496	187,916	195,000
	\$ 2,612,085	\$ 2,015,052	\$ 2,090,514	\$ 2,458,377
Interdepart Service Charges				
Charges From Telephone Exch	\$ 8,094	\$ 8,412	\$ 8,667	\$ 14,231
Charges From Light And Power	490	878	_	8,000
Charges From Print & Repro	150	80	110	131
Charges From M.V.M.	2,950	3,817	3,569	3,264
	\$ 11,684	\$ 13,186	\$ 12,346	\$ 25,626
Capital Outlay				
Automobiles	\$ _	\$ _	\$ _	\$ 35,000
Radio Equipment	161,719	168,376	258,894	395,211
Other Equipment	64,562	92,097	572,706	308,693
Transfer To Capital Project	1,501,000	_	70,000	_
Transfer To Water Capital Proj	_	_	19,318	_
	\$ 1,727,281	\$ 260,473	\$ 920,918	\$ 738,904
	\$ 5,499,357	\$ 3,310,224	\$ 3,888,973	\$ 4,839,882
Revenues				
Revenues				
	 2021 Actual	 2022 Actual	 2023 Unaudited	 2024 Budget
Charges For Services	\$ 381,709	\$ 371,901	\$ 447,155	\$ 350,000
Licenses & Permits	_	_	630	_
Miscellaneous	4,786,829	3,256,570	4,361,743	4,462,337
Interest Earnings/Investment Income	1,748	30,860	124,526	2,000
	\$ 5,170,286	\$ 3,659,332	\$ 4,934,054	\$ 4,814,337



# OFFICE OF RADIO COMMUNICATIONS

N Budget 2023	o. of Employees December 2023	Budget 2024	-
8	6	6	FULL TIME
0	0	2	VACANT FULL TIME
8	6	8	TOTAL FULL TIME
8	6	8	= - TOTAL DIVISION



Commissioner Jeffrey L. Brown

**Mission Statement:** To ensure safe and dependable operating conditions by purchasing and maintaining the City of Cleveland's vehicles, specialized equipment, and generators.

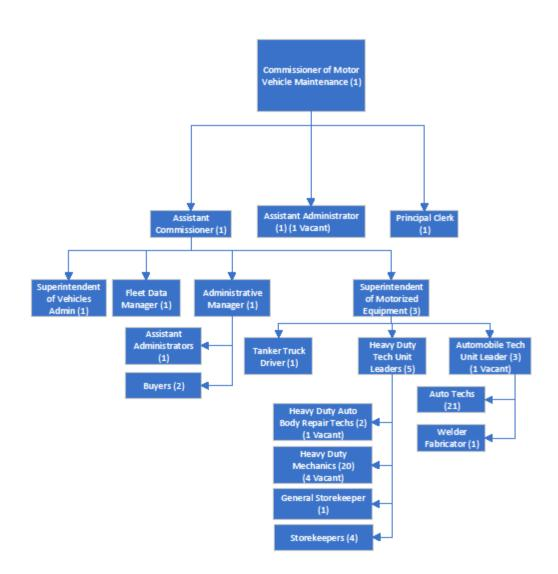
**Summary:** The Division is responsible for managing and maintaining the City's diverse fleet of vehicles. Through preventative maintenance and responsible budgeting, the Division ensures the safety, functionality and longevity of City vehicles. The Division is also responsible for maintaining 27 locations for fuel dispensing that is used by the City's entire fleet for fueling.

**Key Programs:** Fleet Management, Preventative Maintenance, Repairs and Service, Vehicle Replacement, Training and Development, Budget, Contract and Inventory Management

	0.4.434.4	Historic Data						
	Output Metric	2021	2022	2023*				
1	General Repairs	10,951	10,839	12,501				
2	Preventative Maintenance Service	3,915	3,825	2,804				
3	Body Shop Repairs	156	154	120				
4	Training Hours	1,632	1,772	1,310				
5	In House Tows	303	399	320				
6	Vehicles Purchased/Prepped	151	108	252				

<sup>\*</sup>As of 9/30/23







## Expenditures

·		2021 Actual		2022 Actual		2023 Unaudited		2024 Budget
Salaries and Wages								
Full Time Permanent	\$	4,244,459	\$	4,093,702	\$	4,191,432	\$	4,691,802
Injury Pay		8,998		_		5,986		_
Longevity		31,275		32,200		30,500		32,125
Wage Settlements		6		_		_		_
Vacation Conversion		20,592		_		21,742		_
Separation Payments		7,805		121,363		49,659		100,000
Bonus Incentive		2,100		13,100		11,300		_
Overtime		83,831		94,655		145,046		85,000
	\$	4,399,067	\$	4,355,020	\$	4,455,664	\$	4,908,927
Benefits								
Hospitalization	\$	817,169	\$	767,546	\$	796,964	\$	1,156,064
Prescription		168,389		160,375		169,718		233,844
Dental		43,186		38,639		35,155		44,046
Vision Care		6,654		5,804		5,459		7,636
Public Employees Retire System		610,458		592,861		592,647		666,617
Fica-Medicare		55,815		54,842		58,116		61,886
Workers' Compensation		79,811		154,754		99,110		131,188
Life Insurance		3,212		3,126		2,545		4,244
Unemployment Compensation		_		1,260		1,410		_
Clothing Allowance		18,425		960		11,760		10,850
Tool Insurance		56,000		55,000		83,600		100,300
Clothing Maintenance		200		200		200		475
	\$	1,859,319	\$	1,835,366	\$	1,856,684	\$	2,417,150
Other Training & Professional Dues								
Tuition & Registration Fees	\$	461	\$	_	\$	2,971	\$	2,060
Professional Dues & Subscript		2,856		2,858		3,089		4,120
	\$	3,317	\$	2,858	\$	6,060	\$	6,180
<b>Utilities</b> Brokered Gas Supply	\$	79,165	ċ	148,986	\$	184,684	\$	155,777
	Ş		\$		Ş		Ş	
Gas		40,020		57,872		79,297		63,855
Electricity - Cpp		39,005		37,348		37,935		28,552
Electricity - Other		1,060		1,268		1,137		1,104
Security & Monitoring System		10,000	_	5,000	_	5,567	_	6,592
Contractual Services	\$	169,249	\$	250,474	\$	308,621	\$	255,880
Parking In City Facilities	\$	27,968	\$	28,400	\$	29,478	\$	26,000
Towing	₹	150,095	4	186,004	•	188,840	*	154,500
Special Assessment		18,600		18,100		16,450		20,000
Special / issessificate		10,000		10,100		10,750		20,000



## **Expenditures (Continued)**

	 2021 Actual	 2022 Actual	 2023 Unaudited	 2024 Budget
Other Contractual	17,038	25,016	33,037	12,750
	\$ 213,701	\$ 257,520	\$ 267,804	\$ 213,250
Materials & Supplies				
Computer Supplies	\$ 257	\$ 459	\$ _	\$ 1,000
Computer Software	_	_	_	1,000
Fuel	4,794,848	8,258,083	6,382,080	7,383,029
Fuel Tax	1,076,481	1,070,488	1,020,789	1,470,000
Chemical	_	_	_	7,500
Air Compressor Parts	95,000	88,145	50,000	50,000
Fire/Ems Apparatus Parts	324,749	200,000	429,956	180,000
Auto & Light Truck Parts	1,263,960	1,258,493	1,505,205	1,414,500
Heavy Truck Parts	2,742,569	2,852,291	3,731,699	3,000,000
Construction Equipment Parts	138,473	155,530	305,000	200,000
Snow Removal Equipment Parts	100,000	95,000	25,000	20,000
Clothing	30,000	32,990	30,433	24,000
Sweeper Parts	200,000	422,499	575,000	400,000
Welding Supplies & Equipment	3,000	5,000	5,000	3,000
Hygiene And Cleaning Supplies	17,436	17,720	14,243	18,000
Painting Equipment & Supplies	10,000	20,000	25,000	16,000
Other Supplies	842	1,852	2,345	1,000
Anti-Freeze	35,000	35,000	25,000	25,000
Motor Oil & Lubricants	199,955	321,905	330,000	300,000
Batteries	100,000	100,000	150,000	100,000
Tires	740,750	679,467	597,033	700,000
Just In Time Office Supplies	2,071	2,348	4,422	4,000
Building Maintenance Supplies	45,814	20,218	22,000	1,000
	\$ 11,921,206	\$ 15,637,488	\$ 15,230,204	\$ 15,319,029
Maintenance				
Computer Hardware Maintenance	\$ _	\$ _	\$ 8,098	\$ 10,000
Computer Software Maintenance	23,156	23,850	24,566	24,000
Maintenance Machinery & Tools	35,000	20,000	1,902	20,000
Fuel Pump Repair & Maintenance	50,000	50,910	50,000	50,000
Generator Repair	107,402	107,500	25,000	75,000
Repair Parts	_	10,000	25,000	_
Accident Repair-Other Vehicles	30,290	53,332	115,232	50,000
Accident Repair-Safety Vehicls	170,296	105,567	49,123	130,000
Heavy Truck Repair	186,208	75,000	99,296	135,000
Hydraulic Repair Cyl Pmps Mtrs	149,998	50,000	100,000	100,000



## **Expenditures (Continued)**

	 2021 Actual	 2022 Actual	 2023 Unaudited	 2024 Budget
Glass Repair	15,000	25,000	40,000	20,000
Radiator & Gas Tank Repair	20,000	30,000	50,000	52,000
Maintenance Building	59,999	85,794	38,132	11,000
Repair Of Overhead Doors	25,000	50,000	25,000	16,000
Spring Repair	77,605	194,929	155,821	225,000
Tire Repair Road Service	99,920	49,490	100,000	52,000
Transmission Repair	_	50,000	150,000	80,000
	\$ 1,049,873	\$ 981,372	\$ 1,057,170	\$ 1,050,000
Interdepart Service Charges				
Charges From Telephone Exch	\$ 116,376	\$ 113,448	\$ 106,935	\$ 175,592
Charges From Radio Comm System	10,396	6,692	7,769	8,592
Charges From W.P.C.	1,389	3,381	5,520	7,000
Charges From Print & Repro	9,993	10,116	11,635	13,860
Charges From Central Storeroom	113	143	128	141
Charges From Waste Collection	25,575	29,338	15,380	25,000
	\$ 163,841	\$ 163,118	\$ 147,366	\$ 230,185
Capital Outlay				
Transfer To Capital Project	\$ 1,130,000	\$ 369,208	\$ 550,000	\$ 1,000,000
	\$ 1,130,000	\$ 369,208	\$ 550,000	\$ 1,000,000
	\$ 20,909,574	\$ 23,852,425	\$ 23,879,573	\$ 25,400,601
Revenues				
	2021	2022	2023	2024
	 Actual	 Actual	 Unaudited	 Budget
Charges For Services	\$ 264,178	\$ 523,680	\$ 508,447	\$ 186,000
Miscellaneous	21,842,185	26,062,736	27,754,024	25,095,773
Interest Earnings/Investment Income	7,039	161,908	574,470	10,000
	\$ 22,113,402	\$ 26,748,324	\$ 28,836,941	\$ 25,291,773



Budget 2023	No. of Employees December 2023	Budget 2024	_
78	71	71	FULL TIME
0	0	7	VACANT FULL TIME
78	71	78	TOTAL FULL TIME
78	71	78	= _ TOTAL DIVISION



#### PRINTING & REPRODUCTION

#### Commissioner Michael Hewett

**Mission Statement:** To provide innovative, sustainable and cost-effective design, print and mail solutions to the City of Cleveland.

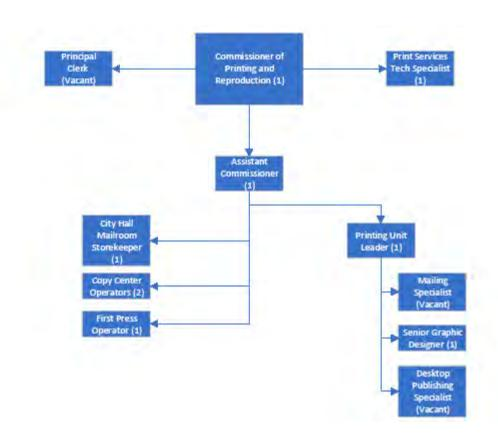
**Summary:** The Division is responsible for supervising the design, printing and mailing of material required for use by the City of Cleveland, developing specifications, evaluating bids, recommending the lease, rental or purchase of all photocopiers and performing additional duties as required. The Division of Printing and Reproduction produces all forms, stationery, manuals, directories, reports, brochures, newsletters, posters and other literature used by City departments, divisions, boards, bureaus, council and Cleveland Municipal Court. The Division also operates a production facility and oversees a full-service copy center and mailroom at City Hall.

**Key Programs:** Copy Center, Printing Services

	0.4.434.4		Historic Data						
	Output Metric	2021	2022	2023					
1	Average job turnaround time	9 days	3.6 days	6.1 days					
2	Total number of jobs processed	2,100	2,700	1,930					
3	Total impressions	4,000,000	6,000,000	5,800,000					
4	Total mail pieces processed	1,000,000	1,600,000	1,200,000					
5	Percentage of reruns due to employee error	1.0%	1.0%	1.0%					
6	Convenience copier service response time	1.8 Hours	1.9 Hours	1.9 Hours					
7	Average convenience copier uptime	99.8%	99.8%	99.7%					



### PRINTING & REPRODUCTION



### **Internal Service Funds**



# PRINTING & REPRODUCTION

### Expenditures

		2021 Actual		2022 Actual		2023 Unaudited		2024 Budget
Salaries and Wages								
Full Time Permanent	\$	664,120	\$	670,682	\$	635,576	\$	807,047
Seasonal		7,997		12,435		16,671		_
Part-Time Permanent		2,966		31,067		69,851		20,000
Longevity		5,950		4,600		4,300		8,300
Vacation Conversion		8,705		_		_		_
Separation Payments		76,722		3,413		21,288		70,000
Bonus Incentive		_		7,000		4,000		_
Overtime		_		2,140		2,306		10,000
	\$	766,460	\$	731,336	\$	753,992	\$	915,347
Benefits								
Hospitalization	\$	92,536	\$	79,646	\$	88,634	\$	106,148
Prescription		19,963		17,808		19,649		23,144
Dental		4,345		3,844		3,795		3,898
Vision Care		795		718		693		832
Public Employees Retire System		97,958		100,896		102,001		96,485
Fica-Medicare		9,658		9,146		9,144		8,358
Workers' Compensation		6,747		7,463		6,856		7,742
Life Insurance		477		474		377		550
Clothing Allowance		655		_		_		_
Clothing Maintenance		2,500		2,500		5,000		3,000
	\$	235,635	\$	222,495	\$	236,148	\$	250,157
Other Training & Professional Dues								
Travel	\$	_	\$	_	\$	_	\$	2,500
Tuition & Registration Fees		800		800		4,025		2,000
Other Training Supplies		600		_		_		2,000
Professional Dues & Subscript		3,076		2,188		2,088		3,000
	\$	4,476	\$	2,988	\$	6,113	\$	9,500
<b>Utilities</b> Brokered Gas Supply	\$	1,301	\$	2,476	\$	559	\$	2,335
	Ş	948	Ş		Ş		Ş	
Gas				1,190		3,539		1,069
Electricity - Cpp		38,425		31,849		24,218		45,937
Security & Monitoring System		2,358		2,358		1,456		6,000
Contractual Services	\$	43,032	\$	37,873	<b>&gt;</b>	29,772	>	55,341
Professional Services	\$	1,396	\$	396	\$	396	\$	2,000
Janitorial Services	•	_	-	15,557	-	15,000	•	15,000
Parking In City Facilities		30		40		81		500
Photocopy Machine Rental		670,838		720,782		619,581		750,000
to top)at.iiiie iieiitai		0,0,000		, 20,, 02		0.7,501		, 55,000



# PRINTING & REPRODUCTION

### **Expenditures (Continued)**

		2021 Actual		2022 Actual		2023 Unaudited		2024 Budget
Other Contractual				2,500				1,500
	\$	672,264	\$	739,275	\$	635,058	\$	769,000
Materials & Supplies	ċ		۲		÷		۲	1 000
Office Supplies	\$	_	\$	40.070	\$	-	\$	1,000
Computer Hardware		6,514		10,270		8,299		8,000
Computer Software		9,860		7,317		7,565		15,000
Clothing		_		_		_		1,000
Small Equipment		_		_		_		7,500
Electrical Supplies		_		_		_		5,000
Hygiene And Cleaning Supplies		_		_		_		1,000
Paper And Other Printing Suppl		287,159		451,759		602,885		600,000
Other Supplies		_		_		_		500
Just In Time Office Supplies		2,458		4,730		6,123		10,000
	\$	305,990	\$	474,076	\$	624,871	\$	649,000
Maintenance								
Maintenance Contracts	\$	99,911	\$	112,024	\$	68,306	\$	225,000
Maintenance Machinery & Tools		_		_		_		3,000
Car Washes		_		_		_		150
Maintenance Building		300		150		_		3,000
Repair Of Overhead Doors		_		5,000		_		2,500
	\$	100,211	\$	117,174	\$	68,306	\$	233,650
Claims, Refunds, Maintenance								
Judgments, Damages, & Claims	\$	_	\$	_	\$	173,886	\$	
	\$	_	\$	_	\$	173,886	\$	_
Interdepart Service Charges								
Charges From Telephone Exch	\$	7,129	\$	6,816	\$	7,091	\$	11,643
Charges From M.V.M.		4,041		6,265		2,740		2,505
Charges From Division Of Maint								3,000
	\$	11,169	\$	13,081	\$	9,830	\$	17,148
Capital Outlay				00 717		50.000		
Transfer To Capital Project	\$		\$	99,713	\$	50,000	\$	
	\$		<u>\$</u>	99,713	\$	50,000	\$	<u> </u>
	\$	2,139,237	\$	2,438,011	\$	2,587,977	\$	2,899,143



# PRINTING & REPRODUCTION

#### Revenues

	 2021 Actual	 2022 Actual	 2023 Unaudited	 2024 Budget
Charges For Services	\$ 452	\$ 2,218	\$ 1,199	\$ _
Miscellaneous	2,251,382	2,547,558	2,542,780	2,887,752
Interest Earnings/Investment Income	355	12,202	37,061	_
	\$ 2,252,189	\$ 2,561,978	\$ 2,581,040	\$ 2,887,752

#### **COMPARISON OF STAFFING LEVEL**

Budget 2023	lo. of Employees December 2023	Budget 2024	_
13	9	9	FULL TIME  VACANT FULL TIME
13	9	10	TOTAL FULL TIME =
0 2	1 0 1	2	PART TIME  VACANT PART TIME  TOTAL PART TIME
	-		=
0	1	0	SEASONAL
0	0	0	VACANT SEASONAL
0	1	0	TOTAL SEASONAL
			=
15	11	12	TOTAL DIVISION



# STOREROOM & WAREHOUSE

### Expenditures

	 2021 Actual	 2022 Actual	 2023 Unaudited	 2024 Budget
Salaries and Wages				
Full Time Permanent	\$ 52,011	\$ 50,010	\$ 50,078	\$ 56,544
Longevity	575	575	575	575
Bonus Incentive	_	_	1,000	_
	\$ 52,586	\$ 50,585	\$ 51,653	\$ 57,119
Benefits				
Hospitalization	\$ 5,886	\$ 6,591	\$ 7,692	\$ 9,252
Prescription	1,319	1,297	1,506	1,812
Dental	294	277	270	279
Vision Care	81	81	81	100
Public Employees Retire System	7,348	7,081	7,091	8,143
Fica-Medicare	735	703	718	763
Workers' Compensation	465	516	483	546
Life Insurance	44	44	38	55
	\$ 16,171	\$ 16,589	\$ 17,880	\$ 20,950
Contractual Services				
Equipment Rental	\$ 20,139	\$ 25,977	\$ 25,977	\$ 30,000
Other Contractual	 _	212	_	 10,000
	\$ 20,139	\$ 26,189	\$ 25,977	\$ 40,000
Materials & Supplies				
Office Supplies	\$ _	\$ 3,448	\$ 4,693	\$ 500
Postage	420,000	450,000	180,000	500,000
Other Supplies	 _	 _	 250,000	 
	\$ 420,000	\$ 453,448	\$ 434,693	\$ 500,500
	\$ 508,897	\$ 546,812	\$ 530,203	\$ 618,569
Revenues				 _
	 2021 Actual	 2022 Actual	 2023 Unaudited	 2024 Budget
Miscellaneous	\$ 500,588	\$ 471,544	\$ 582,310	\$ 616,518
Interest Earnings/Investment Income	17	236	939	_
	\$ 500,605	\$ 471,780	\$ 583,248	\$ 616,518



### STOREROOM & WAREHOUSE

#### **COMPARISON OF STAFFING LEVEL**

Budget 2023	o. of Employees December 2023	Budget 2024	_
1	1	1	FULL TIME
0	0	0	VACANT FULL TIME
1	1	1	TOTAL FULL TIME
1	1	1	TOTAL DIVISION



# HEALTH SELF INSURANCE FUND

### Expenditures

		2021 Actual	 2022 Actual	 2023 Unaudited	 2024 Budget
Contractual Services					
Professional Services	\$	324,998	\$ 125,000	\$ 489,410	\$ 125,000
Stop Loss Insurance Med Mutal		2,453,997	2,496,450	2,654,954	3,540,695
Admin Fee Med Mutual		2,032,303	1,930,508	1,836,125	2,351,762
Admin Fee Anthem		992,527	982,302	1,075,309	994,097
Stop Loss Insurance Anthem		1,015,779	1,095,195	1,405,151	1,435,007
Program Promotion		75,000	_	_	_
Wellness Expense Anthem		9,442	55,364	600	100,000
Wellness Expense Medical Mutual		3,295	116,563	58,925	100,000
Contractor Heating Unit Labor		_	_	30,253	_
Other Contractual		275,000	175,000	175,000	175,000
	\$	7,182,341	\$ 6,976,380	\$ 7,725,726	\$ 8,821,561
Claims, Refunds, Maintenance					
Claims Healthcare Med Mut	\$	54,735,480	\$ 57,833,612	\$ 52,078,960	\$ 60,267,800
Claims Healthcare Anthem		30,563,924	28,921,432	29,798,328	33,900,640
ACA Reinsurance Fee		40,727	 40,656	 _	 
	\$	85,340,131	\$ 86,795,700	\$ 81,877,288	\$ 94,168,440
Interdepart Service Charges					
Charges From Print & Repro	\$	705	\$ 4,062	\$ 	\$ 10,000
	\$	705	\$ 4,062	\$ 	\$ 10,000
	\$	92,523,177	\$ 93,776,142	\$ 89,603,014	\$ 103,000,001
Revenues					
		2021 Actual	 2022 Actual	 2023 Unaudited	 2024 Budget
Charges For Services	\$	83,823,896	\$ 90,825,620	\$ 93,113,466	\$ 103,000,004
Miscellaneous	_		 117,988	 312,101	 
	\$	83,823,896	\$ 90,943,607	\$ 93,425,567	\$ 103,000,004

### **Internal Service Funds**



# PRESCRIPTION SELF INSURANCE FUND

### Expenditures

	 2021 Actual	 2022 Actual	 2023 Unaudited	 2024 Budget
Claims, Refunds, Maintenance				
Claims Health Care	\$ 16,173,356	\$ 16,161,873	\$ 17,729,078	\$ 22,500,000
	\$ 16,173,356	\$ 16,161,873	\$ 17,729,078	\$ 22,500,000
	\$ 16,173,356	\$ 16,161,873	\$ 17,729,078	\$ 22,500,000
Revenues				
	 2021 Actual	 2022 Actual	 2023 Unaudited	 2024 Budget
Charges For Services	\$ 17,298,305	\$ 12,116,087	\$ 17,607,611	\$ 22,500,001
Miscellaneous	_	_	65,788	_
	\$ 17,298,305	\$ 12,116,087	\$ 17,673,399	\$ 22,500,001

# **Agency Funds**



Agency Funds are used to account for assets held by the City as an agent for individuals, private organizations and other governments. The Agency Funds are custodial in nature (assets equal liabilities) and do not have a measurement focus. However, the accrual basis of accounting is used to recognize receivables and payables. The City's more significant Agency Funds are used to account for Municipal Court and income tax collections for other municipalities.



	 2021 Actual	 2022 Actual			2024 Budget						\$ Change	% Change
CENTRAL COLLECTION AGENCY												
RECEIPTS	\$ 10,402,555	\$ 9,836,122	\$	11,021,271	\$	13,822,864	\$	2,801,593	25%			
EXPENDITURES	10,011,837	9,960,419		11,082,831		14,156,471		3,073,640	28%			
Net	\$ 390,718	\$ (124,297)	\$	(61,560)	\$	(333,607)	\$	(272,047)	442%			
Decertifications	839	5,136		264,362		_			_			
Beginning Balance	314,642	706,199		587,038		789,840			_			
Ending Balance	\$ 706,199	\$ 587,038	\$	789,840	\$	456,233	\$	(272,047)	-34%			
FT Staffing Levels	83	71		70		102		31	44%			



#### CCA INCOME TAX ADMINISTRATION

#### Administrator Kevin L. Prelsan

**Mission Statement:** To provide an efficient, centralized collection structure for collection of income tax for Cleveland and other member municipalities.

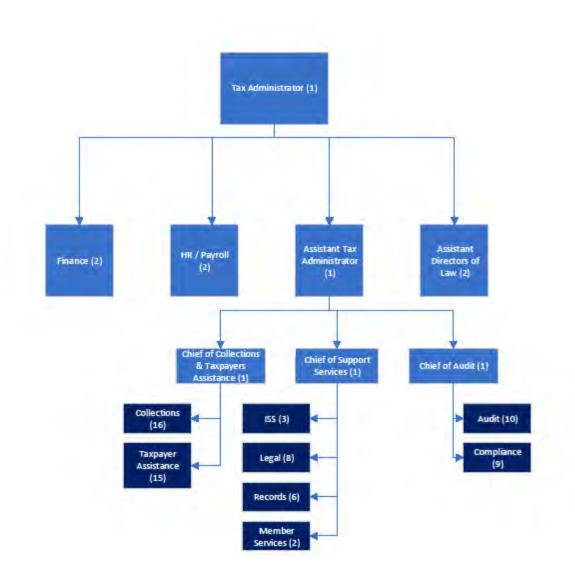
Summary: The Division is responsible for administering the municipal income tax laws and providing a central collection facility for the City of Cleveland and their member municipalities. The services provided to municipalities and their taxpayers include, but are not limited to, the following: providing online eFile and payment options, providing interactive PDF forms, assisting taxpayers over the phone and in person, processing tax returns and collecting tax revenues, verifying accuracy of tax returns, auditing tax refund requests, issuing refunds, maintaining taxpayer records, conducting compliance and delinquency programs, and distributing revenues and monthly reports to member municipalities. The annual cost of operations are shared proportionately among the members.

Key Programs: Audit, Collection, Compliance, Data Entry, Tax Payer Assistance

	O 4 4 M 4 *	Historic Data								
	Output Metric	2021	2022	2023						
1	Corporate Withholding Forms Processed  — Cleveland	190,000	219,000	225,000						
2	Individual Tax Returns Processed - Cleveland	125,000	133,000	140,000						
3	Business Tax Returns Processed - Cleveland	32,000	33,000	25,000						
4	Refunds Processed	7,000	9,000	8,000						

# 402

# CCA INCOME TAX ADMINISTRATION





# CCA INCOME TAX ADMINISTRATION

### Expenditures

		2021 Actual		2022 Actual		2023 Unaudited		2024 Budget
Salaries and Wages					-		-	
Full Time Permanent	\$	4,878,021	\$	4,426,015	\$	4,324,231	\$	5,435,533
Part-Time Permanent		68,029		89,079		96,452		247,578
Longevity		38,725		37,650		36,425		37,750
Vacation Conversion		40,246		_		24,242		_
Separation Payments		29,932		127,664		38,711		50,000
Bonus Incentive		_		35,000		10,000		_
Overtime		58,377		117,269		121,291		250,000
Benefits	\$	5,113,330	\$	4,832,677	\$	4,651,351	\$	6,020,861
Hospitalization	\$	813,501	\$	770,726	\$	839,792	\$	1,741,399
Prescription	·	170,814		162,144		171,487		364,029
Dental		42,038		36,939		34,810		66,068
Vision Care		6,856		5,654		5,539		10,488
Public Employees Retire System		723,713		656,018		640,276		843,373
Fica-Medicare		70,377		66,158		63,513		82,923
Workers' Compensation		46,786		49,816		41,132		50,342
Life Insurance		3,682		3,415		2,709		5,563
Unemployment Compensation		_		440		2,350		_
, , , , , , , , , , , , , , , , , , , ,	\$	1,877,767	\$	1,751,309	\$	1,801,610	\$	3,164,185
Other Training & Professional Dues								
Travel	\$	100	\$	935	\$	1,069	\$	3,000
Tuition & Registration Fees		1,223		2,684		999		1,500
Professional Dues & Subscript		14,417		12,943		8,520		12,500
Halliai	\$	15,741	\$	16,562	\$	10,588	\$	17,000
<b>Utilities</b> Electricity - Cpp	\$	24,270	\$	21,191	\$	25,222	\$	31,900
Steam	7	140,101	Ţ	149,345	7	163,680	Ÿ	180,400
Seam	\$	164,371	\$		\$	188,902	\$	212,300
Contractual Services	•	10-1/37 1	•	170,557	•	100,702	7	212,300
Professional Services	\$	826,843	\$	1,076,701	\$	1,754,059	\$	1,852,500
Mileage (Private Auto)		252		866		1,124		10,000
Advertising And Public Notice		1,292		1,501		1,445		3,000
Parking In City Facilities		1,320		1,320		1,320		3,000
Insurance And Official Bonds		_		_		_		1,000
Other Contractual		42,430		2,700		21,833		50,000
State Auditor Examination		46,000		50,337		52,316		60,000
Bank Service Fees		188,244		159,698		145,109		240,000
Credit Card Processing Fees		135,748		141,089		175,663		190,000
	\$	1,242,130	\$	1,434,212	\$	2,152,870	\$	2,409,500

# 404

# CCA INCOME TAX ADMINISTRATION

### **Expenditures (Continued)**

		2021 Actual		2022 Actual		2023 Unaudited		2024 Budget
Materials & Supplies			-					
Office Supplies	\$	185	\$	2,207	\$	4,253	\$	7,000
Postage		122,578		198,348		132,121		275,000
Computer Supplies		_		_		338		5,000
Computer Hardware		4,034		14,003		62,786		110,000
Computer Software		24,723		6,952		2,804		30,000
Office Furniture & Equipment		8,558		1,550		34,306		10,000
Other Supplies		324		6,640		_		2,000
Batteries		_		_		_		500
Just In Time Office Supplies		10,622		10,845		8,967		20,000
	\$	171,025	\$	240,545	\$	245,574	\$	459,500
Maintenance								
Maintenance Office Equipment	\$	5,977	\$	6,700	\$	6,251	\$	23,300
Maintenance Contracts		2,500		2,500		3,100		6,000
Computer Hardware Maintenance		15,093		1,713		22,900		141,500
Computer Software Maintenance		132,676		138,553		177,154		226,300
Car Washes		6		111		_		300
	\$	156,252	\$	149,576	\$	209,405	\$	397,400
Claims, Refunds, Maintenance								
Court Costs	\$	5,288	\$	3,754	\$	6,213	\$	20,000
Indirect Cost		554,888		578,176		1,000,000		545,886
	\$	560,176	\$	581,930	\$	1,006,213	\$	565,886
Interdepart Service Charges	<b>.</b>	52.240	¢	46 210	÷	46.662	÷	76.622
Charges From Telephone Exch	\$	53,240	\$	46,219	\$	46,663	\$	76,623
Charges From Print & Repro		226,506		307,093		328,131		390,877
Charges From M.V.M.		6,300		4,758		8,025		7,339
Charges From Division Of Maint		425,000		425,000	_	433,500		425,000
Comittee Countless	\$	711,046	\$	783,071	\$	816,319	\$	899,839
Capital Outlay Office Equipment	\$	_	\$	_	\$	_	\$	10,000
4. 6	\$		\$		\$		\$	10,000
	\$	10,011,837	\$	9,960,419	\$	11,082,831	\$	14,156,471
n			_		_			
Revenues								
		2021 Actual		2022 Actual		2023 Unaudited		2024 Budget
Miscellaneous	\$	3,324,661	\$	2,850,291	\$	2,943,484	\$	3,455,864
Income Tax		7,070,000		6,650,000		6,860,000		10,367,000
Interest Earnings/Investment Income								
interest Larnings/investment income		7,894		335,831		1,217,787		_



# CCA INCOME TAX ADMINISTRATION

#### **COMPARISON OF STAFFING LEVEL**

Budget 2023	lo. of Employees December 2023	Budget 2024	_
113	70	70	FULLTIME
0	0	32	VACANT FULL TIME
113	70	102	TOTAL FULL TIME
			=
14	5	1	PART TIME
0	0	13	VACANT PART TIME
14	5	14	TOTAL PART TIME
	· <del></del>		=
127	75	116	TOTAL DIVISION



Legislative Branch		\$	9,066,769
Judicial Branch		\$	48,273,787
Executive Branch			
General Government			36,501,612
Department of Aging			2,046,674
Department of Human Resources			6,143,681
Department of Law			20,006,532
Department of Finance			34,969,999
Department of Public Health			14,271,035
Department of Public Safety			400,719,587
Department of Public Works			95,000,392
Department of Community Development			2,256,802
Department of Building and Housing			15,833,253
Department of Economic Development			2,890,918
Nondepartmental			90,708,136
Total Executive Branch			721,348,621
TOTAL GENERAL FUND			778,689,177
Special Revenue Funds			138,650,132
Internal Service Funds			176,101,801
Enterprise Funds			861,505,717
Agency Funds			14,156,471
Debt Service Funds			90,589,192
TOTAL APPROPRIATIONS FOR 2022		\$ <b>2</b>	,059,692,490
GENERAL FUND			
LEGISLATIVE BRANCH			
Council and Clerk of Council		\$	9,066,769
I Personnel and Related Expenses	\$ 7,101,859		
II Other Expenses	1,964,910		
TOTAL LEGISLATIVE BRANCH		\$	9,066,769
JUDICIAL BRANCH			
Municipal Court - Judicial Division		\$	27,201,695
I Personnel and Related Expenses	\$ 21,665,032		
II Other Expenses	5,536,663		

Municipal Court - Clerk's Division I Personnel and Related Expenses II Other Expenses	\$ 12,386,003 1,870,089	\$ 14,256,092
Municipal Court - Housing Division I Personnel and Related Expenses II Other Expenses	\$ 6,327,528 488,472	\$ 6,816,000
TOTAL JUDICIAL BRANCH		\$ 48,273,787
EXECUTIVE BRANCH GENERAL GOVERNMENT		
Office of the Mayor I Personnel and Related Expenses II Other Expenses	\$ 3,423,992 291,861	\$ 3,715,853
Office of Capital Projects I Personnel and Related Expenses II Other Expenses	\$ 7,094,936 783,094	\$ 7,878,030
Office of Urban Analytics & Innovation I Personnel and Related Expenses II Other Expenses	\$ 1,564,772 167,688	\$ 1,732,460
Landmarks Commission  I Personnel and Related Expenses  II Other Expenses	\$ 366,391 23,754	\$ 390,145
Board of Building Standards and Appeals I Personnel and Related Expenses II Other Expenses	\$ 271,731 40,719	\$ 312,450
Board of Zoning Appeals I Personnel and Related Expenses II Other Expenses	\$ 252,095 29,296	\$ 281,391
Civil Service Commission I Personnel and Related Expenses II Other Expenses	\$ 1,309,648 721,838	\$ 2,031,486



TOTAL GENERAL GOVERNMENT			\$	36,501,612
п отнет ехреняев		1,320,700		
I Personnel and Related Expenses II Other Expenses	\$	887,398 1,326,760		
Community Police Commission	ė	907 200	\$	2,214,158
Community Daling Commission			<u>,</u>	2244450
II Other Expenses		71,334		
I Personnel and Related Expenses	\$	168,411		
Police Review Board			\$	239,745
•				
II Other Expenses	•	353,510		
I Personnel and Related Expenses	\$	1,715,952	7	2,000,102
Office of Professional Standards			\$	2,069,462
II Other Expenses		16,114		
I Personnel and Related Expenses	\$	771,335		
Office of Budget & Management			\$	787,449
II Other Expenses		2,918,485		
I Personnel and Related Expenses	\$	2,112,728		
Office of Prevention, Intervention & Opportunity			\$	5,031,213
II Other Expenses		339,151		
I Personnel and Related Expenses	\$	1,101,152		
Office of Equal Opportunity		4 404	\$	1,440,303
II Other Expenses		377,324		
I Personnel and Related Expenses	\$	1,063,439		
Office of Sustainability			\$	1,440,763
I Personnel and Related Expenses	\$	31,792		
Boxing and Wrestling Commission			\$	31,792
II Other Expenses		1,167,544		
I Personnel and Related Expenses	\$	2,578,363		
City Planning Commission			\$	3,745,907
II Other Expenses		862,541		
I Personnel and Related Expenses	\$	2,296,464		
Community Relations Board			\$	3,159,005

#### **DEPARTMENT OF AGING**

Department of Aging I Personnel and Related Expenses II Other Expenses	\$ 1,356,319 690,355	\$ 2,046,674
TOTAL DEPARTMENT OF AGING		\$ 2,046,674
DEPARTMENT OF HUMAN RESOURCES		
Department of Human Resources I Personnel and Related Expenses II Other Expenses	\$ 3,033,007 3,110,674	\$ 6,143,681
TOTAL DEPARTMENT OF HUMAN RESOURCES		\$ 6,143,681
DEPARTMENT OF LAW		
Department of Law I Personnel and Related Expenses II Other Expenses	\$ 10,831,896 9,174,636	\$ 20,006,532
TOTAL DEPARTMENT OF LAW		\$ 20,006,532
TOTAL DEPARTMENT OF LAW  DEPARTMENT OF FINANCE		\$ 20,006,532
	\$ 1,229,067 219,141	\$ <b>20,006,532</b> 1,448,208
DEPARTMENT OF FINANCE Finance Administration I Personnel and Related Expenses	\$	
DEPARTMENT OF FINANCE Finance Administration I Personnel and Related Expenses II Other Expenses Division of Accounts I Personnel and Related Expenses	219,141 1,761,639	\$ 1,448,208



Division of Purchases and Supplies I Personnel and Related Expenses II Other Expenses	\$ 872,408 35,394	\$	907,802
Bureau of Internal Audit		\$	1,215,073
I Personnel and Related Expenses	\$ 613,452		
II Other Expenses	601,621		
Division of Financial Reporting and Control		\$	1,947,899
I Personnel and Related Expenses	\$ 1,790,197		
II Other Expenses	157,702		
Information Systems Services		\$	19,579,561
I Personnel and Related Expenses	\$ 5,755,886		
II Other Expenses	13,823,675		
Division of Risk Management		\$	1,233,313
I Personnel and Related Expenses	\$ 701,813		
II Other Expenses	531,500		
TOTAL DEPARTMENT OF FINANCE		\$	34,969,999
TOTAL DEPARTMENT OF FINANCE DEPARTMENT OF PUBLIC HEALTH		\$	34,969,999
		\$	<b>34,969,999</b> 2,521,023
DEPARTMENT OF PUBLIC HEALTH	\$ 2,016,329		
DEPARTMENT OF PUBLIC HEALTH  Public Health Administration	\$ 2,016,329 504,694		
Public Health Administration I Personnel and Related Expenses	\$		
Public Health Administration I Personnel and Related Expenses II Other Expenses	\$	\$	2,521,023
DEPARTMENT OF PUBLIC HEALTH  Public Health Administration I Personnel and Related Expenses Il Other Expenses Division of Health	504,694	\$	2,521,023
DEPARTMENT OF PUBLIC HEALTH  Public Health Administration I Personnel and Related Expenses II Other Expenses  Division of Health I Personnel and Related Expenses	504,694 2,649,181	\$	2,521,023
DEPARTMENT OF PUBLIC HEALTH  Public Health Administration I Personnel and Related Expenses II Other Expenses  Division of Health I Personnel and Related Expenses II Other Expenses	504,694 2,649,181	\$	2,521,023 5,882,200
DEPARTMENT OF PUBLIC HEALTH  Public Health Administration I Personnel and Related Expenses II Other Expenses  Division of Health I Personnel and Related Expenses II Other Expenses  Division of Environment	\$ 504,694 2,649,181 3,233,019	\$	2,521,023 5,882,200
Public Health Administration I Personnel and Related Expenses II Other Expenses Division of Health I Personnel and Related Expenses II Other Expenses Division of Health I Personnel and Related Expenses I Other Expenses	\$ 504,694 2,649,181 3,233,019 2,061,926	\$	2,521,023 5,882,200
DEPARTMENT OF PUBLIC HEALTH  Public Health Administration I Personnel and Related Expenses II Other Expenses  Division of Health I Personnel and Related Expenses II Other Expenses  Division of Environment I Personnel and Related Expenses II Other Expenses	\$ 504,694 2,649,181 3,233,019 2,061,926	\$ \$	2,521,023 5,882,200 2,585,263

Division of Health, Equity and Social Justice I Personnel and Related Expenses II Other Expenses	\$ 1,058,124 968,417	\$ 2,026,541
TOTAL DEPARTMENT OF PUBLIC HEALTH		\$ 14,271,035
DEPARTMENT OF PUBLIC SAFETY		
Public Safety Administration		\$ 6,076,955
I Personnel and Related Expenses	\$ 4,525,098	
II Other Expenses	1,551,857	
Division of Police		\$ 230,920,747
I Personnel and Related Expenses	\$ 214,494,921	
II Other Expenses	16,425,826	
Division of Fire		\$ 114,619,597
I Personnel and Related Expenses	\$ 109,588,362	
II Other Expenses	5,031,235	
Division of Emergency Medical Services		\$ 36,461,249
I Personnel and Related Expenses	\$ 31,667,300	
II Other Expenses	4,793,949	
Division of Animal Control Services		\$ 3,754,933
I Personnel and Related Expenses	\$ 2,896,580	
II Other Expenses	858,353	
Division of Correction		\$ 4,060,145
I Personnel and Related Expenses	\$ 308,061	
II Other Expenses	3,752,084	
Police Inspector General		\$ 162,442
I Personnel and Related Expenses	\$ 149,992	
II Other Expenses	12,450	
Department of Justice		\$ 4,663,519
I Personnel and Related Expenses	\$ 1,386,379	
II Other Expenses	3,277,140	
TOTAL DEPARTMENT OF PUBLIC SAFETY		\$ 400,719,587



#### **DEPARTMENT OF PUBLIC WORKS**

Division of Public Works Administration			\$	3,141,348
I Personnel and Related Expenses	\$	2,799,552		
II Other Expenses		341,796		
Division of Recreation			\$	18,049,418
I Personnel and Related Expenses	\$	10,791,472		
II Other Expenses		7,257,946		
Division of Parking Facilities-On Street			\$	1,132,287
I Personnel and Related Expenses	\$	1,045,077		
II Other Expenses		87,210		
Division of Property Management			\$	10,221,344
I Personnel and Related Expenses	\$	7,125,083		
II Other Expenses		3,096,261		
Division of Park Maintenance and Properties			\$	19,907,625
I Personnel and Related Expenses	\$	11,462,623	•	. 2/207/023
II Other Expenses	·	8,445,002		
ii other Expenses		0,113,002		
Division of Waste Collection & Disposal			\$	38,107,897
I Personnel and Related Expenses	\$	18,962,566		
II Other Expenses		19,145,331		
Division of Traffic Engineering			\$	4,440,473
I Personnel and Related Expenses	\$	3,259,548		
II Other Expenses		1,180,925		
TOTAL DEPARTMENT OF PUBLIC WORKS			\$	95,000,392
TOTAL DEPARTMENT OF PODEIC WORKS			<u> </u>	93,000,392
DEPART OF COMM. DEVELOPMENT DIRECTOR'S OFFICE				
Community Development Director's Office			\$	2,256,802
I Personnel and Related Expenses	\$	688,857		
II Other Expenses		1,567,945		
TOTAL DEPARTMENT OF COMM. DEVELOPMENT			\$	2,256,802
			_	

#### **DEPARTMENT OF BUILDING AND HOUSING**

TOTAL GENERAL FUND			\$ 778,689,177
TOTAL EXECUTIVE BRANCH			\$ 721,348,621
TOTAL NONDEPARTMENTAL			\$ 90,708,136
II Other Expenses	\$	56,670,882	
Transfers to Other Funds			\$ 56,670,882
II Other Expenses		22,680,860	
Other Administrative  I Personnel and Related Expenses	\$	9,456,394	\$ 32,137,254
County Auditor Deductions  II Other Expenses	\$	1,900,000	\$ 1,900,000
NONDEPARTMENTAL			
TOTAL DEPARTMENT OF ECONOMIC DEVELOPMENT			\$ 2,890,918
I Personnel and Related Expenses II Other Expenses	\$	2,821,209 69,709	
Economic Development			\$ 2,890,918
DEPARTMENT OF ECONOMIC DEVELOPMENT			
TOTAL DEPARTMENT OF BUILDING AND HOUSING			\$ 15,833,253
I Personnel and Related Expenses II Other Expenses	ş	2,011,826 30,000	
Division of Construction Permit	\$	2 011 926	\$ 2,041,826
I Personnel and Related Expenses II Other Expenses	\$	8,663,791 410,350	
Division of Code Enforcement		0.662.704	\$ 9,074,141
I Personnel and Related Expenses II Other Expenses	\$	3,107,351 1,609,935	
Building and Housing Director's Office			\$ 4,717,286



#### **SPECIAL REVENUE FUND**

Restricted Income Tax Fund			\$	61,700,000
II Other Expenses	\$	61,700,000		
0 110 5 1				17,000,000
Payroll Reserve Fund			\$	17,000,000
II Other Expenses	\$	17,000,000		
Street Construction, Maintenance & Repair Fund			\$	42,926,600
I Personnel and Related Expenses	\$	24,323,494		
II Other Expenses		18,603,106		
Schools Recreation & Cultural Activities Fund			\$	1,125,000
II Other Expenses	\$	1,125,000		
Division of Public Auditorium & Stadium-Stadium			\$	15,898,532
II Other Expenses	\$	15,898,532		
TOTAL SPECIAL REVENUE FUNDS			\$	138,650,132
DEBT SERVICE FUND				
Sinking Fund Commission			\$	90,589,192
III Debt Service	\$	90,589,192		
TOTAL DEBT SERVICE FUNDS			_	
			\$	90,589,192
INTERNAL SERVICE FUND			\$	90,589,192
Sinking Fund Commission	\$	293 203	\$	<b>90,589,192</b> 1,046,573
Sinking Fund Commission I Personnel and Related Expenses	\$ \$	293,203 753,370		
Sinking Fund Commission	\$ \$	293,203 753,370		
Sinking Fund Commission I Personnel and Related Expenses				
Sinking Fund Commission I Personnel and Related Expenses II Other Expenses			\$	1,046,573
Sinking Fund Commission I Personnel and Related Expenses II Other Expenses Information Systems Services-Telephone Exchange	\$	753,370	\$	1,046,573
Sinking Fund Commission I Personnel and Related Expenses II Other Expenses Information Systems Services-Telephone Exchange I Personnel and Related Expenses II Other Expenses	\$	753,370 2,223,916	\$	1,046,573 15,797,033
Sinking Fund Commission I Personnel and Related Expenses II Other Expenses Information Systems Services-Telephone Exchange I Personnel and Related Expenses II Other Expenses Radio	\$	753,370 2,223,916 13,573,117	\$	1,046,573
Sinking Fund Commission I Personnel and Related Expenses II Other Expenses Information Systems Services-Telephone Exchange I Personnel and Related Expenses II Other Expenses	\$	753,370 2,223,916	\$	1,046,573 15,797,033

Division of Motor Vehicle Maintenance I Personnel and Related Expenses	\$	7,326,077	\$ 25,400,601
II Other Expenses		18,074,524	
Division of Printing and Reproduction			\$ 2,899,143
I Personnel and Related Expenses	\$	1,165,504	
II Other Expenses		1,733,639	
City Storeroom and Central Warehouse			\$ 618,569
I Personnel and Related Expenses	\$	78,069	
II Other Expenses		540,500	
Health Self Insurance			\$ 103,000,000
II Other Expenses	\$	103,000,000	
Prescription Self Insurance			\$ 22,500,000
II Other Expenses	\$	22,500,000	
TOTAL INTERNAL SERVICE FUNDS			\$ 176,101,801
ENTERPRISE FUNDS			
ENTERPRISE FUNDS  DEPARTMENT OF PUBLIC UTILITIES			
			\$ 8,907,797
DEPARTMENT OF PUBLIC UTILITIES	\$	7,786,941	\$ 8,907,797
DEPARTMENT OF PUBLIC UTILITIES  Utilities Administration	\$	7,786,941 1,120,856	\$ 8,907,797
DEPARTMENT OF PUBLIC UTILITIES  Utilities Administration I Personnel and Related Expenses	\$		\$ 8,907,797 8,668,806
DEPARTMENT OF PUBLIC UTILITIES  Utilities Administration I Personnel and Related Expenses II Other Expenses	\$		
DEPARTMENT OF PUBLIC UTILITIES  Utilities Administration I Personnel and Related Expenses Il Other Expenses Division of Fiscal Control	·	1,120,856	
DEPARTMENT OF PUBLIC UTILITIES  Utilities Administration I Personnel and Related Expenses II Other Expenses  Division of Fiscal Control I Personnel and Related Expenses	·	1,120,856 8,024,384	
DEPARTMENT OF PUBLIC UTILITIES  Utilities Administration I Personnel and Related Expenses II Other Expenses  Division of Fiscal Control I Personnel and Related Expenses II Other Expenses	·	1,120,856 8,024,384	\$ 8,668,806
DEPARTMENT OF PUBLIC UTILITIES  Utilities Administration I Personnel and Related Expenses II Other Expenses  Division of Fiscal Control I Personnel and Related Expenses II Other Expenses  Division of Water	\$	1,120,856 8,024,384 644,422	\$ 8,668,806
DEPARTMENT OF PUBLIC UTILITIES  Utilities Administration I Personnel and Related Expenses II Other Expenses  Division of Fiscal Control I Personnel and Related Expenses II Other Expenses  Division of Water I Personnel and Related Expenses	\$	1,120,856 8,024,384 644,422 95,636,100	\$ 8,668,806
DEPARTMENT OF PUBLIC UTILITIES  Utilities Administration I Personnel and Related Expenses II Other Expenses  Division of Fiscal Control I Personnel and Related Expenses II Other Expenses  Division of Water I Personnel and Related Expenses II Other Expenses	\$	1,120,856 8,024,384 644,422 95,636,100	\$ 8,668,806 382,916,888



Division of Cleveland Public Power I Personnel and Related Expenses II Other Expenses	\$ 28,584,665 185,323,891	\$	213,908,556
TOTAL DEPARTMENT OF PUBLIC UTILITIES		\$	656,507,637
DEPARTMENT OF PORT CONTROL			
Divisions of Cleveland Hopkins & Burke Lakefront			
Airports - Operations		\$	185,415,029
I Personnel and Related Expenses	\$ 41,706,912		
II Other Expenses	143,708,117		
TOTAL DEPARTMENT OF PORT CONTROL		\$	185,415,029
DEPARTMENT OF PUBLIC WORKS			
Division of Cemeteries		\$	2,145,871
I Personnel and Related Expenses	\$ 1,577,319		
II Other Expenses	568,552		
Golf Course Fund		\$	2,568,190
I Personnel and Related Expenses	\$ _		
II Other Expenses	2,568,190		
Division of Parking Facilities-Off Street Parking		\$	9,507,816
I Personnel and Related Expenses	\$ 1,710,448		
II Other Expenses	7,797,368		
Division of Public Auditorium		\$	3,361,457
I Personnel and Related Expenses	\$ 1,672,517		
II Other Expenses	1,688,940		
Division of West Side Market		\$	1,999,717
I Personnel and Related Expenses	\$ 704,776		
II Other Expenses	1,294,941		
TOTAL DEPARTMENT OF PUBLIC WORKS		\$	19,583,051
TOTAL ENTERPRISE FUNDS		\$	861,505,717
		_	

#### **AGENCY FUND**

Central Collection Agency \$ 14,156,471

I Personnel and Related Expenses \$ 9,185,046
II Other Expenses 4,971,425

TOTAL AGENCY FUND \$ 14,156,471

### Glossary



- **Accrual Accounting** Method of accounting in which liabilities are reported in the year in which they occur regardless of when payment is made and revenue must be reported in the year in which the services are provided.
- **Agency Funds** Are used to account for assets held by the City as an agent for individuals, private organizations and other governments. The Agency Funds are custodial in nature (assets equal liabilities) and do not have a measurement focus. However, the accrual basis of accounting is used to recognize receivables and payables. The City's more significant Agency Funds are used to account for Municipal Court and income tax collections for other municipalities.
- **Appropriation** Money authorized by formal legal action (City Council Ordinance) to be used for a specific purpose.
- **Assessed Value -** The dollar value assigned to a property for purposes of measuring applicable taxes. In Cleveland the property tax equates to 35% of the appraised value.
- **Attrition -** The loss of personnel in employment through resignation, retirement, etc.
- **Bed Tax** A levy imposed by the City Government on hotel stays within its jurisdiction.
- **Bond** A long-term IOU or promise to pay. It is a promise to repay a specific amount of money (the face amount of the bond) on a particular date (the maturity date). Bond proceeds are primarily used to finance capital projects.
- **Bond Ratings** A grade given to bonds that indicates the bond issuer's financial strength or it's the ability to pay a bond's principal and interest in a timely fashion. City ratings are from Moody's Investors Service, Standard & Poor's, and Fitch.
- **Budget** A plan of financial activity for a specified fiscal year indicating all planned revenues and appropriations for the year.
- **Budget Basis** Method of accounting in which revenues are recorded when received in cash, and expenditures are recorded when paid in cash or encumbered.
- **CCA** Central Collection Agency
- **CMSD** Cleveland Metropolitan School District
- **COC** City of Cleveland
- **CPI -** Consumer Price Index
- **CRB** Community Relations Board
- **CSB** Cleveland Small Businesses
- **CWD** Cleveland Water Department
- **Capital Improvement Program (CIP) -** The City developed a comprehensive 5 year plan which classifies and prioritizes capital projects by function. See page 24 for details.

**Capital Outlay** - Expenditures which cost more than \$5,000 or have a useful life of at least 5 years. See page 24 for details.

**Capital Projects** - The construction, rehabilitation or acquisition of fixed assets or permanent improvements.

**Carry-Forward Balance** - An amount of cash in excess of all financial obligations at the end of a fiscal year and recognized as such at the beginning of the following year.

**Cash Basis** - Method of accounting in which transactions are recognized only when cash is received or disbursed.

**Categorical Grant** - Funds given through an agency of the Federal or State government with administrative regulation attached and received after an application and contract. This grant type is aimed at accomplishing a special purpose in a content area or to address a specific target group.

**Certificates of Participation (COPS)** - A certificate of participation (which looks very much like a bond) represents an undivided interest in the payments made by a public agency pursuant to a lease financing (or an installment purchase agreement).

**Community Development Block Grant (CDBG)** - United States Department of Housing and Urban Development (HUD) grant that is used to provide decent housing and a suitable living environment, and to expand economic opportunities. This program is targeted principally for persons earning less than the median family income and / or activities that will prevent or eliminate slums and blight.

**Comprehensive Annual Financial Report (CAFR)** - The report is the annual publication of the City's financial condition at conclusion of the fiscal year. The report is prepared to conform to Generally Accepted Accounting Principles (GAAP) for governmental units and presentation of the financial data in conformity with the Adopted Budget.

Contractual Services - Services provided under a contract subject to obtaining competitive quotations or bids.

**DPC** - The Department of Port Control

**Debt Service** - The cost of paying principal and interest on borrowed money according to a predetermined payment schedule.

**Decertification** - The withdrawal of financial obligation.

**Defeasance of Debt -** A rendering void; the voiding of a contract. Methods / tools by which an outstanding bond issue can be made void, both legally and financially usually accomplished by a refunding transaction.

**Department -** The highest level of formal organization in the City, headed by a director who has overall responsibility for the performance of a service or work type in all related divisions.

**Division** - The second level of organization within the City; it is part of a Department and headed by a Commissioner, who administers a set of programs to accomplish specific City services.

**EMS** - Emergency Medical Service

**Economic Indicator -** A piece of economic data, usually of macroeconomic scale, that is used by investors to interpret current or future investment possibilities and judge the overall health of an economy. Economic

### Glossary



indicators can potentially be anything the investor chooses, but specific pieces of data released by government and non-profit organizations have become widely followed.

**Encumbrance** - Commitment of funds related to an as yet imperforate contract for goods or services.

**Enterprise Funds** - are used to account for operations that are financed and operated in a manner similar to private business enterprises, where the intent of the governing body is that the costs of providing goods and services to the general public on a continuing basis be financed or recovered primarily through user charges.

**Expenditure Recovery -** The reimbursement of money from one funding source to another in which the reimbursing entity has an interest in the purchase of the goods or services.

**Expenditures** - Dispensing of available resources for the purpose of accomplishing a specific goal or objective.

**FBE -** Female Business Enterprises

**Fee** - A charge to the party who only benefits directly from the City's service, such as individual building permit fees.

**Fiscal Year** - A twelve month period (January 1 through December 31) at the beginning of which the city implements a new budget based on expected revenues and expenditures, and at the end of which the city determines its financial position and the results of its operations.

**Fund** - An accounting entity with a self-balancing set of accounts designated for a particular purpose.

**Fund Balance** - The balance in a fund remaining from all revenues, expenditures and carryover funds that is subject to future appropriation.

**GIS** - Geographic Information System

**General Bond Ordinance** - A general obligation bond is a common type of municipal bond that is secured by a state or local government's pledge to use legally available resources, including tax revenues, to repay bond holders. The issuance and sale of all bonds or notes of the City is governed by "PART ONE: ADMINISTRATIVE CODE, TITLE XIII: FISCAL MANAGEMENT, CHAPTER 177 - BONDS AND NOTES" of the City Ordinances.

**General Fund** - The General Fund is the general operating fund of the City. It is used to account for all financial resources, except those required to be accounted for in another fund.

**General Obligation (G.O.) Bond** - are backed by the full faith and credit of the City. Such bonds are payable from ad valorem property taxes levied within the limitations provided by law, irrespective of whether such bonds are secured by other receipts of the City in addition to such ad valorem property taxes.

**Generally Accepted Accounting Principals (GAAP)** - A widely accepted set of rules, conventions, standards, and procedures for reporting financial information, as established by the Financial Accounting Standards Board.

**Government Finance Officers Association (GFOA)** - a professional association of approximately 17,500 state, provincial, and local government finance officers in the United States and Canada who's purpose is to enhance and promote the professional management of governments for the public benefit by identifying and developing financial policies and best practices and promoting their use through education, training, facilitation of member networking, and leadership.

**Grant** - A contribution by a government or other organization to support a particular function.

**Grant Match** - City funds, private funds, or in-kind services required to be contributed or raised by the receiving entity for the purpose of matching funds obtained from Federal and State grant programs.

**Inter-fund Subsidies** - A grant of money from one fund to another to assist in operations which have been deemed advantageous to the public.

**Internal Service Funds** - Are used to account for the financing of goods or services provided by one department or division to other departments or divisions or to other governments on a cost-reimbursement basis. The City's most significant Internal Service Funds are used to account for Motor Vehicle Maintenance, Municipal Income Tax Administration and the Worker's Compensation Reserve.

**LEED** - Leadership in Energy and Environmental Design

**LPE** - Local Producer Enterprises

**MBE** - Minority Business Enterprises

**Maturity** - Refers to the final payment date of a loan or other financial instrument.

**Modified Accrual Accounting** - A basis of Accounting according to which (1) revenues are recognized in the accounting period in which they become available and measurable and (2) expenditures are recognized in the accounting period in which the fund liability is incurred, if measurable, except for un-matured interest on general long-term debt and certain similar accrued obligations, which should be recognized when due.

**OBC** - Ohio Building Code

**OBM -** Office of Budget & Management

**ODOT** - Ohio Department of Transportation

**OEO** - Office of Equal Opportunity

**Object Code** - Identifies the reason for which the appropriation (money) will be spent, i.e. electricity, asphalt, etc.

**Operating Budget** - Plan of current program expenditures and the proposed means of financing them.

**Program** - Service performed by division representing the purpose of funds spent.

**Property Tax (Ad Valorem)** - Ad Valorem is Latin for "according to value". Municipal property owners have their property assessed on a periodic basis by a public tax assessor and assessed value is then used to compute an annual tax, which is levied on the owner.

**Proprietary Funds** - A set of segregated revenue and expenditure accounts, set up for the purpose of showing net income, financial position, and changes in financial position. Enterprise Fund and the Internal Service Fund are Proprietary Funds.

**Receipts** - Cash recognized upon collection.

**Reserve Fund** - The City of Cleveland's current policy is to maintain a General Fund operating reserve of 5 percent of the total General Fund Operating budget.

### Glossary



**Restricted Income Tax Fund (RIT)** - Revenue legislation for the support of Debt and ongoing General Fund Capital expenses from allocating 1/9 of the General Fund Income Tax for this purpose.

**Revenues -** Anticipated income.

**Revenue Bonds -** A revenue bond is a special type of municipal bond distinguished by its guarantee of repayment solely from revenues generated rather than from a tax.

**Self Generated Revenue** - Income generated by means of fees or charges for services rendered by a division.

Sinking Fund Ordinance - A fund set up and accumulated by regular deposits for paying off the principal on a debt or for other specified purposes. The City's Sinking Fund Commission was established by "PART ONE: ADMINISTRATIVE CODE, TITLE XIII: FISCAL MANAGEMENT, CHAPTER 179 - SINKING FUND" of the City Ordinances. The Commission, consisting of the Mayor, the Director of Finance, and the President of the Council, was established pursuant to Section 110 of the Charter of the City of Cleveland to manage and control the Sinking Fund in the manner provided by ordinance and by general law to the extent not provided by ordinance.

**Source** - Identifies a broad category of origin of receipts i.e., Local Taxes, Licenses and Permits, Sales and Charges for Service.

**Special Revenue Funds** - are used to account for revenues derived from specific taxes, grants or other restricted revenue sources. The uses and limitations of each Special Revenue Fund is specified by legal, regulatory or administrative provisions. These funds include most major federal and state grants.

**Subordinate Income Tax (SIT)** - Debt instruments which pledge the full faith and credit of the City as the primary source of repayment. They are generally used for capital projects associated with the provision of basic services

**Taxes** - Compulsory charges levied by a government to finance services performed for the common benefit of people. This term does not include specific charges made against particular persons or property for current or permanent benefit, such as special assessments.

**Transfers In** - Revenue generated and transferred from other sub funds (i.e., land sales, Rainy Day Fund, Economic Development Funds, etc.)

**Turnover** - The loss and gain of personnel in employment.

**Type** - Reflects the detailed source of revenue, i.e., Income Tax, Building Licenses, Permits, Rental of City Property, etc.

**Unencumbered Balance** - An amount of cash free of financial obligation and available for expense.

**User Fees -** Charges for services rendered or for goods provided.

**Worker Adjustment & Retraining Notification Act (WARN)** - The WARN act provides protection to workers, their families and communities by requiring employers to provide notification 60 calendar days in advance of plant closings and mass layoffs. WARN Notices are provided by employers to the Ohio Department of Job and Family Services, Bureau of WIOA, Rapid Response Section.

**Workforce Innovation and Opportunity Act (WIOA)** - The Workforce Innovation and Opportunity Act of 1998 provides a framework to ensure coordination of workforce development activities, under five separate titles: Job Training / Adult Education / Wagner-Peyser / Vocational Rehab / General Provisions. The act also maintains separate funding streams for Adults, Dislocated Workers, and Youths.

A	G
Airport General Operations	Golf Course
В	H
Board of Building Standards and Appeals65	Health Equity and Social Justice198
Board of Zoning Appeals	Health Self Insurance Fund397
Boxing and Wrestling Commission83	I
Building and Housing Director's Office 274	Information Systems Services168
Bureau of Internal Audit	
C	L
CCA Income Tax Administration 401	Landmarks Commission61
Cemeteries	M
City Planning Commission79	Motor Vehicle Maintenance384
Civil Service Commission	0
Cleveland Municipal Court - Clerk's Division 104	Office of Budget and Management177
Cleveland Municipal Court - Judicial Division97	Office of Capital Projects
Cleveland Public Power	Office of Equal Opportunity89
Cleveland Stadium	Office of Prevention, Intervention and Opportunity93
Community Development Director's Office 270	Office of Professional Standards118
Community Police Commission	Office of Radio Communications380
Community Relations Board	Office of Sustainability85
Council and Clerk of Council	Office of the Mayor
	Other Administrative292
D	P
Department of Aging	Parking Lots General Operations349
Department of Economic Development	Police Review Board122
Department of Human Resources	Prescription Self Insurance Fund398
Department of Justice	Printing & Reproduction390
Department of Law	Public Auditorium
Division of Air Quality	Public Safety Administration
Division of Animal Care and Control	Public Safety Inspector General232
Division of Assessments and Licenses	R
Division of Code Enforcement	Restricted Income Tax
Division of Construction Permitting 282	S
Division of Correction	Schools Recreation & Cultural304
Division of Emergency Medical Service	Sinking Fund General Operations374
Division of Environment	Storeroom & Warehouse395
Division of Financial Reporting and Control 165	Street Construction, Maintenance & Repair298
Division of Fire	T
Division of Health	Telephone Exchange
Division of Parking Facilities	Transfers to Other Funds291
Division of Property Management	U
Division of Public Health Administration	
Division of Public Works Administration	Urban Analytics & Innovation
Division of Purchases and Supplies	Utilities Fiscal Control
Division of Recreation	
Division of Risk Management	W
Division of Traffic Engineering	Water Pollution Control
Division of Treasury	Westside Market General Operations357
Division of Waste Collection and Disposal 260	
Division Of Water	
$\mathbf{F}$	
Finance Administration	

### **Acknowledgments**



#### OFFICE OF THE MAYOR

Justin M. Bibb Mayor

#### COUNCIL AND CLERK OF COUNCIL

Blaine A. Griffin Council President

All members of Cleveland City Council

#### DEPARTMENT OF FINANCE

Ahmed Abonamah Chief Financial Officer and Director of Finance

# OFFICE OF BUDGET AND MANAGEMENT

Nicole Gallagher Budget Administrator

Tina Magistro Deputy Budget Administrator

Joanna Henderson Senior Budget and Management Analyst

Michele Reese Budget and Management Analyst
Daniel Hinkel Budget and Management Analyst

Carter Van Fossen Project Specialist

#### **SUPPORT**

Division of Printing Desktop Publishing and Printing Support

Project Coordinator - Anne Tillie Data collection, editing, organizational charts, metrics

Urban Analytics & Innovation Output metrics

#### **OFFICES**

601 Lakeside Ave., Room 104 Cleveland, Ohio 44114

216-664-2536

Fax: 216-664-2535

#### REFERENCE DOCUMENTS

Current statistical community and consumer data was pulled from a number of sources including the following:

2022 Comprehensive Annual Financial

Report

**Bureau of Labor Statistics** 

Department of Commerce

Ohio Labor Market Information; Leading Indicators



### City of Cleveland

#### Mission Statement

We are committed to improving the quality of life in the City of Cleveland by strengthening our neighborhoods, delivering superior services, embracing the diversity of our citizens, and making Cleveland a desirable, safe city in which to live, work, raise a family, shop, study, play, and grow old.