



## whatwedo



### We Impact Communities



300+ families



1,000+
children



20+
neighborhoods



#### **Cleveland Leads Nation in Poverty**

### 69% of Cleveland households have income less than 80% of AMI (114,700 out of 167,100 total)

- 53,005 households live in extreme poverty
- 61,140 households are low to very low income



### Homeownership Eligibility



### 1. Need for better housing?

 Are they living in run down or overcrowded conditions, or housing burdened?

### 2. Willingness to partner?

- Complete homeownership classes
- Complete volunteer hours



### Homeownership Eligibility



#### 3. Ability to pay?

- Family income must meet income guidelines (30 – 80% AMI)
- Purchase home with a 0% mortgage
- Make on-time payments

#### 4. Live where we work?

 Family willing to live in the neighborhoods Habitat is currently revitalizing




### Financial Empowerment

- Our homes are:
  - sold at a 0% interest mortgage
- Monthly payments are no more than 30% of their monthly income









#### We Educate







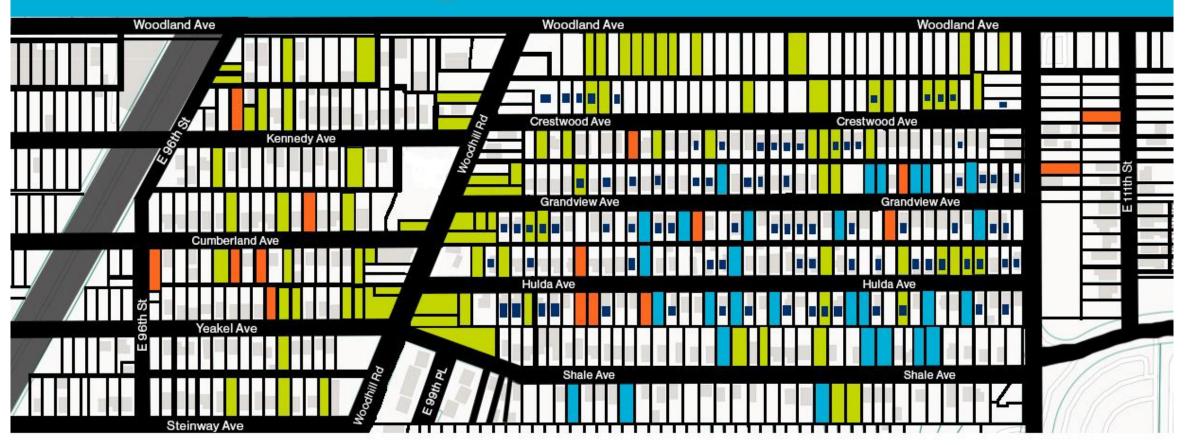
### Educational Workshops for Current/Future Homebuyers



### Who We Serve - Historically

- 86% of selected families have children.
- 70% are female-headed households.
- 97% of families self-identify as racial/ethnic minority (African American, Hispanic, mixed race).
- 95% of families remain in their homes successfully.

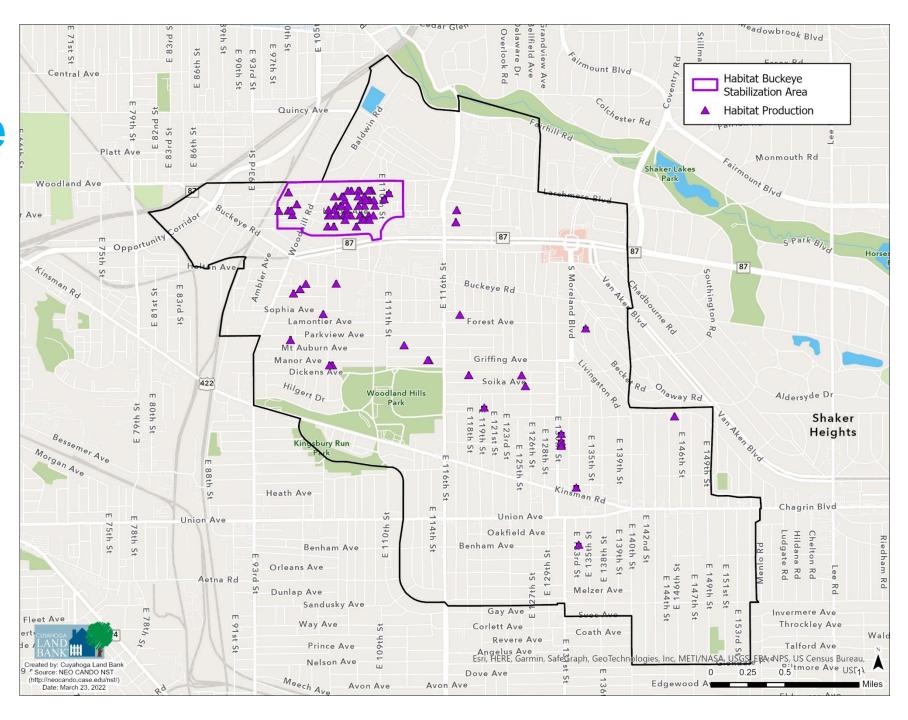
### Buckeye-Woodhill



### Habitat House Production:

# Buckeye and Mount Pleasant

2016-2023





#### Budget – 50 New Homes Sources: Wards 2, 4,8, 11, 15

Funding Status	Development Sources	Funding Amount	
Applied For	City of Cleveland ARPA Grant	\$4,500,000	
Committed	Ohio ARPA Grant	\$2,500,000	
Committed	CCLRC/Land Bank Charites Grant	\$1,000,000	
Applied For - Award announcement expected in June/July	Cleveland Foundation	\$250,000	
Applied For - Award announcement expected in June	Saint Luke's Foundation	\$1,000,000	
Committed/On Hand	Habitat Construction Fund	\$3,952,300	
	TOTAL SOURCES	\$13,202,300	



#### Budget – 50 New Homes Uses: Wards 2, 4, 8, 11, 15

50 Home Construction Budget					
Acquisition Costs	Budget				
Land Acquisition	\$10,000				
Title & Recording Fees	\$12,500				
Pre-Development Costs					
Architectural & Engineering / Surveys	\$122,500				
Green Building Standards Consultant	\$105,000				
Enterprise Green Communities Fee	\$62,500				
Appraisals (Pre/Post)	\$35,000				
Permitting Costs	\$125,000				
Soft Costs During Construction and Holding Period					
Site Security	\$19,800				
Utilities	\$90,000				
Real Estate Taxes	\$5,000				
Hard Construction Costs					
	444 500 000				
Subs, materials, and paid construction labor	\$11,500,000				
Project Contingency					
Construction Contingency	\$805,000				
Soft Cost Contingency	\$150,000				
Closing costs at sale to homeowner					
Closing Costs	\$160,000				
Total Budget:	\$13,202,300				



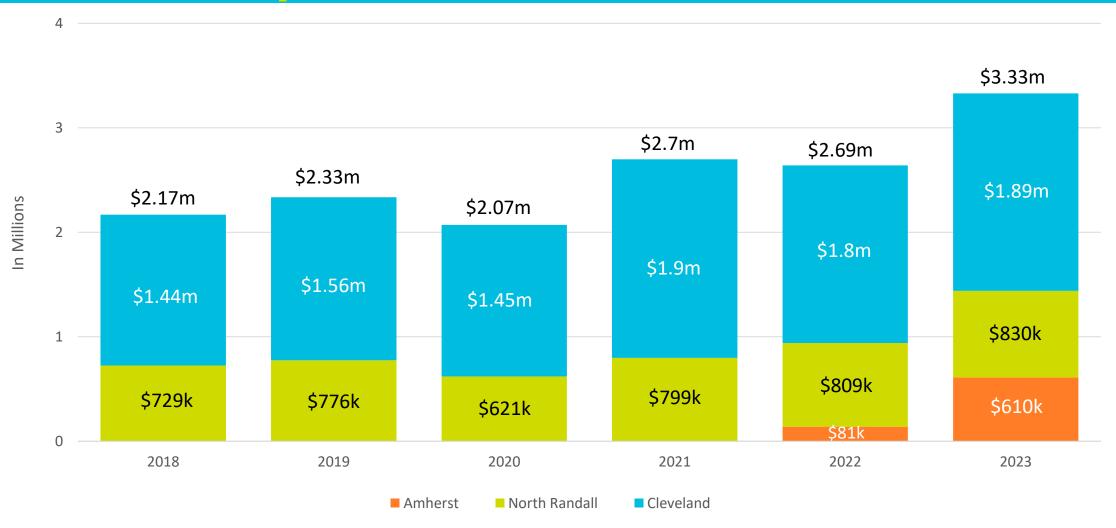
### Ward 11 – ReStore Acquisition and Building Update

donate & shop: support affordable homeownership





#### ReStore: by the numbers



Number of Full-Time Employees in 2018: 23

**Current Number of Full-Time Employees: 26** 



### **Budget: Habitat Building Acquisition Sources**

<u>Source</u>	<u>Amount</u>	<u>Notes</u>
City ARPA Grant	\$500,000	Applied for
County ARPA Grant	TBD	Discussions are ongoing and positive with County council and County administration. Decision expected June 2023.
Habitat Cash	TBD	Dependent on final amount of grant support
Private Financing	Balance to be financed	Financing is secured and currently under a 90 day due diligence period; have term sheets for financing. Total amount to be financed dependent upon final amount of grant support.
	Purchase Price: \$2,800,000	



### **Budget for 400-House Initiative** 2023-2027

Initiative Sources and Uses	Habitat Equity	HOME	Cleveland ARPA*	<u>FDN</u> Support**	Habitat Funds to be raised	Ohio ARPA **	TOTAL
100 New Homes	\$2.2M	\$5M	\$4.5M		_	\$1.6M	\$26.5M
50 Rehabs	\$3M					\$1M	\$4M
Spruce-Up Events (210 Residents)							\$.5M
100 Critical Home Repairs	\$1M					\$1M	\$2M
TOTAL INITIATIVE BUDGET	\$6.7M	\$5M	\$4.5M	\$6.6M	\$6.6M	\$3.6M	\$33M

\*Proposed

\*\*Projected or committed