

2023 MAYOR'S ESTIMATE



CITY OF CLEVELAND, OHIO

JUSTIN M. BIBB MAYOR



BLAINE A. GRIFFIN COUNCIL PRESIDENT

COMMITTEE ON FINANCE, DIVERSITY, EQUITY AND INCLUSION

BLAINE A. GRIFFIN CHAIR

KERRY MCCORMACK VICE CHAIR

KEVIN BISHOP KEVIN CONWELL ANTHONY T. HAIRSTON JASMIN SANTANA **BRIAN KAZY** MICHAEL D. POLENSEK

JENNY SPENCER

FEBRUARY 1, 2023



City of Cleveland

Mission Statement

We are committed to improving the quality of life in the City of Cleveland by strengthening our neighborhoods, delivering superior services, embracing the diversity of our citizens, and making Cleveland a desirable, safe city in which to live, work, raise a family, shop, study, play, and grow old.



GOVERNMENT FINANCE OFFICERS ASSOCIATION

Distinguished Budget Presentation Award

PRESENTED TO

City of Cleveland Ohio

For the Fiscal Year Beginning

January 01, 2022

Christopher P. Morrill

Executive Director

The Government Finance Officers Association of the United States and Canada (GFOA) presented the Distinguished Budget to the City of Cleveland for its annual budget for the Fiscal Year beginning January 1, 2022. In order to receive this award, a governmental entity must publish a budget document that meets program criteria as a Policy Document, as an Operations Guide, as a Financial Plan and as a Communications Device. The award is valid for a one year period only. The City of Cleveland has satisfied the necessary criteria to receive the award in the following years: 2005 to 2008, 2012 through 2022. Prior to the year 2000, the City also received 15 other awards, for a total of 30 years. We believe our document continues to conform to program requirements. As we continue to strive for continuous improvement, we will submit once more to GFOA to determine the eligibility for another award.

Table of Contents



Document Organization Summary	
Mayor's Letter of Transmittal	2
Introduction	4
Cleveland at a Glance	7
Calendar	12
Fiscal Policies.	
Budgetary Process	
e v	
Citywide Initiatives	
Organizational Summary	19
Factors Affecting the Financial Condition	20
Long-Term Financial Plan	21
Capital Improvement Plan	26
Fund Structure	30
Projected Fund Balance at Year End	32
Consolidated Financial Summary	
•	
Official Certificate Of Estimated Resources	
General Fund	
Expense Summary	
Staffing Summary	
Revenue Summary	
General Government	
Office of the Mayor	
Office of Capital Projects.	
Urban Analytics & Innovation	
Landmarks Commission	
Board of Building Standards and Appeals	
Board of Zoning Appeals	74
Civil Service Commission	77
Community Relations Board	81
City Planning Commission	
Boxing and Wrestling Commission.	
Office of Sustainability	
Office of Equal Opportunity	
Prevention, Intervention and Opportunity	
Cleveland Municipal Court - Judicial Division	
Cleveland Municipal Court - Clerk's Division	
Office of Professional Standards	
Police Review Board	
Community Police Commission	
Department of Aging	
Department of Human Resources	
Department of Law	
Department of Finance	
Finance Administration	
Division of Accounts	
Division of Assessments and Licenses	
Division of Treasury	
DIVISION OF FURCHASES AND DUPPHES	189

Table of Contents



Bureau of Internal Audit	192
Division of Financial Reporting and Control	
Information Systems Services	
Division of Risk Management	
General Government	
Office of Budget and Management	
Department of Public Health	
Division of Public Health Administration	
Division of Health	
Division of Environment.	
Division of Air Quality	
Health Equity and Social Justice	
Department of Public Safety	
Public Safety Administration	
Division of Police	
Division of Fire	
Division of Emergency Medical Service	
Division of Animal Care and Control.	
Division of Correction	
Police Inspector General.	
Department of Justice.	
Department of Public Works	
Division of Public Works Administration	
Division of Recreation	
Division of Parking Facilities	
Division of Property Management	
Division of Park Maintenance & Properties	
Division of Waste Collection and Disposal	
Division of Traffic Engineering	
Department of Community Development	
Community Development Director's Office	
Department of Building and Housing	
Building and Housing Director's Office	
Division of Code Enforcement	
Division of Construction Permitting	
Department of Economic Development	
Non-Departmental	
County Auditor Deductions	
Transfers to Other Funds.	
Other Administrative	
Special Revenue Funds	
Special Revenue Fund Summary	
General Government	
Restricted Income Tax	
Department of Public Works	
Street Construction, Maintenance & Repair	
Non-Departmental	
Schools Recreation & Cultural	
Department of Public Works	
Cleveland Stadium	362
Major Enterprise Funds	363
Major Enterprise Funds Summary	
Department of Public Utilities	
Utilities General Administration	

Table of Contents



Utilities Fiscal Control	$\dots 372$
Division Of Water	
Water Pollution Control	389
Cleveland Public Power	396
Department of Port Control	404
Airport General Operations	404
Small Enterprise Funds	414
Small Enterprise Fund Summary	
Department of Public Works	
Cemeteries	417
Golf Course	420
Parking Lots General Operations	
Public Auditorium	425
Westside Market General Operations	430
Debt Service Fund	433
Debt Service Fund Summary	
Sinking Fund Commission	
Revenue Bond Debt Service.	
Debt Service Revenues	
Debt Service Expenditures	
Unvoted Tax Supported Obligations	
Internal Service Funds	
Internal Service Funds Defined	
Internal Service Fund Summary	
Department of Finance	
Sinking Fund General Operations	
Telephone Exchange	
Department of Public Utilities	
Office of Radio Communications	
Department of Public Works	
Motor Vehicle Maintenance	
Department of Finance Printing & Reproduction	
Storeroom & Warehouse	
Department of Human Resources	
Health Self Insurance Fund	
Prescription Self Insurance Fund.	
Agency Funds	
Agency Funds Summary	
Department of Finance	
CCA Income Tax Administration	
Appropriation Ordinance	483
Glossary	
Alphabetic Listing	500
Acknowledgments	

Document Organization Summary



This document is designed to assist the reader in understanding the City's budgetary processes and resultant budgets. It is organized as follows:

Mayor Transmittal Letter: It is submitted by The Mayor to the City Council to summarize the budget recommendations, compiled from detailed information obtained from the various departments and prepared by the Director of Finance, for conducting the affairs of the City for the following year.

The Introductory Section: A summary of the overall document structure, contents and purpose, the City's profile, background and demographics, and City Government structure.

Budget Policies: A summary of the provisions regulating the City's budget, tax levies, budget preparation processes, and appropriations as set forth in the Ohio Revised Code and the City Charter.

City Fund Structure: The City's budget is organized by fund. Each fund consists of major categories. The major funds are: The General Fund, Special Revenue Funds, Enterprise Funds, and the Agency Fund. Funds from Federal and State grants are not included in the City's Budget as they have their own funds and operate on a fiscal year determined by the grantor rather than the City's fiscal year. This section also contains historical summaries of all City annually appropriated revenue sources, historical expenditures by Department, and historical summaries and projected balances for all City funds.

Department Detail: Narratives defining each Department/Division within the City. Also included for each Department / Division are detailed, 3 year historical budgetary line item expenses and revenues, as well as detailed staffing levels.

Glossary: Included in the document is a Glossary provided to aid with terminology that may be unique to the City.





To Cleveland City Council and residents of Cleveland:

Over the last year, we have made significant progress and investments in our residents, technology and infrastructure. In 2022, we built a foundation together that will support big things to come in 2023 and beyond.

We have made fundamental, structural changes through policy and legislative reform, including revising our tax abatement policy; fighting for a fresh start for those with low-level marijuana convictions; and delivering on our commitment to re-imagine policing through a new labor contract and increased pay, an expanded co-responder model of policing in all five districts, and a new policy allowing officers more flexibility on things such as dress code, facial hair and tattoos. We are also making strides on our commitment to police reform, standing up the new 13-member Community Police Commission (CPC) called for by Issue 24, and filling critical vacancies on the Civilian Police Review Board (CPRB) with qualified candidates that represent the diversity of the city that they serve.

Every day, we work for a safer city, and we are making progress. Last year we cracked down on illegal ATV and dirt bike riding in Cleveland and installed 14 speed tables in 10 locations as part of a pilot program to slow down speeding in our neighborhoods. We have also conducted targeted warrant sweeps that resulted in more than 100 arrests of violent offenders, confiscated more than 600 illegal guns, and advocated for resources to support a citywide violence prevention strategy that is currently under development. The goal here is to get resources into our neighborhoods and to stop violence before it starts and to understand the root causes of the incidents that we see taking place far too often.

In 2022, we brought back the midnight basketball program, now called Hoops After Dark, presented in partnership with Cleveland's Neighborhood Resource and Recreation Centers (NRRC) and the Cleveland Cavaliers. We've also added additional youth and out-of-school-time programming in our NRRCs across the city and we are growing our team in the Mayor's Office of Prevention, Intervention, and Opportunity to drive this work.

In October, we launched a door-to-door property survey, which will provide an assessment of all parcels in the city for the first time since 2015. The information



gathered will assess property condition, vacancies, and create a lead risk score for each property. Surveyors are also rating infrastructure adjacent to each parcel, including sidewalk and street condition. We expect to complete the survey this spring.

We continue progress on our commitment to modernize City Hall and its operations for the benefit of residents, and we have championed and passed significant legislation-including Complete and Green Streets and Pay to Stay-that strengthen our communities, make our streets safer for families, improve our urban environment, and protect renters' rights. And we brought recycling back to Cleveland, with nearly 60,000 households enrolled in the program and a contamination rate of just 15 percent (as opposed to 60 percent when the program was shuttered in 2020).

For the first time in 12 years-and despite much fiscal uncertainty coming out of the COVID-19 pandemic-Moody's upgraded the City's issuer rating from A1 to Aa3. We also created and funded a new fund for compensated absences in the amount of \$90 million and grew our Rainy Day Reserve fund by \$20 million. There is no better illustration of my administration's commitment to fiscal prudence than this year's Mayor's Estimate, which, despite a \$62 million structural deficit in the adopted 2022 general fund operating budget, is structurally balanced for the first time since 2020. With these actions, the City is better positioned to withstand future economic headwinds and invest in the future.

Just last month, we proposed approximately \$41 million in proposed American Rescue Plan Act (ARPA) investments focused on education, jobs, democracy building, and the modernization of city services. We have also made significant ARPA investments in housing, early childhood education, City Hall improvements, public safety, and inclusive economic recovery. Later this year, we will announce a third set of proposals recommended for approximately \$160 million in remaining ARPA dollars.

As we look ahead, we are focused on several critical initiatives, including violence prevention and public safety, east side neighborhood development, transforming our beautiful lakefront, and the search for the next CEO of the Cleveland Metropolitan School District. We will continue improving our processes and delivering on high-quality city services while implementing bold policies and programs that improve our city and-most importantly-the lived experiences of our residents.

As required by provisions of Section 38 of the Charter of the City of Cleveland, I hereby transmit the estimate of receipts and expenditures for all departments and divisions of the City for the year 2023, representing General Fund operating budget of \$710,751,206 and a total citywide budget of \$1,948,839,873.

Respectfully,

Mayor Justin M. Bibb



The City of Cleveland's budget is one of the most important documents that the City prepares as it identifies the services to be provided and how they will be financed. The City's Budget document, therefore, is intended to serve as the following:

The Budget as a Policy Guide

The Mission of the City of Cleveland is: "We are committed to improving the quality of life in the City of Cleveland by strengthening our neighborhoods, delivering superior services, embracing the diversity of our citizens, and making Cleveland a desirable, safe city in which to live, work, raise a family, shop, study, play and grow old." As a policy guide, the Budget serves to inform the citizens of Cleveland on policies, goals, and objectives in place during the coming year to serve its mission.

Prudent fiscal management requires the use of budgets to efficiently allocate resources and manage ongoing operations. The written budget document itself outlines the financial needs of the City and itemizes the amount of money to be used by the various divisions in order to make better choices and decisions concerning policies and activities that can or can not be implemented. This also helps to establish accountability for the effective operation of programs and activities to be delivered.

The Budget as a Financial Plan

The City's financial forecasts use internal historical data, National and State economic indicators, and expense and revenue projections to estimate the future financial state of the City, including decisions for controlling expenses and increasing revenue.

The following data sources are used by the Office of Budget and Management for the generation of the monthly Financial Outlook Reports in support of required internal decision making processes:

- Workforce Trends Includes comparisons of National, State, and local unemployment rates and trends.
- •WARN Notifications Required layoff announcements for the Cleveland area resulting from the Worker Adjustment & Retraining Notification Act (WARN) which is a federal law that requires employers with 100 or more full-time workers to provide advanced notification to workers when faced with a plant closing or mass layoff.
- **Housing Data** Provides average listing price for homes for sale in Cleveland, foreclosure filings, and the status of building permits in the area.
- **CPI** 12 month Consumer Price Index trends for the area.

Fiscal Policies for the City of Cleveland, dictated by state law, City ordinances, and administrative policies, provide guidelines for planning and directing the City's day-to-day financial affairs. A summary of the specific policies upon which the budget was developed are as follows:

- · Balanced Budgets as required by law.
- Modified Accrual Accounting Methodology which records revenues when available and expenditures when services are received and treats encumbrances as expenditures at the time the funds are encumbered.

- Internal Accounting Controls which assure the safeguarding of assets against loss from unauthorized use.
- Yearly Audits of all financial records and actions of the City, its officials, and employees in compliance with local, State, and Federal law.
- Aggressive Cash Management and Investment policies and programs to help achieve the maximum financial return of invested funds.

The Budget as an Operations Guide

As an operations guide, the Budget indicates how departments and funds are organized and informs the reader of all the activities, services and functions carried out by each department. Each division summary section lists its mission statement, a brief division description along with objectives and performance measures.

The Budget as a Communication Device

As a communication device, the yearly budget provides summary information to aid constituents in interpreting the document. The Mayor's Estimate and final budget book focuses only on the annual operating budget for each division. Our goal is to make it an effective communication tool that clearly explains significant budgetary issues, priorities, goals and objectives, and financial strategies of the City. The yearly budget plan allows the Mayor and his leadership team to establish a baseline of accountability.

To satisfy our goal, this budget document includes a Mayor's Transmittal Letter which summarizes all of the fiscal plans of the City for the upcoming fiscal year. Updated Charts and graphs have been added to help consolidate, summarize, and better explain the information as much as possible. There is also a detailed table of contents and a glossary of common terms to make it easy to locate and understand its contents.

In this year's process we have included, for the first time, output measures for the divisions (where appropriate). This information facilitates an understanding of the work done during prior years by City staff.

Introduction



The City of Cleveland has annual operating budgets and multi-year budgets. The annual operating budget covers the calendar year and primarily relates to the normal daily operations of the City. This budget outlines specific expenditures (salaries, supplies, etc.) and programmatic totals. Under Ohio law, cities are required to maintain their accounts on a cash basis. Therefore, expenditure amounts presented in this document include not only actual expenditures, but also encumbrances and pre-encumbrances. Budgets that fall under this annually appropriated category are:

- Airports
- Cemeteries
- Central Collection Agency
- General Fund
- · Golf Course
- Motor Vehicle Maintenance
- Printing & Reproduction
- · West Side Market

- Public Auditorium
- Restricted Income Tax
- · Sinking Fund
- · Stadium Fund
- Storeroom
- Street Construction & Maintenance
- Telephone Exchange
- Utilities

The multi-year budgets that span several years primarily consists of capital expenditures or grants. These budgets cover programs or projects which either require more than one year to complete or which bridge two calendar years.

Examples are:

- · Capital Projects
- Categorical Grants
- Community Development Block Grant (CDBG)
- Workforce Investment Act (WIA)



HISTORY

In 1796, US General Moses Cleaveland led a survey of a 3.3-million-acre piece of land on the shores of Lake Erie, what the Connecticut Land Company would call, "The Western Reserve." Named after Moses Cleaveland, the City of Cleveland was incorporated as a city in 1836. Aided by its proximity to rail and water routes and natural resources like iron and oil, the City of Cleveland served as a central hub for industrial growth, commerce, and trade through the 19th century. The City of Cleveland grew and benefited from this strong economy throughout the early 20th century, becoming the sixth largest city in the United States. Population in Cleveland peaked in the 1950s at nearly one million people but like many other Rust Belt cities, Cleveland's urban population declined in the wake of suburban sprawl and development. However, the resiliency of a legacy city remained and reinvestment across Cleveland at the turn of the century uniquely positioned the city to thrive in the era of the Mid-Size City.

STRATEGIC LOCATION AND ASSETS

Cleveland's geography combined with its historical infrastructure are some of the most leverageable city assets in the United States. Cleveland benefits from 14 miles of coastline along Lake Erie, one of the five Great Lakes that comprise the largest source of fresh water in the world. Lake Erie also flows into the Cuyahoga River, where the two waterfronts constitute both a thriving shipping port and fun places to enjoy the City's most abundant natural resource and newly created parks. In addition to water access, Cleveland owns two major airports within city limits and hosts light, passenger, and freight railroads. These transportation networks, along with interstate highway access, put nearly half of all US households, businesses, and manufacturing plants within an eight-hour drive from Cleveland. These assets make Cleveland a desirable place to live, work, and recreate.

Cleveland also is home to the county seat, Cuyahoga County. Cuyahoga County is the second largest county in Ohio.

DIVERSITY

Cleveland's communities are steeped in a rich tradition of cultural and ethnic identity. Jobs and opportunity drew European immigrants from Europe to Cleveland in the early 1900s and African Americans during the Great Migration after World War I. In 1967, Cleveland elected Carl B. Stokes to Mayor, making Cleveland the first major US city to elect an African American mayor.

More than 100 different ethnic groups speaking more than 60 languages call Cleveland home. The City of Cleveland maintains several Sister City partnerships designed to enhance cultural exchanges and coordinates with various community groups to improve and expand access to city services with cultural competency. Cleveland was also recently ranked one of the fastest places for immigrants to become US Citizens.

EDUCATION

The Cleveland Metropolitan School District (CMSD) is the third largest public school system in Ohio and serves more than 36,000 students. CMSD is committed to preparing students for success after high school, whether that be career or college. The Planning and Career Exploration (PACE) Program coordinates with the community and employers to get students ready for a career. The Say Yes Program provides scholarships and support services to reduce barriers to attending college.

Cleveland is also home to two major universities and a large community college. Cleveland State University is a public 4-year institution located downtown and is nationally recognized for its work in supporting economically disadvantaged students. Case Western Reserve

Cleveland at a Glance



University a private 4-year institution and is the largest research university in Ohio and 14th largest in the US. Cuyahoga Community College (Tri-C) was Ohio's first community college and serves more than 55,000 students in workforce preparation training and four-year university transfers.

SPORTS

Cleveland is proudly represented by Major League and Minor League professional sports teams. The Cleveland Browns football team joined the National Football League in 1950,left the city in 1995, and in 1999 returned to the city. The Cleveland Cavaliers basketball team joined the National Basketball Association in 1970 and brought a championship home in 2016. The Cleveland Guardians baseball team joined Major League Baseball in 1901 and have won two World Series titles and numerous Division titles. The Cleveland Crunch indoor soccer team joined as a member of the Major League Indoor Soccer in 1989. After a hiatus from 2005 to 2020, the Crunch joined the Major Arena Soccer League 2 in 2021, appearing in two championship games and winning one championship title. The Cleveland Monsters hockey team joined the American Hockey League in 2007 and have won one Calder Cup championship.

In 2022, Major League Soccer announced its intention to open an MLS Next franchise in Cleveland. The team is expected to debut in 2025.

TOURISM

In addition to sports franchises, Cleveland boasts a variety of international, national, and regional tourist attractions that are enjoyed by travelers and locals alike. Museums abound in Cleveland, including the world-renowned Cleveland Museum of Art and Rock and Roll Hall of Fame. The Museum of Natural History, Cleveland Museum of Contemporary Art, The Great Lakes Science Center, and Aquarium also offer entertainment for those of all ages.

Theatre and arts enthusiasts will be impressed with Cleveland's cultural offerings. Cleveland's theatre district, Playhouse Square, is the second largest theatre district outside of New York City and hosts the largest outdoor chandelier in North America. The critically acclaimed Cleveland Orchestra, appropriately considered one of the best orchestras in the world, performs in beautiful Severance Hall.

Cleveland is also quickly growing a reputation for its food and beverage scene, becoming a destination for those who indulge in craft beer.

ECONOMY

Manufacturing and industry still dominate much of Cleveland's workforce and commerce, however it looks differently than it did a century ago. Steel and metal manufacturing remains a national contributor to production output, but chemical coatings have also emerged as a core component of manufacturing. The largest flat-rolled steel producer in North America, Cleveland-Cliffs, and one of the largest producers of paints and coatings in the US, Fortune 500 company Sherwin Williams, both chose the heart of downtown Cleveland as their headquarters. Combined, these industries create a robust supply of resources for the region and the country.

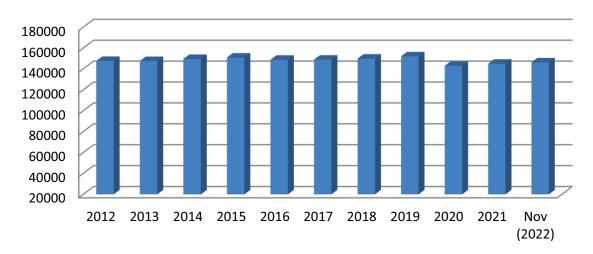
Healthcare, life science, and research have further diversified the city's economy. Cleveland is home to four world-class healthcare institutions, including the Cleveland Clinic, one of the nation's top hospitals. Case Western Reserve University School of Medicine is a leading research and teaching medical school, providing a foundation of expert health care professionals. Additionally, medical innovation and biomedical healthcare continues to grow along a burgeoning Health-Tech Corridor.

EMPLOYMENT AND UNEMPLOYMENT

Cleveland has long been famous as a durable goods manufacturing hub. Following the national trend, however, Cleveland has shifted to a more services-based economy. Cleveland's major industries include health care, bio-science, and technology. The average household income is \$33,678. The overall median age of a Cleveland resident is 36.3 years. Median age for men is 35.1 and for women is 37.5. The mean travel time to work is 23.5 minutes. The rate of home ownership is 41.2% and current median house value is \$74,700.

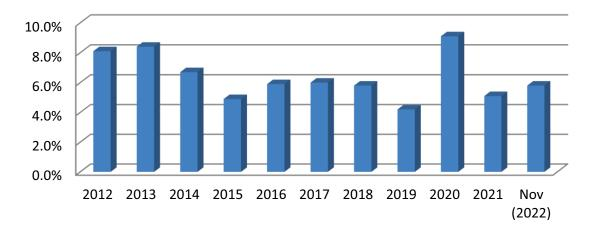
Employed Cleveland Residents

Annual Average



Unemployment Rate

City of Cleveland Annual Average





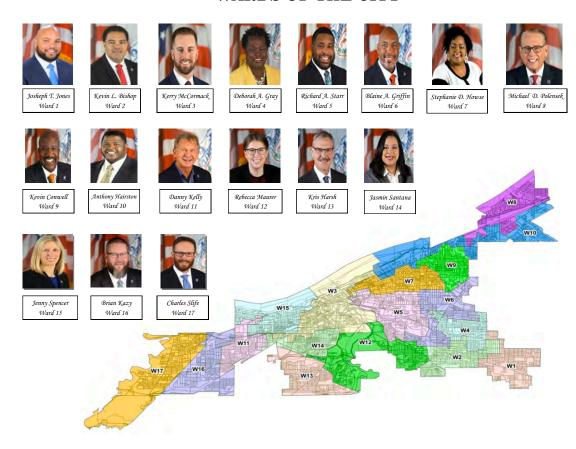
MAJOR EMPLOYERS

<u>Company</u>	Number of Employees
Cleveland Clinic Foundation	50,846
University Hospitals	24,462
U.S. Office of Personnel Management	16,110
Cuyahoga County	7,201
MetroHealth System	6,979
City of Cleveland	6,935
Cleveland Metropolitan School District	5,784
KeyCorp	5,729
Sherwin-Williams Company	4,582
Case Western Reserve	3,868
SOURCE: Crain's 2023 Book of Lists	

Roster of Elected Officials

CITY COUNCIL	WARD	TELEPHONE	E-MAIL
Justin M. Bibb	Mayor	664-3990	mayorbibb@clevelandohio.gov
Joseph T. Jones	1	664-4944	jjones@clevelandcitycouncil.org
Kevin L. Bishop	2	664-4945	kbishop@clevelandcitycouncil.org
Kerry McCormack	3	664-2691	kmccormack@clevelandcitycouncil.org
Deborah A. Gray	4	664-4941	dgray@clevelandcitycouncil.org
Richard A. Starr	5	664-2309	rstarr@clevelandcitycouncil.org
Blaine A. Griffin	6	664-4234	bgriffin@clevelandcitycouncil.org
Stephanie D. Howse	7	664-2908	showse@clevelandcitycouncil.org
Michael D. Polensek	8	664-4236	mpolensek@clevelandcitycouncil.org
Kevin Conwell	9	664-4252	kconwell@clevelandcitycouncil.org
Anthony T. Hairston	10	664-4743	ahairston@clevelandcitycouncil.org
Danny Kelly	11	664-3708	dkelly@clevelandcitycouncil.org
Rebecca Maurer	12	664-4233	rmaurer@clevelandcitycouncil.org
Kris Harsh	13	664-2943	kharsh@clevelandcitycouncil.org
Jasmin Santana	14	664-4238	jsantana@clevelandcitycouncil.org
Jenny Spencer	15	664-4235	jspencer@clevelandcitycouncil.org
Brian Kazy	16	664-2942	bkazy@clevelandcitycouncil.org
Charles Slife	17	664-4239	cslife@clevelandcitycouncil.org

WARDS OF THE CITY





SEPTEMBER

- Office of Budget & Management (OBM) distributes budget factors and conducts budget training sessions with each department.
- Departments submit preliminary revenue and expense budget request estimates to OBM.

OCTOBER

- Office of Budget & Management (OBM) reviews budget submissions.
- Budget submissions are reviewed by the Director of Finance and the Mayor.

NOVEMBER

- Current Budget Year Transfer and Supplemental Appropriation Ordinances are prepared.
- Temporary Appropriation Ordinance is prepared for the upcoming budget year.

DECEMBER

• The City presents the Transfer Ordinance, Supplemental Appropriation Ordinance, and the Temporary Appropriation Ordinance to City Council and files the approved ordinances with the Cuyahoga County Budget Commission.

FEBRUARY

- The Mayor's Estimate, including preliminary expenses and revenues for the upcoming year is prepared, and submitted per the Charter of the City of Cleveland, to City Council no later than Feb. 1.
- City Council conducts budget hearings on the budget recommended in the submitted Mayor's Estimate.

MARCH

- The 2nd reading by Council of the amended, reconciled appropriation ordinance generated from the Mayor's Estimate, which can not occur per Ordinance until after the Budget Hearings are completed.
- The 3rd reading and passage by Council of the amended, reconciled appropriation ordinance generated from the Mayor's Estimate can not occur before 7 days after the 2nd reading.

APRIL

- Cleveland City Council approves a balanced appropriated budget by April 1st for the calendar year.
- Final Budget Book is printed and posted online after Council approval.
- The Draft Capital Improvement Plan is generated.

MAY

• The City's 5 year Financial Plan is prepared as a planning tool to project future funding requirements.

JUNE

- The City's Tax Budget is prepared and submitted to the County to assure that the appropriate property tax levy is established and that the apportionment of local government funds is distributed.
- The Final Budget Book submitted to GFOA for the Distinguished Budget Book Award.

THROUGH THE YEAR AS REQUIRED

CERTIFICATE / AMENDED CERTIFICATE OF RESOURCES

• The Certificate of Estimated Resources is revised as additional revenue sources are realized throughout the year and submitted to the County which issues a new certificate permitting the City to increase appropriations to the level of the additional revenue.

Fiscal Policies for the City of Cleveland are dictated by state law, City ordinances, and administrative policies. They provide administrative guidelines for planning and directing the City's daily financial affairs. The City's Fiscal Policies assure that the City's finances are managed in an acceptable manner that provides for the delivery of quality services within its budgetary restrictions. Below are existing fiscal processes and guidelines for optimizing resources and accomplishing citywide goals and objectives.

Budgetary Control

By law, the City is required to adopt a balanced budget in which expenditures do not exceed estimated resources, as certified by the Cuyahoga County Budget Office. Once adopted, modifications to the original budget must be approved by City Council. The City maintains budgetary control by not permitting expenditures to exceed appropriations for personnel costs and other costs, within a division of the City, without the approval of City Council. Adjustments to the budget can only be made within a division and then within each category. Further legislation is required to move budget amounts from "personnel" to "other" or vice versa, or between divisions. It is the Mayor's policy to enact whatever measures are required to maintain a balanced budget at existing levels of service to the residents.

Capital and Debt

The total amount allocated for ongoing General Fund supported capital and debt is appropriated by Ordinance in the Restricted Income Tax (RIT) Fund. The amount appropriated for the RIT Fund is 1/9th of the total Income Tax. A multi-year Capital Improvement Plan is updated annually and includes other anticipated funding sources. The City limits long-term debt to only those capital improvements that cannot be financed from RIT appropriations. The City collaborates with its municipal advisors to structure debt in a way that debt load is explicitly related to the operating budget and ensuring the debt load will not impair operating needs. The total General Obligation debt load is limited to an unvoted 10 mil limit to ensure no undue burden on the taxpayers. Debt schedules are included in the annual budget.

Capital Assets

Capital assets include property, plant, equipment, and infrastructure assets. The City defines capital assets as assets with an estimated useful life in excess of one year and an individual cost of more than \$5,000 for land, furniture, fixtures, equipment and vehicles and \$10,000 for all other assets or projects. Purchased assets are recorded at historical cost or estimated historical cost. Contributed assets are recorded at their acquisition value on the date contributed. The City depreciates capital assets on a straight-line basis based on estimated useful life.

Cash Management & Investments

The City of Cleveland's Investment Policy conforms to Chapter 178 of the Codified Ordinances of the City of Cleveland. It is designed to ensure the availability of operating and capital funds as needed while achieving an investment return competitive with comparable funds and financial market indices. The policy applies to the investment of all monies under the custody and control of the Division of Treasury. Maintenance of adequate liquidity is essential. Selection of investment maturities is consistent with cash requirements. Assets are invested in permitted securities with a stated maturity of no more than five years, unless the security is matched to a specific obligation or debt. The City's investments are segregated into distinct portfolios, including the General Fund, Division of Water, Airport, Utilities, Cemeteries, Safety, and Railroads. All portfolios are managed to accomplish targeted objectives concerning the preservation of principal, liquidity requirements, and maximization of investment returns.

Fiscal Policies



Fees and Charges

The Office of Budget & Management reviews cost recovery and cost of service policies on an ongoing basis for all fees billed and collected by the City. A comprehensive user fee and rate schedule model is used to calculate the full cost of providing City services and to recommend updates to existing fee structures. Most fee changes require City Council approval. Some can be changed through action by the Board of Control or at the discretion of a division director.

Economic Analysis

On a monthly basis, the Office of Budget & Management analyzes the regional economy and issues that impact it, including unemployment, inflation, economic activity and growth. This information is disseminated to the Administration to provide context and aid in deciding the allocation and use of limited resources.

Indirect Costs

The City of Cleveland utilizes a cost allocation methodology that ensures Enterprise Funds, Federal or State Awards, and other grants contribute their fair share of central service costs. Indirect costs charged to Federal programs comply to 2 C.F.R. part 225. They are based on actual allowable salaries of personnel assigned to the program.

Operational

The City conducts its fiscal and budgetary deliberations in City Hall Council committee room. All proceedings are broadcast by the City's TV20 television station.

Revenues and Reserves

Current revenues are balanced against current expenses, in all funds, on an annual basis. For Enterprise Funds, the annual budget recognizes debt service payments as expenses and bond and grant proceeds are recognized as revenues. It is the City's goal to accumulate up to 5% of the preceding year's general fund revenues for budget stabilization and for self-insurance claim liabilities respectively. Approved salary increases, over the amount budgeted for salaries, are financed from vacancy savings in the department. All positions are governed by pay bands approved by City Ordinance. Union compensation, step increases, and benefits are subject to negotiated labor agreements.

Unencumbered Funds

The City of Cleveland certifies to the County Auditor the total amount, from all sources, available for expenditures from each fund. The amount includes any unencumbered balances that existed at the end of the preceding year. The total appropriations from each fund cannot exceed the total estimated revenue available for expenditure. General Fund department budgets that are not expensed or encumbered at the end of the year are used to offset expenses in other departments through a Transfer Ordinance or revert back to the General Fund unencumbered beginning balance to help finance the new fiscal year.

Vacancy Replacements

Budget payroll projections prepared by the Office of Budget & Management are based on the estimate of budgeted positions for the year. Dollars saved by unfilled vacancies are quantified and reported throughout the year. Unfunded positions can be hired if swapped with budgeted vacancies. Administrative decisions are made annually concerning the ability to roll vacant positions into the new budget year based on priorities, the economy, and other budget factors.

County Tax Budget

In June, preliminary financial analyses are performed in preparation for the next year's budget. Inflation factors are established and projections are developed to generate the City's Tax Budget, an estimate of revenues and expenditures for the next calendar year. Ohio State Law requires this document be approved by City Council and submitted to the County Budget Commission by July 20 of each year. The County then establishes tax levy amounts for the coming year.

Transfer of Appropriations

The annual appropriation ordinance establishes the legal spending limits of each division in two categories - "personnel expenses" and "other expenses". Adjustments to the budget can only be made within a division and then within each category. Further legislation is required, in the form of a Transfer Ordinance, to move budget authority between divisions or between "personnel" and "other" expenses.

Toward the end of each budget year, a Transfer Ordinance is prepared by the Finance Department and recommended by the Mayor to Council. The Ordinance specifies the transfer of unencumbered balances of an appropriation made for the use of a department, division, or purpose to any other department, division, or purpose.

Mayor's Estimate

The fiscal year of the City shall begin on the first day of January. On or before the fifteenth day of November in each year the Mayor shall prepare an estimate of the expense of conducting the affairs of the City for the following year and shall submit the estimate to Council no later than February 1 of the following year. This estimate shall be compiled from detailed information obtained from the various departments on uniform blanks prepared by the Director of Finance, and shall set forth:

- An itemized estimate of the expense of conducting each department.
- Comparisons of the estimates with the corresponding items of expenditure for the last two complete fiscal years and with the expenditures of the current fiscal year plus an estimate of expenditures necessary to complete the current fiscal year.
- Reasons for proposed increases or decreases in the items of expenditure compared with the current fiscal year.
- A separate schedule for each department showing the things necessary for the department to do during the year and which of any desirable things it ought to do if possible.
- Items of payroll increases as either additional pay to present employees, or pay for more employees.
- A statement from the Director of Finance of the total probable income of the City from taxes for the period covered by the Mayor's estimate.
- An itemization of all anticipated revenue from sources other than the tax levy.
- The amounts required for interest on the City's debt, for sinking funds and for maturing serial bonds.
- The total amount of outstanding City debt with a schedule of maturities of bond issues.
- Any other information that may be required by the Council.

Budgetary Process



The Mayor shall submit the estimate prepared as set forth in this section to the Council and shall make it available electronically on a City website and electronically or in print to citizens who may call for it. Copies of the estimate shall also be made available in print or electronically to the newspapers of the City, and to the public library and each of its branches.

Basis of Budgeting

The City maintains budgetary control on a modified cash basis. Revenues are recorded as they become available. Expenses are recognized when paid or encumbered by ordinance, contractual obligation, or purchase order. Estimated expenses are pre-encumbered and subsequently encumbered prior to release of purchase orders or delivery orders to vendors.

On a monthly basis, the Office of Budget and Management prepares and reviews with managers expenditure and revenue annual projections. Variances to budget are continuously analyzed. A pre-encumbrance or encumbrance that exceeds appropriations is not approved until Council authorizes additional appropriations or transfer of funds. Unencumbered appropriations lapse at year-end. The City Charter requires all contracts in excess of \$50,000 must be authorized by ordinance.

Detail provisions regulating the City's budget, tax levies, and appropriations are set forth in the Ohio Revised Code and the City Charter.

Revitalizing Cleveland's East Side

Cleveland's East side has endured decades of continuous disinvestment, exacerbating generational poverty and the litany of negative outcomes that accompany it: blight, safety concerns, poor educational outcomes, inadequate housing, shorter life expectancy, and absence of jobs. The COVID-19 pandemic only exacerbated these conditions. Coming out of the height of the pandemic, Mayor Bibb's top priority is catalyzing the reversal of this cycle of disinvestment. Through a variety of targeted strategic interventions, the Administration is committed to investing in the City's East Side to not only reverse the effects of the decades of disinvestment, but also build a community that is more vibrant and resilient community than ever before, a place where the American Dream is a reality for all.

The City's efforts will include but not be limited to interventions such as the following:

- Executing the Putting Assets to Work initiative to identify and quickly reposition and market city owned parcels for development
- Unlocking the full potential of Cleveland's commercial corridors, particularly Opportunity Corridor
- Reforming our nuisance abatement process through a taskforce to deliver swift responses to improve neighborhood quality of life
- Streamlining our lead hazard abatement process, coupled with proactive outreach to owners and tenants to bring properties into a lead-safe condition
- Allocating Home Repair and Gap Financing through American Rescue Plan Act (ARPA) funds
- Investing \$10M in ARPA funds to grow the number of local workers in infrastructure, construction, lead abatement, brownfield remediation, broadband deployment, and clean energy projects

The City's work will be fluid and ever-evolving, and will continue to include new policies as the East Side begins to grow and recover.

Police Reform and Violence Prevention

Everyone deserves to feel safe in Cleveland: at home, at school, at work, at the grocery store, and in our neighborhoods. The City is committed to taking a comprehensive approach to public safety by focusing on strategies that address root causes of violence and crime, investing in education and youth-workforce initiatives to keep children and young adults engaged, and developing a comprehensive response to individuals in mental health crisis. The City is also committed to keeping violent crime offenders off the streets, cracking down on illegal guns, and deploying more police officers to walk the streets and solve crimes.

In 2022, the Bibb Administration doubled down on police reform and violence prevention. The Bibb Administration continues to work zealously to achieve compliance with the Consent Decree, as evidenced by the establishment of a Police Accountability Team designed to move the City's commitment to change forward. The work of this team will be part of a concerted effort to make this city safer. The City installed a new Community Police Commission, which dissolved the previous commission established by the Consent Decree in 2015. The new Commission represents and addresses a direct community demand passed by voters last November through Issue 24. The implementation of Issue 24 also brought significant changes to strengthen the Civilian Police Review Board and the City's Office of Professional Standards, which will now independently investigate complaints of misconduct. Together, Cleveland will chart the path for delivering the strongest citizen oversight model in the United States.

Citywide Initiatives



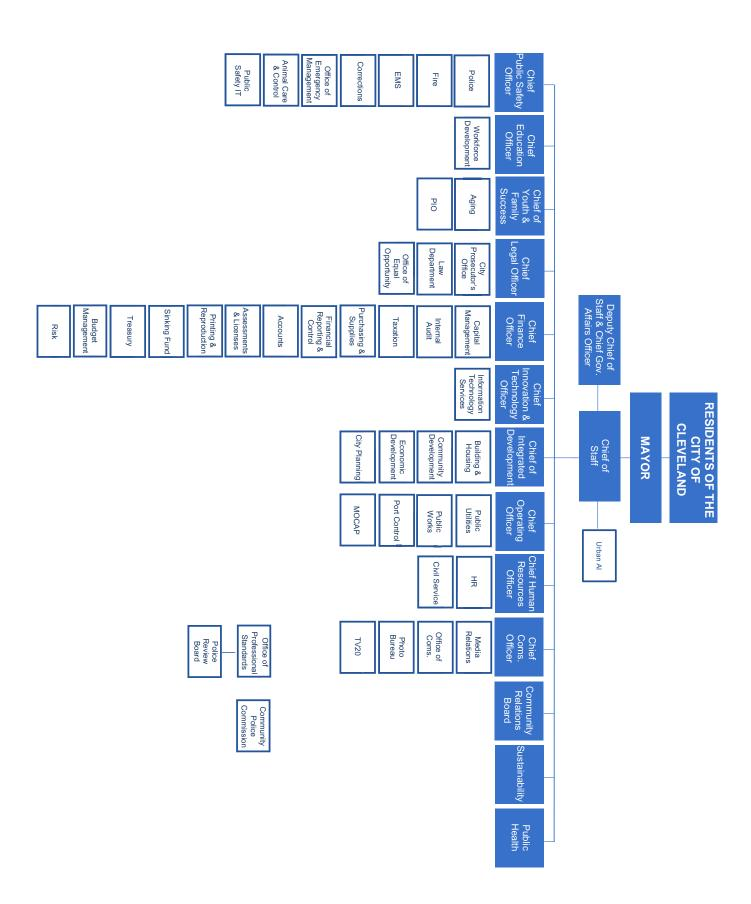
In 2022, the City allocated over \$15 million in ARPA funds to violence prevention efforts in the City of Cleveland, which include technology upgrades and expansions to improve Police's response to crime and funding for expanding Cleveland's co-responder model to improve engagement with those experiencing mental or behavioral health crises, as well as funds to hire a strategist to focus on a comprehensive approach to public health, mental health, and public safety in the City.

The City's approach for 2023 maintains the proven philosophy that violence prevention work must focus on intervention, communication and community engagement, and social justice. To ensure that these values are embedded into the City of Cleveland's core approach to police reform and violence prevention, the Administration is using a Department of Justice grant and has proposed ARPA funds to create and implement a ten-year Violence Prevention Strategic Plan. This Strategic Plan will inform future City investments in violence prevention.

Lakefront Development

The lakefront is one of Cleveland's most valuable assets, and all Clevelanders should have easy access to our community's greatest natural resource. Community-focused, investment-driven, and sustainable redevelopment of Cleveland's lakefront is of paramount importance to the City. Our vision for Cleveland's lakefront includes equitable access to Lake Erie across the City, recreational and economic development opportunities that create jobs and drive growth, and the protection of our fresh water for the next generation. Achieving this vision is a multi-generational, multi-faceted effort, which requires collaboration across many sectors.

Through the first year in office, the Bibb Administration took swift action to kick-start lakefront redevelopment, accelerating the North Coast Connector study of a land bridge to connect downtown the Lake, initiating a master plan for the downtown lakefront, investing in the next phase of the CHEERS plan adjacent to Gordon Park, and evaluating the potential economic impact of closing Burke Lakefront Airport for the enjoyment of all who work, visit, and play in Cleveland. We will continue to seek feedback from residents of the City of Cleveland with extensive community outreach and engagement in 2023. Additionally, using results from the North Coast Lakefront Master Plan and the Burke Lakefront Airport Economic Development Analysis, the City will continue to take data-driven and community-informed steps toward developing a world-class lakefront on Cleveland's North Coast.



Factors Affecting the Financial Condition



Recent Fiscal History

Since 2001, the City's fiscal condition fluctuated. Periods of relative fiscal health have generally been punctuated by rapid and severe declines. For example, from 2004 to 2008 the City's revenues increased annually by an average of 4%, but then declined by 6% in 2009. Similarly, the City's revenues increased nearly 6% annually from 2015 to 2019, only to decline 12% in 2020. These revenue swings are generally driven by the performance of broader regional and national economies and felt more quickly and acutely due to the City's reliance on income tax for over 66% of its General Fund revenues (using 2023 budgeted figures). History demonstrates that taxes such as those derived from wages are among the first to respond (positively or negatively) to economic conditions. Since 2001, the City has become more reliant on income taxes as other sources of revenue have declined or been eliminated. Nevertheless, the City's strong financial management practices have ensured its ability to fulfill its obligations to operate within a balanced budget and continue to provide essential services to its residents.

Current financial environment

The City received an upgrade from Moody's Investors Service on the series 2022 General Obligation Bonds from A1 to Aa3; it has been more than 12 years since the City last received a bond rating upgrade. The City was also able to transfer dollars to the Rainy Day Fund in the amount of \$20M and establish and fund the Payroll Reserve Fund by \$90M, these transfers were able to be made due to America Rescue Plan Act (ARPA) dollars received in 2021 and 2022. The establishment of the Payroll Reserve Fund will help the City fund payroll related obligations in future years, notably a 27th pay period in 2024. The City has exceeded pre-pandemic levels of income tax collection as compared to 2019; during 2022 the City collected \$463M, as compared to \$441M in 2019. The City is slightly below 2019 collections for Admissions, Parking and Hotel Tax; during 2019 the City received \$41.2M while 2022 collections were \$37.5M

For fiscal year 2023, the City has conservatively developed a General Fund budget, which reflects revenue estimates of \$710,976,488 and anticipated expenditures of \$710,751,206, resulting in a structurally balanced budget by \$225,282.

EXECUTIVE SUMMARY

The City of Cleveland revises its Long Term Financial Plan (LTFP) on a yearly basis as part of its ongoing strategic planning efforts. The current summary presented here is limited to the General Fund as it accounts for a high proportion of discretionary expenditures and revenue.

The City's overall LTFP goal is to provide high quality service to every resident, business and visitor by creating structural balance in the City's budget resulting in a sustainable economic future for the City.

The major intent, therefore, of this initial plan is to:

- •Help identify and prepare a thorough analysis of, and insights into, issues that impact the City's financial condition over the next five years.
- •Investigate and propose cash flow strategies required to manage future adverse business climate changes.
- •Support the preparation of the City's yearly Tax Budgets due to the Cuyahoga County Budget Commission.

The City's current and projected financial condition is stable due actions underway in the City to achieve a Structurally Balanced Budget. However, one of the major issues affecting the City of Cleveland is that revenue has not kept pace with the increase in expenses, especially in the area of wages, benefits, health care, fuel and utilities.

In Ohio, leading economic indicators continue a modest growth. The parameters below provide a summary of the City of Cleveland's overall financial status over the last few years from internal documents as well as the Bureau of Labor Statistics. These and other financial and Consumer Price Index (CPI) factors are monitored by the City of Cleveland on a monthly basis in tracking, reporting, planning, and directing the City's day-to-day financial affairs. It is expected that successfully controlling costs in the coming years will preserve our current work force and the continued, efficient delivery of services.

THE PLAN

The City's LTFP will ensure that the City's finances are managed in an acceptable manner that provides for the delivery of quality services while living within its means. The financial plan encompasses, and is built around, a number of financial projections and outlooks of the present and future. Expenses and revenues are examined to project how they may fluctuate due to outside forces and rise or fall due to internal decisions. The scope of this plan, therefore is to:

- Provide a transparent account of City's financial position to the community.
- Identify the financial opportunities and challenges confronting the City.
- Provide a basis for sound and strategic decision making.
- · Achieve financial health for the City.



Identified Long Term Financial Plan components of the Cleveland Plan are as follows:

- Structurally Balanced Budgets (SBB)
- Debt / Investment Plan
- Ongoing 5 Year Forecasts

Structurally Balanced Budget (SBB)

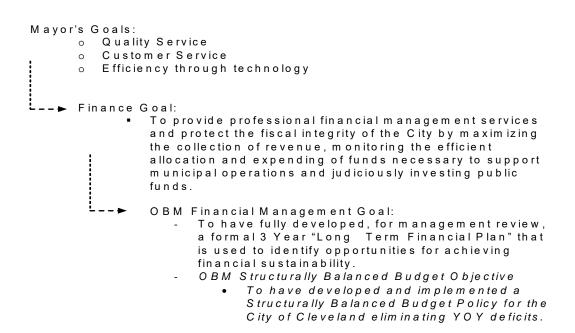
The City of Cleveland began to develop and adopt a Structurally Balanced Budget (SBB) policy, per GFOA, to ensure that its recurring revenues are equal to its recurring expenditures in the adopted budget.

The "outline" below identifies and defines basic SBB guiding principles and key elements adopted by the City in considering the development of its formal SBB policy.

Definitions:

- Structurally Balanced Budget (SBB): A balanced budget where recurring revenues are equal to recurring expenditures in the adopted budget.
- **Recurring Revenues:** That portion of government revenues expected to continue, with some degree of predictability year over year.
- **Recurring Expenses:** Ongoing expense items that appear in the budget each year.

The City will integrate SBB into current strategic cascading processes, from the Mayor's goals down to specific OBM Objectives as follows:



Below are draft SBB guiding principles to be considered for the LTFP:

- The resultant SBB plan and processes will be based on solid financial principles.
- The resultant SBB budget must support future financial sustainability.

Challenges to a SSB are many. One of the major issues affecting the City of Cleveland is that revenue has not kept pace with the increase in expenses, especially in the area of wages, benefits, health care, fuel and utilities.

Debt/Investment Policy

The City of Cleveland currently has a Debt / Investment Policy, adopted by the Director of Finance that governs the investment activities of the Treasurer's Office of the City. This policy is designed to ensure prudent management of public funds, conform to Chapter 178 of the Codified Ordinances of the City of Cleveland, availability of operating and capital funds when needed, and an investment return competitive with comparable funds and financial market indices.

This policy applies to the investment of all monies of the City of Cleveland under the custody and control of the Division of Treasury. Any practice not clearly authorized under this policy is prohibited. The guidance set forth herein is to be strictly followed by all those responsible for any aspect of the management or administration of these funds.

City debt is only to be undertaken when it is verified that project revenues or specific resources will be available and sufficient to service the debt over its life. Also, City debt is not issued for periods exceeding the useful life of the project to be financed. This will all help ensure that the City maintains the highest possible credit ratings without compromising delivery of basic services.

The Ohio Revised Code also provides that net debt of a municipal corporation shall not exceed 10.5% of the assessed value of all property in the municipal corporation as listed and assessed for taxation. As of the beginning of 2015, the City had limited capacity under the indirect debt limitation to issue additional unvoted debt.

Five Year Forecast

Each year the City of Cleveland updates its five year plan in preparation of its legal obligation to present a Tax Budget to the County which demonstrates the need to produce property tax revenues to cover the estimated expenditures for the budget year.

There are a number of assumptions that are used in order to project the long term financial results of the City, however, the key assumptions are outlined below:

- Existing service levels are maintained throughout the plan.
- The Consumer Price Index (CPI) is estimated to increase by 2% and, in general, future expenses and revenues have been calculated to reflect this increase.
- Salary and wage increases are estimated to remain flat.



Expense	Forecast
---------	----------

	2023	2024	2025	2026	2027	2028
	BUDGET	ESTIMATE	ESTIMATE	ESTIMATE	ESTIMATE	ESTIMATE
SALARIES	367,272,787	380,272,787	367,272,787	367,272,787	367,272,787	367,272,787
EMPLOYEE BENEFITS	149,132,597	163,508,016	168,378,652	173,395,145	178,561,862	183,883,306
TOTAL PERSONNEL & RELATED EXPENSES	516,405,384	543,780,803	535,651,439	540,667,932	545,834,649	551,156,093
OTHER TRAINING & PROFESSIONAL DUES	2,599,024	2,651,004	2,704,025	2,758,105	2,813,267	2,869,533
UTILITIES	24,948,822	25,697,287	26,468,205	27,262,251	28,080,119	28,922,523
CONTRACTUAL SERVICES	64,426,277	65,714,803	67,029,099	68,369,681	69,737,074	71,131,816
MATERIALS & SUPPLIES	7,622,094	7,774,536	7,930,027	8,088,627	8,250,400	8,415,408
MAINTENANCE	13,841,132	14,117,955	14,400,314	14,688,320	14,982,086	15,281,728
CLAIMS, REFUNDS, MAINTENANCE	5,803,800	5,919,876	6,038,274	6,159,039	6,282,220	6,407,864
INTERDEPARTMENTAL SERVICE CHARGES	29,644,711	30,237,605	30,842,357	31,459,204	32,088,389	32,730,156
INTERFUND SUBSIDIES	45,246,462	46,603,856	48,001,972	49,442,031	50,925,292	52,453,050
CAPITAL	213,500	-	-	-	-	-
TOTAL OTHER	194,345,822	198,716,920	203,414,272	208,227,259	213,158,847	218,212,077
TOTAL GENERAL FUND	710,751,206	742,497,723	739,065,711	748,895,190	758,993,495	769,368,170

9099

Revenue Forecast

	2023	2024	2025	2026	2027	2028
	BUDGET	ESTIMATE	ESTIMATE	ESTIMATE	ESTIMATE	ESTIMATE
CHARGES FOR SERVICES	36,265,992	36,991,312	37,731,138	38,485,761	39,255,476	40,040,586
FINES, FORFEITURES & SETTLEMENTS	6,247,552	6,372,503	6,499,953	6,629,952	6,762,551	6,897,802
GRANT REVENUE	1,916,666	1,954,999	1,994,099	2,033,981	2,074,661	2,116,154
LICENSES & PERMITS	24,019,907	24,500,305	24,990,311	25,490,117	25,999,920	26,519,918
MISCELLANEOUS	28,440,530	29,009,341	29,589,527	30,181,318	30,784,944	31,400,643
OTHER SHARED REVENUE	16,754,500	17,089,590	17,431,382	17,780,009	18,135,610	18,498,322
PROPERTY TAX	41,980,400	42,820,008	43,676,408	44,549,936	45,440,935	46,349,754
SALE OF CITY ASSETS	-	0	0	0	0	0
STATE & LOCAL GOVERNMENT FUND	31,759,941	32,712,739	33,694,121	34,704,945	35,746,093	36,818,476
TRANSFERS IN	4,500,000	0	0	0	0	0
OTHER TAXES	40,691,000	41,504,820	42,334,916	43,181,615	44,045,247	44,926,152
INCOME TAX	470,400,000	479,808,000	489,404,160	499,192,243	509,176,088	519,359,610
INTEREST EARNING/INVESTMENT INCOME	8,000,000	8,000,000	8,000,000	8,000,000	8,000,000	8,000,000
TOTAL GENERAL FUND	710,976,488	720,763,617	735,346,016	750,229,879	765,421,526	780,927,417

Monitoring / Evolution of Performance Measures

Performance measurement is the process of collecting, analyzing and reporting information regarding the performance of a system or component. There are currently a number of processes used by the City in collecting and reporting on a myriad of measures.

The LTFP focuses on the collection and standardization of pertinent measures for the assessment and evaluation of the identified processes and strategies of this plan. Currently, the City uses the following means for the generation of performance parameters:

- Monthly Operational Analysis
- Monthly Financial Economic Analysis
- Urban Analytics and Innovation
- 311 Call Center

Monthly Operational Analysis

On a monthly basis, the Office of Budget and Management develops and standardizes procedures and methods to improve and continuously monitor the efficiency and effectiveness of assigned functions. Workload is continuously assessed for improvement opportunities.

Funding gaps are identified and status reports prepared and presented to the Administration for review and decision making. The completed LTFP will be the first step in satisfying OBM's Financial Goal of developing a comprehensive Fiscal Policy.

Monthly Financial Economic Analysis

The Office of Budget and Management tracks and reports the status of financial and economic indicators for the City of Cleveland on a monthly basis to help facilitate positive change. This is accomplished by publishing accurate, reliable, and timely data at the municipal and regional level. The strength and weaknesses and forecast risks are also detailed so management can make informed decisions.

311 Call Center

Residents are able to call 311 for non-emergency complaints, and receive immediate assistance or be assigned a complaint number. 311 is available 24 hours a day, 7 days a week.

The 311 solution creates a customer service oriented government which:

- Provides improved accessibility and service to citizens.
- Provides improved support to city council and administration departments/ divisions in their efforts to deliver service to citizens.
- Establishes priorities/policies in response to citizen and departmental needs.
- Allows the City to distribute accurate uniform information while maintaining a permanent record of citizen inquiries.

While there is generally no rule concerning the number of performance measures required in an organization, it is agreed that good performance measures, based on data, provide numeric descriptions and that tell a story about whether or not objectives and goals are being achieved.

The Budget Office is currently beginning a process, as part of the LTFP, requiring Department requests to be linked to performance measures to better understand what results or improvements can be expected.

Conclusion

The fundamental objectives of the City of Cleveland's LTFP processes are to understand and to respond proactively to our internal and external financial environment, and be as prepared as possible to deal with the unexpected.

The LTFP is an important element in the city's long-term growth and operating blueprint. We believe that the processes, goals, and strategies introduced here will help reduce the effects of the normal cyclical fluctuations in city revenues and expenses, thereby ensuring that we can sustain essential city services and pay for growth-related requirements.

This initial plan is meant to be a realistic communications vehicle for city administrators, policy makers, and staff for the delivery of future financial strategies on behalf of the community.

This plan, going forward, will be reviewed and revised on an annual basis and updated accordingly as a result of direct changes in the financial status, socio economic environment, or internal factors of the City.



I. Capital Improvement Questions and Answers

What is a Capital Improvement Program?

A capital improvement program forecasts a community's infrastructure, facility and equipment needs, and creates a strategy for funding and implementing projects designed to address those needs.

What are Capital Projects?

Capital projects are the "bricks and mortar" portion for the development and revitalization of Cleveland. Capital projects include public assets ranging from roads and parks to police squad cars and information technology. Capital projects provide a public benefit and have a useful life of many years.

The projects implemented by the Capital Improvement Program will shape the physical landscape of Cleveland for generations, and will play an important role in the City's long-term ability to deliver the critical services necessary for attracting private investment and making Cleveland a vital, vibrant and connected city.

Does the City's Capital Improvement Plan impact the Operating Budget?

No. The Capital Budget funds major improvements to City facilities, infrastructure and equipment and is based on the needs identified by the three year Capital Improvement Plan. The Capital Budget is funded through debt issuance, Restricted Income Tax funds and grants. The City's Operating Budget covers day-to-day expenses and expenses related to delivery of service. Further, because Capital Budgets operate based upon the length of a project this results in multi-year budgeting, as opposed to the Operating Budget which is appropriated on an annual basis.

How Does the City Prioritize Capital Projects?

A Capital Planning Committee reviews all potential capital projects, with a particular focus on projects proposed for the upcoming year. The Capital Planning Committee is led by the Chief Operating Officer and includes the:

- Chief of Integrated Development;
- City Planning Director;
- Director of Mayor's Office of Capital Projects;
- Finance Director
- Capital Budget Manager;
- Director of Sustainability

The Committee uses financial forecasts provided by the Department of Finance to determine how much funding is likely to be available in each of the five years included in the Plan.

Capital project requests are evaluated based primarily on their consistency with the Citywide Plan and their potential for making Cleveland a safer, healthier and more economically vibrant community. While the City has created comprehensive planning documents in the past, the Connecting Cleveland 2020 Citywide Plan adopted in 2007 was the first plan that had a direct and controlling influence on the City's Capital Budget. This allowed the City to strategically invest its limited capital dollars, rather than making funding decisions on a year-to-year or even a project-by-project basis.

When completed, the first draft of the Capital Plan is presented for review to the City Planning Commission, City Council and Cleveland's citizens. Suggestions received from the



community are then used to create a final draft that addresses the City's capital needs and reflects the priorities of Cleveland's citizens and businesses.

If a project is included in the Capital Improvement Plan, is it guaranteed that the project will be funded in the year that it is listed?

Projects listed in the first year of the Capital Plan are adopted as part of that year's Capital Budget

The inclusion of a project in later years signifies that there is a need for the project; however, these later year projects are less certain of receiving funding in their respective scheduled years. As discussed below in the section "Bond Capacity and the Three Year Capital/Improvement Program," projects listed in the years 2022-2024 have about a one out of three chance of receiving funding in the year for which they are listed.

Does the City have to raise taxes in order to implement the Capital Improvement Plan?

No. The Capital Improvement Program utilizes a combination of existing City resources and the issuance of general obligation and revenue bonds to fund capital projects. The City's investment is then used to leverage additional resources from the state and federal governments, as well as from private sources. The Capital Improvement Program works closely with the Department of Finance to create a Capital Budget that is conducive to the City's long-term financial stability.

How does the City ensure that projects will be implemented on time and within budget?

The Mayor's Office provides city departments and partner agencies with assistance in order to ensure that capital projects are completed on time, within budget and in compliance with all applicable laws and regulations. One major goal of the capital improvement program is to make the City of Cleveland a more responsive partner to contractors, ultimately leading to lower project bids and saving taxpayer dollars.

II. GIS and the Capital Improvement Program

The Capital Improvement Program is fully integrated with the City's Geographic Information System, or GIS. GIS is a tool that allows users to view project information on a map, and to look at a project in relation to additional projects planned for the same area. Users are able to view the projects that are planned for each of the next three years.

The City's GIS system is accessible online to Cleveland citizens and businesses. In the online GIS version of the Capital Improvement Program, users are able to "zoom in" to see the capital projects planned for their neighborhood or even their block. By clicking on a specific project, users will be able to view a project description, including a breakdown of the project's funding sources and contact information for the project's manager.

GIS also allows the City to facilitate the coordination of capital projects among divisions and departments. For example, if the Mayor's Office of Capital Projects is planning on reconstructing a street in 2020 and the Division of Water is planning a project for the same street in 2021, the two divisions may be able to do all work at the same time, ensuring that the street is excavated only once. This will save taxpayer dollars and reduce the disruption of daily life for nearby residents.

III. General Obligation Bond Capacity

In creating a Capital Improvement Program, the needs of the City must be balanced with available dollars.



Legal Limitations on General Obligation Bond Capacity

State laws restrict municipalities from incurring debt that is not voted on and approved by the residents of the municipalities. Without voter approval, property owners may not be taxed more than 10 mills (the "inside millage"). The Ten Mill maximum amount is allocated to a number of overlapping taxing subdivisions pursuant to a statutory formula. In summary, the requirements for using this "inside millage" include:

- Ad valorem property taxes for the payment of debt service on all unvoted debt of the combined overlapping subdivisions (city, county, schools, library, RTA) cannot exceed 10 mills;
- 10 mills is the maximum aggregate millage that can be levied without voter approval on any single piece of property;
- Only the City, County, and the various school Districts (Cleveland, Shaker and Berea) can levy ad valorem property taxes within the 10 mill limit;
- 10 Mill is calculated for the year in which the debt service for all the overlapping jurisdictions is highest;
- It is calculated by dividing the debt service needed in a year for the jurisdiction into the assessed valuation of the jurisdiction.
- There are two factors affecting the City's ability to issue general obligation bond debt: 1) The amount of combined debt which has been issued by the overlapping jurisdictions, primarily the City; and 2) The assessed valuation of the City.

Bond Capacity and the Three Year Capital Improvements Program

Our Finance Department is conservatively advising that recent events may limit the City's general obligation bond capacity in the years 2016-2030 to an annual range of \$50 million.

However, our multi-year Capital Improvement Program shows the following project needs in future years of the Plan:

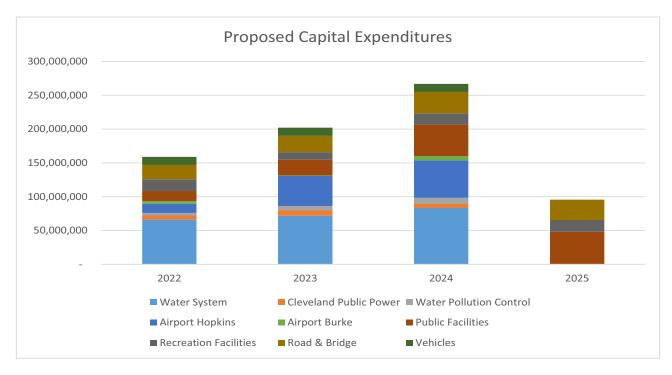
- \$94 million in year 2024;
- \$95 million in year 2025;
- \$65 million in year 2026; and

We are showing these higher totals in our plan for several reasons.

State and Federal Stimulus Moneys: We do not think we have seen the last of federal and state injections of stimulus moneys. Assuming these opportunities arise, we want to be ready to respond with well-conceived, shovel-ready projects. We will have to take some risks in paying for designs of projects for which construction funding is not yet assured, but we believe such risks are appropriate in the impending five-year economy.

Proposed Capital Expenditures

	2022	2023	2024	2025	4 Year Total
Water System	66,000,000	71,750,000	83,250,000		221,000,000
Cleveland Public Power	6,200,000	8,000,000	6,000,000		20,200,000
Water Pollution Control	3,744,000	6,601,500	9,142,500		19,488,000
Airport Hopkins	13,660,000	44,505,000	55,335,000		113,500,000
Airport Burke	3,985,000	600,000	6,500,000		11,085,000
Public Facilities	14,922,802	23,250,000	46,512,340	48,078,815	132,763,957
Recreation Facilities	17,330,091	11,300,000	16,832,000	17,550,000	63,012,091
Road & Bridge	21,165,424	24,055,754	31,348,465	29,978,885	106,548,528
Vehicles	12,000,000	12,000,000	12,000,000		36,000,000
Total	159,007,317	202,062,254	266,920,305	95,607,700	723,597,576



FUND



The City of Cleveland maintains numerous funds, each with its own specific purpose and revenue sources. The purposes are defined by law and all expenditures must be in accordance with the purpose designated for the specific fund. For operating details see Section II.

PURPOSE

	1 0101 0.2	
Agency	Central Collection Agency for collection of income taxes.	User fees charged to city and suburbs for collection of income tax.
Debt Service	Sinking Fund pays and records transactions involved in debt financing.	Property tax, Restricted Income Tax and interest earnings.
Major Enterprise	Provide water, sewer, electric services and airport facilities.	User fees.
General	Provides for general operating expenses of the city.	State and local taxes, service charges, licenses and permits, and fines.
Internal Service	Telephone Exchange, Motor Vehicle Maintenance, Radio Printing, Storeroom, Sinking Fund, Health Self Insurance, Prescription Self Insurance	User fees (charged to City Divisions) and General Fund Operating transfers to Sinking Fund.
Small Enterprise	Public Auditorium & West Side Market, Cemeteries, Golf, Parking Facilities, East Side Market.	User fees and some General Fund operating transfers.
Special Revenue Restricted Income Tax	Capital improvements and debt service payments.	One-ninth of city income tax collections.
Stadium	Capital Improvements and debt service payments.	Sin tax, service charges, General Fund operating transfer.
Streets	Street maintenance and repair.	State gasoline and automobile license tax, permit fees and operating transfer from the General Fund.
Rainy Day	Reserve for economic downturns and	Excess of revenues over expenditures in

one time obligations.

REVENUE

General Fund.

DEPARTMENTAL DEPARTMENT FUND BUDGET General Fund General Government pp 50-109, pp 136-143 **Municipal Courts** pp 110-135 pp 148-154 Department of Aging Department of Human Resources pp 155-160 Department of Law pp 161-166 pp 167-212 Department of Finance pp 213-240 Department of Public Health Department of Public Safety pp 241-287 Department of Public Works pp 288-324 Department of Community Development pp 325-328 Department of Building and Housing pp 329-341 Department of Economic Development pp 342-345 Non-Departmental pp 346-349 Special Revenue Restricted Income Tax pg 353 Division of Street Construction, Maintenance & pp 354-360 Repair Schools, Recreation & Cultural pg 361 Cleveland Stadium pg 362 Major Enterprise Funds Department of Public Utilities pp 366-403 Department of Port Control pp 404-413 Cemeteries Small Enterprise Funds pp 417-419 Golf pp 420 Parking Facilities pp 421-424 Public Auditorium pp 425-429 West Side Market pp 430-432 Debt Service Fund Sinking Fund Commission pp 435-442 Internal Service Funds Sinking Fund General Operations pp 448-451 Telephone Exchange pp 452-454 Radio pp 455-459 pp 460-466 Motor Vehicle Maintenance Printing & Reproduction pp 467-470 Storeroom & Warehouse pp 471-472 Health Self Insurance Fund pg 473 Prescription Self Insurance Fund pg 474 CCA Income Tax Administration pp 477-482 Agency



CITY OF CLEVELAND FUND STRUCTURE

The fund structure makes it difficult to define the City's budget because each fund has its own budget. Fund Balance is defined as the balance in the fund remaining from all revenues, expenditures and carryover funds that are subject to future appropriation. The City receives no direct benefit i.e. sales tax, business tax from the development of restaurants, hotels and businesses in Greater Cleveland.

				a	EXCESS/ DEFICIENCY) OF		
					REVENUE OVER	BALANCE	
	REVENUE	E	XPENDITURES]	EXPENDITURES	BEGINNING	ENDING
GENERAL FUND							
General Fund	\$ 710,976,488	\$	710,751,206	\$	225,282	\$ 48,314,991	\$ 48,540,273
SPECIAL REVENUE FUNDS							
Street Maint & Construction *	\$ 30,215,005	\$	36,710,322	\$	(6,495,317)	\$ 6,719,439	\$ 224,122
Cleveland Stadium*	14,640,000		14,698,532		(58,532)	23,496,623	\$ 23,438,091
	\$ 44,855,005	\$	51,408,854	\$	(6,553,849)	\$ 30,216,063	\$ 23,662,214
ENTERPRISES							
MAJOR							
Water	\$ 320,305,522	\$	382,188,972	\$	(61,883,450)	\$ 172,392,741	\$ 110,509,291
Water Pollution Control	33,106,275		39,897,595		(6,791,320)	24,616,827	\$ 17,825,507
Cleveland Public Power	220,594,587		220,594,587		-	20,037,136	\$ 20,037,136
Airport-General Operations	173,640,580		173,640,580		-	117,956,187	\$ 117,956,187
	\$ 747,646,964	\$	816,321,734	\$	(68,674,770)	\$ 335,002,891	\$ 266,328,121
SMALL							
Cemeteries*	\$ 1,743,454	\$	1,964,819	\$	(221,365)	\$ 221,366	\$ 1
Golf*	1,262,526		1,408,984		(146,458)	146,459	\$ 1
Parking Facilities*	8,361,242		8,491,717		(130,475)	130,475	\$ 0
Public Auditorium*	3,235,322		3,247,728		(12,406)	12,407	\$ 1
West Side Market*	1,621,529		2,036,069		(414,540)	414,541	\$ 1
	\$ 16,224,073	\$	17,149,317	\$	(925,244)	\$ 925,247	\$ 3
AGENCY FUND							
Central Collection Agency	\$ 13,942,552	\$	14,054,564	\$	(112,012)	\$ 587,038	\$ 475,026
Less: Interfund Subsidies from GF	\$ 23,807,111	\$	23,807,111	\$	-	\$ -	\$ -
NET CITY OF CLEVELAND OPERATING BUDGET FOR 2023	\$ 1,509,837,971	\$	1,585,878,564	\$	(76,040,593)	\$ 415,046,230	\$ 339,005,637
					, ,		

^{*} Includes General Fund Subsidy

This Page intentionally left blank



Summary of Financial Sources and Uses- All Annually Appropriated Funds

							Gove	rn	mental Fund	ls							
			General Fund				Sp	ecia	al Revenue Fur	nd			D	ebt	Service Fund	d	
		2021	2022		2023		2021		2022		2023		2021		2022		2023
		Actual	Unaudited		Budget		Actual		Unaudited		Budget		Actual	l	Jnaudited		Budget
Financial Sources																	
Charges for Services	\$	37,134,745	\$ 33,431,725	\$	36,265,992	\$	263,413	\$	262,889	\$	285,000	\$	-	\$	-	\$	-
Fines, Forfeitures & Settlements		7,430,426	6,545,033		6,247,552		-		-				-		-		-
Grant Revenue		111,272,256	217,935,893		1,916,666		-		-				-		-		-
Licenses & Permits		19,815,851	23,316,528		24,019,907		1,096,279		544,756		895,200		-		-		-
Miscellaneous		46,761,528	28,053,395		28,440,530		755,815		175,289		400		627,411		376,620		376,620
Other Shared Revenue																	
CAT Tax							-		-				-		-		
Property Tax- State Subsidy		3,203,060	3,794,359		3,360,000		-		-				1,668,650		1,974,231		1,950,000
Cigarette & Liquor Tax		858,117	482,517		870,000		-		-				-		-		-
Sin Tax		-	-		-		4,870,011		4,669,484		4,000,000		-		-		-
Casino		10,468,691	11,240,417		12,490,000		-		-				-		-		-
Other		284	58,970		34,500		17,856,629		17,908,353		18,074,405		-		-		-
	\$	14,530,152	\$ 15,576,263	\$	16,754,500	\$	22,726,640	\$	22,577,837	\$	22,074,405		1,668,650	\$	1,974,231	\$	1,950,000
Property Tax	\$	39,078,991	44,868,430	\$	41,980,400		-		-		-		20,358,650	\$	23,243,464	\$	23,581,917
Sale of City Assets		76,722	-				-		-		-		-		-		
State and Local Government Fund	1	29,422,196	31,125,940		31,759,941		-		-		-		-		-		
Transfers In		-	8,542		4,500,000		36,010,803		138,012,612		22,415,000		16,168,857		14,238,955		8,326,050
Income Tax		429,087,088	463,416,303		470,400,000		53,635,886		57,927,038		58,800,000		42,501,652		44,688,360		47,669,401
Investment Income		284,769	8,389,870		8,000,000		70,441		1,678,150		710,000		16,725		693,490		490,000
Other Taxes																	
Admission Tax		11,562,613	17,290,526		17,800,000		-		-		-		-		-		-
Motor Vehicle License Tax		1,738,372	2,476,829		2,400,000		-		-		-		-		-		-
Parking Tax		10,496,987	13,588,985		13,575,000		-		-		-		-		-		-
Electric Excise Tax		-					-		-		-		-		-		-
Hotel Tax		4,906,377	6,663,968		6,900,000		-		-		-		-		-		-
Other	Ś	21,580	15,451 \$ 40,035,759	\$	16,000 40,691,000	Ś	-	Ś	-	Ś	-	Ś	-	Ś	-	\$	-
Premiumn on Bond	Ť	20,723,323	7 40,033,733	Y		ľ	_	,	-	~	_	Ť	_	Y	_	Υ .	_
Proceeds From Sale of Debt					-		-		-		-		-		-		-
Total Financial Sources	\$	763,620,653	\$ 912,703,681	\$	710,976,488	\$	114,559,277	\$	221,178,571	\$	105,180,005	\$	81,341,945	\$	85,215,120	\$	82,393,988
Financial Uses						-						-		_		_	
Salaries and Wages	Ś	338,814,583	\$ 340,425,161	\$	367,272,787	Ś	14,879,379	\$	16,457,674	\$	15,585,468	Ś	-	Ś	-	\$	-
Benefits	ľ	137,101,212	139,642,780	~	149,132,597	Ť	4,691,787	~	4,694,657	~	4,906,626	Ť	_	~	_	Ψ.	_
Other Training and Professional Dues		984,770	1,176,167		2,599,024		-		3,190		.,500,020		-		-		_
Utilities		21,468,682	22,727,977		24,948,822		294,178		329,693		370,832		-		-		_
Contractural Services	1	52,250,835	58,509,309		64,426,277		3,065,738		3,209,217		3,326,186		-				_
Materials & Supplies	1	6,253,453	5,900,849		7,622,094		4,221,261		3,999,257		4,463,405		-		-		-
Maintenance	1	6,700,556	11,380,597		13,841,132		45,835		230,361		63,450		-				_
Claims, Refunds Maintenance		6,086,443	7,713,882		5,803,800		-		1,000		5,000		-		-		-
Interdepartmental Service Charges		27,755,953	27,441,390		29,644,711		3,523,997		4,136,032		3,958,034		-		-		-
Transfers Out	1	67,138,505	376,145,237		45,246,462		45,863,784		48,483,176		51,172,064		222,887		-		-
Capital Outlay	1	16,256,908	7,206,142		213,500		33,514,715		27,081,624		31,620,935		-		-		-
Debt Service			-		-		2,078,290		2,102,114		936,854		75,341,768		82,058,079		86,919,596
Expenditure Recovery	1		330				-		-		-		-		-		
Total Financial Uses	\$	680,811,900	\$ 998,269,821	\$	710,751,206	\$	112,178,964	\$	110,727,995	\$	116,408,854	\$	75,564,655	\$	82,058,079	\$	86,919,596
Decertifications		5,425,262	2,132,103				98,444		285,197		_		_		_		-
Change in Receivables		-, .23,232	-,102,100		-		-		-		-		-		-		-
Beginning Balance	Ś	43,515,012	\$ 131,749,027	\$	48,314,990	\$	78,069,856	\$	80,593,883	ς.	191,329,656	\$	29,088,277	\$	34,865,567	¢	38,022,608
Ending Balance	\$	131,749,027	\$ 48,314,990	\$	48,540,272	\$	80,593,883				180,100,807		34,865,567				33,497,000
Change in Balance	\$	88,234,015	\$ 48,314,990		225,282	\$	2,524,027		110,735,773			\$	5,777,290	\$			(4,525,608)
	٦				,	۶		۶		Ş		Ş		Ş		Ş	
% Change		202.8%	-63.3%		0.5%		3.2%		137.4%		-5.9%		19.9%		9.1%		-11.9%

252,504 13,008 20,306,566 16,913,386 8,545,700			Proprieta	ary Funds					Fidu	ciary Fund	d		Total	
Actual Unaudited Budget Actual Unaudited Engage Engage Color Color Color C		Enterprise Funds		Int	ernal Service Fu	nds			Ag	ency Fund			All Funds	
Actual Unaudited Budget Actual Unaudited Actual Unaudit	2021	2022	2023	2021	2022	2023		2021			2023	2021	2022	2023
68,546,431 681,431,240 5 725,645,688 \$101,768,516 \$103,839,509 \$121,143,700 \$	Actual	Unaudited	Budget		Unaudited	Budget		Actual	U	naudited	Budget	Actual	Unaudited	Budget
252,504 11,088						_								
25,504 15,098 8,745,700 1.320,000 1.	696,546,431	\$ 681,493,240	\$ 725,645,688	\$ 101,768,536	\$ 103.839.509	\$ 121,143,700	Ś	-	Ś	-		\$ 835,713,125	\$ 819.027.363	\$ 883,340,380
20.366,626			, ,	-	-	-	II '	-						6,247,552
823,788			8.545.700	_		_		-						10,462,366
22,592,437 19,714,974 22,402,252 40,999,704 44,435,517 48,412,602 3,324,661 2,850,291 3,572,864 115,061,556 95,606,086 103,205 1.006,000				-				-						26,235,107
				40,999,704	44,435,517	48,412,602		3,324,661		2,850,291	3,572,864			103,205,268
\$\begin{array}{c c c c c c c c c c c c c c c c c c c		-		, ,		, ,						, ,		
\$\begin{array}{c c c c c c c c c c c c c c c c c c c	-		-	-	-	-		-		-			-	-
	-	-	-	-	2,475	-		-		-		4,871,710	5,771,065	5,310,000
10,468,691 11,240,417 12,490 12,173,673 13,108 13,179,67323 13,108 13,179,67323 13,108 13,179,67323 13,108 13,179,67323 13,108 13,179,67323 13,108 13,179,67323 13,108 13,179,67323 13,108 13,179,67323 13,108 13,179,67323 13,108 13,179,67323 13,108 13,179,67323 13,108 13,179,67323 13,108 13,179,67323 13,108 13,179,67323 13,108 13,179,67323 13,108 13,179,67323 13,108 13,179,67323 13,179,779,179,150 13,179,179,179,179,179,179,179,179,179,179	-	-	-	-	-	-		-		-		858,117	482,517	870,000
\$\begin{array}{c c c c c c c c c c c c c c c c c c c	-	-	-	-	-	-		-		-		4,870,011	4,669,484	4,000,000
\$ - \$ - \$ - \$ - \$ - \$ - \$ - \$ - \$ - \$ -	-	-	-	-	-	-		-		-		10,468,691	11,240,417	12,490,000
\$\begin{array}{c c c c c c c c c c c c c c c c c c c	-	-	-	-	-	-						17,856,913	17,967,323	18,108,905
1,036,565	\$ -	\$ -	\$ -	\$ -	\$ 2,475	\$ -	\$	-	\$	-	\$ -	\$ 38,925,442	\$ 40,130,806	\$ 40,778,905
1,036,565														
2,815,000 4,023,129 5,052,536 713,819 616,992 731,308 7,070,000 6,650,000 10,369,688 552,294,625 572,681,701 587,239 55,708,479 156,900,230 41,024 7,070,000 6,650,000 10,369,688 7,070,000 6,650,000 10,369,688 52,294,625 572,681,701 587,239 862,413 21,828,924 21,529 11,520,533,831 10,541,541,541,541,541,541,541,541,541,541	-	\$ -	\$ -	\$ -	\$ -	\$ -	\$	-	\$	-		\$ 59,437,641	\$ 68,111,894	\$ 65,562,317
2,815,000	1,036,565	496,350	490,000	-	-	-	ll .	-		-		1,113,287	496,350	490,000
	-	-		-	-	-		-		-		29,422,196	31,125,940	31,759,941
472,443 10,496,679 12,297,520 10,141 234,904 32,000 7,894 335,831 862,413 21,828,924 21,529	2,815,000	4,023,129	5,052,536	713,819	616,992	731,308	ll .	-		-				41,024,894
	-			-				7,070,000		6,650,000	10,369,688	532,294,626	572,681,701	587,239,089
267,938	472,443	10,496,679	12,297,520	10,141	234,904	32,000		7,894		335,831		862,413	21,828,924	21,529,520
267,938														
267,938	-					-		-		-	-	11,562,613	17,290,526	17,800,000
5,951,222 5,935,132 6,000,000	-			-	-	-		-		-	-	1,738,372	2,476,829	2,400,000
(5,235,850) (5,231,787)	267,938	429,221	448,800	-	-	-		-		-	-	10,764,925	14,018,206	14,023,800
(5,235,850) (5,231,787)	5,951,222	5,935,132	6,000,000	-	-	-		-		-	-			6,000,000
\$ 983,310 \$ 1,132,566 \$ 6,448,800 \$ - \$ - \$ - \$ - \$ - \$ - \$ - \$ - \$ - \$	-	-	-	-	-	-		-		-	-			6,900,000
\$ 745,829,104 \$ 735,638,831 \$ 782,202,496 \$ 143,492,200 \$ 149,129,397 \$ 170,319,610 \$ 10,402,555 \$ 9,836,122 \$ 13,942,552 \$ 1,859,245,734 \$ 2,113,701,722 \$ 1,865,015 \$ 126,237,571 \$ 120,843,927 \$ 141,407,391 \$ 6,637,362 \$ 7,567,648 \$ 5,113,330 \$ 4,832,677 \$ 6,526,865 \$ 491,859,218 \$ 489,196,801 \$ 1,418,993 \$ 8,054 \$ 7,071 \$ 37,450 \$ 15,741 \$ 16,562 \$ 38,700 \$ 1,603,883 \$ 2,074,040 \$ 39,824,098 \$ 40,552,151 \$ 48,187,651 \$ 10,542,214 \$ 10,993,086 \$ 12,626,375 \$ 164,371 \$ 170,537 \$ 206,000 \$ 72,293,543 \$ 74,773,444 \$ 49,175,487 \$ 66,754,027 \$ 73,916,215 \$ 8,999,094 \$ 8,674,574 \$ 10,107,375 \$ 1,242,130 \$ 1,434,212 \$ 2,300,000 \$ 114,733,284 \$ 138,581,339 \$ 155,515,071 \$ 162,336,356 \$ 188,055,984 \$ 12,753,089 \$ 16,721,042 \$ 16,242,429 \$ 171,025 \$ 240,545 \$ 431,200 \$ 178,913,899 \$ 189,198,049 \$ 34,042,866 \$ 37,532,334 \$ 45,255,171 \$ 3,778,330 \$ 3,148,450 \$ 3,679,328 \$ 156,252 \$ 149,576 \$ 369,850 \$ 44,723,839 \$ 52,441,318 \$ 13,660,583 \$ 13,214,706 \$ 13,656,438 \$ 101,513,487 \$ 102,957,572 \$ 112,618,096 \$ 560,176 \$ 581,930 \$ 565,886 \$ 121,820,689 \$ 124,469,090 \$ 38,281,714 \$ 37,694,958 \$ 42,746,560 \$ 187,400 \$ 193,446 \$ 236,466 \$ 711,046 \$ 783,071 \$ 826,913 \$ 70,460,110 \$ 70,248,897 \$ 79,157 \$ 15,705 \$ 10,000 \$ 2,857,281 \$ 729,394 \$ 2,570,000 \$ - \$ 10,000 \$ 130,873,234 \$ 125,356,034 \$ 125,356,				-	-	-		-		-	-			16,000
\$ 126,237,571 \$ 120,843,927 \$ 141,407,391 \$ 6,814,355 \$ 6,637,362 \$ 7,567,648 \$ 5,113,330 \$ 4,832,677 \$ 6,526,865 \$ 491,859,218 \$ 489,196,801 \$ 46,913,842 45,905,428 54,125,173 2,749,246 2,618,765 3,217,976 15,741 16,562 38,700 1,603,883 2,074,040 39,824,098 40,552,151 48,187,651 10,542,214 10,993,086 12,626,375 164,371 170,537 206,000 72,293,543 74,773,444 49,175,487 66,754,027 73,916,215 8,999,094 8,674,574 10,107,375 1,242,130 1,434,212 2,300,000 114,733,284 138,581,339 155,515,071 162,336,356 188,055,984 12,753,089 16,721,042 16,242,429 171,025 240,545 431,200 178,913,899 189,198,049 34,042,866 37,532,334 45,255,171 3,778,330 3,148,450 3,679,328 156,252 149,576 369,850 44,723,839 52,441,318 13,660,583 13,214,706 13,656,438 101,513,487 102,957,572 112,618,096 560,176 581,930 565,886 121,820,689 124,469,090 38,281,714 37,694,958 42,746,560 187,400 193,446 236,466 711,046 783,071 826,913 70,460,110 70,248,897 79,157 15,705 - 10,000 128,872,324 125,356,034	\$ 983,310	\$ 1,132,566	\$ 6,448,800	\$ -	\$ -	\$ -	\$	-	\$	-	\$ -	\$ 29,709,239	\$ 41,168,325	\$ 47,139,800
\$ 126,237,571 \$ 120,843,927 \$ 141,407,391 \$ 6,814,355 \$ 6,637,362 \$ 7,567,648 \$ 5,113,330 \$ 4,832,677 \$ 6,526,865 \$ 491,859,218 \$ 489,196,801 \$ 46,913,842 45,905,428 54,125,173 2,749,246 2,618,765 3,217,976 15,741 16,562 38,700 1,603,883 2,074,040 39,824,098 40,552,151 48,187,651 10,542,214 10,993,086 12,626,375 164,371 170,537 206,000 72,293,543 74,773,444 49,175,487 66,754,027 73,916,215 8,999,094 8,674,574 10,107,375 1,242,130 1,434,212 2,300,000 114,733,284 138,581,339 155,515,071 162,336,356 188,055,984 12,753,089 16,721,042 16,242,429 171,025 240,545 431,200 178,913,899 189,198,049 34,042,866 37,532,334 45,255,171 3,778,330 3,148,450 3,679,328 156,252 149,576 369,850 44,723,839 52,441,318 13,660,583 13,214,706 13,656,438 101,513,487 102,957,572 112,618,096 560,176 581,930 565,886 121,820,689 124,469,090 38,281,714 37,694,958 42,746,560 187,400 193,446 236,466 711,046 783,071 826,913 70,460,110 70,248,897 79,157 15,705 - 10,000 128,872,324 125,356,034				-	-	-		-		-	-	-	-	-
\$ 126,237,571 \$ 120,843,927 \$ 141,407,391 \$ 6,814,355 \$ 6,637,362 \$ 7,567,648 \$ 5,113,330 \$ 4,832,677 \$ 6,526,865 \$ 491,859,218 \$ 489,196,801 \$ 46,913,842 45,905,428 54,125,173 2,749,246 2,618,765 3,217,976 15,741 16,562 38,700 1,603,883 2,074,040 39,824,098 40,552,151 48,187,651 10,542,214 10,993,086 12,626,375 164,371 170,537 206,000 72,293,543 74,773,444 49,175,487 66,754,027 73,916,215 8,999,094 8,674,574 10,107,375 1,242,130 1,434,212 2,300,000 114,733,284 138,581,339 155,515,071 162,336,356 188,055,984 12,753,089 16,721,042 16,242,429 171,025 240,545 431,200 178,913,899 189,198,049 34,042,866 37,532,334 45,255,171 3,778,330 3,148,450 3,679,328 156,252 149,576 369,850 44,723,839 52,441,318 13,660,583 13,214,706 13,656,438 101,513,487 102,957,572 112,618,096 560,176 581,930 565,886 121,820,689 124,469,090 38,281,714 37,694,958 42,746,560 187,400 193,446 236,466 711,046 783,071 826,913 70,460,110 70,248,897 79,157 15,705 - 10,000 128,872,324 125,356,034				-	-	-		-		-	-	-	-	-
46,913,842 45,905,428 54,125,173 2,749,246 2,618,765 3,217,976 1,877,767 1,751,309 2,779,150 193,333,854 194,612,939 595,318 871,050 1,418,993 8,054 7,071 37,450 15,741 16,562 38,700 1,603,883 2,074,040 39,824,098 40,552,151 48,187,651 10,542,214 10,993,086 12,626,375 164,371 170,537 206,000 72,293,543 74,773,444 49,175,487 66,754,027 73,916,215 8,999,094 8,674,574 10,107,375 1,242,130 1,434,212 2,300,000 114,733,284 138,581,339 155,151,071 162,336,356 188,055,984 12,753,089 16,721,042 16,242,429 171,025 240,545 431,200 178,913,899 189,188,049 34,042,866 37,532,334 45,255,171 3,778,330 3,148,450 3,679,328 156,252 149,576 369,850 44,723,839 52,441,318 13,660,583 13,214,706 13,656,438 101,513,487 102,957,572 112,618,096 560,176 581,930 565,886 121,820,689 <	\$ 745,829,104	\$ 735,638,831	\$ 782,202,496	\$ 143,492,200	\$ 149,129,397	\$ 170,319,610	\$ 1	.0,402,555	\$	9,836,122	\$ 13,942,552	\$ 1,859,245,734	\$ 2,113,701,722	\$ 1,865,015,139
46,913,842 45,905,428 54,125,173 2,749,246 2,618,765 3,217,976 1,877,767 1,751,309 2,779,150 193,333,854 194,612,939 595,318 871,050 1,418,993 8,054 7,071 37,450 15,741 16,562 38,700 1,603,883 2,074,040 39,824,098 40,552,151 48,187,651 10,542,214 10,993,086 12,626,375 164,371 170,537 206,000 72,293,543 74,773,444 49,175,487 66,754,027 73,916,215 8,999,094 8,674,574 10,107,375 1,242,130 1,434,212 2,300,000 114,733,284 138,581,339 155,515,071 162,336,356 188,055,984 12,753,089 16,721,042 16,242,429 171,025 240,545 431,200 178,913,899 189,198,049 34,042,866 37,532,334 45,255,171 3,778,330 3,148,450 3,679,328 156,252 149,576 369,850 44,723,839 52,441,318 13,660,583 13,214,706 13,656,438 101,513,487 102,957,572 112,618,096 560,176 581,930 565,886 121,820,689 <														
46,913,842 45,905,428 54,125,173 2,749,246 2,618,765 3,217,976 1,877,767 1,751,309 2,779,150 193,333,854 194,612,939 595,318 871,050 1,418,993 8,054 7,071 37,450 15,741 16,562 38,700 1,603,883 2,074,040 39,824,098 40,552,151 48,187,651 10,542,214 10,993,086 12,626,375 164,371 170,537 206,000 72,293,543 74,773,444 49,175,487 66,754,027 73,916,215 8,999,094 8,674,574 10,107,375 1,242,130 1,434,212 2,300,000 114,733,284 138,581,339 155,515,071 162,336,356 188,055,984 12,753,089 16,721,042 16,242,429 171,025 240,545 431,200 178,913,899 189,198,049 34,042,866 37,532,334 45,255,171 3,778,330 3,148,450 3,679,328 156,252 149,576 369,850 44,723,839 52,441,318 13,660,583 13,214,706 13,656,438 101,513,487 102,957,572 112,618,096 560,176 581,930 565,886 121,820,689 <														
595,318 871,050 1,418,993 8,054 7,071 37,450 15,741 16,562 38,700 1,603,883 2,074,040 39,824,098 40,552,151 48,187,651 10,542,214 10,993,086 12,626,375 164,371 170,537 206,000 72,293,543 74,773,444 49,175,487 66,754,027 73,916,215 8,999,094 8,674,574 10,107,375 1,242,130 1,434,212 2,300,000 114,733,284 138,581,339 155,515,071 162,336,356 188,055,984 12,753,089 16,721,042 16,242,429 171,025 240,545 431,200 178,913,899 189,198,049 34,042,866 37,532,334 45,255,171 3,778,330 3,148,450 3,679,328 156,252 149,576 369,850 44,723,839 52,441,318 13,660,583 13,214,706 13,656,438 101,513,487 102,957,572 112,618,096 560,176 581,930 565,886 121,820,689 124,469,090 38,281,714 37,694,958 42,746,560 187,400 193,446	\$ 126,237,571	\$ 120,843,927	\$ 141,407,391	\$ 6,814,355	\$ 6,637,362	\$ 7,567,648	\$	5,113,330	\$	4,832,677	\$ 6,526,865	\$ 491,859,218	\$ 489,196,801	
39,824,098 40,552,151 48,187,651 10,542,214 10,993,086 12,626,375 164,371 170,537 206,000 72,293,543 74,773,444 49,175,487 66,754,027 73,916,215 8,999,094 8,674,574 10,107,375 1,242,130 1,343,212 2,300,000 114,733,284 138,581,339 155,515,071 162,336,356 188,055,984 12,753,089 16,721,042 16,242,429 171,025 240,545 431,200 178,913,899 189,198,049 34,042,866 37,532,334 45,255,171 3,778,330 3,148,450 3,679,328 156,525 149,576 369,850 44,723,839 52,441,318 13,660,583 13,214,706 13,656,438 101,513,487 102,957,572 112,618,096 560,176 581,930 565,886 121,820,689 124,469,090 38,281,714 37,694,958 42,746,560 187,400 193,446 236,466 711,046 783,071 826,913 70,460,110 70,488,897 79,157 15,705 - - - 113,304,333 424,644,118 78,244,330 90,338,874 89,920,000	46,913,842	45,905,428	54,125,173	2,749,246	2,618,765	3,217,976		1,877,767		1,751,309	2,779,150	193,333,854	194,612,939	
49,175,487 66,754,027 73,916,215 8,999,094 8,674,574 10,107,375 1,242,130 1,434,212 2,300,000 114,733,284 138,581,339 155,515,071 162,336,356 188,055,984 12,753,089 16,721,042 16,242,429 171,025 240,545 431,200 178,913,899 189,198,049 34,042,866 37,532,334 45,255,171 3,778,330 3,148,450 3,679,328 156,252 149,576 369,850 44,723,839 52,441,318 13,660,583 13,214,706 13,656,438 101,513,487 102,957,572 112,618,096 560,176 581,930 568,866 121,820,689 124,469,090 38,281,714 37,694,958 42,746,560 187,400 193,446 236,466 711,046 783,071 826,913 70,460,110 70,248,897 79,157 15,705 - - - 113,304,333 424,644,118 78,244,330 90,338,874 89,920,000 2,857,281 729,394 2,570,000 - - 10,000 130,873,234 125,356,034	595,318	871,050	1,418,993	8,054	7,071	37,450	ll .	15,741		16,562	38,700	1,603,883	2,074,040	
155,515,071 162,336,356 188,055,984 12,753,089 16,721,042 16,242,429 171,025 240,545 431,200 178,913,899 189,198,049 34,042,866 37,532,334 45,255,171 3,778,330 3,148,450 3,679,328 156,252 149,576 369,850 44,723,839 52,441,318 13,660,583 13,214,706 13,656,438 101,513,487 102,957,572 112,618,096 560,176 581,930 565,886 121,820,689 124,469,090 38,281,714 37,694,958 42,746,560 187,400 193,446 236,466 711,046 783,071 826,913 70,460,110 70,248,897 78,244,330 90,338,874 89,920,000 2,857,281 729,394 2,570,000 - - 10,000 130,873,234 125,356,034	39,824,098	40,552,151	48,187,651	10,542,214	10,993,086	12,626,375		164,371		170,537	206,000	72,293,543	74,773,444	
34,042,866 37,532,334 45,255,171 3,778,330 3,148,450 3,679,328 156,252 149,576 369,850 44,723,839 52,441,318 13,660,583 13,214,706 13,656,438 101,513,487 102,957,572 112,618,096 560,176 581,930 565,886 121,820,689 124,469,090 38,281,714 37,694,958 42,746,560 187,400 193,446 236,466 711,046 783,071 826,913 70,460,110 70,248,897 78,244,330 90,338,874 89,920,000 2,857,281 729,394 2,570,000 - - 10,000 130,873,234 125,356,034	49,175,487	66,754,027	73,916,215	8,999,094	8,674,574	10,107,375	ll .	1,242,130		1,434,212	2,300,000	114,733,284	138,581,339	
13,666,583 13,214,706 13,656,438 101,513,487 102,957,572 112,618,096 560,176 581,930 565,886 121,820,689 124,469,090 38,281,714 37,694,958 42,746,560 187,400 193,446 236,466 711,046 783,071 826,913 70,460,110 70,248,897 79,157 15,705 - - - 113,304,333 424,644,118 78,244,330 90,338,874 89,920,000 2,857,281 729,394 2,570,000 - - 10,000 130,873,234 125,356,034	155,515,071	162,336,356	188,055,984	12,753,089	16,721,042	16,242,429	ll .	171,025		240,545	431,200	178,913,899	189,198,049	
38,281,714 37,694,958 42,746,560 187,400 193,446 236,466 711,046 783,071 826,913 70,460,110 70,248,897 79,157 15,705 - - - 113,304,333 424,644,118 78,244,330 90,338,874 89,920,000 2,857,281 729,394 2,570,000 - - 10,000 130,873,234 125,356,034	34,042,866	37,532,334	45,255,171	3,778,330	3,148,450	3,679,328	ll .	156,252		149,576	369,850	44,723,839	52,441,318	
79,157 15,705 - - - 113,304,333 424,644,118 78,244,330 90,338,874 89,920,000 2,857,281 729,394 2,570,000 - - 10,000 130,873,234 125,356,034	13,660,583	13,214,706	13,656,438	101,513,487	102,957,572	112,618,096		560,176		581,930	565,886	121,820,689	124,469,090	
78,244,330 90,338,874 89,920,000 2,857,281 729,394 2,570,000 10,000 130,873,234 125,356,034			42,746,560	187,400	193,446	236,466		711,046		783,071	826,913			
			-					-		-				
1 146 921 155 143 718 825 153 112 934	78,244,330	90,338,874	89,920,000	2,857,281	729,394	2,570,000	ll .	-		-	10,000	130,873,234	125,356,034	
	146,921,155	143,718,825	153,112,934	-	-	-		-		-	-	224,341,213	227,879,018	240,969,384
330		-		-		-		-		-	-	_		-
\$ 729,491,192 \$ 759,778,341 \$ 851,802,510 \$ 150,202,550 \$ 152,680,762 \$ 168,903,143 \$ 10,011,838 \$ 9,960,419 \$ 14,054,564 \$ 1,758,261,099 \$ 2,113,475,417 \$ 1,948,839	\$ 729,491,192	\$ 759,778,341	\$ 851,802,510	\$ 150,202,550	\$ 152,680,762	\$ 168,903,143	\$ 1	0,011,838	\$	9,960,419	\$ 14,054,564	\$ 1,758,261,099	\$ 2,113,475,417	\$ 1,948,839,873
												-	-	-
649,726 2,613,740 - 11,792 97,634 - 839 5,136 - 6,186,063 5,133,810			-	11,792	97,634	-		839		5,136	-			-
4,228,920 (1,137,449) 4,228,920 (1,137,449)	4,228,920	(1,137,449)	-	-	-	-		-		-	-	4,228,920	(1,137,449)	-
												-	-	-
\$ 338,636,885 \$ 359,848,628 \$ 337,185,409 \$ \$ 33,216,911 \$ 26,523,302 \$ 23,069,571 \$ \$ 314,642 \$ 706,198 \$ 587,037 \$ \$ 522,841,583 \$ 634,286,605 \$ 638,509	\$ 338,636,885	\$ 359,848,628	\$ 337,185,409	\$ 33,216,911	\$ 26,523,302	\$ 23,069,571	\$	314,642	\$	706,198	\$ 587,037	\$ 522,841,583	\$ 634,286,605	\$ 638,509,271
							\$			587,037			\$ 638,509,271	
	\$ 21,211,743									(119,161)				
	6.3%		-20.6%	-20.2%	-13.0%	6.1%		124.4%		-16.9%	-19.1%	336.4%		-50.9%



OFFICIAL CERTIFICATE OF ESTIMATED RESOURCES

Form Prescribed by the Bureau of Inspection and Supervision of Public Offices. County Auditor's Form No. 32A

AMENDED OFFICIAL CERTIFICATE OF ESTIMATED RESOURCES

Based on 91.57% current & delinquent collection of current levy for previous tax year $\,$

Fund	Unencumbered Balance, Jan. 1, 2023	General Property Tax	Local Government	Other Sources	Total
General Fund	\$48,314,990.69	\$42,003,516.00	\$31,759,940.73	633,961,145.27	\$756,039,592.69
Fire Pension	-	1,625,943.00	=	=	1,625,943.00
Police Pension	-	1,625,943.00	-	-	1,625,943.00
Total General Fund	48,314,990.69	45,255,402.00	31,759,940.73	\$633,961,145.27	759,291,478.69
Restricted Income Tax	5,281,356.12	-	-	59,200,000.00	64,481,356.12
Schools Rec & Cult Activities	-	-	-	1,125,000.00	1,125,000.00
Rainy Day Fund	65,832,235.38	-	-	-	65,832,235.38
Payroll Reserve Fund	90,000,000.00	-	-	-	90,000,000.00
Street Construction, Mtc & Repair	6,719,439.42	-	=	30,215,005.00	36,934,444.42
Cleveland Stadium	23,496,623.25	-	-	14,640,000.00	38,136,623.25
Debt Service	38,022,611.70	23,821,540.00	_	58,572,448.00	120,416,599.70
Utilities Administration	1,218,902.52	-	=	9,407,428.00	10,626,330.52
Utilities Radio Communications	687,534.59	-	-	5,564,702.00	6,252,236.59
Utilities Fiscal Control	38,366.67	-	_	8,924,031.00	8,962,397.67
Water	172,392,741.45	-	_	320,305,522.00	492,698,263.45
Water Pollution Control	24,616,826.59	-	-	33,106,275.00	57,723,101.59
Cleveland Public Power	20,037,135.86	-	=	220,594,587.00	240,631,722.86
Airport Operations	117,956,187.03	-	-	173,640,580.00	291,596,767.03
Cemetery	221,365.55	-	-	1,743,454.00	1,964,819.55
Golf	146,458.94	-	-	1,262,526.00	1,408,984.94
Parking Facilities	130,475.39	-	-	8,361,242.00	8,491,717.39
Public Auditorium	12,406.99	-	-	3,235,322.00	3,247,728.99
West Side Market	414,540.62	-	-	1,621,529.00	2,036,069.62
Sinking Fund General Operations	236,292.11	-	-	781,308.00	1,017,600.11
Telephone Exchange	754,139.42	-	_	15,688,743.00	16,442,882.42
Health Self Insurance Fund	11,841,976.60	-	-	99,690,182.00	111,532,158.60
Prescription Self Insurance Fund	2,724,724.18	-	_	20,917,518.00	23,642,242.18
Motor Vehicle Maintenance	6,577,313.95	-	-	24,271,848.00	30,849,161.95
Printing	247,189.56	-	_	2,797,445.00	3,044,634.56
Storeroom	398.94	-	-	607,864.00	608,262.94
Central Collection Agency	587,037.77	-	_	13,942,552.00	14,529,589.77
Total	\$ 638,509,271.29	\$ 69,076,942.00	31,759,940.73	\$ 1,764,178,256.27	\$ 2,503,524,410.29
Transfers					
General Fund To:					
General Fund To: Stadium Fund	¢ 10.200.000.00				
Stadium Fund	\$ 10,290,000.00				

Transfers	
General Fund To:	
Stadium Fund	\$ 10,290,000.00
Streets Fund	8,464,575.00
Other Subfunds	6,920,000.00
Debt Service Fund	12,663,043.00
Schools Fund	1,125,000.00
Sinking Fund	731,308.00
Cemetery Fund	268,454.00
Golf Fund	662,526.00
Public Auditorium Fund	2,396,005.00
West Side Market	216,529.00
Parking Facilities	1,509,022.00
	\$ 45,246,462.00

General Fund

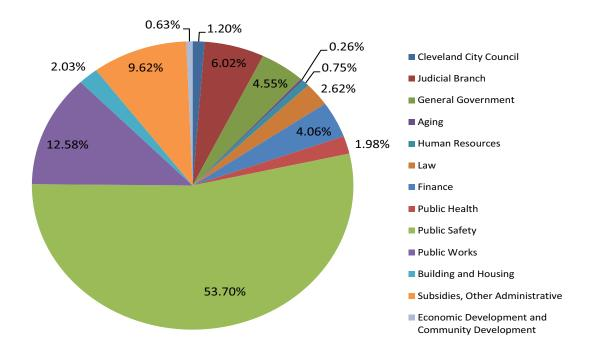


The General Fund supports most basic operations including Police and Fire protection, Emergency Medical Service, Waste Collection, Recreation, Health Centers, Park Maintenance, Building and Housing regulation and Municipal Courts. It also includes support services such as Human Resources, Finance and Law. Funding for these activities is derived from a variety of revenue sources which include taxes, licenses and permits, fines and user fees. These are described in greater detail in the following section.

The 2023 General Fund budget is comprised of \$710.7 million in expenditures. The 2023 proposed revenues are estimated at \$710.9 million.

PRELIMINARY 2023 EXPENSES BY DEPARTMENT

The City delivers tax-supported services to its residents in several basic program areas including Safety, Service, Public Works, Health, and Urban Planning and Development. The following chart shows that well over half of the General Fund budget (53.7%) is devoted to Public Safety, with 12.5% of all funds going to Public Works. Only 7% is devoted to support functions such as financial, legal and Human Resources. Others include Aging, City Council, Community Relations, Mayor's Office and Municipal Courts.



In the following pages, financial data is presented for all divisions for comparison with previous years. Staffing levels are also included for every division. For 2022, the actual number of employees on the payroll at year-end and actual expenditures are presented. In some divisions such as Police, Fire, Streets and Waste Collection where there is substantial turnover, average staffing levels are used for a more realistic picture. Due to rounding, numbers in the expenditure detail sections may not add.

	 2020 Actual	 2021 Actual	 2022 Unaudited	 2023 Budget	_	\$ Change	% Change
LEGISLATIVE BRANCH							
COUNCIL	\$ 6,992,672	\$ 7,604,237	\$ 7,626,213	\$ 8,500,130	\$	873,917	11%
JUDICIAL BRANCH							
Municipal Court	\$ 22,085,368	\$ 23,336,905	\$ 22,227,967	\$ 24,596,776	\$	2,368,809	11%
Clerk of Courts	11,764,875	11,513,874	11,454,879	12,858,573		1,403,694	12%
Housing Court	4,075,542	4,219,372	4,266,005	5,359,759		1,093,754	26%
TOTAL JUDICIAL BRANCH	\$ 37,925,785	\$ 39,070,151	\$ 37,948,851	\$ 42,815,108	\$	4,866,257	13%
EXECUTIVE BRANCH							
GENERAL GOVERNMENT							
Office of the Mayor	\$ 2,102,925	\$ 1,615,783	\$ 2,446,155	\$ 3,133,483	\$	687,328	28%
Office of Capital Projects	6,332,161	6,384,451	6,357,100	7,573,810		1,216,710	19%
Urban Analytics and Innovation	1,106,181	1,081,210	999,916	1,741,831		741,915	74%
Landmarks Commission	197,593	209,082	262,609	361,337		98,728	38%
Building Standards and Appeals	126,986	134,455	207,783	281,327		73,544	35%
Zoning Appeals	225,660	233,539	216,174	246,816		30,642	14%
Civil Service Commission	896,934	1,102,269	969,908	1,507,289		537,381	55%
Community Relations Board	1,945,165	1,911,140	1,659,550	2,370,960		711,410	43%
City Planning Commission	1,955,555	2,331,702	2,607,651	2,915,718		308,067	12%
Boxing & Wrestling Commission	17,416	17,417	14,556	31,826		17,270	119%
Office of Sustainability	973,233	1,086,998	895,997	1,364,238		468,241	52%
Office of Equal Opportunity	782,673	752,868	884,380	988,024		103,644	12%
Office of Intervention, Prevention and Opportunity	3,362,400	3,581,941	3,774,474	4,455,815		681,341	18%
Office of Budget & Management	671,848	698,118	686,387	785,676		99,289	14%
Office of Professional Standards	1,344,714	1,421,396	1,381,604	1,976,605		595,001	43%
Police Review Board	154,768	160,891	130,360	204,308		73,948	57%
Community Police Commission	530,825	528,324	564,437	2,313,759		1,749,322	310%
TOTAL GENERAL GOVERNMENT	\$ 22,727,037	\$ 23,251,584	\$ 24,059,041	\$ 32,252,822	\$	8,193,781	34%
DEPARTMENT OF AGING	\$ 1,358,771	\$ 1,392,762	\$ 1,389,319	\$ 1,868,592	\$	479,273	34%
DEPARTMENT OF HUMAN RESOURCES	\$ 3,697,390	\$ 3,440,254	\$ 4,247,951	\$ 5,361,521	\$	1,113,570	26%
DEPARTMENT OF LAW	\$ 20,875,830	\$ 15,857,543	\$ 19,644,954	\$ 18,623,670	\$	(1,021,284)	-5%



		2020 Actual		2021 Actual		2022 Unaudited		2023 Budget	 \$ Change	% Chang
DEPARTMENT OF FINANCE										
Director's Office	\$	1,412,172	\$	1,429,516	\$	1,501,984	\$	982,367	\$ (519,617)	-35%
Accounts		1,934,968		2,116,716		2,217,080		2,630,383	413,303	19%
Assessments & Licenses		4,334,416		4,054,366		4,576,077		5,287,764	711,687	16%
Treasury		753,330		798,371		708,016		840,557	132,541	19%
Purchases & Supplies		583,404		525,885		715,054		1,022,722	307,668	43%
Bureau of Internal Audit		823,574		1,004,921		624,455		1,234,425	609,970	98%
Financial Reporting & Control		1,326,522		1,442,836		1,552,358		1,903,409	351,051	23%
Information Technology Services		6,860,003		7,760,123		10,872,539		13,421,723	2,549,184	23%
Risk Management								1,498,664	1,498,664	%
TOTAL FINANCE	\$	18,028,389	\$	19,132,734	\$	22,767,563	\$	28,822,014	\$ 6,054,451	27%
DEPARTMENT OF PUBLIC HEALTH	4									
Director's Office	\$	1,869,628	\$	1,744,565	\$	2,117,618	\$	2,327,410	\$ 209,792	109
Health		4,646,321		4,509,220		5,277,003		6,159,871	882,868	179
Environment		1,885,108		2,104,117		1,963,602		2,426,614	463,012	249
Air Quality		876,400		864,789		868,743		1,110,291	241,548	28%
Health Equity & Social Justice		_		251,531		233,737		2,075,177	1,841,440	7889
TOTAL PUBLIC HEALTH	\$	9,277,457	\$	9,474,222	\$	10,460,703	\$	14,099,363	\$ 3,638,660	35%
DEPARTMENT OF PUBLIC SAFETY	′									
Director's Office	\$	6,193,106	\$	6,268,811	\$	6,157,591	\$	8,898,391	\$ 2,740,800	45%
Police		210,837,155		211,414,002		211,064,286		217,941,309	6,877,023	3%
Fire		96,000,888		101,908,211		103,237,329		108,713,529	5,476,200	5%
Emergency Medical Service		33,202,139		31,902,938		31,643,010		34,013,547	2,370,537	7%
Animal Care and Control		2,557,369		2,859,355		2,798,445		3,688,814	890,369	32%
Correction		2,566,065		4,009,467		4,976,622		3,990,201	(986,421)	-209
Police Inspector General		161,701		24,039		_		236,266	236,266	%
Department of Justice		2,568,736		3,244,283		2,702,958		4,188,024	1,485,066	55%
TOTAL PUBLIC SAFETY	\$ 3	54,087,159	\$:	361,631,106	\$:	362,580,241	\$:	381,670,081	\$ 19,089,840	5%
DEPARTMENT OF PUBLIC WORKS										
Division of Public Works Administration	\$	3,092,113	\$	2,863,603	\$	3,149,495	\$	3,400,473	\$ 250,978	8%
Recreation		12,817,782		14,179,597		14,901,933		15,890,854	988,921	7%
Parking Facilities		963,071		943,416		867,251		989,789	122,538	14%
Property Management		7,893,451		7,994,500		9,080,488		9,096,485	15,997	0%
Parks Maintenance & Properties		16,468,106		17,313,623		17,648,162		19,480,708	1,832,546	10%



	2020 Actual	2021 Actual	2022 Unaudited	2023 Budget	\$ Change	% Change
Division of Waste Disposal	30,272,215	35,922,080	35,530,813	36,523,623	992,810	3%
Division of Traffic Engineering	3,710,891	3,701,371	3,672,497	4,066,336	393,839	11%
TOTAL PUBLIC WORKS	\$ 75,217,629	\$ 82,918,190	\$ 84,850,639	\$ 89,448,268	\$ 4,597,629	5%
COMMUNITY DEVELOPMENT	\$ 1,871,896	\$ 1,819,739	\$ 2,356,957	\$ 2,561,665	\$ 204,708	9%
DEPARTMENT OF BUILDING & HO	OUSING					
Director's Office	\$ 2,686,543	\$ 2,944,000	\$ 3,092,284	\$ 4,228,354	\$ 1,136,070	37%
Code Enforcement	8,379,887	8,407,654	7,776,694	8,533,792	757,098	10%
Construction Permit	1,476,272	1,533,236	1,497,829	1,652,746	154,917	10%
TOTAL BUILDING & HOUSING	\$ 12,542,702	\$ 12,884,890	\$ 12,366,807	\$ 14,414,892	\$ 2,048,085	17%
ECONOMIC DEVELOPMENT	\$ 1,655,616	\$ 1,540,103	\$ 1,547,198	\$ 1,921,284	\$ 374,086	24%
NON-DEPARTMENTAL						
County Auditor Deductions	\$ 1,394,438	\$ 1,050,536	\$ 2,538,686	\$ 1,150,000	\$ (1,388,686)	-55%
Subsidies to Other Funds	63,887,325	83,114,781	382,445,239	45,246,462	(337,198,777)	-889
Other Administrative	19,712,075	16,629,064	21,439,462	21,995,334	555,872	3%
TOTAL NON-DEPARTMENTAL	\$ 84,993,838	\$ 100,794,381	\$ 406,423,387	\$ 68,391,796	\$(338,031,591)	-83%
TOTAL EXECUTIVE BRANCH	\$ 606,333,714	\$ 634,137,508	\$ 952,694,760	\$ 659,435,968	\$(293,258,792)	-319
				-		



	2020 Actual	2021 Actual	2022 Actual	2023 Budget	HC Change	% Change
LEGISLATIVE BRANCH						
COUNCIL	55	55	59	61	2	3%
JUDICIAL BRANCH						
Municipal Court	224	206	196	226	30	15%
Clerk of Courts	143	127	128	139	11	9%
Housing Court	40	41	43	48	5	12%
TOTAL JUDICIAL BRANCH	407	374	367	413	46	13%
EXECUTIVE BRANCH						
GENERAL GOVERNMENT						
Office of the Mayor	19	6	19	22	3	16%
Office of Capital Projects	58	57	59	67	8	14%
Urban Analytics & Innovation	12	10	11	14	3	27%
Landmarks Commission	2	2	2	3	1	50%
Building Standards and Appeals	1	1	2	2	_	%
Zoning Appeals	2	2	2	2	_	%
Civil Service Commission	6	5	4	8	4	100%
Community Relations Board	21	19	20	22	2	10%
City Planning Commission	20	19	20	23	3	15%
Office of Sustainability	10	8	9	10	1	11%
Office of Equal Opportunity	7	6	7	8	1	14%
Intervention, Prevention & Opportunity	5	13	9	20	11	122%
Office of Budget & Management	7	7	6	8	2	33%
Office of Professional Standards	13	12	8	17	9	113%
Police Review Board	1	1	1	1	_	%
Community Police Commission	5	5	4	8	4	100%
TOTAL GENERAL GOVERNMENT	189	173	183	235	52	28%
DEPARTMENT OF AGING	14	10	11	15	4	36%
DEPARTMENT OF HUMAN RESOURCES	17	18	22	28	6	27%
DEPARTMENT OF LAW	72	70	78	85	7	9%

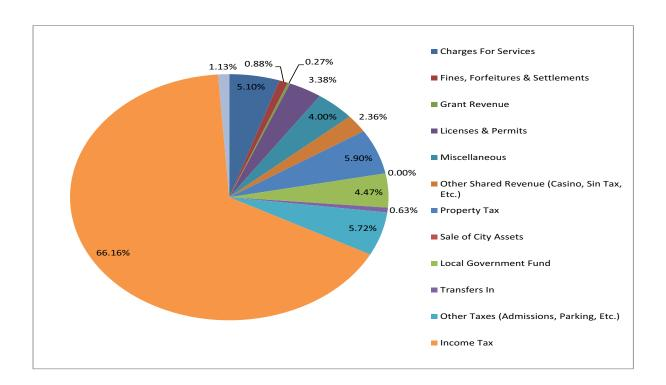
	2020 Actual	2021 Actual	2022 Actual	2023 Budget	HC Change	% Change
DEPARTMENT OF FINANCE						
Director's Office	8	6	12	7	(5)	-42%
Accounts	16	16	15	20	5	33%
Assessments & Licenses	42	45	32	48	16	50%
Treasury	6	6	5	6	_	%
Purchases & Supplies	7	6	7	11	4	57%
Bureau of Internal Audit	4	5	3	6	3	1009
Financial Reporting & Control	16	13	14	15	1	7%
Information Technology Services	29	28	27	37	10	37%
Risk Management	0	0	0	10	10	%
TOTAL FINANCE	128	125	116	160	44	38%
DEPARTMENT OF PUBLIC HEALTH						
Director's Office	12	8	14	15	1	7%
Health	26	32	29	40	11	38%
Environment	20	22	17	24	7	419
Air Quality	5	7	6	8	2	33%
Health, Equity and Social Justice	_	1	1	11	10	1,000
TOTAL PUBLIC HEALTH	63	70	67	98	31	46%
DEPARTMENT OF PUBLIC SAFETY						
Director's Office	38	36	38	45	7	18%
Police-Uniform	1,535	1,402	1,292	1,498	206	16%
Civilian	225	211	196	240	44	22%
Fire-Uniform	701	669	738	757	19	3%
Civilian	12	11	8	15	7	88%
Emergency Medical Service	280	260	255	304	49	19%
Animal Care and Control	32	29	28	36	8	29%
Correction	1	2	2	2	_	%
Police Inspector General	1	_	_	2	2	%
Department of Justice-Uniform	3	3	_	5	5	%
Civilian	5	5	4	8	4	1009
TOTAL PUBLIC SAFETY	2,833	2,628	2,561	2,912	351	14%



	2020 Actual	2021 Actual	2022 Actual	2023 Budget	HC Change	% Change
DEPARTMENT OF PUBLIC WORKS						
Division of Public Works Administration	32	31	29	36	7	24%
Recreation	118	108	99	130	31	31%
Parking Facilities	15	13	13	14	1	8%
Property Management	67	68	69	71	2	3%
Parks Maintenance & Properties	106	104	91	105	14	15%
Division of Waste Disposal	186	189	194	217	23	12%
Division of Traffic Engineering	30	28	28	30	2	7%
TOTAL PUBLIC WORKS	554	541	523	603	80	15%
COMMUNITY DEVELOPMENT DIRECTOR'S OFFICE	3	3	3	5	2	67 %
DEPARTMENT OF BUILDING & HOUSING						
Director's Office	26	26	26	31	5	19%
Code Enforcement	104	95	86	101	15	17%
Construction Permit	18	17	17	19	2	12%
TOTAL BUILDING & HOUSING	148	138	129	151	22	17%
ECONOMIC DEVELOPMENT	18	14	13	20	6	43%
TOTAL EXECUTIVE BRANCH	4,039	3,790	3,706	4,312	605	16%
		4,219	4,132	4,786	653	16%

PRELIMINARY 2023 SOURCES OF REVENUE

The City's Income Tax is the largest source of revenue for the General Fund. It is generated by a 2.5% tax on wages and earnings, not only of Cleveland residents but also non residents working within the City. Of total collections, 88.9% flows to the General Fund while the remainder is placed in a Restricted Income Tax Fund to be used for debt service payments and capital expenditures. Because the Income Tax makes up such a large proportion of the General Fund, the amount of financial resources available to provide City services is directly related to the health of the local economy. The second largest General Fund revenue source is generated by Property Tax.



<u>Charges for Services:</u> Medical transport billing, waste collection fees, and other recoverable fees.

Fines, Forfeitures & Settlements: Receipt of criminal fines and court costs from convictions of misdemeanor, felony offenses, parking, and non waiverable traffic violations. Revenues from fines and forfeitures include collections from parking violations and court levied civil and criminal fines. This revenue is directly related to the number of parking and moving violations issued by the City and court fines and costs.

Grant Revenue: Reimbursements from grants that provide funding for program support.

<u>Licenses & Permits:</u> Receipts for City inspections, food handled, business licenses, and zoning and permit fees. This includes sales and charges for service which are charged to users of City services. Examples are fees for emergency medical service, medical care at the City's health centers and copies of birth and death certificates, and various miscellaneous sources, central service costs

General Fund



and expenditure recoveries are part of this category. The City has also implemented a Waste Collection Fee \$8.75 per household.

<u>Miscellaneous:</u> Reimbursement from Port Control for Cleveland Police detail at airport. Charge backs by Parks Maintenance for maintenance services performed at various vacant lots located throughout the city, i.e. rubbish removal, grass cutting, tree trimming, snow removal, cleaning and washing equipment, and other services as needed. Refunds, inspection fees, charges for return of NSF checks. Also included are Expenditure Recoveries, Cost Allocation Plan recovery, and Grant Indirect Costs.

Other Shared Revenue:

Casino: Ohio Casinos are taxed at a rate of 33 percent on Gross Casino Revenue. The state then disburses the tax revenue to the following funds: 51% to the Host City Fund, 3% each to the Ohio State Racing Commission/Ohio Casino Control Commission and 2% each to the Law Enforcement Training Fund/Problem Gambling and Addictions Fund. The City then distributes 85% to the General Fund and 15% to a Special Fund for Council.

Cigarette & Liquor Tax:

- The Cigarette tax is a County tax administered by the State, and distributed back to the Counties, then to the City based on the volume of cigarette licenses sold to dealers and tax stamps purchased to be affixed to individual packages. The state excise tax on cigarettes is now \$1.25 per pack.
- Liquor tax is a County occupational license tax imposed on the privilege of engaging in the alcohol beverage business in Ohio. Businesses such as convenience stores, taverns, etc must obtain a license from the state to, dispense alcoholic beverages. A portion of these license fees are then remitted back to the City from the state.

Commercial Activity Tax (CAT): This is a State assessed tax enacted when Tangible Property Tax was repealed. Businesses with receipts of \$150,000 - \$1 million will pay a minimum tax of \$150. Businesses with receipts of less than \$150,000 are not subject to the CAT.

Other: Miscellaneous category including Special projects, Economic Development shared projects, Grant paybacks, other reimbursements for provided services.

Property Tax Subsidy: This is a replacement for the Homestead Rollback, 10% Real Property and 2.5% owner occupied Real Property.

Other Taxes: Includes both locally and state collected sources. Locally, the City receives Admission Tax for most entertainment events scheduled in the City as well as a tax on the leasing of motor vehicles. Both of these taxes were previously increased as part of an overall funding plan for the reconstruction/rebuilding of Cleveland Municipal Stadium. The Motor Vehicle Lessor Tax was raised from \$4 to \$6 per transaction as of August 1, 1996. The State distributes a portion of Estate, Liquor and Cigarette taxes to their municipality of origin. Estate Tax has been eliminated by the State of Ohio effective 2014.

Admission Tax: Increased from 6% to 8% effective January 1, 1997, receipts are on ticket sales for entertainment events held within the city.

Electric Excise Tax: Excise Tax is revenue derived from a fee paid to a municipality from a franchisee for "rental" or "toll" for the use of city streets and rights-of-way. In consideration of the cost incurred to construct, install, operate, or provide services using facilities in the public rights-of-way.

Hotel Tax: An excise tax of three percent (3%) on transactions by which lodging is or is to be furnished by a hotel to transient guests.

Motor Vehicle Lessor Tax: Tax on Rental Cars

Parking Tax: 8% Commercial parking tax assessment

Property Taxes: Property is taxed at 35% of its appraised value. Receipts are classified into four categories; General Fund, Bond Retirement, Police Pension and Fire Pension monies. All monies are deposited into the General Fund except Bond Retirement monies, which belong to Debt Service. Distribution is as follows:

• Commercial/Industrial:

Schools: 59.25%

Cleveland: 12.70%

County: 20.67%

Library: 7.38%

• Residential:

Schools: 55.00%

Cleveland: 15.27%

County: 22.17%

Library: 7.56%

<u>Sale of City Assets:</u> All receipts from the sale of City assets which include property and equipment disposal, (i.e. scrap metal value or auction of vehicles and equipment).

State and Local Government Fund: Local Government fund is a state of Ohio revenue sharing program established in 1934 in which cities share in the collection of the state income, sales, public utility excise tax, and corporate franchise taxes. The distribution basis is a function of population and property tax values. The basis was collectively reduced by 50% by the State of Ohio. These funds are distributed in two ways nine-tenths (90%) to counties divided among all towns, villages and municipalities, and one-tenth directly to cities which collect an income tax.

<u>Transfer In:</u> Income from land sales at Chagrin Highlands and Economic Development.

Income Tax: The city income tax rate is 2.5% of all wages and business profits.

Investment Income: Receipts from Interest earned on Investments of comingled funds, including Treasury Notes, Treasury Bills, certificates of Deposit, and Repurchase Agreements.

Other Revenue Terms:

Certificate of Estimated Resources: An original Certificate of Estimated Resources, received from the County Auditor, is based on an estimate of the year-end unencumbered balances and the estimated revenues for the upcoming calendar year as reflected on the tax budget. An amended certificate of estimated resources is received, by the City, after the tax rate resolution and the unencumbered balances/revised revenue estimates are certified to the County.

General Fund



Mills: Local Property tax rates are always computed in mills. One mill costs the property owner \$1.00 for every \$1,000 of assessed valuation each year. In our example, the \$100,000 will produce \$35 in tax revenue for each mill.

In Ohio, millage is referred to as "inside" millage and "outside" millage. Inside millage is the millage provided by the Constitution of the State of Ohio and is levied without the vote of the people as established very early in the State's history. The inside millage rate is limited to ten mills in each political subdivision. Public schools, cities, counties and other local governments are allocated a portion of the ten inside mills.

		2020 Actual	 2021 Actual		2022 Unaudited		2023 Budget		\$ Change	% Change
CHARGES FOR SERVICES	\$	33,574,659	\$ 37,134,745	\$	33,431,725	\$	36,265,992	\$	2,834,267	8%
FINES, FORFEITURES & SETTLEMENTS	\$	6,933,769	\$ 7,430,426	\$	6,545,033	\$	6,247,552	\$	(297,481)	-5%
GRANT REVENUE	\$	61,264,033	\$ 111,272,256	\$	217,935,893	\$	1,916,666	\$	(216,019,227)	-99%
LICENSES & PERMITS	\$	15,956,335	\$ 19,815,851	\$	23,316,528	\$	24,019,907	\$	703,379	3%
MISCELLANEOUS	\$	28,109,173	\$ 46,761,528	\$	28,053,395	\$	28,440,530	\$	387,135	1%
OTHER SHARED REVENUE										
Property Tax-State Subsidy	\$	3,180,776	\$ 3,203,060	\$	3,853,329	\$	3,394,500	\$	(458,829)	-12%
Cigarette & Liquor Tax		21,018	858,117		482,517		870,000		387,483	80%
Estate Tax		_	284		2		_		(2)	%
Casino		7,261,762	10,468,691		11,240,400		12,490,000		1,249,600	11%
Other		225,020	_		17		_		(17)	-100
	\$	10,688,576	\$ 14,530,152	\$	15,576,265	\$	16,754,500	\$	1,178,235	8%
PROPERTY TAX	\$	38,373,451	\$ 39,078,991	\$	44,868,430	\$	41,980,400	\$	(2,888,030)	-6%
SALE OF CITY ASSETS	\$	9,284	\$ 76,722	\$	_	\$	_	\$	_	%
STATE AND LOCAL GOVERNMENT FUND	\$	25,504,427	\$ 29,422,196	\$	31,125,940	\$	31,759,941	\$	634,001	2%
TRANSFERS IN	\$	_	\$ _	\$	8,541	\$	4,500,000	\$	4,491,459	%
INCOME TAX	\$	410,100,017	\$ 429,087,088	\$	463,416,303	\$	470,400,000	\$	6,983,697	2%
INVESTMENT INCOME	\$	1,715,043	\$ 284,769	\$	8,389,870	\$	8,000,000	\$	(389,870)	-5%
OTHER TAXES										
Admission Tax	\$	5,732,302	\$ 11,562,613	\$	17,290,526	\$	17,800,000	\$	509,474	3%
Motor Vehicle License Tax		1,492,108	1,738,372		1,651,219		1,600,000		(51,219)	-3%
Parking Tax		8,163,521	10,496,987		13,588,985		13,575,000		(13,985)	0%
Hotel Tax		2,542,592	4,906,377		6,663,967		6,900,000		236,033	4%
Other		8,169	21,579	_	841,061		816,000		(25,061)	-3%
	\$	17,938,692	\$ 28,725,928	\$	40,035,758	\$	40,691,000	\$	655,242	2%
TOTAL RECEIPTS	\$ (650,167,459	\$ 763,620,652	\$	912,703,681	Ś:	710,976,488	\$(201,727,193)	-22%



Blaine Griffin, Council President Patricia J. Britt, Clerk Of Council

The legislative powers of the City of Cleveland are vested in Cleveland City Council, except for those powers reserved for the people by Charter. Council has authority, expressly conferred by the Charter, to divide the City into wards, determine Council meeting dates, elect a President and choose a Clerk. The Council, the Mayor and any person or Committee authorized by the Council or the Mayor, have the power to make inquiry into the conduct of any department, office, officer or employee of the City, and to investigate City matters of concern.

The City Council meets at 7:00 p.m. every Monday, except that Council meets once in July and once in August, on a day and time set by the Council. All Council meetings are held in the Council Chambers of City Hall. Various Council Committee meetings are held during the week to discuss in detail, all legislation to be approved, amended or not approved by the Council. Special Council meetings may be called by the President at any time, with proper public notice.

The City Clerk, Clerk of Council ("the Clerk") is custodian of all Council records as well as any other city documents that may be required by ordinance. The Clerk is the editor of the City Record, a publication containing all transactions and proceedings of the Council, all legal advertising of the City as well as other information related to City affairs. The Clerk must keep a proper file of all papers and documents which are part of the transactions of the Council or of Council Committee meetings and must keep attendance records of all such Council meetings and Committees. Further, the Clerk must make all public records available for public inspection. The Clerk is empowered to authenticate records with her/his official signature and seal.

Members and staff of Council and the Clerk perform several specialized activities such as:

- Research on a variety of local and global issues impacting the City;
- Policy analysis and development to address the issues of various constituencies through legislation/legislative process;
- Communications that serve to link the Council with the public;
- Legislative services that oversee the process of writing and passing laws, and preparation of public resolutions of congratulations, commemoration, commendation, appreciation and welcome;
- Financial oversight and reporting to keep Council informed of the overall fiscal condition of the City; and
- Archiving of Council and City documents; collecting and maintaining historical and current data about the City of Cleveland; responding to local, national and international information requests.



Expenditures

		2020 Actual		2021 Actual		2022 Unaudited		2023 Budget
Salaries and Wages								
Full Time Permanent	\$	2,440,504	\$	2,406,989	\$	2,614,674	\$	3,014,173
Seasonal		_		12,829		70,009		_
Elected Officials		1,422,877		1,592,198		1,514,151		1,514,058
Part-Time Permanent		129,771		131,327		151,413		305,998
Longevity		15,525		14,575		13,050		16,200
Vacation Conversion		_		74,441		_		_
Separation Payments		33,751		120,021		167,114		100,000
Bonus Incentive		_		_		45,000		_
	\$	4,042,428	\$	4,352,379	\$	4,575,411	\$	4,950,429
Benefits								
Hospitalization	\$	644,582	\$	622,198	\$	617,363	\$	648,857
Prescription		135,790		129,183		123,045		133,358
Dental		33,456		31,387		28,091		33,326
Vision Care		5,289		5,470		4,897		6,048
Public Employees Retire System		560,994		594,649		607,864		694,848
Fica-Medicare		55,806		61,030		64,138		69,267
Workers' Compensation		35,583		38,195		50,550		44,342
Life Insurance		2,497		2,435		2,435		3,315
Unemployment Compensation		_		1,925		28,727		2,000
	\$	1,473,997	\$	1,486,474	\$	1,527,108	\$	1,635,361
Other Training & Professional Dues								
Travel	\$	14,774	\$	1,919	\$	48,553	\$	50,000
Tuition & Registration Fees		8,659		8,481		34,182		30,000
Professional Dues & Subscript		2,255		1,200				9,467
	\$	25,688	\$	11,600	\$	82,735	\$	89,467
Utilities		26.404		25.025		27.224		42.4.60
Steam	\$	36,481	<u></u>	35,025	\$	37,336	\$ 	42,160
Contractual Services	\$	36,481	\$	35,025	\$	37,336	\$	42,160
Professional Services	\$	906,329	\$	1,039,876	\$	641,304	\$	793,986
Expense Account Reimbursement	¥	89,516	4	97,912	*	93,593	*	244,800
Advertising And Public Notice		53,917		229,438		235,722		262,650
Parking In City Facilities		31,958		32,989		34,120		46,000
Insurance And Official Bonds		250		<i>52,709</i>		175		100
modrance / ma Omeiai Donas		230				1/3		100



Expenditures (Continued)

	 2020 Actual	 2021 Actual	 2022 Unaudited	 2023 Budget
Materials & Supplies				
Office Supplies	\$ 13,075	\$ 180	\$ 14,135	\$ 13,400
Postage	200,000	200,240	200,000	200,000
Food	4,875	219	14,337	20,000
Just In Time Office Supplies	1,301	3,245	9,508	7,500
	\$ 219,251	\$ 203,884	\$ 237,980	\$ 240,900
Maintenance				
Maintenance Office Equipment	\$ _	\$ _	\$ _	\$ 5,000
	\$ _	\$ _	\$ _	\$ 5,000
Interdepart Service Charges				
Charges From Telephone Exch	\$ 74,560	\$ 70,038	\$ 91,159	\$ 107,240
Charges From Print & Repro	22,378	29,199	47,041	52,310
Charges From Central Storeroom	15,920	15,424	22,530	29,727
	\$ 112,857	\$ 114,661	\$ 160,729	\$ 189,277
	\$ 6,992,671	\$ 7,604,237	\$ 7,626,213	\$ 8,500,130
Revenues				
	 2020 Actual	 2021 Actual	 2022 Unaudited	 2023 Budget
Miscellaneous	\$ 36,040	\$ 231,539	\$ 117	\$ 700
	\$ 36,040	\$ 231,539	\$ 117	\$ 700



	No. of Employees			Salary S	chedule
Budget 2022	December 2022	Budget 2023	Position	Minimum	Maximum
			ADMINISTRATORS & OFFICIALS		
1	1	1	Clerk of Council	42,865.60	119,751.68
16	16	16	Councilmember	88,473.70	88,473.70
1	1	1	Director of Communication	31,200.00	91,272.01
1	1	1	Director of Policy Research	31,200.00	97,559.04
1	1	1	Council President	93,370.74	98,473.70
20	20	20	_		
			NON EEO REPORTING		
1	1	1	Executive Assistant-Admin/Council	31,200.00	89,457.46
1	1	1	_		
			<u>PROFESSIONALS</u>		
1	1	1	Chief City Archivist	31,200.00	89,457.46
1	1	1	Chief Legislative Secretary	31,200.00	89,457.46
1	0	0	Deputy City Archivist	31,200.00	84,815.16
1	1	1	Deputy Clerk (Council)	31,200.00	94,191.99
1	1	1	Executive Assistant-Clerk of Council	31,200.00	89,457.46
1	1	1	Financial Assistant	31,200.00	56,515.10
1	1	1	Financial Officer	31,200.00	88,919.27
1	1	1	Information & Technology Administrator	31,200.00	90,644.85
7	5	5	Legislative Assistant	31,200.00	71,565.98
2	2	2	Legislative Committee Clerk	31,200.00	71,565.98
1	1	1	Personnel/Human Resources	31,200.00	89,457.46
2	3	3	Policy Research Analyst	31,200.00	85,361.69
1	1	1	Public Relations Manager	31,200.00	89,457.46
1	1	1	Special Counsel	31,200.00	119,489.04
22	20	20	_		



	No. of Employees			Salary S	chedule
Budget 2022	December 2022	Budget 2023	Position	Minimum	Maximum
			ADMINISTRATIVE SUPPORT		
1	1	1	Council Receptionist	31,200.00	53,674.46
16	16	16	Executive Assistant Council	31,200.00	58,652.55
1	1	1	Executive Assistant Council President	24,975.00	59,999.89
18	18	18	_		
		2	VACANT FULL TIME		
61	59	61	TOTAL FULL TIME		
	=======================================		= 		
			PART TIME		
1	2	2	Legislative Assistant	31,200.00	71,565.98
1	1	1	Special Counsel	31,200.00	119,489.04
8	0	0	Council aides/ Student Aides	11.60	13.00
		7	VACANT PART TIME		
10	3	10	TOTAL PART TIME		
			=		
			_		
71	62	71	TOTAL DIVISION		

55

OFFICE OF THE MAYOR

Justin M. Bibb, Mayor

The Mayor serves as Chief Executive Office and Ex Officio President of the Board of Control for the City. The Mayor's staff provides supervision and management assistance to the City-funded neighborhood projects and the City service operations.

Also, the Mayor's staff informs the Mayor on the operational status of various service programs and provides feedback on inquires of members of Council and other government agencies, citizens and the business community on programs that directly affect them.

PROGRAM NAME:GOVERNMENT AND INTERNATIONAL AFFAIRS

OBJECTIVES: To promote, develop and maintain working partnerships with all

international, federal, state, county local government and other external agencies on behalf of the city and oversee interaction and coordinate with

Cleveland City Council.

ACTIVITIES: Establish and maintain relationships with international dignitaries,

delegations or visitors; coordinate activities with international delegation; serve as liaison to local, state and federal elected officials; monitor legislative activity and advise on legislative matters; state, county and local government relations; monitor Bibb Administration's appointments to

internal and external boards and commissions.

PROGRAM NAME:MAYOR'S ACTION CENTER

OBJECTIVES: To handle complaints and inquires received from the public in writing, by

telephone, by e-mail or from walk-in visitors.

ACTIVITIES: Refer complaints to the appropriate Department, respond to the citizen

within ten (10) days and follow-up to ensure prompt corrective action when

necessary.

PROGRAM NAME:OFFICE OF COMMUNICATIONS

OBJECTIVES: To inform the citizens, city employees, the business community, the media and all constituents of the Mayor's policies, issues confronting the executive

branch of City government, the availability of city services and coordinate ceremonial functions and special events and to promote the Mayor's

initiatives.

ACTIVITIES: Communicate with local, regional and national media; coordinate mayoral

communications to the general public and employees via electronic communication; manage the city's cable access television station and photographic bureau; research issues and create special documents, publications and speeches as needed; manage event requests for mayoral scheduling and create mayoral ceremonial and presentation documents as

needed.



OFFICE OF THE MAYOR

Expenditures

		2020 Actual		2021 Actual		2022 Unaudited		2023 Budget
Salaries and Wages			-					
Full Time Permanent	\$	1,335,301	\$	919,434	\$	1,453,028	\$	2,029,139
Seasonal		_		_		4,264		_
Elected Officials		153,953		154,663		156,749		155,552
Part-Time Permanent		27,308		30,119		41,381		54,082
Longevity		3,975		3,600		1,750		875
Vacation Conversion		_		15,153		_		_
Separation Payments		_		42,010		154,946		20,000
Bonus Incentive		_		_		11,000		_
	\$	1,520,538	\$	1,164,979	\$	1,823,118	\$	2,259,648
Benefits		206.107		1.45.651		150.003		242 251
Hospitalization	\$	206,107	\$	145,651	\$	158,902	\$	242,351
Prescription		43,475		31,174		37,075		50,360
Dental		10,207		6,970		7,061		13,452
Vision Care		1,629		1,246		1,235		2,160
Public Employees Retire System		210,398		168,781		224,751		313,658
Fica-Medicare		21,460		16,475		25,919		32,466
Workers' Compensation		13,722		10,849		19,721		17,822
Life Insurance		815		585		551		1,168
Unemployment Compensation			_	747	_			1,300
01 7 : : 02 (: 12	\$	507,813	\$	382,477	\$	475,215	\$	674,737
Other Training & Professional Dues Travel	\$	950	\$	140	\$	47,433	\$	52,300
Tuition & Registration Fees		_		_		16,775		2,000
Professional Dues & Subscript		961		3,600		590		5,700
·	\$	1,911	\$	3,740	\$	64,798	\$	60,000
Contractual Services		-		•		•		-
Professional Services	\$	6,851	\$	600	\$	3,188	\$	27,656
Insurance And Official Bonds		_		_		250		250
Other Contractual		_		_		75		_
Refunds & Miscellaneous		17				215		
	\$	6,869	\$	600	\$	3,728	\$	27,906
Materials & Supplies	<u>,</u>		÷	400	٠		¢	
Office Supplies	\$	_	\$	499	\$	_	\$	_
Computer Software		_		_		87		_
Food		_		72		507		3,000
Arts & Crafts Supplies		4,505		_		_		_
Special Events Supplies		3,475		_		7,222		26,750
Just In Time Office Supplies		3,408		3,316		4,483		4,000
	\$	11,388	\$	3,888	\$	12,299	\$	33,750



OFFICE OF THE MAYOR

Expenditures (Continued)

		2020 Actual	2021 Actual	2022 Unaudited	2023 Budget
Interdepart Service Charges	-				
Charges From Telephone Exch	\$	34,910	\$ 38,428	\$ 39,096	\$ 45,992
Charges From Print & Repro		14,893	17,855	25,870	28,768
Charges From Central Storeroom		4,603	2,802	2,033	2,682
Charges From M.V.M.		_	1,014	_	_
	\$	54,406	\$ 60,099	\$ 66,998	\$ 77,442
	\$	2,102,925	\$ 1,615,783	\$ 2,446,154	\$ 3,133,483
Revenues					
		2020 Actual	 2021 Actual	 2022 Unaudited	 2023 Budget
Miscellaneous	\$	14,377	\$ 99,240	\$ _	\$ _
	\$	14,377	\$ 99,240	\$ _	\$ _

	No. of Employees			Salary S	chedule
Budget 2022	December 2022	Budget 2023	Position	Minimum	Maximum
			ADMINISTRATORS & OFFICIALS		
1	1	1	Mayor	50,795.78	155,552.35
5	6	6	Executive Assistant to the Mayor	50,795.81	204,022.08
1	1	1	Secretary to the Mayor	50,795.78	192,654.41
15	11	11	Special Assistant to the Mayor	31,200.00	133,803.08
22	19	19	_		
		3	VACANT FULL TIME		
22	19	22	TOTAL FULL TIME		
			PART TIME		
4	0	0	Student Aides	11.60	13.00
		4	VACANT PART TIME		
4	0	4	TOTAL PART TIME		
26	19	26	TOTAL DIVISION		



James D. DeRosa, Director

Mission Statement

To provide for the planning, designing, construction, and preservation of the city of Cleveland's facilities and infrastructure through: collaborative comprehensive planning; leadership in management; excellence in sustainable design and technical expertise and; quality construction based on fair administration, integrity and professionalism.

Ordinance No. 1332-10, passed November 22, 2010, established the Office of Capital Projects. In the Office of Capital Projects there are 4 divisions; the Division of Administration, the Division of Engineering and Construction, the Division of Architecture and Site Development and the Division of Real Estate.

The Office of Capital Projects administers the Capital Improvement Program (CIP) for the city. Activities include evaluating requests to lease, expand, vacate, alter, remodel or construct city owned space, land, facilities and infrastructure; recommending priorities for capital projects, based on linkage to citywide plans and condition assessments; providing direct oversight for major capital projects; developing and implementing standards for facilities and infrastructure to assure safe, sustainable, efficient design and construction of the city's assets.

	0.1.100.1.5	Historic Data								
	Output Metric	2020	2021	2022						
1	Total Bonds sold for Capital Projects (\$)	\$60,701,696	\$114,908,377	\$45,900,022						
2	Total of Capital Projects Expended (\$)	\$64,022,150	\$44,509,015	\$42,954,010						
3	Total of Requirements Contracts Completed (\$)	\$12,503,981	\$14,960,756	\$10,231,587						



Expenditures

	2020 Actual	2021 Actual	2022 Unaudited	2023 Budget
Salaries and Wages			 	
Full Time Permanent	\$ 4,116,211	\$ 4,078,895	\$ 4,139,213	\$ 4,845,692
Part-Time Permanent	108,351	52,902	_	_
Longevity	17,425	19,550	18,750	20,075
Wage Settlements	1	_	_	_
Vacation Conversion	_	14,519	_	_
Separation Payments	5,043	54,182	65,121	101,224
Bonus Incentive	_	_	34,000	_
Overtime	6,364	7,596	7,449	10,000
	\$ 4,253,396	\$ 4,227,644	\$ 4,264,532	\$ 4,976,991
Benefits				
Hospitalization	\$ 714,230	\$ 688,194	\$ 721,567	\$ 815,796
Prescription	147,348	140,646	137,504	164,772
Dental	37,808	34,543	31,805	40,369
Vision Care	5,083	5,140	4,692	6,292
Public Employees Retire System	598,151	600,797	581,971	707,573
Fica-Medicare	57,991	58,434	59,044	73,437
Workers' Compensation	34,463	67,300	48,130	42,078
Life Insurance	2,643	2,553	2,555	3,586
Unemployment Compensation	4,066	_	_	5,000
Clothing Allowance	5,970	6,367	5,970	5,970
Clothing Maintenance	2,100	1,950	2,100	2,100
Automoible Maintenance Allow	_	_	1,023	_
	\$ 1,609,854	\$ 1,605,924	\$ 1,596,361	\$ 1,866,973
Other Training & Professional Dues				
Travel	\$ 2,073	\$ 7,070	\$ 7,272	\$ 11,500
Tuition & Registration Fees	3,685	3,084	2,899	7,000
Training	4,027	4,298	3,272	5,000
Professional Dues & Subscript	 12,663	 11,571	 11,229	 17,000
	\$ 22,448	\$ 26,023	\$ 24,672	\$ 40,500
Contractual Services				
Professional Services	\$ 144,387	\$ 164,749	\$ 154,707	\$ 184,950
Mileage (Private Auto)	34,394	35,269	35,103	26,900
Advertising And Public Notice	_	_	100	1,500
Appraisal Fees	2,900	6,700	2,450	2,900
Parking In City Facilities	11,010	11,803	12,912	16,750
Taxes	96,441	93,818	66,118	200,000
Equipment Rental	_	_	_	1,000
Other Contractual	 167	 	 _	 500
	\$ 289,299	\$ 312,339	\$ 271,390	\$ 434,500



Expenditures (Continued)

	2020 Actual	2021 Actual	2022 Unaudited	2023 Budget
Materials & Supplies	 7144441	 7100001	 -	 Dauget
Office Supplies	\$ _	\$ _	\$ 169	\$ 2,500
Computer Supplies	_	82	_	1,000
Computer Hardware	_	9,871	316	1,000
Computer Software	_	_	_	1,000
Small Equipment	1,000	_	5,294	3,000
Paper And Other Printing Suppl	_	359	138	_
Other Supplies	_	_	_	500
Bridge Maintenance Supplies	_	_	_	5,000
Safety Equipment	598	1,023	4,741	5,000
Just In Time Office Supplies	6,227	6,124	12,336	11,000
	\$ 7,825	\$ 17,459	\$ 22,995	\$ 30,000
Maintenance				
Maintenance Office Equipment	\$ 140	\$ _	\$ 920	\$ 1,000
Maintenance Contracts	15,761	23,552	_	24,000
Computer Hardware Maintenance	_	_	_	13,000
Computer Software Maintenance	41,029	50,268	83,666	72,500
	\$ 56,930	\$ 73,821	\$ 84,586	\$ 110,500
Interdepart Service Charges				
Charges From Telephone Exch	\$ 44,977	\$ 54,099	\$ 37,287	\$ 43,864
Charges From Radio Comm System	1,554	3,465	2,268	3,796
Charges From Print & Repro	26,565	32,022	33,345	37,081
Charges From Central Storeroom	1,292	1,104	1,677	3,404
Charges From M.V.M.	10,968	10,446	13,625	12,701
	\$ 85,356	\$ 101,135	\$ 88,202	\$ 100,846
Capital Outlay				
Land Expenses	\$ _	\$ _	\$ 228	\$ _
Computer Software	747	10,586	4,134	9,500
Furniture	_	8,646	_	2,000
Computer Hardware	 6,307	 873	 _	 2,000
	\$ 7,054	\$ 20,106	\$ 4,362	\$ 13,500
	\$ 6,332,161	\$ 6,384,451	\$ 6,357,100	\$ 7,573,810



Revenues

	 2020 Actual	 2021 Actual	 2022 Unaudited	 2023 Budget
Charges For Services	\$ 10,510	\$ 13,160	\$ 15,968	\$ _
Licenses & Permits	33,465	65,180	23,050	47,000
Miscellaneous	857,641	1,189,779	965,314	950,000
Sale Of City Assets	9,284	76,722	_	_
Transfers In	_	_	8,541	_
	\$ 910,900	\$ 1,344,841	\$ 1,012,873	\$ 997,000

	No. of Employees			Salary S	y Schedule		
Budget 2022	December 2022	Budget 2023	Position	Minimum	Maximum		
			ADMINISTRATORS & OFFICIALS				
1	1	1	Assistant Director	36,590.39	165,322.61		
1	1	1	Commissioner of Real Estate	40,314.82			
1		-		•	143,541.17		
•	2	2	Executive Assistant to the Mayor	50,795.81	204,022.08		
1	1	1	Manager of Parks Rec Research & Pl	31,200.00	96,192.93		
1		1	Superintendent of Sidewalks	31,200.00	74,899.14		
5	6	6					
			PROFESSIONALS				
2	2	2	Administrative Manager	31,200.00	154,629.45		
1	0	0	Budget Analyst	31,200.00	69,316.65		
3	3	3	Chief Architect	31,200.00	119,875.05		
2	2	2	Consulting Engineer	36,000.00	111,853.97		
1	1	1	Construction Manager I	50,000.00	106,641.00		
8	6	6	Consulting Engineer	36,000.00	104,888.34		
1	1	1	Construction Technician	15.00	27.05		
1	1	1	Landscape Designer Architecct	16.82	31.18		
1	1	1	Prevailing Wage Coordinator	31,200.00	79,287.17		
4	2	2	Project Coordinator	31,200.00	99,702.63		
2	2	2	Project Director	31,200.00	88,646.98		
2	2	2	Section Chief Arch & Site Development	40,000.00	115,184.63		
2	2	2	Senior Assistant Designer	15.00	28.54		
1	1	1	Senior Budget and Management Analyst	31,200.00	94,001.90		
1	1	1	Senior Landscape Architect	15.00	35.46		
4	3	3	Section Chief Engineering and Construction	50,000.00	115,184.63		
2	2	2	Survey Party Chief	31,200.00	66,324.45		
			• •	•	•		



No. of Employees				Salary Schedule		
Budget 2022	December 2022	Budget 2023	Position	Minimum	Maximum	
1	0	0	Surveyor	19.23	52.04	
1	1	1	Surveyor Intern	31,200.00	63,680.88	
40	33	33	_			
			<u>TECHNICIANS</u>			
1	1	1	Chief Engineering and Construction Inspector	29.77	31.77	
13	13	13	Engineering & Construction Inspector	22.42	24.42	
14	14	14	_			
			ADMINISTRATIVE SUPPORT			
2	2	2	Administrative Officer	31,200.00	63,579.75	
1	1	1	Junior Personnel Assistant	31,200.00	53,320.50	
3	3	3	Principal Clerk	17.01	27.55	
6	6	6	_			
		8	VACANT FULL TIME			
65	59	67	TOTAL FULL TIME			
65	59	67	TOTAL DIVISION			

63

URBAN ANALYTICS & INNOVATION

Elizabeth A. Crowe, Ph.D., Director

Mission Statement

To monitor and assess program and service delivery to the citizens of Cleveland by tracking and improving performance of Departments through the incorporation of efficient, effective, and equitable analytics, processes, procedures, and policies while ensuring high levels of accountability, and quality deliverables.

PROGRAM NAME: URBAN DATA LAB / DATA TEAM

OBJECTIVE: To serve as the data center of excellence for the City by enabling improved

decision making through data analytics, increasing transparency through

access to data; and establishing data governance.

ACTIVITY: Develop a lightweight, modern data architecture for analytics including

development of software and identification of data to be collected, stored, and analyzed; create, validate, and maintain dashboards and reports to facilitate improved decision making for city leaders; partner with City departments/divisions to develop and monitor performance indicators; provide training and education to City leaders to better use data to make decisions; deploy an open data portal; establish city-wide governance policies

and procedures for data.

PROGRAM NAME:INNOVATION, ASSESSMENT AND EVALUATION

OBJECTIVE: To facilitate innovation and modernization by assessing and evaluating

administrative, operational, and programmatic performance of departments/

divisions.

ACTIVITY: Gain in-depth understanding of processes or programs; identify gaps and

potential risks; recommend strategies to mitigate risks or improve processes; prepare performance evaluation; incorporate future/current state analysis; monitor process improvement implementation; and establish a

culture of continuous improvement through training and education.

PROGRAM NAME:QUALITY CONTROL

OBJECTIVE: To inspect service requests received from the public through the 311 Call

Center and city systems.

ACTIVITY: Verify service requests are completed timely, accurately, and within service

level agreements; inspect work for quality; and proactively identify infrastructure or property repairs that require service or assessment;

recommend areas for modernization and improvement.



URBAN ANALYTICS & INNOVATION

		Historic Data						
	Output Metric	2020	2021	2022				
1	Number of Inspections Completed, Urban AI inspectors	N/A	1,074	5,702				
2	Number of Referrals, Urban Al inspectors	N/A	926	1,382				

^{*} Note: Figures for 2020 not collected due to COVID



URBAN ANALYTICS & INNOVATION

Expenditures

		2020 Actual		2021 Actual		2022 Unaudited		2023 Budget
Salaries and Wages								
Full Time Permanent	\$	786,789	\$	783,620	\$	682,721	\$	1,141,924
Part-Time Permanent		22,251		_		9,500		47,998
Longevity		2,100		2,400		3,100		3,000
Wage Settlements		7		_		_		_
Vacation Conversion		_		9,741		_		_
Separation Payments		_		3,592		20,905		10,000
Bonus Incentive		_		_		8,000		_
	\$	811,146	\$	799,352	\$	724,226	\$	1,202,922
Benefits								
Hospitalization	\$	102,875	\$	102,875	\$	112,872	\$	180,368
Prescription		21,188		21,060		17,477		37,748
Dental		5,549		5,409		4,209		9,618
Vision Care		745		794		653		1,368
Public Employees Retire System		112,648		115,086		96,484		167,427
Fica-Medicare		11,416		11,257		10,249		17,450
Workers' Compensation		4,946		6,846		8,226		7,121
Life Insurance		494		518		407		759
Other Training & Bushesianal Bush	\$	259,860	\$	263,845	\$	250,577	\$	421,859
Other Training & Professional Dues Travel	\$	11,580	\$	_	\$	_	\$	12,000
Tuition & Registration Fees	*	4,240	4	223	*	2,426	Ψ	10,000
, and a negotiation . ces	\$	15,820	\$	223	\$	2,426	\$	22,000
Contractual Services		-				•		-
Travel- Non-Training	\$	178	\$	166	\$	627	\$	_
Parking In City Facilities		4,785		5,280		7,508		10,500
Property Rental		_		_		_		52,482
	\$	4,963	\$	5,446	\$	8,134	\$	62,982
Materials & Supplies								
Office Supplies	\$	_	\$	112	\$	_	\$	_
Computer Supplies		_		_		43		2,000
Computer Hardware		415		4,831		_		12,000
Computer Software		1,600		709		768		2,000
Just In Time Office Supplies		1,075		508		1,823		4,000
Internal on out Compiles Charres	\$	3,090	\$	6,160	\$	2,634	\$	20,000
Interdepart Service Charges Charges From Print & Repro	\$	2,721	\$	3,171	\$	5,322	\$	5,918
Charges From M.V.M.	Ų	8,581	ڔ	3,013	ڔ	6,598	ų	6,150
Charges From W.V.VIVI.	\$	11,301	\$	6,184	\$	11,919	\$	12,068
	\$	1,106,181	\$	1,081,210	\$	999,916	\$	1,741,831
	<u> </u>	.,.55,101	_	1,001,210	<u> </u>	222,210	<u> </u>	177-717031



URBAN ANALYTICS & INNOVATION

Revenues

	 2020 Actual	 2021 Actual	U	2022 Inaudited	 2023 Budget
Miscellaneous	\$ 5,162	\$ 40,784	\$	923	\$ _
	\$ 5,162	\$ 40,784	\$	923	\$ _

No. of Employees				Salary Schedule			
Budget 2022	December 2022	Budget 2023	Position	Minimum	Maximum		
			ADMINISTRATORS & OFFICIALS				
1	0	0	Administrative Manager	31,200.00	154,629.45		
1	1	1	Assistant Director	36,590.39	165,322.61		
1	1	1	Executive Assistant To The Mayor	50,795.81	204,022.08		
1	1	1	Program Manager	31,200.00	97,501.09		
4	3	3	_				
			<u>PROFESSIONALS</u>				
1	1	1	Asst Mgr Of Audit Ctrl/Pers	31,200.00	69,282.44		
3	1	1	Business Process Analyst	55,000.00	115,220.16		
1	0	0	Business Process Specialist	40,000.00	85,312.80		
0	2	2	Data Base Analyst	31,200.00	132,501.95		
3	2	2	Performance Assessment Specialist	40,000.00	85,312.80		
1	0	0	Systems Analyst	31,200.00	70,429.91		
9	6	6					
			<u>TECHNICIANS</u>				
2	2	2	Quality Control Inspector	31,200.00	65,000.00		
2	2	2	_				
		3	VACANT FULL TIME				
15		14	TOTAL FULL TIME =				
			PART TIME				
		2	VACANT PART TIME	31,200.00	90,644.85		
0	0	2	TOTAL PART TIME				
15	11	16	TOTAL DIVISION				

67

LANDMARKS COMMISSION

Daniel A. Musson, Secretary

Mission Statement

The Landmarks Commission is charged with the preservation of Cleveland's heritage of historic buildings, sites, and districts. The Commission identifies architecturally and historically significant buildings, sites, and districts as local landmarks, and it ensures that appropriate changes occur to those properties according to the Secretary of the Interior's Standards for Rehabilitation.

The Landmarks Commission is an eleven-member board with the charge to safeguard the City's heritage through the preservation of historic buildings and districts. Seven members are appointed by the Mayor, two by the City Council President, and two serve by virtue of office. The Commission office is administered by two full time staff members. The Commission recommends buildings, sites or historic districts that are eligible for local designation as landmarks. It follows established criteria listed in the Landmarks Ordinance, Chapter 161 of the Codified Ordinances. Exterior changes to individual Landmarks or properties within historic districts are reviewed by the Landmarks Commission as part of the building permit process.

Neighborhood-based design review committees act as advisory committees to the Landmarks Commission. The Commission staff conducts a continuing historic building and site survey of Landmark and National Register designation. The Cleveland Landmarks Commission acts as a Certified Local Government in coordination with the State Historic Preservation Office and the National Park Service in National Register designation and cases involving Section 106 Environmental Reviews.

PROGRAM NAME: DESIGN REVIEW

OBJECTIVE:

When large historic districts are created the Landmarks Commission creates local design review committees. The Design Review Committee makes recommendations to the Commission regarding design issues and architectural appropriateness.

ACTIVITY:

The Landmarks Commission staff attends local Design Review Committee meetings. It prepares staff reviews of designs submitted by applicants to Design Review Committees. The Commission staff is also involved in the training and staff support to Design Review Committees.

PROGRAM NAME: PERMITS AND CASES

OBJECTIVE:

The Landmarks Commission makes decisions regarding the granting of Certificates of Appropriateness for the issuance of building permits. The Landmarks Commission staff provides support to the Landmarks Commission for changes to historic property.

ACTIVITY:

The Landmarks Commission staff prepares agendas, minutes, and evidence for Commission meetings. The staff meets with applicants about proposed changes to buildings that have been locally designated. The Landmarks staff reviews and approves many smaller cases on an administrative basis. It prepares larger cases for hearing before the Landmarks Commission, making recommendation on actions that need to be taken. This staff also maintains records of all decisions made by the Commission as well.



LANDMARKS COMMISSION

PROGRAM NAME:SURVEY

OBJECTIVE:

The Landmarks Commission staff identifies buildings, sites, and historic districts for the purpose of Cleveland Landmark and National Register designation. Historic designation recognizes the importance of the property to the City, and may make historic Federal and State tax credits available to property owners.

ACTIVITY:

The Landmarks Commission conducts surveys to assess the significance of historic buildings, sites, and districts and promote historical significance of Cleveland neighborhoods, on a continuing basis. Staff takes photographs, conducts historical and property research, writes architectural descriptions and statements of significance, and prepares legislation for Landmark designation.

			Historic Data	
	Output Metric	2020	2021	2022
1	# Applications reviewed by the Commission	68	94	100
2	# Building permit applications reviewed by Landmarks staff	464	558	515
3	# Landmarks Nominated by the Landmarks Commission	3	5	5
4	# Landmarks designated by City Council	4	2	5



LANDMARKS COMMISSION

Expenditures

		2020 Actual		2021 Actual		2022 Unaudited		2023 Budget
Salaries and Wages								
Full Time Permanent	\$	108,722	\$	113,825	\$	107,301	\$	185,138
Board Members		42,275		41,075		50,578		63,316
Longevity		800		800		800		1,100
Vacation Conversion		_		4,814		_		_
Separation Payments		_		_		44,484		_
Bonus Incentive		_		_		1,000		_
	\$	151,797	\$	160,515	\$	204,163	\$	249,554
Benefits								
Hospitalization	\$	12,052	\$	12,052	\$	22,439	\$	37,616
Prescription		2,638		2,583		2,472		7,924
Dental		600		588		516		1,986
Vision Care		181		180		150		316
Public Employees Retire System		21,497		22,076		22,147		34,938
Fica-Medicare		2,168		2,294		2,924		4,053
Workers' Compensation		1,349		1,376		2,223		1,986
Life Insurance		88		89		78		170
	\$	40,573	\$	41,237	\$	52,950	\$	88,989
Other Training & Professional Dues								
Travel	\$	_	\$	_	\$	1,107	\$	2,950
Professional Dues & Subscript								500
	\$	_	\$	_	\$	1,107	\$	3,450
Contractual Services	,	2.000		5 725		2.706		12.700
Professional Services	\$	3,890	\$	5,735	\$	2,796	\$	12,700
Advertising And Public Notice		_		225		108		500
Parking In City Facilities		257		200	_	91	_	1,000
	\$	4,147	\$	6,159	\$	2,995	\$	14,200
Materials & Supplies Just In Time Office Supplies	\$	349	\$	379	\$	283	\$	900
Just III Tillie Office Supplies	\$	349	\$	379 379	\$	283	\$	900
Interdepart Service Charges	Į.	347	Ą	3/9	Þ	203	ş	900
Charges From Telephone Exch	\$	98	\$	56	\$	69	\$	81
Charges From Print & Repro		625		685		1,020		1,134
Charges From Central Storeroom		3		51		22		29
Charges From M.V.M.		_		_		_		3,000
-	\$	726	\$	792	\$	1,110	\$	4,244
	\$	197,593	\$	209,082	\$	262,609	\$	361,337



LANDMARKS COMMISSION

Revenues

	 2020 Actual	 2021 Actual	 2022 Unaudited	 2023 Budget
Miscellaneous	\$ 1,549	\$ 8,389	\$ _	\$ 2,000
	\$ 1,549	\$ 8,389	\$ _	\$ 2,000

COMPARISON OF STAFFING LEVEL

	No. of Employees			Salary Schedule				
Budget 2022	December 2022	Budget 2023	Position	Minimum	Maximum			
			<u>PROFESSIONALS</u>					
2	1	1	Sr. Assistant City Planner	15.00	33.48			
1	1	1	City Planner	31,200.00	71,484.50			
-		1	VACANT FULL TIME					
3	2	3	TOTAL FULL TIME					
			BOARD MEMBERS					
1	1	1	Chairman of Landmarks Commission	9,538.00	9,538.00			
6	6	6	Member of Landmarks Commission	8,963.00	8,963.00			
7	7	7	TOTAL BOARD MEMBERS					
10	9	10	TOTAL DIVISION					



BOARD OF BUILDING STANDARDS AND APPEALS

Carmella Davis, Executive Secretary

Mission Statement

To maintain and ensure high quality and safe standards in building construction by enforcing the Ohio Building code, the Cleveland Building Code, and the Cleveland Rehabilitation Code.

PROGRAM NAME: APPEALS REVIEW

OBJECTIVES: To fairly hear and decide cases objectively, involving the Ohio Building

Code.

ACTIVITIES: To conduct bi-weekly inter-department staff related cases, meet with

applicants and affected city officials, and recommend actions to the Board and adjudicate each case before the Board.

PROGRAM NAME:OHIO BUILDING CODE REVIEW

OBJECTIVES: To hear and decide cases involving the Ohio Building Code fairly and

objectively.

ACTIVITIES: To hear testimony, interpret the OBC, and adjudicate each case before the

Board at its bi-weekly meetings.

PROGRAM NAME:PERMITS AND CASES

OBJECTIVES: To fairly and objectively hear and decide any cases involving the issuance of

> violation notices, condemnation orders, adjudication orders, notices of nonconformance and similar administrative actions issued against City code.

ACTIVITIES: To conduct bi-weekly meetings, hear testimony by applicants, city officials,

and members of the public regarding appeals from administrative action;

and to interpret the relevant codes,

PROGRAM NAME:RECORD MAINTENANCE

OBJECTIVES: To maintain detailed records of proceeds of the Board of Building Standards

and Building Appeals as required by Charter and laws of the State of Ohio.

ACTIVITIES: To maintain minutes, case files, and records for all appeals, and to

commence conversion of records to digital format.

	Output Metric	Historic Data								
		2020	2021	2022						
1	Ohio Building Codes (OBC) Appeals	3	7	7						
2	Appeal Applications Received	105	157	223						



BOARD OF BUILDING STANDARDS AND APPEALS

Expenditures

Salaries and Wages Full Time Permanent \$ 58,89 \$ 59,00 \$ 50,00			2020 Actual		2021 Actual		2022 Unaudited		2023 Budget
Board Members 29,607 31,525 66,710 49,224 Longevity 700 700 700 700 Vacation Conversion — 6 4,663 — 6 — 6 Bonus Incentive — 6 3,40 — 7 1,30 Overtime — 6 3,00 — 1,30 — 7 1,30 Voertime — 8,940 9,940 9,145,80 9,104,10 1,30 Hospitalization — 1,440 — 1,40 — 1,20 1,20<	Salaries and Wages								
Longevity 700	Full Time Permanent	\$	58,690	\$	59,681	\$	85,176	\$	122,801
Vacation Conversion — 4,663 — — Bonus Incentive — — — 2,000 — Overtime — — — — 1,300 Senefits — — — 5 1,416 \$ 2,0773 \$ 3,000 Prescription — — 9 1,416 \$ 2,0773 \$ 3,000 6,032 — 6,032 — 6,032 — 6,032 — 6,032 — 6,032 — 6,032 — 6,032 — 6,032 — 6,032 — 6,032 — 6,032 — 6,032 — 6,032 — 6,032 — 1,034 — 1,032 — 1,042 — 1,042 — 1,042 — 1,042 — 1,042 — 1,042 — 1,042 — 1,042 — 1,042 — 1,042 — 1,042 —	Board Members		29,650		31,525		66,710		49,254
Bonus Incentive — — 2.00 — — 1.00 Overtime — — 3.00 — — 1.00 Benefits Benefits Benefits — — 5.00 — 5.00 — 6.00 — 9.00 — 9.00 — 9.00 — 9.00 — 9.00 — 9.00 — 9.00 — 9.00 — 9.00 — 9.00 — 9.00 — 9.00	Longevity		700		700		700		700
Overtime Bottom 3 89,04 9 69,09 1 154,566 1 174,115 Benefits Westername Westername Westername Westername Section 1 14,416 \$ 14,416 \$ 20,773 \$ 30,504 Prescription 3,073 3,073 3,599 6,532 Dental 825 804 882 1,683 Vision Care 93 99 128 2,216 Public Employees Retire System 12,585 13,266 19,101 24,286 Fica - Medicare 1,241 1,354 2,170 2,516 Workers' Compensation 862 833 1,671 4,570 Life Insurance 83,313 3,899 1,841 5,704 Life Insurance \$ 3,319 \$ 48,40 5,704 5,704 Life Insurance \$ 3,319 \$ 48,40 \$ 70,422 Westername \$ 4 4 8 \$ 70,422 Taining \$ 7 \$ 4 \$ 2 \$ 2 \$ 2 Court Repo	Vacation Conversion		_		4,663		_		_
Benefits \$ 89,040 \$ 96,909 \$ 154,566 \$ 174,115 Hospitalization \$ 14,416 \$ 14,416 \$ 20,773 \$ 30,004 Prescription 3,007 3,007 3,599 6,532 Dental 825 804 826 1,633 Vision Care 93 99 128 24,286 Public Employees Retire System 12,258 13,266 19,101 24,286 Fica-Medicare 1,241 1,354 2,170 2,516 Workers' Compensation 862 833 1,671 4,570 Life Insurance 4 4 4 6 7,042 Life Insurance 4 4 4 7,042 7,042 Life Insurance 5 3,33 3,890 48,410 7,042 Life Insurance 5 3,2 3,590 4,840 7,042 Life Insurance 5 3,5 3,5 3,5 3,00 3,00 Life Insurance 5 3,5	Bonus Incentive		_		_		2,000		_
Benefits Hospitalization \$ 14,416 \$ 14,416 \$ 20,773 \$ 30,004 Prescription 3,073 3,073 3,599 6,532 Dental 825 804 882 1,683 Vision Care 93 99 12,582 1,266 19,101 2,2456 Public Employees Retire System 12,585 31,369 1,910 2,2516 Fica-Medicare 1,241 1,354 2,170 2,516 Workers' Compensation 862 833 1,671 4,570 Life Insurance 44 44 85 115 Workers' Compensation 862 833 1,671 4,570 Life Insurance 44 44 85 115 Description 862 833 1,671 4,570 Workers' Compensation 862 8 8 8 1,60 Workers' Compensation 862 8 8 8 8 1,60 Workers' Compensation	Overtime		_		340		_		1,360
Hospitalization \$ 14,416 \$ 14,416 \$ 20,773 \$ 30,03 Prescription 3,073 3,073 3,599 6,532 Dental 825 804 882 1,683 Vision Care 93 99 128 2,176 Public Employees Retire System 12,585 13,266 19,101 24,286 Fica-Medicare 1,241 1,354 2,170 2,516 Workers' Compensation 862 833 1,671 4,570 Life Insurance 4 4 48 5 70,422 Life Insurance 4 4 48 5 70,422 Life Insurance 4 4 48 5 70,422 Life Insurance 5 3,339 3,3890 \$48,410 \$70,422 Life Insurance 5 4 48 5 70,422 Life Insurance 5 4 5 4 5 40 Training Employee 5 4 5		\$	89,040	\$	96,909	\$	154,586	\$	174,115
Prescription 3,073 3,073 3,599 6,532 Dental 825 804 882 1,683 Vision Care 93 99 128 216 Public Employees Retire System 12,585 13,266 19,101 24,266 Fica-Medicare 1,241 1,354 2,170 2,516 Workers' Compensation 862 833 1,671 4,570 Life Insurance 4 44 85 11 Life Insurance 5 3,3139 3,309 4,410 4,570 Life Insurance 4 44 48 7,042 Life Insurance 4 4 4 8 1,050 Life Insurance 5 3,3139 3,309 4,410 6 7,042 Life Insurance 5 6 6 5 6 6 4 6 4 6 4 4 6 7 4 4 6 2 2 2 2<	Benefits								
Dental 825 804 882 1,683 Vision Care 93 99 128 216 Public Employees Retire System 12,585 13,266 19,101 24,286 Fica-Medicare 1,241 1,354 2,170 2,516 Workers' Compensation 862 833 1,671 4,570 Life Insurance 44 44 85 115 Worker Training & Professional Due 5 33,399 \$ 48,410 \$ 70,422 Cher Training & Professional Due 5 5 5 6 \$ 20,000 Cher Training & Professional Due 5 5 5 6 \$ 20,000 Cher Training & Professional Due 5 5 5 5 40 \$ 20,000 \$ 20,000 \$ 20,000 \$ 20,000 \$ 20,000 \$ 20,000 \$ 20,000 \$ 20,000 \$ 20,000 \$ 20,000 \$ 20,000 \$ 20,000 \$ 20,000 \$ 20,000 \$ 20,000 \$ 20,000 \$ 20,000 \$ 20,000 \$ 20,000 <	Hospitalization	\$	14,416	\$	14,416	\$	20,773	\$	30,504
Vision Care 93 99 128 218 Public Employees Retire System 12,585 13,266 19,101 24,286 Fica-Medicare 1,241 1,354 2,170 2,516 Workers' Compensation 862 833 1,671 4,570 Life Insurance 44 44 85 115 Charler Training & Professional Dues 5 3,3139 \$ 33,890 \$ 48,410 \$ 70,422 Other Training & Professional Dues Training \$ 7 \$ 7 \$ 45 \$ 40 Training \$ 7 \$ 7 \$ 40 <t< td=""><td>Prescription</td><td></td><td>3,073</td><td></td><td>3,073</td><td></td><td>3,599</td><td></td><td>6,532</td></t<>	Prescription		3,073		3,073		3,599		6,532
Public Employees Retire System 12,585 13,266 19,101 24,286 Fica-Medicare 1,241 1,354 2,170 2,516 Workers' Compensation 862 833 1,671 4,570 Life Insurance 44 44 85 115 S 33,139 \$ 33,890 \$ 48,410 \$ 70,422 Other Training & Professional Dues Training \$ 9 \$ 9 \$ 48,410 \$ 400 Training & Professional Dues Training & Professional Dues Training & Professional Dues Training & Professional Dues Training & Supplies \$ 9 \$ 9 \$ 400 Contractual Services \$ 2,50 \$ 2,50 \$ 2,000 Court Reporter 2,52 2,495 2,580 \$ 20,000 Parking In City Facilities 10 74 800 Wellness Expense Anthem \$ 2,60 \$ 2,644 2,654 32,800 Office Supplies	Dental		825		804		882		1,683
Fica-Medicare 1,241 1,354 2,170 2,516 Workers' Compensation 862 833 1,671 4,570 Life Insurance 44 44 85 115 Cother Training & Professional Dues \$33,139 \$33,890 \$48,410 \$70,422 Other Training & Professional Dues Training \$0	Vision Care		93		99		128		216
Workers' Compensation 862 833 1,671 4,570 Life Insurance 44 44 85 115 Composition of Contractual Services \$ 33,139 \$ 33,890 \$ 48,410 \$ 70,422 Contractual Services \$ - \$ - \$ 400 Professional Services \$ - \$ - \$ 400 Court Reporter 2,520 2,495 2,580 12,000 Parking In City Facilities 150 10 74 800 Mellness Expense Anthem - 139 - - - - Office Supplies 2,676 2,644 2,654 32,800 - Materials & Supplies 2 2 1 60 - - - - - - - -	Public Employees Retire System		12,585		13,266		19,101		24,286
Life Insurance 44 44 85 115 Other Training & Professional Dues Training \$ — <td>Fica-Medicare</td> <td></td> <td>1,241</td> <td></td> <td>1,354</td> <td></td> <td>2,170</td> <td></td> <td>2,516</td>	Fica-Medicare		1,241		1,354		2,170		2,516
Other Training & Professional Dues \$ 33,139 \$ 33,890 \$ 48,410 \$ 70,422 Training \$ - \$ - \$ - \$ 400 \$ - \$ - \$ - \$ 400 \$ - \$ - \$ - \$ 400 Contractual Services \$ - \$ - \$ 20,000 Porfessional Services \$ - \$ - \$ 2,000 Court Reporter 2,520 2,495 2,580 12,000 Parking In City Facilities 150 10 74 800 Wellness Expense Anthem - 139 - - - Wellness Expense Anthem - 139 - - - - Wellness Expense Anthem - 2,644 \$ 2,654 \$ 32,800 - Materials & Supplies - 1,000 400 -	Workers' Compensation		862		833		1,671		4,570
Other Training & Professional Dues Training \$ — \$ — \$ 400 Contractual Services \$ — \$ — \$ 400 Professional Services \$ — \$ — \$ 2000 Court Reporter 2,520 2,495 2,580 12,000 Parking In City Facilities 150 10 74 800 Parking In City Facilities 150 10 74 800 Wellness Expense Anthem — 139 — — — Wellness Expense Anthem — 139 — — — — Wellness Expense Anthem — 139 —	Life Insurance		44		44		85		115
Training \$ - \$ - \$ 400 Contractual Services Frofessional Services \$ - \$ - \$ 400 Professional Services \$ - \$ - \$ 20,000 Court Reporter 2,520 2,495 2,580 12,000 Parking In City Facilities 150 10 74 800 Wellness Expense Anthem - 139 - - - Wellness Expense Anthem - 139 - - - - Wellness Expense Anthem - 139 -		\$	33,139	\$	33,890	\$	48,410	\$	70,422
Contractual Services \$ \$ \$ 400 Professional Services \$ - \$ - \$ 20,000 Court Reporter 2,520 2,495 2,580 12,000 Parking In City Facilities 150 10 74 800 Wellness Expense Anthem - 139 - - - Wellness Expense Anthem - 2,670 \$ 2,644 \$ 2,654 \$ 32,800 Materials & Supplies - - 139 -	Other Training & Professional Dues								
Contractual Services Professional Services \$ — \$ — \$ — \$ 2,500 2,495 2,580 12,000 Court Reporter 2,520 2,495 2,580 12,000 Parking In City Facilities 150 10 74 800 Wellness Expense Anthem — 139 — — — — \$ 2,670 \$ 2,644 \$ 2,654 \$ 32,800 Materials & Supplies Office Supplies \$ — \$ — \$ — \$ — \$ — \$ 100 \$ 1,000 Just In Time Office Supplies 298 170 427 600 Interdepart Service Charges \$ 298 170 427 1,600 Interdepart Service Charges \$ 347 \$ 350 \$ 508 \$ 597 Charges From Telephone Exch \$ 347 \$ 350 \$ 508 \$ 597 Charges From Central Storeroom 701 415 910 1,012 Charges From Central Storeroom 792 76 289 381	Training							\$	400
Professional Services \$ - \$ - \$ 20,000 Court Reporter 2,520 2,495 2,580 12,000 Parking In City Facilities 150 10 74 800 Wellness Expense Anthem - 139 - - - Wellness Expense Anthem - 139 - - - \$ 2,670 \$ 2,644 \$ 2,654 \$ 32,800 Materials & Supplies Office Supplies \$ -		\$	_	\$	_	\$	_	\$	400
Court Reporter 2,520 2,495 2,580 12,000 Parking In City Facilities 150 10 74 800 Wellness Expense Anthem — 139 — — \$ 2,670 \$ 2,644 \$ 2,654 \$ 32,800 Materials & Supplies \$ 7 \$ 7 \$ 7 \$ 1,000 Just In Time Office Supplies 298 170 427 600 Just In Time Office Supplies 298 170 427 600 Enterdepart Service Charges \$ 347 \$ 350 \$ 508 \$ 597 Charges From Telephone Exch \$ 347 \$ 350 \$ 508 \$ 597 Charges From Print & Repro 701 415 910 1,012 Charges From Central Storeroom 792 76 289 381 \$ 1,990 \$ 1,990 \$ 1,990 \$ 1,990 \$ 1,990		خ		ċ		ċ		ċ	20.000
Parking In City Facilities 150 10 74 800 Wellness Expense Anthem — 139 — — \$ 2,670 \$ 2,644 \$ 2,654 \$ 32,800 Materials & Supplies Office Supplies \$ — \$ — \$ — \$ — \$ 1,000 Just In Time Office Supplies 298 170 427 600 \$ 298 \$ 170 \$ 427 1,600 Interdepart Service Charges \$ 347 \$ 350 \$ 508 \$ 597 Charges From Telephone Exch \$ 347 \$ 350 \$ 508 \$ 597 Charges From Print & Repro 701 415 910 1,012 Charges From Central Storeroom 792 76 289 381 \$ 1,840 \$ 841 \$ 1,707 \$ 1,990		\$	2.520	Þ	2 405	\$	2.500	>	
Wellness Expense Anthem — 139 — — \$ 2,670 \$ 2,644 \$ 2,654 \$ 32,800 Materials & Supplies S — \$ 1,000 Office Supplies \$ 9 — \$ 1,000 Just In Time Office Supplies 298 170 427 600 \$ 298 170 \$ 427 \$ 1,600 Interdepart Service Charges 347 \$ 350 \$ 508 \$ 597 Charges From Telephone Exch \$ 347 \$ 350 \$ 508 \$ 597 Charges From Print & Repro 701 415 910 1,012 Charges From Central Storeroom 792 76 289 381 \$ 1,840 \$ 841 \$ 1,707 \$ 1,990	·				•				
Materials & Supplies \$ 2,670 \$ 2,644 \$ 2,654 \$ 32,800 Office Supplies \$ - \$ - \$ - \$ 1,000 Just In Time Office Supplies 298 170 427 600 Interdepart Service Charges \$ 298 \$ 170 \$ 427 \$ 1,600 Charges From Telephone Exch \$ 347 \$ 350 \$ 508 \$ 597 Charges From Print & Repro 701 415 910 1,012 Charges From Central Storeroom 792 76 289 381 \$ 1,840 \$ 841 \$ 1,707 \$ 1,990			150				/4		800
Materials & Supplies Office Supplies \$ — \$ — \$ — \$ — \$ 1,000 Just In Time Office Supplies 298 170 427 600 \$ 298 \$ 170 \$ 427 \$ 1,600 Interdepart Service Charges Charges From Telephone Exch \$ 347 \$ 350 \$ 508 \$ 597 Charges From Print & Repro 701 415 910 1,012 Charges From Central Storeroom 792 76 289 381 \$ 1,840 \$ 841 \$ 1,707 \$ 1,990	Wellness Expense Anthem			_		_		_	
Office Supplies \$ - \$ - \$ - \$ 1,000 Just In Time Office Supplies 298 170 427 600 \$ 298 \$ 170 \$ 427 \$ 1,600 Interdepart Service Charges Charges From Telephone Exch \$ 347 \$ 350 \$ 508 \$ 597 Charges From Print & Repro 701 415 910 1,012 Charges From Central Storeroom 792 76 289 381 \$ 1,840 \$ 841 \$ 1,707 \$ 1,990	Matarials & Supplies	\$	2,670	\$	2,644	\$	2,654	\$	32,800
Just In Time Office Supplies 298 170 427 600 Interdepart Service Charges Charges From Telephone Exch \$ 347 \$ 350 \$ 508 \$ 597 Charges From Print & Repro 701 415 910 1,012 Charges From Central Storeroom 792 76 289 381 \$ 1,840 \$ 841 \$ 1,707 \$ 1,990		\$	_	Ś	_	Ś	_	Ś	1.000
\$ 298 \$ 170 \$ 427 \$ 1,600 Interdepart Service Charges Charges From Telephone Exch \$ 347 \$ 350 \$ 508 \$ 597 Charges From Print & Repro 701 415 910 1,012 Charges From Central Storeroom 792 76 289 381 \$ 1,840 \$ 841 \$ 1,707 \$ 1,990		Y	298	*	170	*	427	*	
Interdepart Service Charges Charges From Telephone Exch \$ 347 \$ 350 \$ 508 \$ 597 Charges From Print & Repro 701 415 910 1,012 Charges From Central Storeroom 792 76 289 381 \$ 1,840 \$ 841 \$ 1,707 \$ 1,990	sust in time office supplies	\$		\$		\$		\$	
Charges From Telephone Exch \$ 347 \$ 350 \$ 508 \$ 597 Charges From Print & Repro 701 415 910 1,012 Charges From Central Storeroom 792 76 289 381 \$ 1,840 \$ 841 \$ 1,707 \$ 1,990	Interdepart Service Charges	7	230	•	170	~	727	•	1,000
Charges From Print & Repro 701 415 910 1,012 Charges From Central Storeroom 792 76 289 381 \$ 1,840 \$ 841 \$ 1,707 \$ 1,990		\$	347	\$	350	\$	508	\$	597
\$ 1,840 \$ 841 \$ 1,707 \$ 1,990	Charges From Print & Repro		701		415		910		1,012
	Charges From Central Storeroom		792		76		289		381
\$ 126,986 \$ 134,455 \$ 207,783 \$ 281,327		\$	1,840	\$	841	\$	1,707	\$	1,990
		\$	126,986	\$	134,455	\$	207,783	\$	281,327



BOARD OF BUILDING STANDARDS AND APPEALS

Revenues

	 2020 Actual	 2021 Actual	 2022 Unaudited	 2023 Budget
Charges For Services	\$ 4,385	\$ 6,450	\$ 11,915	\$ 10,000
Licenses & Permits	_	_	130	_
Miscellaneous	862	5,099	_	_
	\$ 5,247	\$ 11,549	\$ 12,045	\$ 10,000

COMPARISON OF STAFFING LEVEL

No. of Employees		3		Salary Schedule				
Budget 2022			Position	Minimum	Maximum			
			ADMINISTRATORS & OFFICALS					
1	1	1	Assistant Administrator	31,200.00	90,644.85			
1	1	1	Secretary to Board of Building Standards & Appeals	31,200.00	97,476.23			
2	2	2	TOTAL FULL TIME					
			=					
			BOARD MEMBERS					
1	0	0	Chairman of Board of Building Standards & Appeals	9,538.00	9,538.00			
4	4	4	Builder Member Regular	8,963.00	8,963.00			
		1	VACANT BOARD MEMBERS					
5	4	5	TOTAL BOARD MEMBERS					
			=					
7	6	7	TOTAL DIVISION					



BOARD OF ZONING APPEALS

Elizabeth Kukla, Secretary

Mission Statement

To interpret the City's Zoning Code and hear appeals from administrative actions and orders.

PROGRAM NAME:APPEALS REVIEW AND RECORDS MAINTENANCE

OBJECTIVES: To maintain high standards of Code interpretations and administration of

the City's Zoning Code and to maintain detailed records of the proceedings of the Board of Zoning Appeals as required by the City Charter and Laws of the

State of Ohio.

ACTIVITIES: To conduct weekly inter-departmental staff review of all Code related cases,

including, when appropriate, a meeting with applicants and affected City

Officials for an informed recommendation to the Board.

PROGRAM NAME: PERMITS AND ACTIONS

OBJECTIVES: To fairly and objectively hear and decide on actions involving the

interpretation of the City's Zoning Code and any appeal within the authority of the Board from an administrative action or order that may be brought

before it.

ACTIVITIES: To schedule public hearings for testimony by applicants, City Officials and

relevant parties to the appeals regarding the Zoning Code interpretation or

any other administrative action and adjudicate each case.

	0.1.1.1.1.1.1.1.1.1.1.1.1.1.1.1.1.1.1.1	Historic Data								
	Output Metric	2020	2021	2022						
1	# Total Cases Reviewed	206	208	229						
2	# Cases Granted	179	188	169						
3	# Cases Denied	8	7	8						
4	# Cases Dismissed/Withdrawn	19	13	15						
5	#Cases Pending	0	0	37						



BOARD OF ZONING APPEALS

Expenditures

		2020 Actual		2021 Actual		2022 Unaudited		2023 Budget
Salaries and Wages								
Full Time Permanent	\$	118,637	\$	124,940	\$	108,387	\$	118,657
Board Members		39,675		37,370		35,846		45,386
Longevity		600		600		300		775
Vacation Conversion		_		2,994		_		_
Bonus Incentive		_		_		1,000		_
	\$	158,911	\$	165,903	\$	145,533	\$	164,818
Benefits								
Hospitalization	\$	22,541	\$	22,541	\$	25,212	\$	23,836
Prescription		4,392		4,392		4,101		4,662
Dental		1,125		1,097		925		1,084
Vision Care		181		180		152		208
Public Employees Retire System		22,363		23,344		20,166		23,186
Fica-Medicare		2,219		2,331		2,033		2,394
Workers' Compensation		_		1,265		2,875		1,414
Life Insurance		88		89		78		110
	\$	52,908	\$	55,240	\$	55,543	\$	56,894
Other Training & Professional Dues								
Tuition & Registration Fees	\$	835	\$		\$	925	\$	900
	\$	835	\$	_	\$	925	\$	900
Contractual Services		6 7 4 4						42.000
Court Reporter	\$	6,714	\$	5,664	\$	6,235	\$	13,000
Parking In City Facilities		205		3	_			1,400
Matariala O Complia	\$	6,919	\$	5,667	\$	6,235	\$	14,400
Materials & Supplies Office Supplies	\$	179	\$	_	\$	_	\$	400
Just In Time Office Supplies	Ţ	59	J	244	J	719	Ţ	200
Just III Time Office Jupplies	\$	238	\$	244	\$	719	\$	600
Claims, Refunds, Maintenance	ş	230	ş	244	Þ	/13	Þ	600
Judgments, Damages, & Claims	\$	_	\$	_	\$	_	\$	300
	\$		\$		\$		\$	300
Interdepart Service Charges								
Charges From Telephone Exch	\$	1,009	\$	901	\$	1,141	\$	1,342
Charges From Print & Repro		1,848		1,873		2,219		2,468
Charges From Central Storeroom		2,992		3,710		3,861		5,094
	\$	5,849	ċ	6,484	\$	7,221	\$	8,904
	Ą	3,043	\$	0,404	Þ	7,221	Ţ	0,504



BOARD OF ZONING APPEALS

Revenues

	 2020 Actual	 2021 Actual	_	2022 Unaudited	 2023 Budget
Charges For Services	\$ 18,300	\$ 18,400	\$	17,595	\$ 25,000
Licenses & Permits	425	_		_	_
Miscellaneous	_	9,229		_	_
	\$ 18,725	\$ 27,629	\$	17,595	\$ 25,000

COMPARISON OF STAFFING LEVEL

No. of Employees		s		Salary Schedule						
Budget 2022			- · · · · · · · · · · · · · · · · · · ·							
			ADMINSTRATIVE SUPPORT							
1	1	1	Secty Board of Zoning Appeals	31,200.00	97,476.23					
1	1	1	Principal Clerk	17.01	27.55					
2	2	2	TOTAL FULL TIME							
	======		=							
			BOARD MEMBERS							
1	1	1	Chairman of Board of Zoning Appeals	9,538.00	9,538.00					
4	4	4	Member of Board of Zoning Appeals	8,963.00	8,963.00					
5	5	5	TOTAL BOARD MEMBERS							
			=							
7	7	7	TOTAL DIVISION							



Mary L. Bradley, Executive Director

Mission Statement

To create and implement policies and procedures to attract, hire, and promote qualified candidates who will best serve the needs of the citizens of the City of Cleveland.

PROGRAM NAME:POLICY-MAKING

OBJECTIVES: To promulgate and maintain Civil Service rules and policies, to conduct

meetings and administrative hearings.

ACTIVITIES: Facilitate regular Civil Service Commission board meetings to discuss and

act upon related issues; hold hearings for disciplinary actions and other

administrative actions.

PROGRAM NAME:RECORD MAINTENANCE

OBJECTIVES: To maintain accurate test records and certain personnel transactions for

employees in the classified service of Civil service and to certify qualified candidates to appointing authorities for employment with the City of

Cleveland.

ACTIVITIES: Prepare eligible lists from examination results; certify candidates for vacant

positions; maintain seniority records for promotional examinations.

PROGRAM NAME: TESTING

OBJECTIVES: To prepare and administer fair and valid examinations based on job

responsibilities and qualifications and identify qualified individuals for

employment.

ACTIVITIES: Conduct job analysis, job audits and develop and prepare examinations;

prepare and distribute bulletins for test announcements; accept applications for test filings; review applications, test candidates, score examinations and

notify candidates of results.

	0.1.18415	Historic Data							
	Output Metric	2020	2021	2022					
1	Number of Job Postings	200	299	546					
2	Number of Test Bulletins	73	113	214					
3	Number of Applicants	15,597	18,395	23,326					



Expenditures

		2020 Actual		2021 Actual	ι	2022 Jnaudited		2023 Budget
Salaries and Wages								
Full Time Permanent	\$	383,947	\$	357,091	\$	329,582	\$	571,846
Board Members		39,675		39,675		40,269		45,386
Part-Time Permanent		17,119		11,490		28,551		29,858
Longevity		3,275		3,275		2,900		3,075
Vacation Conversion		_		20,183		_		_
Separation Payments		_		1,654		44,684		_
Bonus Incentive		_		_		5,000		_
Overtime		_		3,068		10,542		4,500
	\$	444,016	\$	436,437	\$	461,528	\$	654,665
Benefits	,	F.C. F.3.7	÷	52.620	¢	105 444	,	100 545
Hospitalization	\$	56,537	\$	53,629	\$	105,444	\$	100,545
Prescription		11,691		10,943		12,156		20,522
Dental		1,793		1,773		1,682		4,525
Vision Care		456		497		419		864
Public Employees Retire System		61,214		60,710		57,790		90,549
Fica-Medicare		6,252		6,127		6,426		9,378
Workers' Compensation		3,716		3,721		4,962		4,360
Life Insurance		260		233		207		443
	\$	141,918	\$	137,633	\$	189,087	\$	231,186
Other Training & Professional Dues	÷	420	٠		¢		,	
Travel	\$	439	\$	_	\$	_	\$	1.500
Tuition & Registration Fees		_		755		_		1,500
Other Training Supplies		_		755		_		_
Professional Dues & Subscript	\$	439	\$	755	\$	300 300	\$	1,500
Contractual Services	4	439	Ą	733	J	300	J	1,300
Professional Services	\$	183,630	\$	285,955	\$	112,071	\$	350,000
Court Reporter		2,918		4,741		4,786		16,000
Referee Services		_		_		_		35,000
Medical Services		115,000		225,000		190,000		200,000
Freight Expense		_		_		75		_
Parking In City Facilities		280		52		371		750
	\$	301,827	\$	515,748	\$	307,303	\$	601,750
Materials & Supplies								
Computer Software	\$	330	\$	246	\$	_	\$	750
Food		_		_		89		1,000
Other Supplies		_		338		_		_
Just In Time Office Supplies		1,138		1,910		1,340		4,000
	\$	1,468	\$	2,494	\$	1,429	\$	5,750



Expenditures (Continued)

		2020 Actual		2021 Actual	U	2022 Inaudited		2023 Budget
Maintenance								
Maintenance Contracts	\$	155	\$	_	\$	_	\$	700
	\$	155	\$	_	\$	_	\$	700
Interdepart Service Charges								
Charges From Telephone Exch	\$	3,425	\$	3,157	\$	3,041	\$	3,577
Charges From Print & Repro		3,578		5,900		6,583		7,320
Charges From Central Storeroom		107		145		638		841
	\$	7,111	\$	9,203	\$	10,261	\$	11,738
	\$	896,934	\$	1,102,269	\$	969,908	\$	1,507,289
Revenues								
		2020 Actual		2021 Actual		2022 Inaudited		2023 Budget
Miscellaneous	\$	3,717	\$	22,942	\$	_	\$	_
	¢	2 717	ċ	22 0/12	ċ		Ċ	



COMPARISON OF STAFFING LEVEL

	No. of Employees			Salary Schedule				
Budget 2022	December 2022	Budget 2023	Position	Minimum	Maximum			
			ADMINISTRATORS & OFFICIALS					
1	0	0	Secretary of the Civil Service Commission	31,200.00	114,679.12			
1	1	1	Assistant Director - General	36,590.39	165,322.61			
1	1	1	Administrative Manager	31,200.00	154,629.45			
3	2	2	_					
			<u>PROFESSIONALS</u>					
1	0	0	Chief Civil Service Examiner	31,200.00	83,376.71			
2	0	0	Civil Service Examiner II	31,200.00	72,117.04			
1	1	1	Civil Service Examiner III	31,200.00	79,980.75			
1	0	0	Personnel Assistant	31,200.00	52,381.41			
1	1	1	Supervisor of Civil Service Records	31,200.00	64,468.16			
6	2	2	_					
		4	VACANT FULL TIME					
9	4	8	TOTAL FULL TIME					
			PART TIME					
1	1	1	Assistant Administrator	31,200.00	90,644.85			
1	1	1	TOTAL PART TIME					
5	4	4	Board Members					
		1	VACANT BOARD MEMBERS					
5	4	5	TOTAL BOARD MEMBERS					
15	9	14	TOTAL DIVISION					

81

COMMUNITY RELATIONS BOARD

Angela D. Shute-Woodson, Director

Mission Statement

To promote amicable relations among the racial and cultural groups within the community.

The Community Relations Board is responsible by City Ordinance for improving cross-cultural relationships in a city with a population, which reflects a wide diversity of racial, ethnic and religious heritage. The mission of the Board is to resolve community conflicts and ameliorate inequities based on racial and social biases, and develop proactive strategies for affirmative actions and programs that promote multi-cultural harmony. The board's emphasis is upon the implementation of proactive activities that promotes diversity and unity. The board responds to resident complaints, investigates sources of community conflict and provides planning assistance and alternative dispute resolution techniques to residents and organizations for resolving neighborhood concerns and appreciating the value and importance of cultural openness and diversity to the well being and future development of the City of Cleveland.

Program activities focus on the most commonly identified concerns of the community which include police-community cooperation, youth and young adult intervention, culturally and socially segregated housing patterns and relationships involving our schools, youth and neighborhood residents. Primary functions are coordinating police-citizen committees; mediation, conciliation and alternative dispute resolution services; helping to develop community and human relations development activities; administering the City's law enforcement and community assistance protocol for the prevention of ethnic intimidation and response to victims; promoting multicultural arts and educational events; monitoring police professional standards and practices policy; planning and facilitating human relations training for police, city employees and community groups; coordinating multi-cultural dialogue groups; provide crisis response and violence interruption; referring youth to healthy alternatives.

PROGRAM NAME: COMMUNITY OUTREACH

OBJECTIVES:

To promote cultural harmony and mutual understanding in the City of Cleveland by helping residents implement proactive strategies for resolving community concerns and developing mechanisms for people of all religious, racial or ethnic backgrounds to cooperatively improve the quality of life citizen to citizen, neighborhood to neighborhood and building sustainable relationships from Cleveland to the world.

ACTIVITIES:

The Community Relations Board (Hereinafter referred to as the "CRB") provides planning assistance for groups and agencies who seek to promote positive social and cultural relationships in the community. The CRB investigates the sources and conditions of problems and complaints that are disruptive to the quality of life in the city neighborhoods, especially when an individual or group is violated because of their protected class (race, ethnicity, religion, sexual orientation, gender identity, familial status, etc.) The CRB assists in coordinating fair and equitable service delivery to Cleveland's multicultural and diverse population. The CRB administers the priority protocol for preventing and responding to racial and ethnic violence and intimidation in coordination with the police, prosecutor's office, the municipal and county courts and support service agencies. The CRB coordinates resident and organizational involvement through diverse and multi-cultural dialogue groups. The CRB maintains liaisons to individuals



and groups interested in addressing the concerns and serving the special needs of various groups from the City of Cleveland's multicultural and diverse populations. The CRB establishes support networks and facilitate relationships to attain sustainable community networks. The CRB investigates and provides referral services for any complaint of discrimination based on the City of Cleveland's protected classes. The CRB provides conciliation services on referral from citizens, community organizations and institutions, the police and other city agencies.

PROGRAM NAME: COMMUNITY REENTRY

OBJECTIVES: The Community Relations Board identifies resources and provides referrals

and advocacy for formerly incarcerated individuals that return to the City of

Cleveland from correctional facilities.

ACTIVITIES:

The Community Relation Board hosts workshops and resource fairs and refer formerly incarcerated individuals that return to our community to community and faith-based social services, training and employment opportunities. The CRB also has special programs to teach entrepreneurship and other skills to help the formerly incarcerated individuals contribute our community. The CRB also provides advocacy for this group of individuals to help them overcome any potential barriers to social and economic inclusion in our society.

PROGRAM NAME:HUMAN RELATIONS CIVIL RIGHTS TRAINING AND COMMUNITY EDUCATION

OBJECTIVES:

To support and direct members and staff in fulfilling the community relations goals of the Board and city government. To develop the skills of city employees and community groups that will increase community cooperation and minority participation in the productive life of the City. To increase public awareness of and confidence in the role of the Community Relations Board and City government for solving problems that strain intergroup relationships. To reduce racial and cultural stereotypes which create social inequalities, conflicts and instability.

ACTIVITIES:

Perform curricula and program design. Provide human relations in-service training for police and city employees. Conduct human relations workshops for community groups and agencies. Provide mediation training for community and youth serving organizations and schools. Provide research evaluation, planning and administration. Conduct Community Relations Board meetings, sub-committees and special hearings. Provide information to the public. Coordinate community forums, conferences, and cultural events. Maintain contacts with all groups throughout the community that want to foster cultural unity and diversity. Review and evaluate existing community resources for mediations, human relations training and youth intervention.

PROGRAM NAME:POLICE/COMMUNITY COOPERATION AND SPECIAL EVENTS

OBJECTIVES:

To create and strengthen mechanisms for cooperation between citizens and police; Enhance the professional skills of police officers to incorporate the community as a resource for effective law enforcement. To heighten police and citizens' awareness of their roles and responsibilities related to the perception of public safety.

ACTIVITIES:

The CRB administers police district citizen committees and zone meetings; Monitors the investigative standards and complaint practices of police; Coordinates Crime Prevention Fairs for the Division of Police; Provides human relations in-service training for police; Conducts community workshops, training and conferences on safety and law enforcement; Coordinates the annual Cleveland Night Out Against Crime and district police/community awards ceremonies; Coordinates citywide court watch program to work with citizens to follow high profile case or cases of particular citizens interests; Develop and establish a Special Events section as a one-stop promoter's service for municipal service coordination.

PROGRAM NAME: YOUTH COMMUNITY DIVERSION/CRISIS & COMMUNITY INTERVENTION (OPERATION FOCUS)

OBJECTIVES:

This program is a joint effort between the Cleveland Division of Police and the Cuyahoga County Juvenile Court System. The program's purpose is to develop and administer accountability-based sanctions for first-time juvenile offenders of misdemeanor and status offenses. We believe that early intervention in the lives of first-time offenders will prevent some juveniles from committing future violations. The CRB has also initiated "Operation Focus." This intervention strategy is modeled after an evidence-based strategy utilized in other cities and recognized by the U.S. Dept of Justice as a best practice.

ACTIVITIES:

Caseworkers administer accountability-based sanctions for first-time juvenile offenders of misdemeanors and status offenses. This program offers early intervention for youth to prevent future violations. Caseworkers also assess the needs of each individual child and family. They refer youth and their families to appropriate community resources and services. They give families options to deal with the difficulties their children are facing. Street outreach workers (Peacemaker Alliance) serve as violence interrupters by responding to hot spot areas to mediate between feuding groups and prevent youth violence. The Community Relations Board also conducts community interventions (Call Ins) to send a clear message to Group Member Individuals. The message is clear: "gun violence and open air drug markets will stop or there will be group-based accountability and sanctions."



	0.1.1.1.1.1.1		Historic Data	
	Output Metric	2020	2021	2022
1	# Youth Served	84	40	95
2	# of Notifications and Deployment	159	149*	108*
3	# of Specific Outreach Engagements by District 1 District 2 District 3 District 4 District 5	n/a n/a n/a n/a n/a	250 240 n/a* 240 5*	600 600 116* 460 460
4	# of Cultural Events and Engagements Completed Asian Hispanic Faith	n/a n/a n/a	n/a n/a n/a	240 800 120

^{*}Data impacted by three vacant positions.

Note: n/a indicates data unavailable due to the pandemic.



Expenditures

		2020 Actual		2021 Actual		2022 Unaudited		2023 Budget
Salaries and Wages								
Full Time Permanent	\$	1,109,165	\$	1,088,503	\$	1,016,459	\$	1,170,378
Board Members		82,430		86,975		108,677		108,126
Longevity		6,775		6,875		6,850		7,175
Wage Settlements		9		_		_		_
Vacation Conversion		_		11,309		_		_
Separation Payments		_		1,558		10,916		_
Bonus Incentive		_		_		10,000		_
Overtime		480		258		_		_
	\$	1,198,859	\$	1,195,478	\$	1,152,902	\$	1,285,679
Benefits								
Hospitalization	\$	214,341	\$	218,450	\$	225,632	\$	239,226
Prescription		45,552		45,892		40,604		50,130
Dental		10,957		10,660		8,779		11,643
Vision Care		1,923		1,877		1,599		2,172
Public Employees Retire System		168,160		171,243		158,381		180,915
Fica-Medicare		15,825		15,686		15,065		17,643
Workers' Compensation		9,245		22,488		16,409		10,518
Life Insurance		928		888		807		1,134
Unemployment Compensation		1,656		_		_		_
	\$	468,588	\$	487,184	\$	467,276	\$	513,381
Other Training & Professional Dues								
Travel	\$	_	\$	_	\$	1,390	\$	5,000
Tuition & Registration Fees				4,053		1,803		5,000
	\$	_	\$	4,053	\$	3,192	\$	10,000
Contractual Services								
Professional Services	\$	250,000	\$	200,000	\$	_	\$	450,000
Mileage (Private Auto)		1,463		668		1,660		5,000
Parking In City Facilities		2,338		1,532		2,050		3,500
Property Rental								58,164
	\$	253,801	\$	202,200	\$	3,711	\$	516,664
Materials & Supplies Office Supplies	ė	40	ċ		ċ		ċ	2 000
Office Supplies	\$	1 040	\$	42	\$	_	\$	3,000
Food Special Events Supplies		1,049		42		_		1,000
Special Events Supplies		1 610		1.004		2.400		1,000
Just In Time Office Supplies		1,610		1,984	_	2,499		5,400
	\$	2,707	\$	2,026	Ş	2,499	\$	10,400



Expenditures (Continued)

	 2020 Actual	 2021 Actual	 2022 Unaudited	 2023 Budget
Interdepart Service Charges				
Charges From Telephone Exch	\$ 13,768	\$ 14,029	\$ 13,316	\$ 15,665
Charges From Print & Repro	4,805	4,047	12,913	14,359
Charges From Central Storeroom	2,590	2,079	3,268	4,312
Charges From M.V.M.	46	46	474	500
	\$ 21,210	\$ 20,200	\$ 29,970	\$ 34,836
	\$ 1,945,165	\$ 1,911,140	\$ 1,659,550	\$ 2,370,960
Revenues				
	 2020 Actual	 2021 Actual	 2022 Unaudited	 2023 Budget
Miscellaneous	\$ 9,245	\$ 54,775	\$ 7	\$ _
	\$ 9,245	\$ 54,775	\$ 7	\$ _



COMPARISON OF STAFFING LEVEL

	No. of Employees			Salary Schedule			
Budget 2022	December 2022	Budget 2023	Position	Minimum	Maximum		
			ADMINISTRATORS & OFFICIALS				
1	1	1	Assistant Director	36,590.39	165,322.61		
1	1	1	Exec. Director Community Relations Board	50,795.81	204,022.08		
2	2	2	_				
			PROFESSIONALS				
1	1	1	Administrative Manager	31,200.00	154,629.45		
1	0	0	Assistant Administrator	31,200.00	90,644.85		
2	2	2	Case Worker II	16.27	23.43		
2	2	2	Community Relations Rep. I	15.00	22.38		
1	1	1	Community Relations Rep. II	15.00	27.05		
1	1	1	Community Relations Rep. III	15.00	33.48		
1	0	0	Grant Administrator	31,200.00	88,520.98		
10	9	9	Project Coordinator	31,200.00	99,702.63		
2	2	2	Project Director	31,200.00	88,646.98		
21	18	18	_				
		2	VACANT FULL TIME				
23	20	22	TOTAL FULL TIME =				
			BOARD MEMBERS				
1	1	1	Member of Community Relations Board-Chair	9,538.00	9,538.00		
11	11	11	Member of Community Relations Board	8,963.00	8,963.00		
12	12	12	TOTAL BOARD MEMBERS				
35	32	34	TOTAL DIVISION				



Joyce P. Huang, Director

Mission Statement

The Cleveland City Planning Commission advocates for the preservation and establishment of prosperous communities that are authentic and diverse providing equitable access to the resources necessary for residents to thrive. We accomplish this by enhancing physical development, preserving the City's history, and creating places for people that are healthy, sustainable and vibrant for current and future generations.

The City Planning Commission is composed of seven members, six of whom are mayoral appointments and the seventh is an appointment of City Council. The Planning Commission is responsible for adopting and maintaining a General Plan for the City, maintaining the City's Zoning Map and Code, undertaking capital improvements planning, and conducting design review in neighborhood and downtown districts. The Commission is responsible for reviewing and acting upon all legislation regarding planning, zoning, capital improvements, and physical development.

The City Planning department is staff to the City Planning Commission and provides a variety of planning services to the Mayor, City Council, City departments, neighborhood organizations, and the general public.

PROGRAM NAME:ADMINISTRATIVE SERVICES

OBJECTIVES: To provide financial, personnel and logistical support to the operating

sections of City Planning Commission staff.

ACTIVITIES: Preparation and monitoring of departmental budget, grants, contract

administration, personnel management, and clerical services.

PROGRAM NAME: NEIGHBORHOOD AND COMPREHENSIVE PLANNING

OBJECTIVES: To provide ongoing planning services necessary to facilitate appropriate

development and revitalization, and to prepare comprehensive plans for the

city, its neighborhoods, and the region.

ACTIVITIES: Preparation, updating and implementation of a comprehensive Citywide

Plan. Coordination of citywide design review committees and facilitation of City of Cleveland land bank. Planning for the lakefront, riverfront, Euclid Corridor, Inner belt and other large-scale planning districts; and analysis and dissemination of statistical information, including ensuring a complete

count in the decennial U.S. Census.

PROGRAM NAME:PLANNING ADMINISTRATION

OBJECTIVES: To ensure effective and expeditious action on all mandatory legislative

referrals and design reviews within applications subject to City Planning

approval.

ACTIVITIES: Review of all legislation referred to the Planning Commission; review of

project design within the City's design review districts; provision of staff support to the City Planning Commission and its Design Review Advisory

Committee.

PROGRAM NAME:URBAN DESIGN AND INFRASTRUCTURE

OBJECTIVES:

To provide design services and to prepare urban design plans necessary to facilitate appropriate development. Coordination of transportation and streetscape improvements, and capital improvement planning principally in neighborhood business districts, the central business district, and along the lakefront.

ACTIVITIES:

Preparation of urban design plans for districts and large-scale projects; preparation of design guidelines; evaluation of design elements of development projects; provision of design assistance to City departments, City Council, neighborhood organizations, developers and citizens.

PROGRAM NAME:ZONING AND TECHNOLOGY

OBJECTIVES:

To ensure that the City has an up-to-date Zoning Code and Zoning Map and to provide professional advice to the City Planning Commission, the Board of Zoning Appeals, and the City Council regarding matters pertaining to the Zoning Code and Zoning Map. Provision of mapping service, maintenance of the city street line and lot line base map series, and preparation of GIS computerized mapping products.

ACTIVITIES:

Preparation of zoning studies and legislation amending the City's Zoning Code or Zoning Map; review of Zoning Appeals, Zoning Code, and Zoning Map changes; provision of staff support to the City Planning Commission and the City Planning Committee of Council; maintenance of the City's official zoning map series.

	Outrout Martin	Historic Data								
	Output Metric	2020	2021	2022						
1	# of items on ArcGIS Online shared to the public	n/a	n/a	15						
2	# of map changes passed by City Council	n/a	n/a	14						
3	# of Design Review Cases	236	238	215						



Expenditures

	 2020 Actual	 2021 Actual	 2022 Unaudited	 2023 Budget
Salaries and Wages				
Full Time Permanent	\$ 1,236,343	\$ 1,230,624	\$ 1,181,211	\$ 1,622,605
Board Members	36,945	40,950	37,497	54,354
Part-Time Permanent	_	_	2,204	_
Longevity	5,250	5,475	4,875	5,475
Vacation Conversion	_	19,811	_	_
Separation Payments	_	13,163	14,791	68,000
Bonus Incentive	_	_	17,000	_
	\$ 1,278,538	\$ 1,310,022	\$ 1,257,577	\$ 1,750,434
Benefits				
Hospitalization	\$ 195,261	\$ 188,948	\$ 257,922	\$ 285,625
Prescription	41,037	39,808	36,811	58,766
Dental	10,003	9,747	8,604	14,220
Vision Care	1,660	1,716	1,441	2,260
Public Employees Retire System	178,476	185,488	170,464	229,276
Fica-Medicare	17,394	17,798	16,956	24,732
Workers' Compensation	9,930	11,379	14,173	12,345
Life Insurance	878	870	766	1,283
	\$ 454,637	\$ 455,753	\$ 507,137	\$ 628,507
Other Training & Professional Dues				
Travel	\$ _	\$ _	\$ 3,355	\$ 6,000
Tuition & Registration Fees	 75	505	2,975	8,000
	\$ 75	\$ 505	\$ 6,330	\$ 14,000
Contractual Services				
Professional Services	\$ 80,200	\$ 500,000	\$ _	\$ 50,000
Advertising And Public Notice	_	_	1,449	2,500
Program Promotion	37,417	_	_	_
Participation Fee	_	_	5,549	6,250
Parking In City Facilities	1,034	1,094	325	1,000
Other Contractual	67,000	45,750	10,460	75,000
Local Match-Grant Programs	 	 	 150,000	 150,000
	\$ 185,651	\$ 546,844	\$ 167,783	\$ 284,750
Materials & Supplies				
Office Supplies	\$ 207	\$ 686	\$ 1,102	\$ 2,000
Computer Hardware	172	_	2,246	5,000
Computer Software	3,987	3,352	293	9,000
Just In Time Office Supplies	 2,546	 2,735	 2,768	 5,000
	\$ 6,913	\$ 6,773	\$ 6,408	\$ 21,000



Expenditures (Continued)

	 2020 Actual	 2021 Actual	 2022 Unaudited	 2023 Budget
Interdepart Service Charges				
Charges From Telephone Exch	\$ 6,019	\$ 5,579	\$ 5,947	\$ 6,996
Charges From Print & Repro	21,735	5,261	6,733	7,487
Charges From Central Storeroom	437	339	441	582
Charges From M.V.M.	1,550	626	1,295	1,962
	\$ 29,741	\$ 11,805	\$ 14,416	\$ 17,027
Capital Outlay				
Transfer To Capital Project	\$ _	\$ _	\$ 648,000	\$ 200,000
	\$ _	\$ _	\$ 648,000	\$ 200,000
	\$ 1,955,555	\$ 2,331,702	\$ 2,607,651	\$ 2,915,718
Revenues				
	 2020 Actual	 2021 Actual	 2022 Unaudited	 2023 Budget
Miscellaneous	\$ 9,930	\$ 67,018	\$ 361	\$ _
	\$ 9,930	\$ 67,018	\$ 361	\$ _



COMPARISON OF STAFFING LEVEL

	No. of Employees dget December Budget			Salary Schedule				
Budget 2022	2022	Budget 2023	Position	Minimum	Maximum			
			ADMINISTRATORS & OFFICIALS					
1	1	1	Assistant Director	36,590.39	165,322.61			
1	1	1	Planning Director	50,795.81	191,316.74			
1	1	1	Private Secretary to the Director of City Planning	31,200.00	154,629.45			
3	3	3	_					
			ADMINISTRATIVE SUPPORT					
1	1	1	Secretary	15.61	20.52			
1	1	1	_					
			<u>PROFESSIONALS</u>					
0	1	1	Administrative Manager	31,200.00	90,644.85			
1	0	0	Architect	15.00	35.43			
2	2	2	Assistant Administrator	31,200.00	90,644.85			
4	4	4	Chief City Planner	31,200.00	97,476.23			
7	4	4	City Planner	31,200.00	71,484.50			
5	4	4	Project Coordinator	31,200.00	99,702.63			
1	1	1	Senior Assistant City Planner	15.00	33.48			
20	16	16	_					
		3	VACANT FULL TIME					
24		23	TOTAL FULL TIME =					
			BOARD MEMBERS					
6	6	6	Member of City Planning Commission	8,963.00	8,963.00			
6	6	6	TOTAL BOARD MEMBERS					
30	26	29	TOTAL DIVISION					



BOXING AND WRESTLING COMMISSION

Abdul A. Muhaymin, Chairman

The Commission approves and supervises all amateur boxing contests and professional wrestling exhibitions. Other commission duties include training and furnishing officials for all bouts, as well as overseeing tickets, receipts and fund disbursements.

\$



BOXING AND WRESTLING COMMISSION

Expenditures

Miscellaneous

	 2020 Actual	 2021 Actual	 2022 Unaudited	 2023 Budget
Salaries and Wages				
Board Members	\$ 7,775	\$ 7,775	\$ 7,775	\$ 9,544
Part-Time Permanent	7,200	7,200	2,400	17,932
	\$ 14,975	\$ 14,975	\$ 10,175	\$ 27,476
Benefits				
Hospitalization	\$ _	\$ _	\$ 2,565	\$ _
Public Employees Retire System	2,097	2,097	1,551	3,848
Fica-Medicare	217	217	148	402
Workers' Compensation	127	128	119	100
	\$ 2,441	\$ 2,442	\$ 4,381	\$ 4,350
	\$ 17,416	\$ 17,417	\$ 14,556	\$ 31,826
Revenues				
	 2020 Actual	 2021 Actual	 2022 Unaudited	 2023 Budget

COMPARISON OF STAFFING LEVEL

\$

127

127 \$

820 \$

820 \$

	No. of Employees			Salary S	chedule
Budget 2022	December 2022	Budget 2023	Position	Minimum	Maximum
			BOARD MEMBERS		
1	1	1	Chairman Boxing & Wrestling Commission	9,538.00	9,538.00
2	0	0	Commission Member	8,963.00	8,963.00
3	1	1			
		2	VACANT MEMBERS		
3	1	3	TOTAL DIVISION		

95

OFFICE OF SUSTAINABILITY

Sarah E. O'Keeffe, Director

Mission Statement

The Mayor's Office of Sustainability leverages Cleveland's wealth of assets by collaborating with the community to improve the economic, environmental and social well-being of citizens, visitors and employees in the context of a rapidly changing climate. To lead by example, the Office develops and implements policies and programs with City departments to embrace a culture of sustainability and to establish an equitable path to carbon neutrality by 2050

Established in 2005, the Mayor's Office of Sustainability works to lead and empower Cleveland to be a global leader in urban sustainable living, commerce, operations and community. Primary goals of our office include:

- Using restorative environmental sustainability as a tool for efficiency and resiliency in city operations for equitable economic development and job creation in the community
- Providing tools and resources to make environmental sustainability and climate change mitigation, adaptation and resilience core values and actionable strategies for City departments
- Fostering a culture beyond city walls that embraces sustainability action through education, outreach and community engagement and contribution to a thriving green city on a blue lake

PROGRAM NAME: CLEVELAND CLIMATE ACTION PLAN

OBJECTIVE:

Implement the Cleveland Climate Action Plan (CAP), a community-wide plan to reduce Cleveland's greenhouse gas (GHG) emissions via a decarbonization planning pathway that will align with the Paris Accord and will seek to achieve a net-zero carbon goal by 2050.

- Decarbonization (decrease of carbon emissions across all areas)
- Energy Management and Renewable Energy
- Built Environment (transportation, land use)
- Nature-Based Solutions (urban forestry, stormwater management)
- Circular Economy (elimination of waste, establish new feedstocks)
- Cross-cutting Priorities: Climate Justice and Social Determinants of Health equitable economic development, social cohesion, education are woven through all aspects of this work.

ACTIVITY:

Coordinate with community organizations, business leaders, other governmental entities and authorities to collaboratively advance various projects and programs to achieve the CAP goals through education, strategic planning, securing funding, piloting various aspects of programs, and convening stakeholders in this work

PROGRAM NAME: SUSTAINABLE CLEVELAND MUNICIPAL ACTION PLAN (SC-MAP)

OBJECTIVE:

Lead planning and support implementation of SC-MAP actions to enable the City to lead by example in sustainability and achieving city-based goals for the climate action plan. Serve as internal "consultant" to various city departments to update and advance each area of the SC-MAP for implementation, and tracking progress

ACTIVITY:

Update and support implementation of the Sustainable Municipal Building Policy and Green Building Standards; manage energy consumption tracking, identify energy efficiency savings and renewable energy source opportunities; identify opportunities for and support design, planning and implementation of sustainable built environment infrastructure, nature-based solutions to mitigate climate change impacts and historical environmental justice issues, and processes and efforts for waste elimination and the building of circular economy; engage and educate employees; identify, obtain and manage various grants. Establish policy that empowers the city to advance implementation of the SC-MAP, in collaboration with city council and the community.

PROGRAM NAME: SUSTAINABLE CLEVELAND

OBJECTIVE:

Lead Sustainable Cleveland, an ongoing initiative that engages people from all walks of life, working together to design and develop a thriving and resilient Cleveland region.

ACTIVITY:

Coordinate convening of stakeholders from across the city and region and collaborate with community organizations to promote equity, climate and environmental justice and sustainable practices at home, at work and in the community.



		Historic Data						
	Output Metric	2020	2021	2022				
1	Number of external stakeholder engagements	32	56	106				
1a	Number of participants	778+	1,142+	1,253+				
2	Number of internal stakeholder engagements	Not tracked separately	Not tracked separately	5				
2a	Number of internal city participants	Not tracked separately	Not tracked separately	55				
3	Number of active solar installations through programs that are directly influenced by or managed by the City of Cleveland - RESIDENTIAL	N/A	N/A	4				
4a	Number of EV charging station installs through programs that are directly influenced by or managed by the City of Cleveland – PUBLICLY ACCESSIBLE	0	0	1				
4b	Total Number of Grants Awarded	0	6	3				
5	Total amount of grants accounted for and accepted, not expended	n/a*	\$205,000	\$105,000				

^{*}During the pandemic, there were existing grant funds being managed but not accepted. Therefore, 2020 data is not applicable to this metric.



Expenditures

		2020 Actual		2021 Actual		2022 Unaudited		2023 Budget
Salaries and Wages								
Full Time Permanent	\$	585,762	\$	603,375	\$	462,072	\$	704,172
Part-Time Permanent		_		_		58,348		40,000
Longevity		1,850		2,325		1,825		1,350
Vacation Conversion		_		5,975		_		_
Separation Payments		8,191		4,391		46,062		_
Bonus Incentive						8,000		
Benefits	\$	595,803	\$	616,066	\$	576,306	\$	745,522
Hospitalization	\$	50,470	\$	53,812	\$	74,363	\$	67,411
Prescription		11,224		11,975		8,832		14,894
Dental		2,463		2,516		1,701		3,498
Vision Care		689		770		524		756
Public Employees Retire System		79,984		89,300		72,902		104,563
Fica-Medicare		8,492		8,786		8,226		10,812
Workers' Compensation		3,913		5,314		6,529		61,960
Life Insurance		405		418		352		555
Unemployment Compensation		_		_		1,150		_
	\$	157,640	\$	172,889	\$	174,577	\$	264,449
Other Training & Professional Dues								
Travel	\$	1,260	\$	_	\$	8,871	\$	7,750
Tuition & Registration Fees		3,936		450		3,800		3,500
Training		_		369		_		1,000
Professional Dues & Subscript		8,261		8,642		10,659		9,500
	\$	13,457	\$	9,461	\$	23,330	\$	21,750
Contractual Services	.	65.246	<u>,</u>	176 151	,	12.056	,	110,000
Professional Services	\$	65,346	\$	176,151	\$	12,956	\$	119,000
Advertising And Public Notice		_		1,862		2,700		3,000
Program Promotion		_		450		952		
Property Rental		-		450		1,800		58,018
Other Contractual	\$	86,454 151,800	\$	223,117	\$	48,882 67,290	\$	61,000 241,018
Materials & Supplies	•	131,800	Ţ	223,117	Ą	07,290	Ą	241,016
Computer Hardware	\$	1,780	\$	_	\$	_	\$	_
Computer Software		_		8,175		3,435		5,000
Small Equipment		25,784		31,009		10,816		32,000
Electrical Supplies		22,218		1,472		_		43,450
Just In Time Office Supplies		765		1,735		1,980		1,500
	\$	50,547	\$	42,391	\$	16,232	\$	81,950



Expenditures (Continued)

	 2020 Actual	 2021 Actual	 2022 Unaudited	 2023 Budget
Interdepart Service Charges				
Charges From Telephone Exch	\$ 1,958	\$ 5,369	\$ 5,584	\$ 6,569
Charges From Print & Repro	2,028	2,642	2,677	2,980
	\$ 3,986	\$ 8,011	\$ 8,261	\$ 9,549
Capital Outlay				
Fixtures	\$ _	\$ 15,062	\$ _	\$ _
Transfer To Capital Project	_	_	30,000	_
	\$ _	\$ 15,062	\$ 30,000	\$ _
	\$ 973,233	\$ 1,086,998	\$ 895,997	\$ 1,364,238
Revenues				
	 2020 Actual	 2021 Actual	 2022 Unaudited	 2023 Budget
Grant Revenue	\$ 500	\$ 25,000	\$ _	\$ _
Miscellaneous	3,913	25,554	27	_
	\$ 4,413	\$ 50,554	\$ 27	\$ _



COMPARISON OF STAFFING LEVEL

	No. of Employees			Salary S	chedule
Budget 2022	December 2022	Budget 2023	Position	Minimum	Maximum
			ADMINISTRATORS & OFFICIALS		
1	0	0	Assistant Director	36,590.39	165,322.61
1	1	1	Executive Assistant to The Mayor	50,795.81	204,022.08
1	0	0	Special Assistant to The Mayor	31,200.00	133,803.08
3	1	1	_		
			<u>PROFESSIONALS</u>		
2	1	1	Administrative Manager	31,200.00	154,629.45
2	3	3	Assistant Administrator	31,200.00	90,644.85
1	0	0	Office Manager	31,200.00	54,845.04
3	4	4	Project Coordinator	31,200.00	99,702.63
8	8	8	_		
		1	VACANT FULL TIME		
11	9	10	TOTAL FULL TIME		
			PART TIME		
		2	VACANT PART TIME		
0	0	2	TOTAL PART TIME		
11	9	12	_ _ TOTAL DIVISION		
		14			

OFFICE OF EQUAL OPPORTUNITY

Tyson T. Mitchell, Director

Mission Statement

To promote equity of economic benefit for Clevelanders by ensuring compliance with contractor goals and requirements as required by Codified Ordinances. This is achieved by providing contractor assistance and support and by being an advocate for enterprise and employment to promote Self Help" with a commitment to excellence in public service. OEO also serves as the advocate for Community Benefit Agreements with our private sector partners.

OEO achieves our mission by enforcing four City of Cleveland Codified Ordinances:

Codified Ordinance 123 Prevailing Wage

Codified Ordinance 187 Cleveland Area Business Code

Codified Ordinance 188 Cleveland Resident Employment Law

Codified Ordinance 189 Living Wage

Monitoring and enforcement of these ordinances advance our mission by promoting local spend in both enterprise and workforce, "Self Help", and further underscores OEO's role as an advocate for diversity and inclusion in contract award, sub-contracting, and technical assistance to Cleveland area businesses.

PROGRAM NAME: CLEVELAND AREA BUSINESS CODE

OBJECTIVES: To maximize target businesses in participation of city contracts.

ACTIVITIES:

Certify Cleveland Small Businesses (CSB), Minority Business Enterprises (MBE), Female Business Enterprises (FBE) Local Producer Enterprises (LPE), Sustainable Urban Business Enterprises (SUBE), evaluate bids and monitor their participation on city contracts. Monitor Affirmative Action

Compliance in companies doing business with the city.

PROGRAM NAME:FANNIE M. LEWIS CLEVELAND RESIDENT EMPLOYMENT LAW

OBJECTIVES: Monitor the compliance of the resident employment requirements on public

improvement contracts greater than \$100,000.

ACTIVITIES: Monitor and enforce compliance of the Fannie M. Lewis Cleveland Resident

> Employee Law (Chapter 188) effective January 1, 2004, that requires 20% Cleveland resident employment on construction development contracts valued at \$100,000 or more. Provide monthly reports to the administration

and to City Council. Outreach as appropriate.



OFFICE OF EQUAL OPPORTUNITY

PROGRAM NAME:OUTREACH

OBJECTIVES:

To support and provide development opportunities for businesses certified with the office as well as partner with other business development offices in our region to provide technical assistance and education.

ACTIVITIES:

Use our web-based compliance system (B2GNow); to e-blast information; coordinate with the Department of Community Development on Section 3; partner with other municipal entities to provide technical assistance and support; coordinate with the Division of Purchases and Supplies to provide workshops such as "How to do Business with the City", promote certification as a vehicle towards economic benefit; and sponsor the James H. Walker Construction Management Course.

	0.1.101.11	Historic Data						
·	Output Metric	2020	2021	2022				
1	Certified MBE/FBE/CSB Firms	588	607	594				
2	Certified MBE/FBE/CSB Prime Contractor Spend	\$67,035,045	\$53,009,207	\$42,866,534				
3	Certified MBE/FBE/CSB Subcontractor Spend	\$22,269,935	\$30,008,752	\$38,604,655				
4	Penalties Collected	1; \$3,673	5; \$49,069	4; \$47,563				



OFFICE OF EQUAL OPPORTUNITY

Expenditures

		2020 Actual		2021 Actual		2022 Unaudited		2023 Budget
Salaries and Wages								
Full Time Permanent	\$	482,490	\$	433,776	\$	530,834	\$	608,953
Longevity		1,850		1,850		1,825		2,225
Vacation Conversion		_		9,337		_		_
Separation Payments		_		14,761		_		10,000
Bonus Incentive		_		_		7,000		_
Overtime	.		_	326	_		_	
Benefits	\$	484,340	\$	460,049	\$	539,659	\$	621,178
Hospitalization	\$	68,696	\$	60,209	\$	78,899	\$	68,574
Prescription		14,493		12,957		13,307		14,900
Dental		3,579		3,158		2,997		3,504
Vision Care		559		546		584		756
Public Employees Retire System		67,228		64,452		73,810		85,867
Fica-Medicare		6,752		6,424		7,527		8,863
Workers' Compensation		4,083		4,071		5,984		5,306
Life Insurance		309		289		311		440
	\$	165,699	\$	152,107	\$	183,419	\$	188,210
Other Training & Professional Dues								
Professional Dues & Subscript	\$		\$		\$		\$	550
	\$	_	\$	_	\$	_	\$	550
Contractual Services Parking In City Facilities	\$	1,256	\$	694	\$	987	\$	3,000
raiking in City raciities	\$	1,256	\$	694	\$	987	\$	3,000
Materials & Supplies	•	1,230	Ţ	054	Ţ	<i>301</i>	Ţ	3,000
Office Supplies	\$	_	\$	_	\$	_	\$	2,600
Computer Hardware		_		_		_		10,000
Just In Time Office Supplies		695		1,740		958		2,000
	\$	695	\$	1,740	\$	958	\$	14,600
Maintenance								
Computer Software Maintenance	\$	120,000	\$	130,250	\$	150,000	\$	150,000
	\$	120,000	\$	130,250	\$	150,000	\$	150,000
Interdepart Service Charges	ė	2 000	۲	2 206	۲	2 020	۲	2 220
Charges From Telephone Exch	\$	3,999	\$	3,306	\$	2,838	\$	3,338
Charges From Print & Repro		6,470		4,219		5,773		6,420
Charges From Central Storeroom		106		188		81		107
Charges From M.V.M.		108	_	316	_	666	_	621
	\$	10,683	\$	8,029	\$	9,358	\$	10,486
	\$	782,673	\$	752,868	\$	884,380	\$	988,024



OFFICE OF EQUAL OPPORTUNITY

Revenues

	 2020 Actual	 2021 Actual	 2022 Unaudited	 2023 Budget
Miscellaneous	\$ 4,083	\$ 26,583	\$ 27	\$ _
	\$ 4,083	\$ 26,583	\$ 27	\$ _

	No. of Employees			Salary S	chedule
Budget 2022	December 2022	Budget 2023	Position	Minimum	Maximum
			ADMINSTRATORS & OFFICIALS		
1	0	0	Assistant Director	36,590.39	165,322.61
1	1	1	Executive Assistant to the Mayor	50,795.81	204,022.08
1	1	1	Minority Business Development Administrator	31,200.00	85,577.88
3	2	2	_		
			<u>PROFESSIONALS</u>		
2	2	2	Administrative Manager	31,200.00	154,629.45
3	2	2	Assistant Administrator	31,200.00	90,644.85
1	1	1	Contract Compliance Officer	31,200.00	83,376.71
6	5	5	_		
		1	VACANT FULL TIME		
9	7	8	TOTAL FULL TIME		
9	7	8	TOTAL DIVISION		

105

PREVENTION, INTERVENTION AND OPPORTUNITY

Sonya Pryor-Jones, Chief

Mission Statement

The Mayor's Office of Prevention, Intervention, and Opportunity for Youth and Young Adults (PIOYYA) is committed to instituting a broad-based effort to address the root causes of youth violence based on a public health model to improve the overall health, well-being and quality of life outcomes for youth, their families and their communities.

PIOYYA develops youth-centered programming and works to connect youth and young adults to resources, support systems, employment, recreational and educational opportunities in an effort to reduce violence and support City youth and young adults in developing the knowledge and skills necessary for success in school, the workforce, home and the community.

PROGRAM NAME:TRAUMA-INFORMED NEIGHBORHOOD RESOURCE AND RECREATION CENTERS (NRRCS)

OBJECTIVES:

Rebrand and refocus the City's 22 recreation centers through a transition process resulting in trauma-informed care Neighborhood Resource and Recreation Centers that more holistically serve local families and the community.

ACTIVITIES:

Trauma-Informed Care Training: All Neighborhood Resource & Recreation Center (NRRC) staff members are participating in on-going professional development designed to assist them in developing an in-depth understanding of what toxic stress/trauma is; its impact on a child's overall development; the signs/symptoms; and strategies to effectively interact with youth and adults exhibiting these signs or symptoms without retraumatizing them.

Social Work Trained Trauma-Informed Care Coaches: Neighborhood Resource & Recreation Centers are assigned a social work-trained, trauma-informed care coach who works closely with NRRC staff to identify youth exhibiting symptoms of trauma or toxic stress and connects those youth and their families to the appropriate community-based resources and support services.

Expanded NRRC Programming: New programming beyond traditional sports and recreational activities are available and aim to provide youth, young adults and their families access to center-based resources, programs and activities that address the root causes of violence; promote healing, wellness, resiliency and self-efficacy; and support our residents in developing the skills and knowledge required to thrive and live quality lives.

Programming centers around six (6) areas:

1)Youth and Adult Education (Targeted Groups: Youth Grades K-12 and Adults Ages 18 and up): Youth and adults are provided access to meaningful educational opportunities that promote academic, personal and professional growth and enables them to develop the knowledge and skills necessary to compete in a global workforce; K-12 Academic Intervention and



Enrichment, Post-Secondary Education Preparation and Adult Education Programs

- 2) Job and Career Readiness (Targeted Group: Adults Ages 18 and up): Job and career readiness training is available for unemployed and underemployed adults to support them in developing the skills necessary to secure and retain employment in industries that enable them to earn a living wage, achieve economic stability and access opportunities for advancement-thereby creating stronger families and neighborhoods.
- 3)Health and Wellness (Targeted Groups: Youth Grades K-12 and Adults Ages 18 and up): New health and wellness programs are available that offer youth and adults the tools and resources needed to improve their physical, mental, social/emotional health and overall well-being.
- 4)Youth Development, Mentorship, Leadership and Community Service (Targeted Groups: Youth Grades 6-12): These programs intertwine youth development, mentorship, leadership and community service. They are designed to support our youth in developing the confidence, knowledge and skills, self-esteem and awareness necessary to actively participate in a democratic society and affect positive social change. These skills are essential in ensuring the cultural, social and economic progress of our youth and our communities.
- **5)The Arts Performing and Visual (Targeted Groups: Youth Grades K-12):** Arts programming is available that supports the social/emotional, behavioral and cognitive development of our youth. The arts are effective in reducing adverse physiological and psychological outcomes. Participating in the arts can assist youth in developing a sense of self-efficacy and improve self-esteem and awareness.
- **6)Sports and Recreation (Targeted Groups- Youth Grades K-12):** These programs includes access to non-traditional sports and recreation activities that promote physical and social emotional wellness; builds character; teaches discipline and perseverance; and assist them in developing critical teamwork and leadership skills, all of which are essential in helping our youth to become well-rounded and successful adults.

PROGRAM NAME:MAYOR'S YOUTH SUMMER JOB AND CAREER READINESS INITIATIVE

OBJECTIVES:

Provide youth meaningful summer employment and internship opportunities that support improvements in learning outcomes and social/emotional development and prepares them to compete in a 21st century global economy.

ACTIVITIES:

Youth Summer Employment: City of Cleveland youth are afforded job and life-skills training and are assigned to an 8-week paid summer employment opportunity that aligns with their career goals and enables them to gain skills necessary for success in school and the workforce.

Youth Summer Internships: City of Cleveland youth are assigned to select City departments to complete a 6-week paid career exploration work experience that aligns with their career interests and post-secondary education goals. The program is designed to enhance a youth's academic



and social/emotional development by providing opportunities for career exploration.

PROGRAM NAME: YOUTH REENTRY, DIVERSION AND OUTREACH

OBJECTIVES:

Connect high-risk and formerly incarcerated youth with the wrap-around support services, resources, mentorship, educational support and career training/placement services required to reduce recidivism and assist these young people in developing the knowledge and skills needed to thrive and live quality lives.

ACTIVITIES:

Youth Reentry: Assistance is provided in facilitating youth's reintegration in the community- before and subsequent to release. These youth are connected to the appropriate mentoring support and resources with a focus on: family, health, education, housing, legal services, employment and environment. The ultimate goal is to assist these youth in developing the skills and behaviors necessary for successful reentry into the community.

Youth Diversion: Youth ages 14-18, who are referred to the City's Diversion program, are connected to critical wrap-around support services and are afforded mentoring support; participate in job/career readiness and life-skills training; and are assigned a 6-8 week paid work experience. These youth receive support beyond the term of the juvenile court's diversion completion requirements: until the child demonstrates that intensive support is no longer required or subsequent to high school graduation.

	0.1.184.65	Historic Data							
	Output Metric	2020	2021	2022					
1	Number of youth participating in employment opportunities (summer, year-round, and community service)	154	168	283					
2	Number of expanded programs offered in NRRCs	46	46	36					
3	Number of contacts with NRRC patrons/residents by the S3 Unit	N/A	408	3141					
4	Number of professional development sessions offered to NRRC staff by the Office of PIOYYA	5	15	20					



Expenditures

		2020 Actual		2021 Actual		2022 Unaudited		2023 Budget
Salaries and Wages								
Full Time Permanent	\$	246,003	\$	613,980	\$	674,119	\$	1,239,606
Military Leave		_		_		4,000		_
Longevity		_		300		300		700
Vacation Conversion		_		6,122		_		_
Separation Payments		_		4,887		35,133		_
Bonus Incentive						9,000		
- ·	\$	246,003	\$	625,289	\$	722,551	\$	1,240,306
Benefits	خ	22.044	\$	75 757	Ļ	156 155	ċ	207 420
Hospitalization	\$	23,944	Ş	75,757	\$	156,155	\$	207,428
Prescription Dental		5,473 661		16,086		20,800		43,004
Vision Care		304		2,938 875		4,153 1,011		10,092 1,932
Public Employees Retire System		31,233		84,794		96,399		1,932
Fica-Medicare		3,499		8,834		10,146		173,741
Workers' Compensation		3,433		4,784		8,020		7,107
Life Insurance		95		311		481		972
Unemployment Compensation		95		53		1,163		312
onemployment compensation	\$	65,210	\$	194,432	\$		\$	462,257
Other Training & Professional Dues	•	03,210	Ą	194,432	ş	290,320	Ą	402,237
Travel	\$	_	\$	4,702	\$	4,885	\$	20,000
Tuition & Registration Fees		4,288		_		1,501		_
Training		_		12,987		788		7,500
Mileage (Priv Auto) Trng Prps		229		771		_		_
Professional Dues & Subscript		_		_		499		2,000
	\$	4,517	\$	18,459	\$	7,673	\$	29,500
Contractual Services								
Professional Services	\$	10,000	\$	_	\$	_	\$	_
Mileage (Private Auto)		_		_		2,962		6,000
Parking In City Facilities		_		_		254		_
Other Contractual		3,030,000		2,725,000		2,715,500		2,700,000
	\$	3,040,000	\$	2,725,000	\$	2,718,716	\$	2,706,000
Materials & Supplies	٠							
Office Supplies	\$	_	\$	3,908	\$	2,256	\$	7,250
Postage		_		85		_		_
Clothing		_		_		1,696		_



Expenditures (Continued)

	 2020 Actual	 2021 Actual	 2022 Unaudited	 2023 Budget
Other Supplies	_	_	9,380	_
Special Events Supplies	_	_	550	_
Just In Time Office Supplies	_	1,806	3,880	_
	\$ _	\$ 5,799	\$ 17,762	\$ 7,250
Interdepart Service Charges				
Charges From Print & Repro	\$ 6,670	\$ 12,962	\$ 9,444	\$ 10,502
	\$ 6,670	\$ 12,962	\$ 9,444	\$ 10,502
	\$ 3,362,400	\$ 3,581,941	\$ 3,774,474	\$ 4,455,815
Revenues	_	_		
	 2020 Actual	 2021 Actual	 2022 Unaudited	 2023 Budget
Miscellaneous	\$ _	\$ _	\$ 457	\$ _
	\$ _	\$ _	\$ 457	\$ _

	No. of Employees			Salary Schedule				
Budget 2022	December 2022	Budget 2023	Position	Minimum	Maximum			
			ADMINSTRATORS & OFFICIALS					
1	0	0	Assistant Director	36,590.39	165,322.61			
1	0	0	Executive Assistant to the Mayor	50,795.81	204,022.08			
2	0	0	_					
			<u>PROFESSIONALS</u>					
3	1	1	Administrative Manager	31,200.00	154,629.45			
1	1	1	Fiscal Manager	31,200.00	104,654.90			
1	0	0	Project Coordinator	31,200.00	99,702.63			
13	7	7	Project Director	31,200.00	88,646.98			
18	9	9	_					
		11	VACANT FULL TIME					
20	9	20	TOTAL FULL TIME					
20	9	20	TOTAL DIVISION					



CLEVELAND MUNICIPAL COURT - JUDICIAL

Michelle D. Earley, Administrative And Presiding Judge

Mission Statement

To ensure the rule of law, administer justice and to improve public safety, by providing a forum where persons obtain the orderly resolution of disputes and related services; all done in a fair, impartial, professional, courteous, and timely manner.

The Cleveland Municipal Court is a court of record having jurisdiction in law and equity pursuant to the Ohio Revised Code. The Court has territorial jurisdiction over the City of Cleveland and the Village of Bratenahl. The Court may determine misdemeanor violations of both the City of Cleveland Ordinances and the State of Ohio statutes. The Court conducts preliminary hearings and sets bonds in felony cases committed in the City of Cleveland. In civil matters, the Small Claims Division of the Court can determine actions where the amount in controversy does not exceed \$6,000.00. The General Division of the Court can determine civil cases where the amount in controversy does not exceed \$15,000.00. These civil cases can include, but are not limited to, actions for the recovery of property, injunctions, contracts, personal injury, collection proceedings, and transferred judgments.

Due to the COVID-19 pandemic and statewide shut down in the spring of 2020, the Cleveland Municipal Court's operations and various programs were drastically curtailed. Some cases are still being heard virtually. Jury Trials resumed at the Court in June, 2021.

PRETRIAL SERVICES

The Cleveland Municipal Court, in its endeavor to embrace and guide bail reform, and to encourage new and creative ideas for helping citizens rise above difficult circumstances, established the Pretrial Services Department on September 24, 2018. The mission of this department is to ensure pretrial justice and public safety through rational pretrial decision making protocols and transition services informed by evidence based practices. Pretrial services are critical to assisting the Court in making prompt, fair, and effective release or detention decisions including, where needed, treatment possibilities and the monitoring and supervision of released defendants.

In the first year of operation, Pretrial Services was able to provide the necessary supervision and services allowing the release of over 1,000 misdemeanor defendants who otherwise may have remained incarcerated. Of that amount, 853 defendants were monitored by electronic devices. Pretrial Services also completed 3,800 Public Safety Assessments on felony defendants and 2,000 misdemeanants.

The success of Pretrial Services is reflected in the decreased failure to appear (FTA) rates from 42% before implementation, to 19% in 2019, 6% in 2020 and 25% in 2021. Keep in mind that the 2020 FTA numbers may be impacted by an Administrative Order effecting court dates due to COVID-19.

COURT PROGRAMS

ANIMAL RELATED ORDINANCES COURSE (AROC): Almost every offense that comes through Probation is referred to some type of educational program, so why not provide one related to animal offenses as well? In response, the Court now provides an educational opportunity for animal related crimes through a program called the Animal Related Ordinances Course or AROC. In 2019, Cleveland Animal Control and Probation Officer Jodi Burmeister created a free, 90 minute class educating participants on how to comply with all



CLEVELAND MUNICIPAL COURT - JUDICIAL DIVISION

of the Cleveland related animal ordinances. Topics such as tethering, bites, Level I and Level II threat requirements, neglect, county licenses and shelter requirements are covered and anyone with an animal related case is eligible for the class. Judge Nelson has been referring people to the class held via zoom and the feedback from over 150 participants served has been very positive.

COMMUNICATION AWARENESS PROJECT (CAP): Many of the people that appear before The Cleveland Municipal Court are not criminals, however, they have not recognized the duties and responsibilities that go along with every citizen's unwritten social contract. Traditional referrals may not be adequate in these cases and we have another tool available to provide education to those being supervised. The Communication Awareness Project (CAP) was established in 2012. This program teaches conflict resolution skills, civility and basic "adulting" to individuals who have experienced a negative interaction with peers, neighbors, co-workers, employers, teachers, and even strangers. CAP referrals may be appropriate for individuals who have been charged with offenses such as: obstructing official business, criminal damaging, menacing, discharging firearms, ethnic intimidation, littering, petty theft, dog bites, disorderly conduct etc. Cleveland Municipal Court's Treatment Coordinator Wallace Green created the current curriculum and teaches the 2 hour class every other month via zoom. Participants interact through poll questions and various discussions how to recognize and pursue positive goals.

COMMUNITY ORIENTATION PROGRAM (COP): In an effort to improve the relations between the community and police, the Community Orientation Program (COP) was created. Individuals who have been convicted of offenses which resulted in negative interaction with the police are required to attend. COP is an education program which teaches the rights and responsibilities of citizens when they encounter the police. The goal of the program is to educate participants on what they should and should not do when they encounter the police. The two hour class is taught by an attorney and commander of the Cleveland Police. The class provides information from both legal and police perspectives. This balanced approach provides an opportunity for instruction and dialogue between an attorney, police officer and participants. The presence of the police officer allows for a positive exchange with a law enforcement officer in a neutral, non-confrontational environment. The class is taught at the Cuyahoga Community College Metro Campus.

DEDICATED DOMESTIC VIOLENCE DOCKET (DDVD): The Dedicated Domestic Violence Docket/Deferred Judgment Program, under the direction of Judge Michelle D. Earley, improves court responses to domestic violence, increases offender accountability and enhances victim safety. This specialized treatment of domestic violence cases has proven to be effective by the coordinated court response with law enforcement, prosecutors, advocates, judges and probation officers. This docket currently serves three of the city's five police districts and will eventually serve the entire city. Compliance hearings are held for all DDVD cases assigned to probation supervision to ensure that all conditions of probation are being met.

DEFERRED JUDGEMENT PROGRAM (DJP): The Deferred Judgment Program provides domestic violence education and a period of community controlled supervision for recommended offenders for the purpose of assisting them in altering the behavior that brought them before the court. The court developed this program in response to a need to assist offenders that have a low risk of additional abusive behavior. The purpose of taking this approach is to assist the victim, the offender and the public to provide the court a new tool to safely satisfy the needs of all three more effectively.



CLEVELAND MUNICIPAL COURT - JUDICIAL

DOMESTIC INTERVENTION, EDUCATION AND TRAINING PROGRAM (DIET): The Domestic Intervention, Education and Training Program (DIET) began with funding from the State of Ohio's Department of Rehabilitation and Correction, Community Corrections Act. The program was developed and is operated by the Probation Department for offenders convicted of a crime involving intimate partner violence or a related offense. Every attempt is made to hold the offender solely accountable for his use of violence through participation in a cognitive behavioral intervention program as part of a sentence or as a condition of probation or community control. DIET offenders must attend one, two-hour session per week for eight to 30 weeks depending on the risk of recidivism. Each session, which averages 20 participants, is led by two qualified staff facilitators who have been trained in cognitive behavioral therapy techniques. The University of Cincinnati Cognitive Approach to Interpersonal Violence curriculum consists of seven modules: motivational engagement, cognitive restructuring, violence awareness, emotion regulation, managing interpersonal relationships, problem solving, and success planning. The DIET program also serves the Cuyahoga County Court of Common Pleas and 12 suburban municipal courts.

GREATER CLEVELAND DRUG COURT: In 1998, Cleveland Municipal Court accepted a federal grant in the amount of \$385,000 to establish the Greater Cleveland Drug Court. Drug Court, currently under the direction of Judge Lauren C. Moore, may be offered to a felony offender charged with a fourth or fifth degree level possession of a controlled substance, who has only one non-violent felony conviction and is chemically-dependent. Defendants are required to enter a plea of guilty to a first degree misdemeanor. The sentence is held in abeyance pending successful completion of the program. Upon successful completion of Drug Court and payment of a supervision fee, a participant's guilty plea is vacated, the charge(s) dismissed and the case sealed or expunged. Drug Court offers substance abuse prevention, treatment and recovery support assistance provided by contracted providers certified by the Ohio Department of Alcohol and Drug Addiction Services. Services include outpatient, intensive outpatient, residential treatment and recovery support. If needed, mental health treatment services are also available. As a sanction-based program participants are randomly drug tested at least once per week for a year to ensure abstinence. 1,890 people have successfully completed the Greater Cleveland Drug Court Program.

HUMAN TRAFFICKING DOCKET: The Human Trafficking Specialized Docket was established under the direction of Judge Marilyn B. Cassidy to address the needs of adult victims of human trafficking who are forced, compelled or coerced to engage in criminal activities that result in their involvement with the Court. Through an integrated approach among courts, law enforcement and social service agencies, this docket provides the interventions necessary for trafficking victims to regain control of their lives. To be eligible for participation in the docket, a defendant must be 18 years or older and charged with misdemeanor prostitution, soliciting, loitering to solicit, or other offenses where markers of a trafficked person are present. Possible victims would be screened and provided prompt access to services which would include substance abuse treatment, trauma counseling, housing, education and advocacy.

MENTAL HEALTH DOCKET: The Mental Health Docket, now under the direction of Judge Suzan Sweeney operates in cooperation with area community mental health agencies to provide intensive supervision to offenders living with the challenges of mental illness. The Cleveland Municipal Court has recognized the need for behavioral health services, case management and supervision for clinically diagnosed mentally ill and/or developmentally disabled offenders to remain in the community and function as healthy, law-abiding citizens and to reduce the likelihood that they will return to the criminal justice system as offenders. The judges identify defendants with possible mental health issues, and an assessment of the defendant is made via an in-depth interview by the Court Psychiatric Unit to determine whether the defendant is a candidate for the Mental Health Docket.



CLEVELAND MUNICIPAL COURT - JUDICIAL DIVISION

If eligible, after placement into the program the offender may be linked to a variety of community programs and agencies with the assistance of specially trained probation officers. Certain offenders may be offered a full range of services provided by agency providers including forensic psychiatry, medication management, intensive outpatient substance abuse treatment for dually diagnosed offenders, partial hospitalization services and support services

MOCK TRIAL: The annual Mock Trial Competition, sponsored by the Cleveland Municipal Court and the Cleveland Metropolitan Bar Association took place at the bar association in May following a two year hiatus due to the pandemic. The program, under the direction of Judge Lauren C. Moore, involves 250-350 Cleveland students and their teachers who end up spending an entire day presenting both sides of a hypothetical case that is based upon similar cases before the Court, such as stalking, driving under the influence, and children getting access to firearms. The ultimate aim of the Mock Trial Competition is to improve student listening, speaking and reasoning skills.

PETTY THEFT: In an effort to reduce recidivism and understand long term effects of stealing, Cleveland Municipal Court created an in house Petty Theft class. This free, 90 minute class is held via zoom every other month and taught by Probation Officer Jodi Burmeister. Topics such as employee theft, how it affects the community and loved ones, crimes of moral turpitude, the fraud triangle, prevention and mental rehearsing are covered. Participants interact through poll questions and identify triggers. Referrals from outside courts are welcome.

REDIRECTING OUR CITY'S KIDS (ROCK): In response to approximately 3,000 day and night minor curfew citations received each year, the Cleveland Municipal Court created R.O.C.K., Redirecting Our City's Kids, a diversion program for parents or guardians who are issued citations for a minor's curfew violation. Participants are given 90 days to fulfill the requirements, which include one monthly parent meeting, a parent/teacher conference for the child, and four hours of community service for the child at the Boys and Girls Club or City Mission. There is a \$25 dollar fee for the ROCK Program. Successful participation means parents are involved in the school, the child is held accountable for his or her actions and the case will be dismissed.

SELECTIVE INTERVENTION PROGRAM (SIP): The Selective Intervention Program (SIP) is a diversionary program for criminal defendants with no prior criminal record or pending criminal cases. It was designed to keep first offenders from being fully immersed into the criminal justice system.

Following the completion of its investigation, the Probation Department makes a recommendation to the Court regarding the defendant's participation. An SIP Release/Contract must be signed by the participant agreeing to cooperate and abide by the conditions of the program. SIP, administered by the Probation Department, is an opportunity for successful participants to have their case dismissed by the Court to avoid prosecution. Participants must pay the \$200 SIP fee for participation and for the application to seal their arrest record at the completion of the program.

SMALL CLAIMS MEDIATION: Mediation is an alternative dispute resolution program offered by the Cleveland Municipal Court for the parties appearing in small claims court. These are in cases where \$6,000 or less is being sought. Approximately half of all contested small claims cases go to mediation and the majority of them are resolved. Mediation gives parties the chance to sit down with a trained mediator to amicably resolve a dispute. Mediation is voluntary and has many advantages including: resolution of the dispute on the



CLEVELAND MUNICIPAL COURT - JUDICIAL

court date; negotiating a payment schedule to avoid collection; a confidential settlement; and an outcome that is satisfactory to both sides. If mediation does not work to their satisfaction, the parties still have access to a trial on the same day.

VETERANS TREATMENT DOCKET: The Veterans Treatment Docket, under the direction of Judge Charles L. Patton Jr., is a specialized docket that works within the framework of the Cleveland Municipal Court. It is intended to serve court-involved active duty service members and veterans. Other specialty dockets, operated by the Court, target probationers with similar behavioral issues and needs such as mental health, alcohol and other drugs, domestic violence and solicitation. The Veterans Treatment Docket, however, deals with probationers whose actions may include a range of needs and offenses. What they have in common is not necessarily their behavior, but their past military service. By providing a specialized docket, the Court increases the veteran's chance of success. Facilitating access to various treatment programs and fostering interaction with other veterans helps to ensure that those who have served receive the services they deserve.

INTERPRETING AND TRANSLATION SERVICES UNIT: In recognition of the increasing diversity of our citizenry, the Cleveland Municipal Court has moved forward to enhance the quality of the foreign language and hearing-impaired interpretive services provided to defendants and other individuals involved in the court system. Court interpreters are responsible for the accurate interpretation and translation of verbal and written communication from English to Non-English in matters related to judicial proceedings. Court interpreter services provide individuals with Limited English Proficiency (LEP) access to court services and functions by facilitating communication through professionally trained interpreters as impartial officers of the Court. Court interpreters are not advocates and; therefore, cannot provide legal assistance or advice. Interpreter services are available in Spanish, rare languages and American Sign Language.

Interpreter services are for traffic and criminal misdemeanor arraignments, felony preliminary hearings, driving privilege hearings, small claims court cases, wedding ceremonies, probation department referrals, psychiatric evaluations, TASC substance abuse assessments, pretrial, jury trial assignments and jurors summoned by the Cleveland Municipal Court, and ancillary court services. There is no cost for interpreter services.

CLEVELAND JUSTICE: The Court has enjoyed a very successful partnership with Channel 20 in the production of Cleveland Justice, a half hour program that gives viewers an insight on what happens in our courtrooms on a daily basis. Unfortunately production was suspended in March, 2020 due to the pandemic.



CLEVELAND MUNICIPAL COURT - JUDICIAL DIVISION

Expenditures

		2020 Actual		2021 Actual		2022 Unaudited		2023 Budget
Salaries and Wages								
Full Time Permanent	\$	12,126,186	\$	12,639,693	\$	11,492,439	\$	12,798,057
Seasonal		_		7,584		24,302		101,326
Elected Officials		445,294		437,061		438,193		530,821
Military Leave		1,624		_		_		_
Part-Time Permanent		166,786		138,423		121,732		420,988
Longevity		106,050		99,550		90,050		90,575
Wage Settlements		327		1		5,650		_
Vacation Conversion		_		264,217		_		_
Separation Payments		136,144		161,558		334,019		163,595
Bonus Incentive		_		_		287,500		_
Overtime		4,025		3,658		2,973		3,090
	\$	12,986,435	\$	13,751,744	\$	12,796,858	\$	14,108,452
Benefits								
Hospitalization	\$	2,361,475	\$	2,216,355	\$	2,163,887	\$	2,447,480
Prescription		505,480		470,231		422,874		512,926
Dental		124,885		114,722		97,667		127,401
Vision Care		20,178		20,530		17,051		22,572
Public Employees Retire System		1,869,125		1,869,131		1,728,062		1,903,887
Fica-Medicare		176,405		187,761		174,966		191,040
Workers' Compensation		116,940		129,023		149,904		131,842
Life Insurance		9,906		9,576		8,747		12,158
Unemployment Compensation		8,288		0		29,744		11,076
	\$	5,192,682	\$	5,017,329	\$	4,792,902	\$	5,360,382
Other Training & Professional Dues								
Travel	\$	3,284	\$		\$	31,378	\$	28,300
Tuition & Registration Fees		11,923		12,935		19,313		19,500
Other Training Supplies		_		33		_		_
Professional Dues & Subscript		10,927		9,877		3,545		12,000
	\$	26,134	\$	28,280	\$	54,235	\$	59,800
Contractual Services Professional Services	خ	2 6 4 5 2 4 0	Ļ	4 20E 740	ċ	4 260 AEA	Ļ	4,784,365
Court Reporter	\$	3,645,248	\$	4,305,748	\$	4,368,454	\$	
·		5,859		2,854		1,863		6,283
Jury And Witness Fees		3,066		270		11 000		10,000
Parking In City Facilities Insurance And Official Bonds		13,545		12,516		11,980		8,000
insulance And Official Bollus	\$	3,667,718	\$	4,321,389	\$	3,683 4,385,980	\$	3,700 4,812,348



CLEVELAND MUNICIPAL COURT - JUDICIAL

Expenditures (Continued)

		2020 Actual		2021 Actual		2022 Unaudited		2023 Budget
Materials & Supplies								
Office Supplies	\$	183	\$	5,210	\$	928	\$	10,300
Postage		17		57		150		100
Computer Hardware		25,898		360		_		1,000
Purchase Of Tests		_		_		5,802		_
Small Equipment		73		_		_		200
Office Furniture & Equipment		_		366		327		2,000
Hygiene And Cleaning Supplies		2,897		_		_		_
Medical Supplies		_		_		170		_
Paper And Other Printing Suppl		105		320		_		480
Other Supplies		5,231		124		379		500
Safety Equipment		169		_		_		_
Just In Time Office Supplies		29,039		23,860		31,524		30,900
	\$	63,612	\$	30,297	\$	39,279	\$	45,480
Maintenance								
Car Washes	\$	224	\$	56	\$	_	\$	_
	\$	224	\$	56	\$	_	\$	_
Claims, Refunds, Maintenance								
Judgments, Damages, & Claims	\$		\$		\$	4,000	\$	
	\$	_	\$	_	\$	4,000	\$	_
Interdepart Service Charges	خ	36,235	Ļ	26,510	\$	27,498	Ļ	22.240
Charges From Telephone Exch	\$		\$		Ş		\$	32,348
Charges From Radio Comm System		34,082		76,453		49,388		82,663
Charges From Water		500		480		484		1,804
Charges From Print & Repro		62,076		63,853		58,068		64,573
Charges From Central Storeroom		15,670		14,942		19,276		25,434
Charges From M.V.M.			_	5,573	_		_	3,492
	\$ \$	148,564 22,085,368	\$ \$	187,810 23,336,905	\$ \$	154,713	\$ \$	210,314
	=	22,003,300	<u> </u>	23,330,303	=	22,221,301	Ť	24,390,770
Revenues								
		2020 Actual		2021 Actual		2022 Unaudited		2023 Budget
Fines, Forfeitures & Settlements	\$	3,007,127	\$	3,461,365	\$	2,257,898	\$	2,346,406
Miscellaneous		1,744,862		2,607,165		2,457,833		925,281
	\$	4,751,989	\$	6,068,530	\$	4,715,731	\$	3,271,687



CLEVELAND MUNICIPAL COURT - JUDICIAL DIVISION

	No. of Employees	0		Salary S	chedule
Budget 2022	December 2022	Budget 2023	Position	Minimum	Maximum
			ADMINISTRATORS & OFFICIALS		
1	1	1	Administrative & Presiding Judge	37,950.00	37,950.00
11	10	11	Judge	37,050.00	37,050.00
1	1	1	Deputy Bailiff Chief Probation Officer	58,333.00	123,632.78
3	3	3	Deputy Bailiff Administrative Assistant III	48,750.00	93,910.80
1	1	1	Deputy Bailiff Court Administrator	71,667.00	152,533.97
2	2	2	Deputy Bailiff Deputy Court Administrator	71,667.00	138,083.38
1	1	1	Director Pretrial Services	58,333.00	112,393.4
7	6	6	Deputy Bailiff Probation Officer Supervisor	48,750.00	93,928.8
2	2	2	Scheduling Supervisor	40,343.06	85,880.96
1	1	1	Deputy Bailiff Chief Bailiff	42,000.00	123,632.78
30	28	29	_		
			<u>PROFESSIONALS</u>		
1	1	1	Dep Bail Alcohol & Drug Treatment Case Manager	48,750.00	78,274.0
1	1	1	Deputy Bailiff Chief Magistrate	71,667.00	138,083.3
1	1	1	Deputy Bailiff Pretrial Services Coordinator	34,035.00	80,516.5
1	0	0	Deputy Bailiff Community Court Coordinator	34,035.00	80,516.53
4	4	4	Deputy Bailiff Court Reporter	36,509.00	81,877.6
1	1	1	Deputy Bailiff Data Proc I	31,200.00	52,182.6
1	0	0	Deputy Bailiff Grant Administrator	66,093.04	120,009.6
1	0	0	Deputy Bailiff Help Desk Supervisor	50,212.03	99,630.0
1	1	1	Deputy Bailiff Mediation Coordinator	58,333.00	123,125.74
1	1	1	Deputy Bailiff Senior Magistrate	58,332.98	120,262.80
2	1	1	Deputy Bailiff Deputy Chief Pro Officer	55,000.00	123,386.40
1	0	0	Docket Coordinator	48,750.00	93,928.8
2	2	2	Deputy Bailiff Pretrial Services Intake Officer	31,200.00	75,464.1
1	1	1	Judicial Assistant	35,192.98	63,901.20
35	28	28	Probation Officer General	34,035.00	80,516.6
1	0	0	Deputy Bailiff Psychiatric Social Worker	34,167.00	77,521.18
6	6	6	Deputy Bailiff Pretrial Services Release Officer	34,035.00	80,516.53
8	8	8	Deputy Bailiff Magistrate	58,333.00	123,125.7
1	1	1	Small Claims Magistrate	20,800.00	56,244.4
5	2	2	Deputy Bailiff Pretrial Services Supervising Officer	34,035.00	67,097.1
1	1	1	Deputy Bailiff Chief Social Worker	48,750.00	108,093.60



CLEVELAND MUNICIPAL COURT - JUDICIAL

Dudast	No. of Employees	Dudast		Salary S	chedule
Budget 2022	December 2022	Budget 2023	Position	Minimum	Maximum
1	0	0	Deputy Bailiff Network Engineer II	44,167.00	93,059.10
1	1	1	Deputy Bailiff Probation Systems Admin/Trainer	48,750.00	93,928.8
1	1	1	Deputy Bailiff Drug Court Coordinator	52,500.00	101,154.12
1	1	1	Deputy Bailiff Finance Director	52,500.00	101,154.12
1	1	1	Deputy Bailiff System Analyst II	52,500.00	101,154.1
4	3	3	Deputy Bailiff Project Manager II	64,167.00	123,632.7
85	67	67	_		
			<u>TECHNICIANS</u>		
1	1	1	Deputy Bailiff Ch Dep Bailiff	58,333.00	112,393.4
1	1	1	Deputy Bailiff Technical Support Specialist I	31,200.00	59,699.4
2	2	2	Deputy Bailiff Technical Support Specialist II	39,167.00	75,464.1
1	2	2	Deputy Bailiff Technical Support Specialist III	44,167.00	84,295.0
1	1	1	Deputy Bailiff Network Eng III	52,500.00	107,328.0
1	1	1	Deputy Bailiff Deputy Director IT	71,667.00	122,112.6
1	1	1	Deputy Bailiff Director IT	71,667.00	127,064.0
8	9	9	_		
			ADMINISTRATIVE SUPPORT		
1	1	1	Business Process Analyst	55,000.00	115,220.16
1	1	1	Court Interpreter Coordinator	50,213.00	77,680.6
56	44	44	Deputy Bailiff	31,200.00	75,169.8
3	3	3	Deputy Bailiff Administrative Assistant I	34,167.00	65,830.4
1	1	1	Deputy Bailiff Accounts Coordinator	46,492.00	93,910.8
4	2	2	Deputy Bailiff Clerk Typist	31,200.00	66,078.4
3	0	0	Deputy Bailiff Court Interp II	45,493.00	81,547.3
6	4	4	Deputy Bailiff Office Assistant	31,200.00	75,169.8
1	1	1	Deputy Bailiff Personnel Specialist	50,212.00	103,656.0
1	1	1	Deputy Bailiff Public Information Officer	48,750.00	102,385.7
7	5	5	Deputy Bailiff Scheduler I	31,200.00	58,277.3
5	5	5	Deputy Bailiff Supervisor	44,167.00	84,295.0
12	12	12	Personal Bailiff	63,969.00	94,737.1
4	3	3	Deputy Bailiff Warrant Officer	31,200.00	75,464.1
3	2	2	Deputy Bailiff Administrative Assistant II	39,167.00	87,228.1
2	2	2	Deputy Bailiff Clerk Typist Supervisor	39,167.00	75,464.1
1	1	1	Deputy Bailiff HR / Personnel Director	58,333.00	112,393.4
111	88	88	_		



CLEVELAND MUNICIPAL COURT - JUDICIAL DIVISION

	No. of Employees			Salary S	Salary Schedule	
Budget 2022	December 2022	Budget 2023	Position	Minimum	Maximum	
			NON EEO REPORTING			
1	1	1	Deputy Bailiff Computer Specialists II	42,492.00	93,910.80	
2	2	2	T.I.P. Office Assistant	31,500.00	75,169.82	
- 1	_ 1	- 1	Website Content Specialist	42,492.00	93,910.80	
4		4	_	,		
	·	29	VACANT FULL TIME			
238		226	TOTAL FULL TIME			
	=		=			
			PART TIME			
1	1	1	Deputy Bailiff	31,200.00	75,169.82	
1	1	1	Deputy Bailiff Dom Vio Pro Fac	34,035.00	80,516.53	
6	4	4	Deputy Bailiff Law Clerk	41,600.00	62,400.00	
1	0	0	Deputy Bailiff Pretrial Services Intake Officer	31,200.00	75,464.17	
2	1	1	Muni Court Psychologist	66,093.00	132,438.76	
		4	VACANT PART TIME			
11	7	11	TOTAL PART TIME			
			<u>SEASONAL</u>			
11	0	12	Student Aide (Seasonal)	11.60	13.00	
11		12	TOTAL SEASONAL	11.00	13.00	
		12	- IOIAL SEASONAL			
260	203	249	TOTAL JUDICIAL COURT			



Earle B. Turner, Clerk Of Municipal Court

Mission Statement

To record and process all matters decided in the Cleveland Municipal Court.

The Clerk of Municipal Court has the power to administer oaths, take affidavits, and issue judgments including those for unpaid costs, process subpoenas, and approve all bonds, etc. The Clerk is responsible for keeping all journals, records, books, and papers of the Court, recording its proceedings, and performing all other duties prescribed by Judges of the Court. He receives and collects all costs, fees, fines, penalties, bail, and other monies payable to the office or to any office of the Court.

The Clerk was appointed to operate the Parking Violations Bureau (P.V.B.) on June 1, 1985. The P.V.B. was established in response to state law which allowed municipalities to decriminalize parking violations, making parking violations a civil offense, collectible by civil procedure of garnishment. The Clerk's duties involve the collection of issued parking violations and photo safety violations, keeping records of each violation, mailing notices, and collecting past due violations.

Working in conjunction with the Judicial Division, the Police Department, and the Prosecutor's Office, a primary objective is to design, develop, and implement an automated information system to perform more effectively and accurately in both the criminal and civil divisions. This will provide instant update information for public professionals and others.

PROGRAM NAME: ADMINISTRATION

OBJECTIVES: To oversee the operations of the Civil Division, Criminal Division, Finance,

and Parking Violation Bureau.

ACTIVITIES: All Functions relative to the management and support to the various

divisions of the Clerk of Court's office. Administration also serves as the liaison between the Clerk's office and the other divisions of the Court, the

City of Cleveland, and the Public at large.

PROGRAM NAME:CIVIL

OBJECTIVES: To collect and disburse revenue, keep and maintain all appropriate and

accurate records resulting from Civil Proceedings.

ACTIVITIES: Process filings for Small Claims, Trusteeships, General Division Filings, and

all Housing Court matters. Process and disburse funds as ordered by the court Garnishments and other types of attachments. Process and disburse

funds as ordered by the Housing Court for Rent Deposit.

PROGRAM NAME:CRIMINAL

OBJECTIVES: To collect and disburse revenue from criminal proceedings.

ACTIVITIES: Process felony, misdemeanor, minor misdemeanor, housing, and traffic

cases. Process and disburse funds as ordered by the Codified Ordinance of

the State of Ohio and the City of Cleveland.

121

CLEVELAND MUNICIPAL COURT - CLERK'S DIVISION

PROGRAM NAME:FINANCE

OBJECTIVES: To disburse revenue collected by the Civil, Criminal, and Parking Violations

Bureau Divisions and maintain the accounting records.

ACTIVITIES: Review and appraise the soundness, adequacy and application of

accounting, financial, and other operating controls in compliance with the established policies and procedures. Support Civil, Criminal and Parking Violations Bureau Division's accountability, internal controls and adherence to the ordinances, statues and judge's orders in all finance-related activities.

PROGRAM NAME:PARKING VIOLATIONS BUREAU & PHOTO SAFETY DIVISION

OBJECTIVES: To collect fines from Parking Violations, Photo Infractions, and Civil Code

Violations issued in the City of Cleveland.

ACTIVITIES: Supply vendor-produced tickets and associated handheld devices, to parking

enforcement agencies and code violation enforcement agencies. Process payments for Parking, Photo, and Code tickets. Provide hearings, keeping records of all adjudication processes for parking tickets, photo violation

tickets, and civil code violations.



Expenditures

	 2020 Actual	 2021 Actual	 2022 Unaudited	 2023 Budget
Salaries and Wages				
Full Time Permanent	\$ 6,439,866	\$ 6,315,844	\$ 6,169,302	\$ 7,137,599
Seasonal	_	_	29,557	_
Elected Officials	72,027	73,288	74,570	74,570
Part-Time Permanent	204,727	208,482	248,027	270,541
Student Trainees	_	22,007	_	35,000
Longevity	60,625	60,250	58,600	57,450
Vacation Conversion	_	68,034	_	_
Separation Payments	44,723	25,098	135,484	50,000
Bonus Incentive	_	_	180,000	_
Overtime	24,834	30,918	82,699	30,000
	\$ 6,846,802	\$ 6,803,920	\$ 6,978,238	\$ 7,655,160
Benefits				
Hospitalization	\$ 1,545,279	\$ 1,470,635	\$ 1,499,205	\$ 1,743,648
Prescription	316,105	299,937	279,686	343,774
Dental	79,638	72,967	64,455	81,844
Vision Care	12,445	12,885	11,220	14,472
Public Employees Retire System	989,730	942,864	928,921	1,071,723
Fica-Medicare	91,870	91,632	94,034	110,999
Workers' Compensation	59,324	74,093	78,240	68,538
Life Insurance	6,026	5,776	5,502	7,479
Unemployment Compensation	9,371	_	2,781	12,896
	\$ 3,109,788	\$ 2,970,789	\$ 2,964,044	\$ 3,455,373
Other Training & Professional Dues				
Travel	\$ 6,147	\$ 1,279	\$ _	\$ 10,000
Tuition & Registration Fees	 6,157	 4,248	 4,303	 10,000
	\$ 12,305	\$ 5,527	\$ 4,303	\$ 20,000
Contractual Services	1 212 707	1 0 1 1 6 1 6	726 722	060.000
Professional Services	\$ 1,213,797	\$	\$ 736,732	\$ 960,000
Advertising And Public Notice	8,162	13,802	23,158	24,000
Parking In City Facilities	2,470	2,580	2,475	2,000
Insurance And Official Bonds	_	_	2,297	_
Property Rental	_	60,000	58,480	50,000
Equipment Rental	_	_	500	800
Other Contractual	 111,910	 75,186	 90,954	 80,000
	\$ 1,336,339	\$ 1,193,184	\$ 914,596	\$ 1,116,800



Expenditures (Continued)

		2020 Actual		2021 Actual		2022 Unaudited		2023 Budget
Materials & Supplies								
Postage	\$	252,349	\$	303,296	\$	301,242	\$	300,000
Computer Supplies		409		_		_		_
Small Equipment		_		_		19,517		_
Food		27		_		1,106		1,500
Other Supplies		6,181		25,800		10,068		10,000
Just In Time Office Supplies		31,455		12,386		11,108		15,000
	\$	290,421	\$	341,482	\$	343,041	\$	326,500
Maintenance								
Maintenance Office Equipment	\$	16,041	\$	22,756	\$	77,488	\$	78,000
Car Washes		100				200		200
	\$	16,141	\$	22,756	\$	77,688	\$	78,200
Claims, Refunds, Maintenance								
Cash Short & Over	\$	_	\$	_	\$	_	\$	1,000
Judgments, Damages, & Claims		1,240		4,760		2,340		10,000
	\$	1,240	\$	4,760	\$	2,340	\$	11,000
Interdepart Service Charges	\$	54,989	\$	46,567	\$	40.771	\$	E0 EE1
Charges From Telephone Exch	Ş		Ş		Ş	49,771	Ş	58,551
Charges From Radio Comm System		3,938		9,329		5,671		9,491
Charges From Print & Repro		91,513		114,141		111,885		124,419
Charges From M.V.M.	_	1,400		1,419	_	3,303		3,079
	\$	151,840	\$	171,456	_	170,629		195,540
	\$	11,764,876	\$	11,513,873	<u>\$</u>	11,454,878	\$	12,858,573
Revenues								
		2020 Actual		2021 Actual		2022 Unaudited		2023 Budget
Charges For Services	\$	329,259	\$	343,579	\$	299,586	\$	305,434
Fines, Forfeitures & Settlements		3,445,130		3,117,870		3,288,385		3,195,279
Grant Revenue		_		910		_		_
Miscellaneous		60,267		383,449		99,324		655
	\$	3,834,655	\$	3,845,806	\$	3,687,295	\$	3,501,368



	No. of Employees December			Salary So	chedule
Budget 2022			Position	Minimum	Maximum
			ADMINISTRATORS & OFFICIALS		
1	1	1	Clerk of Municipal Court	75,875.52	75,875.52
12	11	11	Chief Deputy Clerk - Administration	46,675.00	101,147.39
13	12	12	_		
			ADMINISTRATIVE SUPPORT		
1	1	1	Chief Deputy Clerk - Training Coordinator	46,675.00	101,147.39
1	1	1	Chief Deputy Clerk - Purchasing	46,675.00	101,147.39
1	1	1	Chief Deputy Clerk - Project Coordinator	46,675.00	101,147.39
1	1	1	Chief Deputy Clerk - Human Resources Assistant	46,675.00	101,147.39
3	2	2	Chief Deputy Clerk - Operations Manager	46,675.00	101,147.39
3	3	3	Chief Deputy Clerk - Supervisor	46,675.00	101,147.39
7	7	7	Chief Deputy Clerk - Senior Clerk 1	46,675.00	101,147.39
2	2	2	Chief Deputy Clerk - Facilitator	46,675.00	101,147.39
1	1	1	Chief Deputy Clerk - Facilitator / Auditor	46,675.00	101,147.39
20	19	19	_		
			<u>PROFESSIONALS</u>		
1	1	1	Chief Deputy Clerk - Senior Clerk Fleet Manager	46,675.00	101,147.39
12	12	12	Chief Deputy Clerk - Senior Clerk	46,675.00	101,147.39
3	3	3	Chief Deputy Clerk - Accountant	46,675.00	101,147.39
20	14	14	Chief Deputy Clerk - Journalizer	46,675.00	101,147.39
2	2	2	Chief Deputy Clerk - DCI	46,675.00	101,147.39
38	32	32	Chief Deputy Clerk - Cashiers	46,675.00	101,147.39
3	3	3	Chief Deputy Clerk - Bookkeeping	46,675.00	101,147.39
31	29	29	Chief Deputy Clerk - Support	46,675.00	101,147.39
110	96	96	_		
			PROTECTIVE SERVICES		
1	1	1	Chief Deputy Clerk - Chief of Security	46,675.00	101,147.39
1	1	1	_		
		11	VACANT FULL TIME		
144	128	139	TOTAL FULL TIME		



	No. of Employees			Salary S	chedule
Budget 2022	December 2022	Budget 2023	Position	Minimum	Maximum
			<u>PART TIME</u>		
2	0	0	Chief Deputy Clerk - Bookkeeping	46,675.00	101,147.39
1	1	1	Chief Deputy Clerk - Staff Attorney	46,675.00	101,147.39
1	1	1	Chief Deputy Clerk - Hearing Officer	46,675.00	101,147.39
1	1	1	Chief Deputy Clerk - IT Administrator	46,675.00	101,147.39
1	0	0	Chief Deputy Clerk - Security	46,675.00	101,147.39
4	4	4	Chief Deputy Clerk - Support	46,675.00	101,147.39
10	7	7	_		
		4	VACANT PART TIME		
10	7	11	TOTAL PART TIME		
			= 		
			SEASONAL		
17	0	17	Student Assistant	10.00	11.94
		17	VACANT SEASONAL		
17	0	17	TOTAL SEASONAL		
			-		
171	135	167	TOTAL DIVISION		



CLEVELAND MUNICIPAL COURT - HOUSING

W. Moná Scott, Judge

Mission Statement

To inform, engage, and empower the citizens living and working in the City of Cleveland by providing education and resources around housing, Right to Counsel, and to provide a fair, efficient, innovative and accessible forum for litigants involved in all housing matter.

Cleveland Housing Court strives to fulfill its objective to make justice accessible to all. Cleveland Housing Court remains a leading specialized problem-solving court by rethinking its purpose during a global crises. It will continue to use a technological approach as it innovatively changes how it interacts with the Cleveland and Bratenahl communities moving forward.

The following are some of the Housing Court's ongoing and recently enacted innovative initiatives:

CRIMINAL

VIRTUAL COURT

Cleveland Housing Court with the help of the Ohio Supreme Court will continue to offer virtual hearings. Over 95% the Court's civil and criminal hearings are held virtually. All of the Court's criminal pre-trials and community control status hearings are held virtually. Holding court virtually reduces failure to appear rates, increases compliance, and allows defendants and tenants to participate without missing work, incurring unnecessary costs or jeopardizing their health coming into a stressful and unhealthy environment. In addition, conducting virtual court has provided access to justice to everyone regardless of circumstances and location.

HOARDING DOCKET

Hoarding is identified as a disorder by both the American Psychological Association and the American Psychiatric Association. The ongoing pandemic has caused some who has a history with the Court along with new defendants to be cited with building and health code violations. The Court is currently working with community partners and leaders to established wrap around services aimed at preventing recidivism, evictions and possible demolishing of properties. The goal of the Court is not punitive but restorative justice for the individual and community overall.

CORPORATION DOCKET

The Court has established a separate docket for cases where a criminal defendant is a corporation, LLC, or other business entity that fails to appear in Court after having been properly served. On this special docket, the entity is ordered to appear and service is sent out again to the entity's address of record, with courtesy copies sent to individuals associated with the company. Ultimately, the Court may impose upon a noncompliant defendant a daily sanction until the entity appears and enters a plea, which the Court can then order converted to civil judgments. This practice has proven successful in encouraging corporate defendants to appear in Court to face the charges against them.

127

CLEVELAND MUNICIPAL COURT - HOUSING DIVISION

SELECTIVE INTERVENTION PROGRAM (SIP)

Housing Court has established a Selective Intervention Program ("SIP"), to assist eligible and approved criminal defendants in correcting building and health code violations that are brought before the Court. Upon referral by the Judge and screening by a housing court specialist for referral, SIP is a one-time diversion program that allows a defendant to avoid conviction upon successful completion. If accepted into the program a non-refundable administrative fee will be assessed. The defendant is than monitored by a housing court specialist to insure compliance and remediation of the underlying code violations. Upon successful completion of the SIP program, the Court may grant the City of Cleveland's motion to nolle and/or dismiss the criminal case.

COMMUNITY CONTROL

Housing Court has implemented active, aggressive supervision of defendants on term of community control. Community control (previously known as probation) may be imposed on defendants who have been convicted of violation of the City's codes. Every defendant on community control is under the supervision of one of the Court's Housing Specialists. The defendant must bring and keep up to code all of the properties owned by the defendant in the City of Cleveland-not just the property for which the defendant was originally cited. The Specialist, as Community Control Officer, meets with the defendant to address the defendant's progress and compliance. If the defendant fails to make reasonable progress or otherwise obey the Community Control Officer, the Court may re-summon the defendant and impose greater sanctions, including additional fines and jail time. When the properties are up to code, the Specialist's efforts shift to prevention and prohibiting re-offending.

PLACARDS

For residents of Cleveland's neighborhoods, information is power. Where vacant and abandoned premises are the subject of a pending Housing Court case, the Court may post a placard indicating that there is no trespassing allowed. The placard also includes contact information for the owner, bank or lending institution if the property is in foreclosure, and the Housing Specialist assigned to the case. These placards put neighborhood residents on notice that the property is the subject of an action in the Housing Court, and give the residents the ability to contact individuals or entities in control of the property to voice their concerns.

SEARCH WARRANTS

A search warrant is an order signed by the Judge that authorizes officials from the City of Cleveland, Departments of Public Health, Building and Housing, Public Safety, Aging and any other agency from of the City of Cleveland deemed necessary to enter in the daytime into specifically addressed vacant premises to search and inspect the premises, including exterior and interior, for violations of the Codified Ordinances of the City of Cleveland, and for conditions which are, or may become, hazardous to the general public and which may be violations of Building, Housing, Health, Fire, and Safety Codes of the City of Cleveland. In a continued effort to properly assess vacant residential and commercial properties, the Court signed off on hundreds of search warrant requests annually.

EXPUNGEMENT/SEALING OF CRIMINAL RECORDS

A criminal record can make it very difficult to secure employment and housing. In an effort to provide first-time offenders with an opportunity at a second chance, The Court screens those previously convicted of criminal offenses in Housing Court to determine eligibility to have their records sealed. Since, adult convictions in Ohio cannot be erased from the record, a sealing provides a mechanism that prevents you from having to disclose your conviction, arrest and charges against you. Sealing a record essentially clears your criminal convictions and insulates it from public view. Such a sealing may be beneficial when applying for some



CLEVELAND MUNICIPAL COURT - HOUSING

jobs and housing. Under Ohio law (Ohio Revised Code 2953.31), once the record is sealed, it is as if the offense never occurred. An application for sealing must be filed with The City of Cleveland Clerk of Courts and requires the Judges approval for sealing. Sealing of criminal records in Housing Court for individuals is strongly encourage as housing code violations are nonviolent offenses.

CIVIL

SEALING OF EVICTION RECORDS

Housing Court Loc.R.6.13 allows individuals with prior evictions to have those evictions sealed. The Court may order the Clerk to seal an eviction record when the interest of justice in sealing the record outweigh the interests of the government and the public in maintaining a public record of the case. This is especially important in the context of eviction, as the prior record may preclude individuals and ultimately families from the ability to procure housing. Sealing of eviction records can be negotiated during mediation and is often times included in agreed judgment entries.

SOCIAL SERVICE REFERRAL PROGRAM

The Court screens tenants in eviction actions to determine who may qualify for assistance based upon their age, behavioral health issues, or veteran status. The Court refers them to appropriate resources to assist the tenant in locating and moving to new housing, while also respecting the landlord's right to recover possession of the premises. The Court also may refer defendants for assistance in working through the behavioral health issues at work in many hoarding cases. The Court has made thousands of referrals to a variety of agencies, including the U.S. Department of Veteran's Affairs, Frontline Services, Cuyahoga County Adult Protective Services, The Benjamin Rose Institute on Aging, and the City of Cleveland Department of Aging and Cuyahoga County Division of Senior and Adult Services (simultaneously). These referrals have greatly reduced the number of physical move outs of vulnerable tenants. The Court now also sends a Community Resource Fact Sheet with information about agencies and other valuable resources to tenants with the eviction summons and complaint.

TEMPORARY RESTRAINING ORDERS

A Temporary Restraining Order is a short term Court order, which is granted without notice to the opposing party, if it can be shown that the movant will suffer immediate and irreparable injury, loss or damage. In the Housing Court environment, this is seen in the instance of self-help eviction actions that manifest in utility cut-offs, lock changes and removal of personal property. It may also occur when there is simply a failure of the landlord or tenant to fulfill those obligations required by law which result in immediate harm to the opposing party. Once granted, the non-moving party will be restraining from preventing further damage or injury until all parties have an opportunity to appear before the Court and assert their defense.

BUSINESS ENTITY PROOF OF REGISTRATION/LICENSE

In the course of attempting to serve criminal complaints upon business entity defendants, the Court became aware that many of the companies filing civil complaints in the Housing Court were not registered or licensed to do business in the State of Ohio. To avoid complicity in the actions of these unlicensed and unregistered entities, the Court now requires all business entities, including corporations, limited liability companies, and fictitious entities (such as "doing business as" names), to include, at the time of filing, documentary evidence of the entity's good standing or active registration or licensure with the Ohio Secretary of State. Entities that fail to include this documentation may face dismissal of the civil complaint by the Court.

129

CLEVELAND MUNICIPAL COURT - HOUSING DIVISION

EVIDENCE OF CURRENT OWNERSHIP

The Supreme Court of Ohio has issued decisions limiting the ability of an individual to represent the interests of another person in court. Reading those decisions together, the Court concluded that it must require actions in forcible entry and detainer, when filed by a non-attorney, to be brought in the name of the property owner; and, when the property owner is a business entity, the complaint must be filed by an attorney, and they must be represented by counsel at hearing. To ensure that the proper parties are named in the forcible entry and detainer (eviction) action, the Court requires each plaintiff filing a forcible entry and detainer complaint to attach to the complaint proof of current ownership of the subject premises. Proof of current ownership may include, but is not limited to, a print-out of the "General Information" tab for the premises from the County Fiscal Officer's website.

PROOF OF RENTAL REGISTRATION

All properties located in the City of Cleveland which are occupied by someone other than the owner are required to be registered. Cleveland Codified Ordinance 365. Accordingly, to ensure that landlords are complying with the local ordinance, the Housing Court enacted Local Rule 3.013, effective July 1, 2017, requiring all landlords to demonstrate through documentary evidence that they have complied with this law.

PROOF OF LEAD SAFE CERTIFICATION

Newly created Housing Court Local Rule 3.015 requires that eviction complaints must include at the time of filing, the property's zip code and documentary evidence from the City of Cleveland Department of Building and Housing verifying the Lead-Safe Certification status of all residential units built before January 1, 1978, unless otherwise exempt under Cleveland Codified Ordinance Section 365.04.

ORDERS PROHIBITING RE-RENTAL

Prompted by a Bailiff Communication or information received during an eviction or other civil hearing, the Court may order inspection of residential rental property which is the subject of the case. City inspectors provide the Court with a written report outlining the condition of the property. If serious code violations exist, the Court may issue an order prohibiting the landlord from re-renting the property until the violations are corrected. Failure to comply with this order may lead to a finding of contempt. The Court ordered over 150 inspections, and prohibited re-rental on over a third of those cases.

CLEAN HANDS EVICTION DOCKET

Landlords and property owners with outstanding warrants sometimes seek to invoke the Court's jurisdiction, and have the Court execute on an order in the eviction action, while failing to acknowledge the same Court's jurisdiction over the landlord or property owner in pending criminal cases. Court personnel screen eviction actions filed in the Housing Court to determine whether any plaintiffs have outstanding warrants in Housing Court criminal cases. The Court's "clean hands" approach to evictions prevents a property owner with an outstanding warrant in a criminal Housing Court case from invoking the power of the Court in the eviction action until that owner has addressed those criminal warrant issues.

BAILIFF COMMUNICATION

The Housing Court's bailiffs are the eyes and ears of the Court in the field. When supervising court-ordered move outs or serving court papers, the bailiffs often observe conditions that cause concern. The bailiffs may file a communication with the Court regarding the condition of any property before the Court. That communication is reviewed by the Judge, who may order inspection of the property by the City and the correction of defective conditions prior to re-rental



CLEVELAND MUNICIPAL COURT - HOUSING

OTHER

VIRTUAL PANEL DISCUSSIONS

In an effort to quickly disseminate information regarding Cleveland's Rental Assistance, the new Right to Counsel Law and eviction moratoriums, Judge Scott has hosted virtual panel discussions with housing attorneys and community leaders. Virtual panel discussions allows Cleveland residents to virtually interact with the Court through questions and answers, and obtain rapidly changing Housing Court policy and procedures from the comfort of their homes and offices.

MEDIATION VIRTUAL HEARINGS

Due to the COVID-19 Pandemic, increase participation of tenants with Legal Aid's right to counsel and Cleveland Rental Assistance Initiative, Housing Court continues to strongly encourage virtual mediation hearings to assist landlords and tenants to try and resolve problems and work out settlements without a court hearing. Participants agreeing to mediate their disputes will attend mediation hearings remotely via zoom which allows all parties to meet from the comfort of their home or office. Staff certified in mediation are neutral and assist both parties in confidential discussions that cannot be used in court. A majority of these mediations end in agreed journal entries and eventually voluntary withdrawal of eviction complaints if all parties follow through.

ZOOM KIOSKS

Combating the digital divide amongst residents, keeping them connected and enabling them to participate in all areas of their hearings, Housing Court created 3 zoom kiosks. Zoom kiosks are rooms with computer equipment that is individualized, sanitized and safe. Participants are assisted by staff with accessing their Zoom hearings and submitting documents to the Court. Housing Court's Zoom kiosks are the Court's continued innovative efforts to keep the public virtually connected and safe during a pandemic. Currently the Court is working with City partners to expand more Zoom kiosks further out into the Cleveland communities broadening the Court's reach and increasing even more defendant/tenant participation.

WHAT EVERY LANDLORD SHOULD KNOW/WHAT EVERY TENANT SHOULD KNOW

The Housing Court offers a three-hour course to landlords, teaching them "what every landlord should know." The course outlines a landlord's duties under the city ordinances and state landlord-tenant law. Landlords receive valuable written materials regarding nuisance behavior, mediation, and tenant screening. In addition, during the course, landlords have access to Housing Specialists, court employees with expertise in housing-related subjects, who can offer information about programs and court processes. The Housing Court also offers a complementary program, What Every Tenant Should Know, designed specifically for people entering or re-entering the rental market as tenants. Tenants learn about rental agreements, their rights and responsibilities under the state code and local ordinances, and remedies available when landlords fail to make repairs. The class has been offered at the City Mission, shelters, and re-entry programs. The Court offers an additional educational program with information on recognizing and remediating environmental hazards, including bed bugs, mold, and more, as well as issues involving fair housing and federal subsidies.

HOUSING RESOURCE CLINICS

Free and open to the public daily from 8:30 a.m. to 3:30 p.m. on the First Floor & Thirteenth Floor of the Justice Center, the Housing Court hosts a Clinic staffed by Housing Specialists who offer information to landlords, tenants, and property owners. On average, the Clinic annually provides information and services to more than 6,500 walk-in, and 18,000 phone-in

CLEVELAND MUNICIPAL COURT - HOUSING DIVISION

residents. In response to this demonstrated need for information about landlord, tenant and property owner rights and responsibilities, the Housing Court established a popular series of Housing Clinics presented regularly in neighborhoods throughout the City. The Housing Court Clinic offers a Spanish speaking Court Specialist two (2) days per week to those in need of such services.

EDUCATIONAL MATERIALS

In addition to the numerous community meetings that the Housing Court hosts or participates in each year, the Court has created more than fifty fliers, pamphlets, and videos available to the public, covering topics from hiring a contractor, nuisance abatement, trash collections, lead abatement, porch repair, and mediation. The Court makes these materials available at its Housing Clinic, as well as through its website. These materials enable the Court to expand its educational goal beyond the four walls of the courtroom or meeting place.

NEW WEBSITE DESIGN

The Cleveland Housing Court is thrilled to announce the launch of its new website in November of 2022. The Housing Court aims to remain innovative by keeping abreast of current technology trends and meeting the tech demands of the community. The new site will have a number of new enhancements: The fluid design will make the website more compatible for mobile devices, which is how many Cleveland residents access the internet. The content will be optimized to fit whatever screen size you use. A translation function will allow most of the website to be read in your choice of a dozen different languages. Fillable forms, e-filing, and easy navigation are additional enhancements to look forward to.

www.clevelandhousingcourt.org



CLEVELAND MUNICIPAL COURT - HOUSING

Expenditures

		2020 Actual		2021 Actual		2022 Unaudited		2023 Budget
Salaries and Wages								
Full Time Permanent	\$	2,536,649	\$	2,831,790	\$	2,668,272	\$	3,329,478
Elected Officials		36,947		37,050		37,050		37,050
Part-Time Permanent		50,407		56,880		51,024		114,094
Longevity		16,425		12,575		11,775		11,350
Vacation Conversion		_		6,628		_		_
Separation Payments		195,074		13,376		113,633		115,000
Bonus Incentive		_		_		50,000		_
Overtime		_		_		2,258		_
	\$	2,835,501	\$	2,958,300	\$	2,934,012	\$	3,606,972
Benefits								
Hospitalization	\$	451,571	\$	493,786	\$	535,597	\$	599,747
Prescription		97,965		97,633		107,470		122,228
Dental		22,664		23,361		22,157		30,832
Vision Care		3,484		3,891		3,356		4,644
Public Employees Retire System		384,397		410,121		388,380		462,461
Fica-Medicare		39,912		41,564		41,056		47,737
Workers' Compensation		26,565		26,514		33,879		29,588
Life Insurance		1,701		1,861		1,743		2,630
Unemployment Compensation		61,721		281		8,836		6,200
Clothing Allowance		8,125		625		4,500		_
	\$	1,098,106	\$	1,099,636	\$	1,146,973	\$	1,306,067
Other Training & Professional Dues Travel	خ		ċ	253	Ļ	1 554	ċ	F 000
Tuition & Registration Fees	\$	2 415	\$		\$	1,554	\$	5,000
_		3,415		9,374		4,440 344		10,000
Mileage (Priv Auto) Trng Prps		14757		10.416				20,000
Professional Dues & Subscript	\$	14,757 18,172	\$	18,416 28,043	<u> </u>	1,313 7,651	<u> </u>	20,000 35,000
Contractual Services	•	10,172	ş	20,043	Ţ	7,031	J	33,000
Professional Services	\$	23,929	\$	34,132	\$	91,282	\$	261,000
Court Reporter		_		_		_		1,500
Mileage (Private Auto)		618		484		1,201		3,000
Jury And Witness Fees		_		_		_		600
Parking In City Facilities		8,485		12,423		2,310		10,500
Insurance And Official Bonds		_		_		2,827		1,400
	\$	33,032	\$	47,039	\$	97,620	\$	278,000



CLEVELAND MUNICIPAL COURT - HOUSING DIVISION

Expenditures (Continued)

	 2020 Actual	 2021 Actual	 2022 Unaudited	 2023 Budget
Materials & Supplies				
Office Supplies	\$ _	\$ _	\$ _	\$ 4,500
Postage	_	245	_	5,000
Computer Hardware	_	_	_	11,000
Clothing	180	443	50	7,200
Office Furniture & Equipment	659	307	10,987	10,000
Other Supplies	15,078	4,135	380	11,220
Just In Time Office Supplies	3,302	3,827	2,705	5,000
	\$ 19,219	\$ 8,956	\$ 14,122	\$ 53,920
Maintenance				
Maintenance Office Equipment	\$ _	\$ _	\$ _	\$ 1,000
Car Washes	 	 63	 35	 500
	\$ _	\$ 63	\$ 35	\$ 1,500
Interdepart Service Charges				
Charges From Telephone Exch	\$ 5,030	\$ 5,084	\$ 4,259	\$ 5,010
Charges From Radio Comm System	8,547	19,485	13,803	23,139
Charges From Print & Repro	24,472	22,814	32,487	36,127
Charges From M.V.M.	33,463	29,952	15,044	14,024
	\$ 71,512	\$ 77,336	\$ 65,593	\$ 78,300
	\$ 4,075,542	\$ 4,219,372	\$ 4,266,005	\$ 5,359,759
Revenues				
	 2020 Actual	 2021 Actual	 2022 Unaudited	 2023 Budget
Fines, Forfeitures & Settlements	\$ 466,242	\$ 711,884	\$ 608,040	\$ 697,867
Miscellaneous	28,006	168,511	40	_
	\$ 494,248	\$ 880,395	\$ 608,080	\$ 697,867



CLEVELAND MUNICIPAL COURT - HOUSING

	No. of Employees			Salary Se	chedule
Budget 2022	December 2022	Budget 2023	Position	Minimum	Maximum
			ADMINISTRATORS & OFFICIALS		
1	1	1	Judge	37,050.00	37,050.00
1	1	1	Housing Court Administrator	80,000.00	120,000.00
1	0	0	Director of Communication -HC	60,000.00	90,000.00
1	1	1	Housing Court Deputy Administrator	65,000.00	101,999.95
1	1	1	Personal Bailiff	63,969.00	94,737.11
5	4	4	_		
			ADMINISTRATIVE SUPPORT		
1	1	1	Housing Court Scheduler	23,063.94	54,755.16
1	1	1	Housing Court Administrative Assistant	23,063.94	58,939.38
1	1	1	Housing Court Secretary	20,815.92	40,891.00
3	3	3			
			<u>PROFESSIONALS</u>		
1	1	1	Chief Housing Court Specialist	52,158.83	92,427.06
1	1	1	Housing Court Chief Bailiff	38,884.00	94,859.92
12	12	12	Housing Court Deputy Bailiff	38,000.00	61,219.39
1	1	1	Housing Court Adr Specialist	42,178.00	90,045.81
1	1	1	Housing Court Compliance Specialist	42,000.00	68,000.00
4	2	2	Housing Court DP Bailiff / Staff Attorney	29,585.00	75,429.03
2	2	2	Housing Court Deputy Chief Specialist	55,000.00	105,000.06
4	4	4	Housing Court Magistrate	42,178.32	98,102.62
1	1	1	Housing Court Chief Magistrate	69,360.00	112,499.92
9	7	7	Housing Court Specialist	34,000.00	73,955.59
1	0	0	Project Coordinator	31,200.00	99,702.63
1	1	1	Deputy Bailiff Chief Social Worker	48,750.00	108,093.60
0	1	1	Financial Officer	31,200.00	88,919.27
38	34	34	_		
			PROTECTIVE SERVICES		
2	2	2	Deputy Bailiff Supervisor	44,167.00	84,295.09
2	2	2			
		5	VACANT FULL TIME		
48	43	48	TOTAL FULL TIME		



CLEVELAND MUNICIPAL COURT - HOUSING DIVISION

	No. of Employees			Salary Se	chedule
Budget 2022	December 2022	Budget 2023	Position	Minimum	Maximum
			PART TIME		
1	0	0	Housing Court Deputy Bailiff	38,000.00	61,219.39
2	1	1	Deputy Bailiff Magistrate/ Housing Crt Magistrate	58,333.00	123,125.74
3	1	1	_		
		3	VACANT PART TIME		
3	1	4	TOTAL PART TIME		
			=		
51	44	52	TOTAL DIVISION		



OFFICE OF PROFESSIONAL STANDARDS

Jonathan Cudnik, Interim Administrator

Mission Statement

To cause a full, complete, fair, and impartial investigation to be made of each citizen complaint filed with the Office of Professional Standards against an officer or employee of the Cleveland Division of Police; to prepare and submit a completed report of the investigation resulting from a citizen complaint to the Civilian Police Review Board for its review and disposition.

Citizen complaints may be filed in person at the Office of Professionals Standards (OPS), at the Cleveland Division of Police (CDP) Headquarters, any of the five CDP District Stations, the Mayor's Action Center (MAC) or Director of Public Safety's Action Center (DAC), or by mail or e-mail to OPS. All citizen complaints are assigned a file tracking number and then assigned to a civilian investigator.

Once a file tracking number is designated and the complaint is assigned to a civilian investigator, a preliminary investigation is conducted. If during the preliminary investigation it is determined that potential criminal conduct or activity may have occurred, then OPS refers the investigation to the Internal Affairs Unit of CDP. If there is no alleged criminal conduct or activity, then OPS will continue the investigation. During the course of the investigation, the citizen and any potential witnesses are interviewed, the assignment and duty reports of the officer(s) involved, as well as all relevant documentation is reviewed, and the officer(s) responds to the allegations.

At the conclusion of the investigation, it is reviewed and approved by the OPS Administrator, who then forwards it to the Civilian Police Review Board (CPRB). The CPRB reviews all completed investigations conducted by OPS, deliberates, and then determines if a civil violation of policy, training, or rules and regulations occurred. If the CPRB determines that a violation did occur, then it sustains the complaint and accordingly recommends the appropriate discipline to either the Chief of Police or the Director of Public Safety.

When the CPRB recommends discipline, a pre-disciplinary hearing is conducted in which OPS presents its investigation to either the Chief of Police or the Director of Public Safety, or his designated hearing officer. The officer(s) involved, who is present along with his/her union representatives, has the opportunity to respond to the charges filed against him/her. The Chief of Police or the Director of Public Safety makes the final decision whether or not to impose discipline against the officer(s) who was the subject of the citizen complaint.

PROGRAM NAME:OFFICE OF PROFESSIONAL STANDARDS

OBJECTIVES: To investigate citizen complaints against Cleveland Division of Police personnel in a complete, fair, and impartial manner.

ACTIVITIES: Present the complete investigations to the Civilian Police Review Board

(CPRB) for hearing and disposition.



OFFICE OF PROFESSIONAL STANDARDS

	Outrout Matric		Historic Data	:a		
Output Metric		2020	2021	2022		
1	Citizen Complaints received	276	324	320		
2	Citizen Complaints closed	N/A	288	339		
3	Cases presented to Civilian Police Review Board (CPRB)	103	115	202		



OFFICE OF PROFESSIONAL STANDARDS

Expenditures

		2020 Actual		2021 Actual		2022 Unaudited		2023 Budget
Salaries and Wages								
Full Time Permanent	\$	869,285	\$	884,106	\$	740,889	\$	1,229,814
Longevity		3,325		3,425		4,075		4,075
Vacation Conversion		_		6,699		_		_
Separation Payments		_		_		42,270		_
Bonus Incentive		_		_		8,000		_
Overtime		1,187		1,005		412		5,000
	\$	873,797	\$	895,235	\$	795,646	\$	1,238,889
Benefits								
Hospitalization	\$	164,441	\$	159,899	\$	172,409	\$	221,852
Prescription		33,758		32,758		25,951		45,256
Dental		8,376		7,242		5,598		10,856
Vision Care		1,125		1,215		964		1,720
Public Employees Retire System		122,455		129,793		105,680		170,826
Fica-Medicare		11,985		12,316		11,074		17,692
Workers' Compensation		7,095		7,907		9,061		7,822
Life Insurance		580		585		496		955
	\$	349,816	\$	351,714	\$	331,232	\$	476,979
Other Training & Professional Dues								
Travel	\$	550	\$	4,252	\$	11,982	\$	10,000
Tuition & Registration Fees		_		400		_		1,500
Training		_		99		465		40,000
Professional Dues & Subscript		400		_		_		500
	\$	950	\$	4,751	\$	12,447	\$	52,000
Utilities								
Steam	\$	18,241	\$	17,513	\$	18,668	\$	25,460
	\$	18,241	\$	17,513	\$	18,668	\$	25,460
Contractual Services Professional Services	\$	82,000	\$	125,000	\$	203,935	\$	147,176
Parking In City Facilities	Ş	82,000	Ļ	8,100	ڔ	203,933	ڔ	8,100
Parking in City Facilities		93,000	_		_	202.025	_	
Materials & Supplies	\$	82,000	\$	133,100	\$	203,935	\$	155,276
Office Supplies	\$	_	\$	_	\$	_	\$	6,000
Just In Time Office Supplies		188		893		542		1,500
••	\$	188	\$	893	\$	-	\$	7,500

OFFICE OF PROFESSIONAL STANDARDS

Expenditures (Continued)

	 2020 Actual	 2021 Actual	 2022 Unaudited	 2023 Budget
Interdepart Service Charges				
Charges From Telephone Exch	\$ 14,459	\$ 11,579	\$ 8,117	\$ 9,548
Charges From Print & Repro	740	2,559	3,796	4,221
Charges From M.V.M.	4,523	4,053	7,221	6,732
	\$ 19,722	\$ 18,191	\$ 19,134	\$ 20,501
	\$ 1,344,714	\$ 1,421,396	\$ 1,381,604	\$ 1,976,605
Revenues				
	 2020 Actual	 2021 Actual	 2022 Unaudited	 2023 Budget
Miscellaneous	\$ 7,095	\$ 36,658	\$ 27	\$ _
	\$ 7,095	\$ 36,658	\$ 27	\$ _

	No. of Employees			Salary S	chedule
Budget 2022	December 2022	Budget 2023	Position	Minimum	Maximum
			ADMINISTRATORS & OFFICIALS		
1	1	1	Administrative Manager	31,200.00	154,629.45
1	0	0	General Manager of Administrator Services	31,200.00	110,567.26
2	1	1	_		
			ADMINISTRATIVE SUPPORT		
1	1	1	Private Secretary	19.49	24.59
1	1	1	_		
			<u>PROFESSIONALS</u>		
9	5	5	Office of Professional Standards Investigator	31,200.00	85,000.00
1	0	0	Standards Research/Analyst	20,800.00	62,770.08
1	0	0	Office of Professional Standards - Senior Investigator	28,000.00	85,000.00
1	1	1	Project Coordinator	31,200.00	99,702.63
12	6	6	_		
		9	VACANT FULL TIME		
15	8	17	TOTAL FULL TIME		
15	8	17	TOTAL DIVISION		



POLICE REVIEW BOARD

Michael Hess, Chair

Mission Statement

To receive, cause investigation, and recommend resolution of citizen complaints filed with the Office of Professional Standards alleging misconduct by an Officer or employee of the Cleveland Division of Police, when such misconduct is directed toward any person who is not a member of the Cleveland Division of Police.

The Civilian Police Review Board (CPRB) conducts hearings on investigations of potential police misconduct. The misconduct complained of may include, but not be limited to, the use of excessive or deadly force. On its own complaint, the CPRB may cause investigation of incidents involving the use of deadly force by members of the Cleveland Division of Police (CDP) and incidents resulting in the injury or death of persons in the custody of CDP.

In order to perform its duties and functions, the CPRB may compel the attendance of witnesses and production of evidence and various documentation. For that purpose, the CPRB may issue subpoenas to be signed by the Chair.

During its review of an investigation conducted by the Office of Professionals Standards (OPS), and prior to recommending any action be taken on a complaint or that a complaint warrants no action, the CPRB may, in its sole discretion, hold a public hearing.

If and when the CPRB determines that a civil violation of policy, training, or rules and regulations occurred, then it may recommend that discipline be imposed against an Officer or employee of CDP. Accordingly, the CPRB shall submit its recommendation to the Chief of Police or the Director of Public Safety. The CPRB also shall notify the citizen of its disposition of his/her complaint.

PROGRAM NAME: CIVILIAN POLICE REVIEW BOARD

OBJECTIVES: To review the completed investigations of each citizen complaint alleging

police misconduct, use of deadly force incidents and situations involving incustody injury or death. To conduct hearings concerning various police incidents. To recommend disciplinary dispositions to the Chief of Police and

the Director of Public Safety.

ACTIVITIES: Determine if the incidents have been properly investigated. Recommend

discipline for rule violations when appropriate.

141

POLICE REVIEW BOARD

Expenditures

Board Members 65,375 66,575 56,822 7.00 Longevity 475 575 575 575 Separation Payments — — 8,459 — 1.0 Overtime 281 — — 1.1 — 1.1 Semefits — — 5,16,121 \$ 16,123 \$ 16,121 \$ 16,198 \$ 15,55 9 15,599 \$ 15,55 9 15,599 \$ 15,55 \$ 15,55 \$ 16,121			2020 Actual		2021 Actual		2022 Unaudited		2023 Budget
Board Members 65,375 66,575 56,822 70 Longevity 475 575 575 Separation Payments — — 8,459 — Overtime 281 — — — 1. S 114,345 \$ 120,318 \$ 95,699 \$ 125, Benefits — — 1.0 \$ 15, Prescription 3,073 3,073 1,027 3.3 Dental 825 804 458 — Pescription 3,073 3,073 1,027 3.3 Dental 825 804 458 — Vision Care 88 81 47 — Public Employees Retire System 16,394 16,829 12,847 1.7 Fica-Medicare 1,609 1,045 1,029 — Unitediare 4 4 26 — Unitediare 4 4 4 26 Unitediare 5	Salaries and Wages								
Part	Full Time Permanent	\$	48,214	\$	53,168	\$	29,843	\$	53,172
Separation Payments — 8,459 — 1.1 Overtime 281 — — 1.1 Senefits — — 1.0 1.0 1.0 Benefits — — 1.0	Board Members		65,375		66,575		56,822		70,662
Overtime 281 — — — 1.1. Benefits **** **** 95.699 *** 125.7 Hospitalization \$ 16.121 \$ 16.121 \$ 16.121 \$ 16.121 \$ 16.121 \$ 16.129 \$ 16.198 \$ 15.50 Prescription 3,073 3,073 16.192 \$ 15.50 \$ 16.121 \$ 16.121 \$ 16.121 \$ 16.121 \$ 16.121 \$ 16.121 \$ 16.121 \$ 16.121 \$ 16.121 \$ 16.122 \$ 16.122 \$ 16.122 \$ 16.122 \$ 16.122 \$ 16.122 \$ 16.122 \$ 12.124 \$ 17.72	Longevity		475		575		575		_
S	Separation Payments		_		_		8,459		_
No. No.	Overtime		281		_		_		1,500
Hospitalization		\$	114,345	\$	120,318	\$	95,699	\$	125,334
Prescription 3,073 3,073 1,927 3,073 Dental 825 804 458 Vision Care 88 81 47 Public Employees Retire System 16,394 16,829 12,847 17,717 Fica-Medicare 1,608 1,693 1,364 1,729 Workers' Compensation 976 1,045 1,029 Life Insurance 44 44 26 Unemployment Compensation 411 — — Vother Training & Professional Dues \$ 39,539 \$ 39,689 \$ 33,896 \$ 39,539 Other Training & Professional Dues \$ \$ 5 \$ \$ 5 \$ \$ 36,50 \$ 36,60 Contractual Services \$ \$ 5 \$ \$ 5 \$ \$ 36,60 \$ 36,60 Contractual Services \$ \$ 5 \$ \$ 5 \$ \$ 36,60 \$ 36,60 Contractual Services \$ \$ 5 \$ \$ 5 \$ \$ 1,00 \$ 1,00 \$ 1,00 \$ 1,00 \$ 1,00 \$ 1,00 \$ 1,00 \$ 1,00 \$ 1,00 \$ 1,00 \$ 1,00	Benefits								
Dental 825 804 458 478 Vision Care 88 81 47 479 47	Hospitalization	\$	16,121	\$	16,121	\$	16,198	\$	15,252
Vision Care 88 81 47 Public Employees Retire System 16,394 16,829 12,847 17 Fica-Medicare 1,608 1,693 1,364 1 Workers' Compensation 976 1,045 1,029 Life Insurance 44 44 26 Unemployment Compensation 411 — — Value \$ 39,539 \$ 39,689 \$ 33,896 \$ 39, Other Training & Professional Dues \$ — \$ — \$ — \$ — \$ — \$ — \$ 36, Contractual Services \$ — \$ — \$ — \$ — \$ 36, Parking In City Facilities \$ — \$ — \$ — \$ — \$ 10, Other Contractual \$ — \$ — \$ — \$ — \$ — \$ 1, Materials & Supplies \$ 375 \$ 556 \$ 346 \$ Just In Time Office Supplies \$ 375 \$ 556 \$ 346 \$ Interdepart Service Charges \$ 509 \$ 328	Prescription		3,073		3,073		1,927		3,264
Public Employees Retire System 16,394 16,829 12,847 17,7 Fica-Medicare 1,608 1,693 1,364 1,1 Workers' Compensation 976 1,045 1,029 Life Insurance 44 44 26 Unemployment Compensation 411 — — 4 11 — — — 5 39,539 \$ 39,689 \$ 33,896 \$ 39, Other Training & Professional Dues Training \$ — \$ — \$ — \$ — \$ 36, Contractual Services \$ — \$ — \$ — \$ 36, Contractual Services \$ — \$ — \$ — \$ 36, Contractual Services \$ — \$ — \$ — \$ 1, Other Contractual — — — — 1, Materials & Supplies \$ 375 \$ 556 \$ 346 \$ Just In Time Office Supplies \$ 375 \$ 556 \$ 346 \$ Charges From Print & Repro \$ 509 \$ 328 \$ 419 \$ \$ 509 \$	Dental		825		804		458		840
Fica-Medicare 1,608 1,693 1,364 1,009 Workers' Compensation 976 1,045 1,029 Life Insurance 44 44 26 Unemployment Compensation 411 — — \$ 39,539 \$ 39,689 \$ 33,896 \$ 39,000 Other Training & Professional Dues \$ — \$ — \$ — \$ — \$ 36,000 Training \$ — \$ — \$ — \$ — \$ 36,000 Contractual Services \$ — \$ — \$ — \$ — \$ 36,000 Parking In City Facilities \$ — \$ — \$ — \$ — \$ 10,000 Other Contractual —	Vision Care		88		81		47		108
Workers' Compensation 976 1,045 1,029 Life Insurance 44 44 26 Unemployment Compensation 411 — — \$ 39,539 \$ 39,689 \$ 33,896 \$ 39,899 Other Training & Professional Dues S — \$ — \$ — \$ 36,00 Training \$ — \$ — \$ 36,00 Contractual Services S — \$ — \$ 36,00 Parking In City Facilities \$ — \$ — \$ — \$ 1,00 \$ 1,00 \$ 1,00 \$ 1,00 \$ 36,00	Public Employees Retire System		16,394		16,829		12,847		17,546
Life Insurance 44 44 26 Unemployment Compensation 411 — — \$ 39,539 \$ 39,689 \$ 33,896 \$ 39,899 Other Training & Professional Dues Training \$ — \$ — \$ — \$ 36,00 Training \$ 5 — \$ — \$ 5 — \$ 36,00 Contractual Services Parking In City Facilities \$ 5 — \$ — \$ 5 1,00 \$ 1,00	Fica-Medicare		1,608		1,693		1,364		1,816
Unemployment Compensation 411 — — \$ 39,539 \$ 39,689 \$ 33,896 \$ 39,899 Other Training & Professional Dues Training \$ 9 9 9 9 9 9 9 9 9 9 9 9 9 9 9 9 9 9 9	Workers' Compensation		976		1,045		1,029		872
Other Training & Professional Dues Training \$ 9 9 9 9 9 9 9 9 9 9 9 9 9 9 9 9 9 9 9	Life Insurance		44		44		26		60
Other Training & Professional Dues Training \$ 9 9 9 9 9 9 9 9 9 9 9 9 9 9 9 9 9 9 9	Unemployment Compensation		411		_		_		_
Other Training & Professional Dues Training \$ - \$ - \$ - \$ 36 \$ - \$ - \$ - \$ 36 Contractual Services Parking In City Facilities \$ - \$ - \$ - \$ 1 Other Contractual 1 \$ - \$ - \$ - \$ - \$ - \$ 2, Materials & Supplies \$ 375 \$ 556 \$ 346 \$ Just In Time Office Supplies \$ 375 \$ 556 \$ 346 \$ \$ 375 \$ 556 \$ 346 \$ \$ 10 Interdepart Service Charges \$ 509 \$ 328 \$ 419 \$ Charges From Print & Repro \$ 509 \$ 328 \$ 419 \$ \$ 509 \$ 328 \$ 130,360 \$ 204, Revenues		\$	39,539	\$	39,689	\$	33,896	\$	39,758
Sample S	Other Training & Professional Dues								
Contractual Services Parking In City Facilities \$ - \$ - \$ - \$ - \$ 1. Other Contractual 1. \$ - \$ - \$ - \$ - \$ - \$ - \$ 2, Materials & Supplies Just In Time Office Supplies \$ 375 \$ 556 \$ 346 \$ \$ 375 \$ 556 \$ 346 \$ Interdepart Service Charges Charges From Print & Repro \$ 509 \$ 328 \$ 419 \$ \$ 509 \$ 328 \$ 419 \$ \$ 154,768 \$ 160,891 \$ 130,360 \$ 204, Revenues	Training	\$	_	\$	_	\$	_	\$	36,000
Parking In City Facilities \$ \$ \$ 1 Other Contractual — — — — — — 1 \$ — \$ — \$ — \$ — \$ 2, Materials & Supplies Just In Time Office Supplies \$ 375 \$ 556 \$ 346 \$ Interdepart Service Charges Charges From Print & Repro \$ 509 \$ 328 \$ 419 \$ \$ 509 \$ 328 \$ 419 \$ \$ 154,768 \$ 160,891 \$ 130,360 \$ 204, Revenues		\$	_	\$	_	\$	_	\$	36,000
Other Contractual — — — — 1 \$ — \$ — \$ 2, Materials & Supplies \$ 375 \$ 556 \$ 346 \$ Just In Time Office Supplies \$ 375 \$ 556 \$ 346 \$ Interdepart Service Charges Charges From Print & Repro \$ 509 \$ 328 \$ 419 \$ \$ 509 \$ 328 \$ 419 \$ \$ \$ \$ \$ \$ \$ \$ \$ \$ \$ \$ \$ \$ \$ \$ \$ \$ \$ \$ \$ \$ \$ \$ \$ \$ \$ \$ \$ \$ \$ \$ \$ \$ \$ \$ \$ \$ \$ \$ \$ \$ \$ \$ \$ \$ \$ \$ \$ \$ \$ \$ </td <td></td> <td></td> <td></td> <td></td> <td></td> <td></td> <td></td> <td></td> <td></td>									
Sample S	Parking In City Facilities	\$	_	\$	_	\$	_	\$	1,000
Materials & Supplies Just In Time Office Supplies \$ 375 \$ 556 \$ 346 \$ Interdepart Service Charges \$ 509 \$ 328 \$ 419 \$ Charges From Print & Repro \$ 509 \$ 328 \$ 419 \$ \$ 509 \$ 328 \$ 419 \$ \$ 154,768 \$ 160,891 \$ 130,360 \$ 204, Revenues	Other Contractual						_		1,000
Just In Time Office Supplies \$ 375 \$ 556 \$ 346 \$ Interdepart Service Charges Charges From Print & Repro \$ 509 \$ 328 \$ 419 \$ \$ 509 \$ 328 \$ 419 \$ \$ 154,768 \$ 160,891 \$ 130,360 \$ 204, Revenues		\$	_	\$	_	\$	_	\$	2,000
Saration Saration									
State Charges From Print & Repro State	Just In Time Office Supplies								750
Charges From Print & Repro \$ 509 \$ 328 \$ 419 \$ 509 \$ 509 \$ 328 \$ 419 \$ 509 \$ 154,768 \$ 160,891 \$ 130,360 \$ 204, Revenues		\$	375	\$	556	\$	346	\$	750
\$ 509 \$ 328 \$ 419 \$ 204, \$ 154,768 \$ 160,891 \$ 130,360 \$ 204, Revenues		¢	500	ċ	270	ċ	410	ċ	466
\$ 154,768 \$ 160,891 \$ 130,360 \$ 204, Revenues 2020 2021 2022 2023	Charges from Film & Nepro				-				466
Revenues 2020 2021 2022 2023									-
2020 2021 2022 2023			134,700	-	100,091	-	130,360	-	204,308
	Revenues								
Miscellaneous \$ 976 \$ 5,925 \$ — \$	Miscellaneous	\$	976	\$	5,925	\$	_	\$	_
\$ 976 \$ 5,925 \$ — \$		\$	976	\$	5,925	\$		\$	



POLICE REVIEW BOARD

	No. of Employees	s		Salary S	chedule
Budget 2022	December 2022	Budget 2023	Position	Minimum	Maximum
			ADMINISTRATIVE SUPPORT		
1	1	1	Private Secretary	19.49	24.59
1	1	1	_		
1	1	1	TOTAL FULL TIME		
			BOARD MEMBERS		
1	1	1	Police Review Board Chair	9,538.00	9,538.00
8	7	7	Police Review Board Member	8,963.00	8,963.00
9	8	8	-		
		1	VACANT BOARD MEMBERS		
9	8	9	TOTAL BOARD MEMBERS		
10	9	10	TOTAL DIVISION		

143

COMMUNITY POLICE COMMISSION

Jason Goodrick, Interim Executive Director

Mission Statement

The mission of the Community Police Commission is to respond to community needs and concerns regarding regulation of the City's police force and community-police relations, by strengthening civilian oversight to hold police accountable and institutionalizing cultural change with respect to community and problem-oriented policing, bias free policing, and police transparency.

Initiated by the Consent Decree, the Community Police Commission (CPC) understands that realizing success and legitimacy in the eyes of the public means that its work must be independent, collaborative, and transparent, and its decision-making informed by best practices and community perspectives. As a result, by way of Issue 24, voters of the City of Cleveland established a new CPC as an independent municipal commission.

In accordance with Section 115-5 of Chapter 25 of the City Charter and Codified Ordinances, the CPC is to consist of 13 persons broadly representative of the racial, social, economic, and cultural interests of the community, including those of the racial-minority, immigrant/refugee, LGBTQ+, youth, faith, business, and other communities, to reflect the overall demographics of Cleveland residents.

In April 2022, Mayor Bibb and City Council launched their search to select members of the new CPC. On October 26, 2022, after an unprecedented and rigorous selection process, Mayor Bibb announced 13 nominees for the new CPC. On December 5, 2022, City Council voted to approve of the Mayor's nominees and the commissioners were thereby appointed to two and four year terms. Pursuant to the Charter, the duties of the CPC include but is not limited to:

- Serve as the final City authority on whether discipline of police officers imposed, or not imposed, is sufficient
- Have the final authority over establishing the policies, applications, and examinations by which new police recruits must be sought out, recruited, and screened:
- Have the final authority over police policies, procedures, and training regimens;
- · Audit and verify police officer training;
- Direct the Civilian Police Review Board to investigate the conduct of police officers;
- · Propose and advocate for legislation;
- Engage in community outreach and provide feedback to stakeholders;
- Make grants to community-based violence prevention, restorative justice, and mediation programs to reduce the need for police activity;
- Identify and propose opportunities for systemic improvements in all aspects of police accountability; and
- Review policy, data, and records to advise City Administration and City Council on policing issues



PROGRAM NAME: COMMUNITY POLICE COMMISSION

OBJECTIVES:

To provide oversight of policing and work with Cleveland communities to develop recommendations on policies and practices, including community and problem-oriented policing, bias-free policing, police transparency, and other issues.

ACTIVITIES:

To comply with the City Charter, the Commission will hold public meetings; review discipline of police, issue grants for community-based programming, review, assess and impose policies, practices, training and police reform measures; research best practices; engage in community outreach; oversee training of new police recruits; advise City officials on policing issues.



Expenditures

		2020 Actual		2021 Actual		2022 Unaudited		2023 Budget
Salaries and Wages								
Full Time Permanent	\$	299,898	\$	302,345	\$	299,850	\$	662,396
Board Members		_		_		_		117,090
Longevity		_		_		_		300
Vacation Conversion		_		3,102		_		_
Bonus Incentive		_		_		4,000		_
Overtime		375		_		_		_
	\$	300,273	\$	305,447	\$	303,850	\$	779,786
Benefits								
Hospitalization	\$	65,002	\$	65,002	\$	81,547	\$	115,348
Prescription		13,610		13,610		13,429		24,258
Dental		3,503		3,406		3,144		6,133
Vision Care		465		497		441		864
Public Employees Retire System		38,603		44,126		42,196		107,712
Fica-Medicare		4,167		4,229		4,180		11,158
Workers' Compensation		1,921		2,613		3,419		2,987
Life Insurance		221		222		215		455
	\$	127,493	\$	133,703	\$	148,571	\$	268,915
Other Training & Professional Dues Travel	ė		۲	F 0F0	۲.	2.054	٠	15 000
	\$		\$	5,850	\$	2,854	\$	15,000
Tuition & Registration Fees	\$	950 950	\$	2,707 8,557	_	7,712 10,566	\$	18,748 33,748
Contractual Services	•	930	Ą	0,337	۶	10,300	Ţ	33,740
Professional Services	\$	50,000	\$	6,201	\$	8,117	\$	32,262
Mileage (Private Auto)		29		_		_		1,000
Advertising And Public Notice		_		_		249		_
Program Promotion		_		_		425		5,560
Parking In City Facilities		_		24		152		638
Property Rental		33,560		14,862		14,487		56,280
Equipment Rental		_		_		_		1,000
Subgrantees		_		_		_		1,089,707
Other Contractual		_		21,600		9,320		18,000
	\$	83,589	\$	42,687	\$	32,751	\$	1,204,447
Materials & Supplies								
Computer Software	\$	5,187	\$	8,766	\$	5,611	\$	8,100
Office Furniture & Equipment		598		12,091		_		_
Food		980		_		_		1,500
Special Events Supplies		_		_		294		2,800
Just In Time Office Supplies		150		854		3,003		1,350



Expenditures (Continued)

	2020 Actual		2021 Actual		2022 Unaudited		2023 Budget	
	\$	6,915	\$	21,711	\$	8,908	\$	13,750
Interdepart Service Charges								
Charges From Telephone Exch	\$	9,403	\$	8,501	\$	7,263	\$	8,544
Charges From Print & Repro		2,203		4,347		3,749		4,169
Charges From Central Storeroom		_		3,372		_		400
	\$	11,605	\$	16,220	\$	11,011	\$	13,113
Capital Outlay								
Transfer To Capital Project	\$	_	\$	_	\$	48,780	\$	_
	\$	_	\$	_	\$	48,780	\$	_
	\$	530,825	\$	528,324	\$	564,437	\$	2,313,759
								-

Revenues

	 2020 Actual	 2021 Actual	 2022 Unaudited	 2023 Budget
Grant Revenue	\$ _	\$ 250	\$ _	\$ _
Miscellaneous	1,921	11,686	_	_
	\$ 1,921	\$ 11,936	\$ _	\$



Doodoost	No. of Employees	Doodoos		Salary S	chedule
Budget 2022	December 2022	Budget 2023	Position	Minimum	Maximum
			ADMINISTRATORS & OFFICIALS		
1	1	1	Administrative Manager	31,200.00	154,629.45
1	1	1	_		
			<u>PROFESSIONALS</u>		
1	0	0	Assistant Administrator	31,200.00	90,644.85
3	3	3	Project Coordinator	31,200.00	99,702.63
4	3	3	_		
		4	VACANT FULL TIME		
5	4	8	TOTAL FULL TIME		
			BOARD MEMBERS		
1	0	0	Board Chair	9,538.00	9,538.00
12	0	0	Board Member	8,963.00	8,963.00
13	0	0	_		
		13	VACANT BOARD MEMBERS		
13	0	13	TOTAL BOARD MEMBERS		
18	4	21	TOTAL DIVISION		



Mary McNamara, Director

Mission Statement

To ensure Cleveland is an age-friendly community by enhancing the quality of life for Cleveland seniors and adults with disabilities through advocacy, planning, service coordination, and the delivery of needed services.

PROGRAM NAME:ACCESS YOUR BENEFITS (AN AGING & DISABILITY RESOURCE CENTER SERVICE)

OBJECTIVES: To assist Cleveland seniors and adults with disabilities by screening them

for eligibility for public benefits programs and by helping them to enroll in the programs for which they are eligible. Benefits include HEAP, Homestead

Water Discount, Medicare Savings and more.

ACTIVITIES: Screening seniors for their eligibility for public benefits using the automated

Benefits CheckUp system and assisting them in completing the applications

and submitting the applications either through the mail or online.

PROGRAM NAME:BED BUG ASSISTANCE PROGRAM

OBJECTIVES: To assist low income seniors and adults with disabilities who are

homeowners suffering with an infestation of bed bugs at their residence.

ACTIVITIES: Provision of extermination services and educational instruction to prevent

reinfestation.

PROGRAM NAME: CHORE PROGRAM

OBJECTIVES: Enhance the quality of life for seniors and adults with disabilities, enabling

them to remain independent in their own homes.

ACTIVITIES: Assist seniors and adults with disabilities with interior and exterior

household chores including lawn cutting, leaf raking and snow removal.

PROGRAM NAME:CLEVELAND CARE CALLS

OBJECTIVES: To ensure the safety of home bound seniors by providing a daily telephone

reassurance call to check on their well being.

ACTIVITIES: Automated calls are sent to participating seniors on a daily basis to check on

their well being. The calls are monitored to be sure the senior responds.

PROGRAM NAME:CLEVELAND TREE ASSISTANCE PROGRAM

OBJECTIVES: To assist low-income seniors and adults with disabilities with the removal of

hazardous branches and trees on their personal property.

ACTIVITIES: In collaboration with the Departments of Public Works and Community

Development, tree services are provided via a contracted service.

PROGRAM NAME:ECONOMIC SECURITY (AN AGING & DISABILITY RESOURCE CENTER SERVICE)

OBJECTIVES: To assist economically vulnerable Cleveland seniors get the assistance they

need to improve their economic security.

ACTIVITIES:

Providing a comprehensive assessment of the senior's financial situation, developing a holistic economic security plan that draws upon a wide range of potential benefits and solutions, and assistance to ensure they receive the recommended services and programs.

PROGRAM NAME:HOMELESS PREVENTION SERVICES FOR SENIORS

OBJECTIVES: To identify and assist seniors and adults with disabilities (50-59 years of

age) at risk of homelessness.

ACTIVITIES: Provide case management and linkage to social services to assist clients at

risk of becoming homeless.

PROGRAM NAME:LONG TERM SUPPORT OPTIONS COUNSELING (AN AGING & DISABILITY RESOURCE CENTER SERVICE)

OBJECTIVES: To inform and guide seniors, adults with disabilities and informal caregivers

in their deliberations to make informed choices about long term supports targeting individuals with the most immediate concerns, such as those at

greater risks of institutionalization.

ACTIVITIES: Essential components of these services include: gathering information,

exploring options, decision support, working with the client to develop an

action plan, access to community supports and follow-up.

PROGRAM NAME:SENIOR HOMEOWNER ASSISTANCE PROGRAM AND AGE FRIENDLY HOME REPAIR PROGRAM

OBJECTIVES: To assist seniors and adults with disabilities in obtaining critical repairs for

their homes.

ACTIVITIES: Provide financial assistance for critical health/safety home repairs for low

income seniors and adults with disabilities.

PROGRAM NAME:SENIOR INITIATIVE

OBJECTIVES: To help seniors and adults with disabilities avoid becoming victims of scam

contractors and to avoid citations for housing violations by providing

resources to help with needed repairs.

Conduct home visits and work with clients to assist them with serious **ACTIVITIES:**

housing concerns.

PROGRAM NAME:SPECIAL EVENTS

OBJECTIVES: To provide helpful service information and health and wellness programs

and resources to Cleveland seniors and adults with disabilities.

ACTIVITIES: Senior Day - a citywide celebration and recognition of the contributions our

Cleveland seniors have made to their community.

Cleveland Summer Senior Walks - to promote exercise, good nutrition

and healthy lifestyles for Cleveland seniors.

Senior Power - is a collaborative program with the Division of Police, Emergency Medical Services, the Division of Fire and the Department of Aging designed to increase knowledge and awareness among older persons



in the areas of crime prevention, fire hazards, emergency services, scams, fall prevention and other programs for the elderly.

Disability Awareness Day - to promote awareness of the abilities of seniors and adults living with disabilities.

PROGRAM NAME:SPECIALIZED INFORMATION AND ASSISTANCE

(An Aging and Disability Resource Center Service)

OBJECTIVES: This service links seniors and adults with disabilities with appropriate

resources and/or provides information about community agencies and organizations that offer services specific to adults with disabilities, older

adults and caregivers.

ACTIVITIES: Provide current and unbiased information on services that support

independence.

PROGRAM NAME:SUPPORTIVE SERVICES/COMMUNITY OUTREACH

OBJECTIVES: To identify and assist seniors and adults with disabilities in accessing

services, benefits and programs to ensure they receive adequate assistance in emergencies, the benefits to which they are entitled and programs to help

maintain independence

ACTIVITIES: Participate in a variety of outreach activities to identify seniors and adults

with disabilities in need of assistance. Conduct assessments of older persons in their homes. Link seniors with the services, benefits and programs needed to maintain safety and independence. Assist seniors with utility shut off (i.e. gas, electric, water, etc.) and provide emergency food, access to home delivered meals, job assistance, home repairs, and chore services. Serve as a liaison with other City departments and agencies concerning services for the elderly. Serve as an advocate for seniors to ensure they receive fair and

equal treatment and the services they need.

PROGRAM NAME:SENIOR TRANSPORTATION

OBJECTIVES: To assist seniors with a transportation service to maintain independence

and connectedness to their community.

ACTIVITIES: Provide transportation services for seniors to medical appointments and

errands through collaboration with Senior Transportation Connection, Cleveland City Council and the Departments of Community Development

and Aging.



	0.1.18415		Historic Data	
	Output Metric	2020	2021	2022
1	# of unduplicated clients served by the Chore Program (grass cutting, leaf raking, snow path shoveling)	1,184	1,144	1,255
2	# of houses provided a repair through the Age Friendly Home Investment Program	124	116	170
3	# of unduplicated clients served by the staff of Aging and Disability Resource Center (ADRC)	2,940	3,220	3,042
4	# of large scale outreach/ robo call telephone calls to residents providing information. Calls are made using City's Code Red phone system and reach a minimum threshold of at least 100 homes	46	65	38

^{*} Note: Previous data for Metric 2 is not on calendar years but rather years 1, 2 and 3 of funding



Expenditures

Salaries and Wages Full Time Permanent \$ 744033 \$ 722,000 \$ 662,702 \$ 796,075 Seasonal (613) 22,508 2,2608 2,808 8,80,000 Part-Time Permanent 29,776 64,375 2,826 8,80,000 Longevity 2,555 2,425 2,300 2,000 Separation Payments 16,000 1,200 4,000 -,000 Separation Payments 6,707 6,707 4,000 -,000 Bonus Incentive 7 8,111,000 4,000 -,000 Bonus Incentive 7 1,000 -,000 -,000 Bonus Incentive 7 1,000 -,000 -,000 -,000 -,000 Bonus Incentive 8 1,000 1,000 -,000 <			2020 Actual		2021 Actual		2022 Unaudited		2023 Budget
Seasonal (613) 2,50% 2,98% 8,00% Part Time Permanent 29,7% 64,375 28,60% 88,00% Longevity 2,5% 2,43% 2,30% 2,30% Vacation Conversion 4,0% 1,25% 5,80% 15,00% Separation Payments 16,00% 12,275 5,80% 15,00% Bonus Incentive 7,975 8,831,10 7,00% 2,00% Bonus Incentive 7,975 8,331,10 3,00% 3,00% 3,00% Bonus Incentive 3,337 3,222 2,7593 3,473 Prescription 3,337 3,222 2,7593 3,473 Dental 3,337 1,228 9,960 1,488 Postici Employees Retire System 11,706 1,162 9,005 1,264 Public Employees Retire System 11,706 1,162 9,005 1,264 Krockers' Compensation 7,64 5,00 9,00 1,264 Howling Employment Compensation 4,0 5,0	Salaries and Wages								
Part-Time Permanent 29,776 64,375 28,600 88,000 Longevity 2,555 2,425 2,300 2,300 Vacation Conversion 2,600 4,286 3,00 3,00 Separation Payments 16,008 12,573 5,876 15,00 Bonus Incentive 7,971,755 8,311,40 7,00 2,00 Benefits 8 11,71,00 19,074,80 3,317 1,00 3,00 Prescription 3,337 3,2225 2,759 3,473 3,00		\$	744,033	\$	722,400	\$	662,702	\$	796,705
Longevity 2,55 2,425 2,300 2,000 Vacation Conversion - 6,000 - 4,266 - 6,000 - 6,000 Bonus Incentive 1,000 - 2,000 - 4,000 - 5,000 Bonus Incentive 5,791,755 \$ 831,143 \$ 706,566 \$ 902,011 Benetical Sequences of Sequenc	Seasonal		(613)		25,085		2,998		_
Vacation Conversion ————————————————————————————————————	Part-Time Permanent		29,776		64,375		28,690		88,006
Separation Payments 16,008 12,573 5,876 1,000 - Bonus Incentive — — 4,000 — — Benefits F 5,917,595 8,31,143 7,005,606 9,02,011 Prescription 3,3371 3,2225 2,75,93 3,43,43 Prescription 3,3371 3,2225 2,75,93 3,43,43 Pistoria 8,165 8,119 6,100 8,13 Vision Care 1,320 11,500 9,000 12,243 Public Employses Retire System 1,170 11,500 9,000 12,243 Public Employses Retire System 1,170 11,500 9,000 12,240 12,241 Public Employses Retire System 1,170 11,500 9,000 12,242	Longevity		2,550		2,425		2,300		2,300
Bonus Incentive ————————————————————————————————————	Vacation Conversion		_		4,286		_		_
Benefits Formation of the prescription of the	Separation Payments		16,008		12,573		5,876		15,000
Benefits Host palization \$ 161,44 \$ 171,498 \$ 190,74 \$ 173,417 Prescription 33,37 32,225 27,59 34,78 Dental 8,165 8,168 6,108 8,108 Wision Care 11,200 116,26 96,057 1,264 Public Employees Retire System 11,707 116,26 96,057 1,264 Fica-Medicare 11,407 11,507 10,208 3,713 Uniformity Compensation 6,64 6,68 5,14 8,00 7,713 Uniformity Employees Fetire System 1,467 6,00 8,00 1,00 <td< td=""><td>Bonus Incentive</td><td></td><td>_</td><td></td><td>_</td><td></td><td>4,000</td><td></td><td>_</td></td<>	Bonus Incentive		_		_		4,000		_
Hospitalization \$ 161,444 \$ 171,498 \$ 190,748 \$ 173,417 Prescription 33,371 32,225 27,593 34,738 Dental 8,165 8,198 6,160 8,813 Vision Care 1,320 1,284 993 1,448 Public Employees Retire System 117,067 116,623 96,057 122,642 Fica-Medicare 11,450 11,507 10,808 7,713 Life Insurance 645 562 514 804 Workers' Compensation 1,467 - - - 400 Unemployment Compensation 1,467 - - - - 400 Unemployment Compensation 1,467 - - - - - -		\$	791,755	\$	831,143	\$	706,566	\$	902,011
Prescription 33,371 32,225 27,593 34,788 Dental 8,165 8,198 6,160 8,813 Vision Care 1,320 1,284 993 1,448 Public Employees Retire System 117,067 116,263 96,057 122,642 Fica-Medicare 11,450 11,507 10,280 7,713 Life Insurance 645 562 549 8,040 Unemployment Compensation 1,467 562 541,280 3,000 Tarvel \$ 342,280 3,49,343 \$ 341,280 3,000 Travel \$ 342,500 \$ 349,343 \$ 25 3,000 Travel Training Arctives \$ 3 \$ 3 \$ 2 5,000 Professional Dues & Subscript \$ 7,716 \$ 5,000 \$ 6,000 </td <td></td> <td></td> <td></td> <td></td> <td></td> <td></td> <td></td> <td></td> <td></td>									
Dental 8,165 8,198 6,160 8,813 Vision Care 1,320 1,284 993 1,448 Public Employees Retire System 117,067 116,263 96,057 122,642 Fica-Medicare 11,450 11,507 10,280 2,773 Workers' Compensation 645 562 514 80 Life Insurance 645 562 514 80 Unemployment Compensation 1,467 6 3,41,280 3,600 Tomployment Compensation 1,467 6 3,000 3,000 Other Training & Professional Dues 8 8 3,000	•	\$	161,444	\$		\$		\$	
Vision Care 1,320 1,284 993 1,484 Public Employees Retire System 117,067 116,263 96,057 122,642 Fica-Medicare 11,450 11,507 10,280 12,647 Workers' Compensation 7,610 7,896 8,936 7,713 Life Insurance 645 562 514 804 Unemployment Compensation 1,467	Prescription		33,371		32,225		27,593		34,738
Public Employees Retire System 117,067 116,263 96,057 122,642 Fica-Medicare 11,450 11,507 10,280 12,671 Workers' Compensation 7,610 7,896 8,936 7,713 Life Insurance 645 562 514 804 Unemployment Compensation 1,467 ————————————————————————————————————	Dental		8,165		8,198		6,160		8,813
Fica-Medicare 11,450 11,507 10,280 12,671 Workers' Compensation 7,610 7,896 8,936 7,713 Life Insurance 645 562 514 804 Unemployment Compensation 1,467 ————————————————————————————————————	Vision Care		1,320		1,284		993		1,448
Workers' Compensation 7,610 7,896 8,936 7,713 Life Insurance 645 562 514 804 Unemployment Compensation 1,467 ————————————————————————————————————	Public Employees Retire System		117,067		116,263		96,057		122,642
Life Insurance 645 562 514 80 Unemployment Compensation 1,467 — — 4,000 State of Training & Professional Dues Travel \$ — \$ — \$ 3,000 Taivel \$ — — — — 5 3,000 Professional Dues & Subscript — — — — — — 5 —	Fica-Medicare		11,450		11,507		10,280		12,671
Unemployment Compensation 1,467 — — 4,000 Other Training & Professional Dues Travel \$ — \$ 3,000 Traivel \$ — 310 285 5,000 Tuition & Registration Fees — — 310 285 5,000 Professional Dues & Subscript — — — 25 65 Professional Services \$ 7,016 \$ 5,055 \$ 64,850 \$ 97,120 Travel- Non-Training 330 — — — 90 9	Workers' Compensation		7,610		7,896		8,936		7,713
Cother Training & Professional Dues \$ 342,540 \$ 349,434 \$ 341,280 \$ 366,246 Travel \$ — \$ — \$ — \$ < — \$ < 3,000	Life Insurance		645		562		514		804
Other Training & Professional Dues Travel \$ - \$ - \$ 3,000 Tuition & Registration Fees - - 310 285 5,000 Professional Dues & Subscript - - - 25 65 Professional Services \$ 7,016 \$ 5,055 \$ 64,850 \$ 97,120 Travel- Non-Training 330 - - - - 5 50,055 \$ 64,850 \$ 97,120 Travel- Non-Training 330 - - - - 5 50,050 \$ 64,850 \$ 97,120 Travel- Non-Training 330 - - - - 5 5 9,000 \$ 9,000 \$ 9,000 \$ 9,000 \$ 1,330 \$ 2,000 \$ 9,000 \$ 1,330 \$ 1,000 \$ 1,000 \$ 1,000 \$ 1,000 <	Unemployment Compensation		1,467		_		_		4,000
Travel \$ - \$ - \$ 3,000 Tuition & Registration Fees - 310 285 5,000 Professional Dues & Subscript - - - 250 650 Foressional Services 8 7,016 \$ 50,550 \$ 64,850 \$ 97,120 Professional Services \$ 7,016 \$ 50,550 \$ 64,850 \$ 97,120 Travel- Non-Training 330 - - - - 500 Mileage (Private Auto) 613 242 513 2,000 Parking In City Facilities 608 678 1,336 2,600 Property Rental - - - - - 153,309 Other Contractual 94,950 46,580 133,295 149,950 Materials & Supplies \$ 10,301 \$ 1,950 \$ 1,950 \$ - - - - - - <td< td=""><td></td><td>\$</td><td>342,540</td><td>\$</td><td>349,434</td><td>\$</td><td>341,280</td><td>\$</td><td>366,246</td></td<>		\$	342,540	\$	349,434	\$	341,280	\$	366,246
Tuition & Registration Fees — 310 285 5,000 Professional Dues & Subscript — — — 250 650 Contractual Services S 7,016 \$ 50,550 \$ 64,850 \$ 97,120 Professional Services \$ 7,016 \$ 50,550 \$ 64,850 \$ 97,120 Travel- Non-Training 330 — — — 500 Mileage (Private Auto) 613 242 513 2,000 Parking In City Facilities 608 678 1,336 2,600 Property Rental — — — — 153,309 Other Contractual 94,950 46,580 133,295 149,950 Materials & Supplies 98,050 199,994 405,479 Office Supplies — 103 — — — Computer Hardware 1,177 — — — — Computer Software — — — — — — — —	-								
Professional Dues & Subscript — — — 250 650 Contractual Services S 7,016 \$ 50,550 \$ 64,850 \$ 97,120 Professional Services \$ 7,016 \$ 50,550 \$ 64,850 \$ 97,120 Travel- Non-Training 330 — — — 500 Mileage (Private Auto) 613 242 513 2,000 Parking In City Facilities 608 678 1,336 2,600 Property Rental — — — — 153,309 Other Contractual 94,950 46,580 133,295 149,950 Materials & Supplies 98,050 199,994 405,479 Materials & Supplies \$ 108 \$ — Computer Hardware 1,177 — — — 15,000 Computer Software 1,20 — — 1,000 — — — — — — — — — — — —		\$	_	\$	_	\$	_	\$	
Contractual Services \$ 310 \$ 535 \$ 8,650 Professional Services \$ 7,016 \$ 50,550 \$ 64,850 \$ 97,120 Travel- Non-Training 330 — — 500 Mileage (Private Auto) 613 242 513 2,000 Parking In City Facilities 608 678 1,336 2,600 Property Rental — — — 153,309 Other Contractual 94,950 46,580 133,295 149,950 Materials & Supplies \$ 103,518 98,050 199,994 \$ 405,479 Materials & Supplies \$ 10,000 \$ 10,000 \$ 10,000 \$ 10,000 Computer Hardware 1,177 — — 1,000 Computer Software 1,985 1,175 — — 1,750			_		310				
Contractual Services Professional Services \$ 7,016 \$ 50,550 \$ 64,850 \$ 97,120 Travel- Non-Training 330 — — — 500 Mileage (Private Auto) 613 242 513 2,000 Parking In City Facilities 608 678 1,336 2,600 Property Rental — — — — 153,309 Other Contractual 94,950 46,580 133,295 149,950 Materials & Supplies \$ 103,518 \$ 98,050 \$ 199,994 \$ 405,479 Computer Hardware \$ 1,177 — — — 15,000 Computer Software — 1,985 1,179 — — 1,000 Clothing 1,985 1,179 — — 1,750	Professional Dues & Subscript				_	-			
Professional Services \$ 7,016 \$ 50,550 \$ 64,850 \$ 97,120 Travel- Non-Training 330 — — — 500 Mileage (Private Auto) 613 242 513 2,000 Parking In City Facilities 608 678 1,336 2,600 Property Rental — — — — 153,309 Other Contractual 94,950 46,580 133,295 149,950 Materials & Supplies \$ 103,518 \$ 98,050 \$ 199,994 \$ 405,479 Computer Hardware \$ 1,177 — — — 15,000 Computer Software — — — — — — 1,000 Clothing 1,985 1,179 — — 1,750		\$	_	\$	310	\$	535	\$	8,650
Travel- Non-Training 330 — — 500 Mileage (Private Auto) 613 242 513 2,000 Parking In City Facilities 608 678 1,336 2,600 Property Rental — — — 153,309 Other Contractual 94,950 46,580 133,295 149,950 Materials & Supplies \$ 98,050 \$ 199,994 \$ 405,479 Materials & Supplies \$ — \$ — \$ — \$ —		ċ	7.016	ċ	50 550	ċ	64 950	ċ	07 120
Mileage (Private Auto) 613 242 513 2,000 Parking In City Facilities 608 678 1,336 2,600 Property Rental ————————————————————————————————————		,		ļ	30,330	ڔ	04,030	ڔ	
Parking In City Facilities 608 678 1,336 2,600 Property Rental ————————————————————————————————————	_				242				
Property Rental — — — — — 153,309 Other Contractual 94,950 46,580 133,295 149,950 Materials & Supplies 98,050 \$ 199,994 \$ 405,479 Office Supplies \$ — \$ 108 \$ — \$ — Computer Hardware 1,177 — — 15,000 Computer Software — — — 1,000 Clothing 1,985 1,179 — 1,750	_								
Other Contractual 94,950 46,580 133,295 149,950 Materials & Supplies \$ 103,518 98,050 \$ 199,994 405,479 Office Supplies \$ 7 \$ 108 \$ 7 \$ 7 Computer Hardware 1,177 7 7 7 15,000 Computer Software 7 7 7 7 1,000 1,000 Clothing 1,985 1,179 7 1,750	- ,		008		0/8		1,330		
Materials & Supplies \$ 103,518 \$ 98,050 \$ 199,994 \$ 405,479 Office Supplies \$ \$ 108 \$ \$ Computer Hardware 1,177 15,000 Computer Software 1,750 Clothing 1,985 1,179 1,750			_				_		
Materials & Supplies Office Supplies \$	Other Contractual			_		_		_	
Office Supplies \$ — \$	Materials & Sunnlies	\$	103,518	\$	98,050	\$	199,994	\$	405,479
Computer Hardware 1,177 — — 15,000 Computer Software — — — — 1,000 Clothing 1,985 1,179 — 1,750		\$	_	\$	108	\$	_	\$	_
Computer Software — — — 1,000 Clothing 1,985 1,179 — 1,750		*	1 177	•	_	т	_	,	15 000
Clothing 1,985 1,179 — 1,750					_		_		
			1 985		1 179		_		
							521		

153

DEPARTMENT OF AGING

Expenditures (Continued)

	 2020 Actual	 2021 Actual	 2022 Unaudited	 2023 Budget
Small Equipment	_	_	252	_
Office Furniture & Equipment	1,186	_	_	1,500
Hygiene And Cleaning Supplies	_	_	1,640	_
Food	277	_	20,077	25,000
Other Supplies	1,036	1,410	2,846	1,000
Arts & Crafts Supplies	198	_	_	_
Special Events Supplies	714	270	2,115	15,000
Just In Time Office Supplies	4,207	4,091	2,544	7,500
	\$ 10,780	\$ 7,057	\$ 30,055	\$ 67,850
Maintenance				
Car Washes	\$ 	\$ 	\$ 2,000	\$
	\$ _	\$ _	\$ 2,000	\$ _
Interdepart Service Charges	12.022	1.4.420	10.022	12.742
Charges From Telephone Exch	\$ 12,923	\$ ·	\$ 10,832	\$ 12,743
Charges From Print & Repro	31,495	35,230	49,903	55,493
Charges From Central Storeroom	20,419	16,034	13,510	17,825
Charges From M.V.M.	 45,342	41,073	34,645	32,295
	\$ 110,179	\$ 106,768	\$ 108,889	\$ 118,356
	\$ 1,358,771	\$ 1,392,762	\$ 1,389,319	\$ 1,868,592
Revenues				
	 2020 Actual	 2021 Actual	 2022 Unaudited	 2023 Budget
Charges For Services	\$ 550	\$ _	\$ _	\$ _
Miscellaneous	8,677	50,275	249,492	_
	\$ 9,227	\$ 50,275	\$ 249,492	\$



	No. of Employees			Salary Se	chedule
Budget 2022	December 2022	Budget 2023	Position	Minimum	Maximum
			ADMINISTRATORS & OFFICIALS		
1	1	1	Director of Aging	50,795.81	204,022.08
1	0	0	Assistant Director	36,590.39	165,322.61
2	1	1	_		
			ADMINISTRATIVE SUPPORT		
1	1	1	Junior Clerk	24.21	25.18
1	1	1	-		
			PARA-PROFESSIONALS		
3	2	2	Geriatric Outreach Worker	15.61	20.16
3	2	2	_		
			PROFESSIONALS		
4	4	4	Administrative Manager	31,200.00	154,629.45
1	1	1	Project Coordinator	31,200.00	99,702.63
5	5	5	_		
			NON EEO REPORTING		
5	2	2	Aging Services Administrator	31,200.00	73,303.69
5	2	2	-		
		4	VACANT FULL TIME		
16	11	15	TOTAL FULL TIME =		
			PART TIME		
1	0	0	Asst Aging Services Administrator	31,200.00	68,738.75
1	1	1	Intake Specialist	15.00	19.00
1	1	1	Project Director	31,200.00	88,646.98
3	2	2	_		
		1	VACANT PART TIME		
3	2	3	TOTAL PART TIME		
19	13	18	TOTAL DIVISION		
	· ———— =		_		

Paul N. Patton, Chief Human Resources Officer

Mission Statement

The Department of Human Resources (HR) will attract and retain qualified, productive, motivated and dedicated employees who will provide efficient and effective services to our citizens. We offer these services in an empathetic, flexible, confidential, responsive, and professional manner. The City of Cleveland recognizes that the City's employees are a considerable resource that requires investment to ensure that we have the talent and skills needed to meet the needs of the City. The Department of Human Resources is committed to providing quality, uniform, and cost effective services to City employees in the areas of Human Resources Administration, Talent Acquisition, Employee Benefits & Wellness, Equal Employment Opportunity (EEO), Labor Relations, Talent Management, and Human Resources Information Systems (HRIS).

PROGRAM NAME: GENERAL ADMINISTRATION

OBJECTIVES: To provide, support, and assist departments with policies governing hiring

practices and processes; coordinating HR programs and acting as a liaison

with staff, other City Departments, and the public.

ACTIVITIES: Develop, implement, and administer work policies and procedures applicable to City of Cleveland employees. Implement affirmative action and

equal employment policies and procedures throughout the City of Cleveland. Ensure that the hiring processes comply with collective bargaining agreements and civil service rules. Serve as point of contact for federal and state agencies, municipalities, local businesses, outside agencies seeking employment, and statistical data concerning the City of Cleveland's workforce; processing questionnaires, surveys and request for information. Assist departments in filling vacancies by providing qualified candidates

and ensuring compliance with EEO principles and guidelines.

• Growth Area: Manage Training Programs, Newsletters, administer Performance Management, implement recruitment and outreach programs, coordinate Succession Planning, Civil Service, and Policy Development.

PROGRAM NAME: TALENT ACQUISITION

OBJECTIVE: To recruit, hire, and retain the best employees to carry out our mission. Build a work environment that is diverse and sensitive to our employees.

Identify and manage an efficient hiring process. Facilitate seamless hiring,

orientation, and onboarding experience.

ACTIVITIES: Drive and manage all recruitment efforts and processes for the City of Cleveland; assist Department in achieving staffing levels. Facilitate hiring processes in accordance with Civil Service Commission rules and collective

bargaining agreements.

• **Growth Area:** Create a strong brand image; foster trust between the public and the City of Cleveland Department of HR's brand. Dissemination of pertinent information. Continue to improve business processes.



PROGRAM NAME: EMPLOYEE BENEFITS AND WELLNESS

OBJECTIVE:

To administer, coordinate, and promote an understanding of the Employee Benefits Programs to all City of Cleveland employees. Develop strategies to create and/or enhance Wellness Programs to increase productivity and improve attendance. Ensure that our employees receive high quality health care at a sustainable cost. Expand online assessment and education offerings to increase access to well-being-based education opportunities.

ACTIVITIES:

Administer the City's medical, dental, vision, and life insurance programs for all eligible employees through cost-effective health care plans. Maintain federal compliance for HIPAA/COBRA regulations. Facilitate and/or coordinate wellness classes, special events such as fairs, health screenings, and health awareness.

• **Growth Area:** Focus on wellness; the health and well-being of all employees to reduce or eliminate personal problems affecting employee health and work productivity. To create programs geared to develop a work culture that supports and encourages a healthy way of living, as well as motivate our employees to embrace a healthier lifestyle.

PROGRAM NAME: TALENT MANAGEMENT

OBJECTIVES:

To increase the knowledge and skills of City of Cleveland employees through education, training, research, and development in order to support employee professional growth. Create and deploy employee development and training programs. Coach and mentor employees to encourage training and development. Provide training and development tools such as Learning Management Systems (LMS) to develop soft skills, interpersonal skills, communication, and customer service to enhance productivity and quality of work.

ACTIVITIES:

Conduct citywide training programs in compliance with City policies, procedures, and other governmental mandates. Coordinate educational programs to meet specific training needs of the City of Cleveland departments, as well as provide opportunities for career growth and development.

• **Growth Area:** Develop employee career paths and succession plans through program development. Provide a comprehensive Performance Management program that involves key elements of planning, monitoring, developing, rating, and rewarding. Improve the quality of supervisory/management relationships through Performance Management. Develop a rewards and incentive program that works in tandem with Performance Management.

PROGRAM NAME: LABOR RELATIONS

OBJECTIVES: To negotiate and administer the City of Cleveland's labor agreements and to enforce affirmative action and EEO.

ACTIVITIES:

Provide leadership and oversight for the City of Cleveland in the enforcement and administration of collective bargaining agreements as well as City of Cleveland policies and procedures. Investigate and resolve labor disputes. Investigate complaints of discrimination and harassment, and expedite resolution. Provide trainings as required. Compile and monitor data within City of Cleveland departments for EEO compliance. Investigate and prepare various compliance reports for governmental agencies. Provide

oversight of American with Disabilities liaison for all City departments. Monitor and appeal disputed unemployment compensation claims.

• Growth Area: Ongoing Training & Monitoring Programs, Policy Review and Update, Compensation Review.

PROGRAM NAME: HUMAN RESOURCES INFORMATION SYSTEMS (HRIS)

OBJECTIVES: To manage support and maintain information systems for all service areas

of the department.

ACTIVITIES: Develop, implement and modifies system requirements. Oversee and maintain internal database files, tables, codes, security for employees, and credentialing system. Install, modify, and upgrade software applications to meet business needs. Develop customized reports for city departments/ divisions.

Growth Area: HRIS administration, report writing, training, centralize common documents.

PROGRAM NAME: EMPLOYEE RECORDS

To maintain employee records for all City of Cleveland employees. OBJECTIVES:

ACTIVITIES: Central repository for employee records. Manage internal and external

inquiries regarding employee records. Manage and process employment verification for current and former employees.

• Growth Area: Electronic Records Management System (ERMS) to move toward electronic storage, retrieval and retention of employee records. Ensure the security and maintenance of our records by preventing unauthorized access to documents and allowing recovery from physical damage or loss of document.

	Outrot Matric	Historic Data							
	Output Metric	2020	2021	2022					
1	Number of new applicants	10,806	11,760	19,596					
2	Number of people hired	574	1,109	1,118					
3	Number of PID's	6,093	5,513	5,132					
4	Number of Step 3 Grievances	123	156	140					
5	Number of Family and Medical Leave Act Requests (internal)	3,672	3,394	3,613					



Expenditures

		2020 Actual		2021 Actual		2022 Unaudited		2023 Budget
Salaries and Wages								
Full Time Permanent	\$	1,080,771	\$	1,124,296	\$	1,430,626	\$	2,098,713
Seasonal		_		1,786		_		_
Part-Time Permanent		46,360		30,423		5,089		_
Student Trainees		_		_		3,419		_
Longevity		4,250		4,750		4,775		4,275
Vacation Conversion		_		24,778		_		_
Separation Payments		10,518		15,021		15,707		_
Bonus Incentive		_		_		21,000		_
Overtime		231		212		366		_
	\$	1,142,130	\$	1,201,267	\$	1,480,982	\$	2,102,988
Benefits								
Hospitalization	\$	166,903	\$	159,418	\$	235,980	\$	325,498
Prescription		33,218		32,506		41,361		66,746
Dental		7,769		7,370		9,731		15,919
Vision Care		1,487		1,545		1,398		2,520
Public Employees Retire System		156,937		167,657		200,476		288,721
Fica-Medicare		15,849		16,771		20,710		29,846
Workers' Compensation		8,899		10,458		16,237		14,656
Life Insurance		695		698		799		1,465
Unemployment Compensation		10,093		810		464		9,000
Clothing Allowance		530		1,060		530		530
	\$	402,379	\$	398,293	\$	527,686	\$	754,901
Other Training & Professional Dues								
Travel	\$	_	\$	_	\$	628	\$	5,000
Tuition & Registration Fees		5,663		5,449		1,095		6,500
Professional Dues & Subscript		9,648		9,724		8,458		10,000
	\$	15,311	\$	15,173	\$	10,181	\$	21,500
Contractual Services	,	1 250 242	÷	1 411 460	÷	1 207 605	Ċ.	1 067 000
Professional Services	\$	1,359,343	\$	1,411,468	\$	1,387,685	\$	1,967,000
COBRA-Medical Coverage		45,000		45,000		49,999		35,000
Advertising And Public Notice		_		_		_		2,500
Parking In City Facilities		787		866		1,571		2,500
Other Contractual		590,000		215,000		555,000	_	290,000
Matariala O Complias	\$	1,995,130	\$	1,672,334	\$	1,994,255	\$	2,297,000
Materials & Supplies Office Supplies	\$		\$	785	\$	1,943	\$	1,500
Postage	Į.	_	J	, oo	J	88	J	1,500
Computer Supplies		1,163		1,320		00		2,000
Computer Supplies		1,103		1,320		_		2,000

Expenditures (Continued)

	 2020 Actual	 2021 Actual	2022 Unaudited	 2023 Budget
Computer Software	_	1,335	256	_
Medical Supplies	_	_	_	4,000
Food	393	798	_	2,000
Other Supplies	_	_	115,497	1,000
Special Events Supplies	_	_	_	30,000
Just In Time Office Supplies	2,878	2,334	4,790	5,000
	\$ 4,434	\$ 6,573	\$ 122,574	\$ 45,500
Maintenance				
Maintenance Contracts	\$ _	\$ 150	\$ _	\$ 1,000
	\$ _	\$ 150	\$ _	\$ 1,000
Interdepart Service Charges				
Charges From Telephone Exch	\$ 5,727	\$ 5,375	\$ 5,642	\$ 6,637
Charges From Print & Repro	74,632	77,313	62,863	74,423
Charges From Central Storeroom	57,555	63,775	43,633	57,572
Charges From M.V.M.	92	_	136	_
	\$ 138,006	\$ 146,464	\$ 112,274	\$ 138,632
	\$ 3,697,390	\$ 3,440,254	\$ 4,247,951	\$ 5,361,521
Revenues				
	 2020 Actual	 2021 Actual	 2022 Unaudited	 2023 Budget
Miscellaneous	\$ 11,446	\$ 56,154	\$ 1,568	\$ _
	\$ 11,446	\$ 56,154	\$ 1,568	\$ _



	No. of Employees			Salary S	chedule
Budget 2022	December 2022	Budget 2023	Position	Minimum	Maximum
			ADMINISTRATORS & OFFICIALS		
1	1	1	Director of Personnel and Human Resources	50,795.81	204,022.08
1	0	0	Assistant Director	36,590.39	165,322.61
0	1	1	Secretary To Directors De	36,590.39	164,322.61
3	0	0	Labor Relations Manager	31,200.00	132,501.95
1	0	0	HR Fiscal Administrator	31,200.00	74,899.14
8	6	6	HR Program Planning and Management Administrator	31,200.00	91,088.49
14	8	8	_		
			ADMINISTRATIVE SUPPORT		
1	0	0	Chief Clerk	31,200.00	58,873.98
1	2	2	Junior Personnel Assistant	31,200.00	53,320.50
1	0	0	Principal Clerk	17.01	27.55
3	2	2			
			<u>PROFESSIONALS</u>		
6	5	5	Administrative Manager	31,200.00	154,629.45
2	1	1	Assistant Administrator	31,200.00	90,644.85
1	1	1	Labor Relations Officer	31,200.00	91,261.11
1	1	1	Personnel Administrator	31,200.00	91,088.49
0	2	2	Project Coordinator	31,200.00	99,702.63
1	0	0	Public Health Nurse III	56,620.18	62,084.01
1	1	1	Senior Compensation Analyst/HRIS	31,200.00	104,856.16
1	1	1	Senior Systems Analyst	31,200.00	93,357.65
1	0	0	Systems Analyst	31,200.00	70,429.91
14	12	12			
			<u>TECHNICIANS</u>		
1	0	0	Business Process Analyst	55,000.00	115,220.16
1	0	0	_		
		6	VACANT FULL TIME		
32	22	28	TOTAL FULL TIME		
			<u>PART TIME</u>		
2	0	0	Junior Personnel Assistant	31,200.00	53,320.50
1	0	0	Student Aide	11.60	13.00
3	0	0	TOTAL PART TIME		
			_		
35		28	TOTAL DIVISION		

161

DEPARTMENT OF LAW

Mark D. Griffin, Chief Legal Counsel/Director

Mission Statement

To promote the interests of the City of Cleveland and its residents by providing sound legal advice to the City, its agencies, officials, and employees; to protect the City's legal rights and interests in all legal proceedings; and to fairly and aggressively prosecute all who undermine the quality of life in Cleveland by violating the City's laws.

PROGRAM NAME:BUILDING, HOUSING, HEALTH, FIRE AND TAX CODE ENFORCEMENT

OBJECTIVES: To improve the quality of life in Cleveland by fairly and aggressively

enforcing the City's building, housing, health, fire and tax codes.

ACTIVITIES: Prosecute violations of the various City codes in the appropriate forum.

Advise City officials and employees on the applicability and interpretation of

the City's codes to particular situations.

PROGRAM NAME: CITY REPRESENTATION IN CIVIL LITIGATION

OBJECTIVES: To effectively represent the City of Cleveland in all civil proceedings and

expedite the resolution of claims filed with the City.

ACTIVITIES: Represents the City in court actions involving claims filed on behalf of and

against the City, including the abatement of nuisances, environmental cleanup, defense of the City's laws, suits for the collection of taxes, claims by the City against persons who have damaged City property, and defense of various legal claims. Process personal injury and property damage claims for

and against the City.

PROGRAM NAME:CRIMINAL INVESTIGATIONS AND PROSECUTIONS

OBJECTIVES: To represent the City of Cleveland in misdemeanor criminal proceedings

before the Cleveland Municipal Court, and process felony charges on behalf

of the State of Ohio.

ACTIVITIES: Prosecute criminal actions before the Cleveland Municipal Court and

process felony charges on behalf of the State of Ohio. Conduct citizen

complaint intake interviews annually.

PROGRAM NAME:DOMESTIC VIOLENCE PROGRAM

OBJECTIVES: To use a collaborative effort between prosecutors, safety forces, and witness/

victim advocates to conduct criminal investigations and prosecute offenders

of domestic violence and stalking crimes in the City's neighborhoods.

ACTIVITIES: An established specialized domestic violence protection unit that develops

evidence and prosecutes domestic violence and stalking crimes, even when

the victim is unwilling to cooperate.



PROGRAM NAME:LEGAL ADVISOR TO CITY AGENCIES, OFFICIALS, AND EMPLOYEES

OBJECTIVES: To serve as daily legal advisor to all City agencies, officials, and employees.

ACTIVITIES: Provide legal advice and counsel to the Administration and City Council on

legal issues that arise out of City operations in all areas of the law, including labor and employment, real estate, health, environment, utilities, aviation, economic development, and all aspects of municipal law. Prepare contracts,

legislation, legal opinions, and other legal documents.

PROGRAM NAME:PUBLIC RECORDS MANAGEMENT

OBJECTIVES: To oversee a timely and complete response to requests for public records.

ACTIVITIES: Coordinate and monitor the timely collection and dissemination of

documents responsive to requests for public records.

	Outrout Matria	Historic Data							
	Output Metric	2020	2021	2022					
1	# Contracts/Legislation Drafted and/or Reviewed	1,722	2,398	2,066					
2	# Public Records Processed Through GOVQA	27,010	32,602	31,283					
3	Criminal Prosecution matters (Non- Traffic Misdemeanor cases; Felony Reviews; Traffic)	38,159	48,857	41,051					
4	#Liquor Permit Hearings/Requests Processed	154	190	139					
5	Code Enforcement-Building and Housing Prosecutions	1,002	1,570	1,264					
6	Civil Litigation matters (Lawsuits; Subpoenas; Claims; Labor and Employment)	1,292	1,341	1,193					



Expenditures

Experiences		2020 Actual		2021 Actual		2022 Unaudited		2023 Budget
Salaries and Wages								
Full Time Permanent	\$	4,841,457	\$	4,721,996	\$	5,854,511	\$	7,014,027
Part-Time Permanent		_		2,175		859		_
Longevity		25,775		26,125		23,875		24,225
Vacation Conversion		_		124,569		_		_
Separation Payments		113,046		71,072		391,392		140,000
Bonus Incentive		_		_		74,000		_
	\$	4,980,278	\$	4,945,938	\$	6,344,637	\$	7,178,252
Benefits								
Hospitalization	\$	781,005	\$	759,839	\$	862,962	\$	933,773
Prescription		160,506		161,302		160,844		192,582
Dental		38,937		36,968		37,167		47,202
Vision Care		6,549		6,902		6,569		8,640
Public Employees Retire System		703,938		714,283		834,918		949,924
Fica-Medicare		66,932		68,401		87,695		98,464
Workers' Compensation		44,817		44,681		71,236		62,377
Life Insurance		3,197		3,104		3,234		4,351
Unemployment Compensation		10,219		_		16,764		_
	\$	1,816,100	\$	1,795,481	\$	2,081,388	\$	2,297,313
Other Training & Professional Dues								
Travel	\$	2,799	\$	1,805	\$	21,726	\$	15,000
Tuition & Registration Fees		3,300		24,206		11,234		35,000
Professional Dues & Subscript		87,861		71,462		66,274		120,000
	\$	93,960	\$	97,473	\$	99,235	\$	170,000
Contractual Services	÷	2 250 014	۲	2 000 050	۲	2 212 127	ċ	2 000 000
Professional Services	\$	3,358,014	\$	2,899,050	\$	3,213,137	\$	3,000,000
Court Reporter		51,150		47,392		97,423		85,000
Parking In City Facilities		1,411		1,546		1,517		2,500
Insurance And Official Bonds		_		250		100		250
Other Contractual		6,509		18,077		8,504		100,000
Local Match-Grant Programs		136,690				92,214	_	48,873
Matariala 9 Complias	\$	3,553,773	\$	2,966,314	\$	3,412,895	\$	3,236,623
Materials & Supplies Office Supplies	\$	792	\$	296	\$	589	\$	3,000
Postage	4	520	¥	596	¥	782	7	1,500
Computer Supplies		J20 		1,186				
Computer Hardware		1,424		1,100				6,000
Computer Software		1,424		199		_		0,000
·						2 000		E 000
Just In Time Office Supplies		2,915		2,095		3,809		5,000



Expenditures (Continued)

	2020 Actual		 2021 Actual		2022 Unaudited		2023 Budget	
	\$	5,850	\$ 4,372	\$	5,180	\$	15,500	
Maintenance								
Computer Software Maintenance	\$	69,922	\$ 82,456	\$	92,582	\$	107,000	
	\$	69,922	\$ 82,456	\$	92,582	\$	107,000	
Claims, Refunds, Maintenance								
Court Costs	\$	7,903	\$ 9,669	\$	12,665	\$	20,000	
Judgments, Damages, & Claims		10,277,516	5,886,101		7,509,601		5,500,000	
	\$	10,285,418	\$ 5,895,770	\$	7,522,266	\$	5,520,000	
Interdepart Service Charges								
Charges From Telephone Exch	\$	24,961	\$ 28,204	\$	26,341	\$	30,988	
Charges From Print & Repro		31,125	37,535		54,534		60,644	
Charges From Central Storeroom		2,556	2,540		4,788		6,317	
Charges From M.V.M.		168	1,461		1,108		1,033	
	\$	58,810	\$ 69,740	\$	86,771	\$	98,982	
Expenditure Recovery								
Expenditure Recovery	\$	11,718	\$ _	\$	_	\$	_	
	\$	11,718	\$ _	\$	_	\$	_	
	\$	20,875,830	\$ 15,857,543	\$	19,644,954	\$	18,623,670	
Revenues								
		2020 Actual	 2021 Actual		2022 Unaudited		2023 Budget	
Fines, Forfeitures & Settlements	\$	10,731	\$ 108,413	\$	9,941	\$	6,000	
Miscellaneous		51,499	289,077		10,646		1,100	
	\$	62,230	\$ 397,490	\$	20,587	\$	7,100	



	No. of Employees			Salary Schedule			
Budget 2022	December 2022	Budget 2023	Position	Minimum	Maximum		
			ADMINISTRATORS & OFFICIALS				
6	5	5	Chief Assistant Director of Law	31,500.00	174,924.05		
1	1	1	Chief Assistant Prosecutor	36,750.00	192,555.39		
1	1	1	Chief Corporate Counsel	36,750.00	192,555.39		
1	0	0	Chief Counsel	36,750.00	180,564.13		
1	1	1	Chief Trial Counsel	36,750.00	192,555.39		
1	1	1	Deputy Asst Prosecutor	31,200.00	135,168.61		
1	1	1	Director of Law	50,795.81	204,022.08		
1	1	1	First Assistant Prosecutor	31,500.00	174,924.05		
1	1	1	Supervisor of Hardware Evaluation	31,200.00	104,982.68		
14		12	_ Supervisor of Hardware Evaluation	31,200.00	104,302.00		
	12	12	ADMINISTRATIVE SUPPORT				
3	3	3	Legal Secretary	31,200.00	61,851.78		
1	1	1	Principal Clerk	17.01	27.55		
5	4	4	Chief Clerk	31,200.00	58,873.98		
9		8	_	,	, , , , , , , , , , , , , , , , , , , ,		
			PARA-PROFESSIONALS				
2	2	2	Chief Legal Investigator	31,200.00	78,914.84		
1	1	1	Claims Examiner	15.00	32.46		
3	3	3	Docket Clerk	31,200.00	53,930.38		
6	6	6	_				
			<u>PROFESSIONALS</u>				
1	1	1	Administrative Manager	31,200.00	154,629.45		
4	3	3	Assistant Administrator	31,200.00	90,644.85		
29	25	25	Assistant Director of Law I (S)	31,200.00	126,573.85		
0	2	2	Assistant Director of Law II (S)	31,500.00	174,924.05		
2	1	1	Assistant Director of Law I	31,200.00	113,931.76		
1	1	1	Assistant Director of Law II	31,500.00	135,168.61		
16	13	13	Assistant Prosecutor	31,200.00	135,168.61		
4	3	3	Misdemeanor Investigator	31,200.00	55,975.54		
1	0	0	Paralegal	31,200.00	51,207.57		
1	1	1	Personnel Administrator	31,200.00	91,088.49		
1	1	1	Project Director	31,200.00	88,646.98		
60	51	51	_				



	No. of Employees			Salary Schedule				
Budget 2022	December 2022	Budget 2023	Position	Minimum	Maximum			
			<u>TECHNICIANS</u>					
1	1	1	Sr Clerk	15.61	19.25			
1	1	1	_					
		7	VACANT FULL TIME					
90	78	85	TOTAL FULL TIME					
			=					
90	78	85	TOTAL DIVISION					



Ahmed Abonamah, Chief Finance Officer

Mission Statement

To provide professional financial management services and protect the fiscal integrity of the City by maximizing the collection of revenue, monitoring the efficient allocation and expending of funds necessary to support municipal operations and judiciously investing public monies. To adhere to the practice of generally accepted accounting principles in a manner consistent with the guidelines required by the Ohio Revised Code (ORC), Codified Ordinances of the City of Cleveland and the Auditor of State.

PROGRAM NAME: ADMINISTRATION

OBJECTIVES: To supervise the twelve fiscal divisions in the Department of Finance in

order to manage citywide financial controls and compliance. To ensure

prudent financial management.

ACTIVITIES: Provide timely, accurate, auditable reporting of all financial transactions.

Deliver cost-effective Information Technology (IT) services to support

citywide operations.



Expenditures

		2020 Actual		2021 Actual		2022 Unaudited		2023 Budget
Salaries and Wages								
Full Time Permanent	\$	606,599	\$	578,457	\$	621,812	\$	609,156
Seasonal		36,482		23,281		3,627		_
Part-Time Permanent		136,084		133,935		7,618		_
Longevity		2,950		3,225		3,225		2,325
Vacation Conversion		_		4,082		_		_
Separation Payments		_		1,112		36,570		_
Bonus Incentive		_		_		10,000		_
	\$	782,115	\$	744,092	\$	682,852	\$	611,481
Benefits								
Hospitalization	\$	53,799	\$	57,036	\$	80,303	\$	81,425
Prescription		11,132		11,813		9,616		16,760
Dental		2,143		2,346		2,759		4,572
Vision Care		652		621		520		720
Public Employees Retire System		108,829		108,416		87,082		85,931
Fica-Medicare		11,095		10,519		9,550		8,876
Workers' Compensation		8,880		6,964		8,076		6,704
Life Insurance		348		322		281		359
Unemployment Compensation		888		_		_		_
	\$	197,764	\$	198,037	\$	198,187	\$	205,347
Other Training & Professional Dues								
Travel	\$	2,058	\$	_	\$	9,849	\$	17,000
Tuition & Registration Fees		1,900		837		725		2,600
Training		_		398		_		_
Mileage (Priv Auto) Trng Prps		134		477		_		200
Professional Dues & Subscript		10,473	-	12,080		7,200	-	6,700
	\$	14,565	\$	13,792	\$	17,774	\$	26,500
Contractual Services Professional Services	\$	50,040	\$	25,000	\$	95,000	\$	100,000
Advertising And Public Notice	Y	30,0 1 0	Ý	23,000	Y	<i></i>	Ÿ	2,000
Parking In City Facilities		608		660		670		3,000
Other Contractual		342,500		422,000		479,500		<i>5,</i> 000
S. S. Somucian	\$	393,148	\$		\$	575,170	\$	105,000



Expenditures (Continued)

	 2020 Actual	 2021 Actual	2022 Unaudited	 2023 Budget
Materials & Supplies				
Office Supplies	\$ _	\$ _	\$ _	\$ 200
Postage	614	998	471	1,200
Computer Software	_	_	_	300
Food	_	_	_	200
Other Supplies	_	_	_	250
Just In Time Office Supplies	1,145	1,106	647	2,000
	\$ 1,758	\$ 2,104	\$ 1,118	\$ 4,150
Interdepart Service Charges				
Charges From Telephone Exch	\$ 14,857	\$ 14,335	\$ 11,735	\$ 13,805
Charges From Print & Repro	7,481	9,093	10,743	11,958
Charges From Central Storeroom	163	195	55	73
Charges From M.V.M.	320	208	4,348	4,053
	\$ 22,821	\$ 23,831	\$ 26,882	\$ 29,889
	\$ 1,412,172	\$ 1,429,516	\$ 1,501,984	\$ 982,367
Revenues				
	 2020 Actual	 2021 Actual	2022 Unaudited	 2023 Budget
Miscellaneous	\$ 8,919	\$ 35,534	\$ 2,513	\$ _
	\$ 8,919	\$ 35,534	\$ 2,513	\$



	No. of Employees			Salary S	Salary Schedule			
Budget 2022	December 2022	Budget 2023	Position	Minimum	Maximum			
			ADMINISTRATORS & OFFICIALS					
1	1	1	Director of Finance	50,795.81	204,022.08			
1	0	0	Secretary to Director of Finance	36,590.00	154,089.52			
2	1	1	_					
			<u>PROFESSIONALS</u>					
3	4	1	Administrative Manager	31,200.00	154,629.45			
2	2	1	Assistant Administrator	31,200.00	90,644.85			
0	1	0	Personnel Administrator	31,200.00	91,088.49			
2	2	2	Project Coordinator	31,200.00	99,702.63			
0	1	0	Public Health Nurse III	56,620.18	62,084.01			
1	1	0	Risk Manager	31,200.00	112,047.21			
8	11	4	_					
		2	VACANT FULL TIME					
10	12	7	TOTAL FULL TIME					
10	12	7	TOTAL DIVISION					

171

DIVISION OF ACCOUNTS

Lonya Moss-Walker, Commissioner

Mission Statement

To accurately record financial transactions and to provide centralized accounting services to the City Departments.

The Division of Accounts maintains the City's financial accounting records and facilitates the timely payment of the City's liabilities. Also, the Division serves as the collection point for all payroll data and monitors the processing of the City's payrolls and related reports. The Division records cash receipts, performs reviews of cash disbursements, processes encumbrances, and maintains the City's document storage.

PROGRAM NAME:ACCOUNTS PAYABLE

OBJECTIVES: To pay the City's vendors in a timely and accurate manner.

ACTIVITIES: To verify the accuracy of payment documentation received and to process

payments to the City's vendors.

PROGRAM NAME:GENERAL ACCOUNTING

OBJECTIVES: To maintain the City's records utilizing the Advantage financial system.

ACTIVITIES: To process the encumbrances of contracts and verify the pre-encumbrances

of legislation.

PROGRAM NAME:PAYROLL

OBJECTIVES: To provide accurate and timely payroll data and reports on a bi-weekly

basis.

ACTIVITIES: Collect and disburse data and reports.

PROGRAM NAME:RECORD MANAGEMENT

OBJECTIVES: To maintain the integrity of the Division's document files.

ACTIVITIES: To file and retrieve the various documents within the responsibility of the

Division.



DIVISION OF ACCOUNTS

		Historic Data						
	Output Metric	2020	2021	2022				
1	Accounts Payable checks processed	23,760	25,267	23,934				
2	Accounts Payable processing time for payments	10 days	7 days	5 to 7 days				
3	Central Payroll checks processed bi- weekly	1,000	500	247				
4	Central Payroll W2(s) processed yearly	20 boxes	17 boxes	17 boxes				
5	Central Payroll processing time for separation vouchers	16+ weeks	12-16 weeks	8-12 weeks				



DIVISION OF ACCOUNTS

Expenditures

		2020 Actual		2021 Actual		2022 Unaudited		2023 Budget
Salaries and Wages								
Full Time Permanent	\$	975,258	\$	974,562	\$	973,173	\$	1,239,385
Part-Time Permanent		30,530		31,490		29,510		42,512
Longevity		8,475		8,300		8,425		8,250
Vacation Conversion		_		14,417		_		_
Bonus Incentive		_		_		13,000		_
Overtime		_		_		537		_
	\$	1,014,263	\$	1,028,768	\$	1,024,645	\$	1,290,147
Benefits								
Hospitalization	\$	144,306	\$	131,036	\$	173,007	\$	220,125
Prescription		29,875		27,233		30,199		45,222
Dental		6,983		6,275		7,024		10,858
Vision Care		1,364		1,341		1,358		2,020
Public Employees Retire System		142,314		146,440		141,994		181,781
Fica-Medicare		14,170		14,397		14,266		18,698
Workers' Compensation		8,299		9,008		11,483		10,033
Life Insurance		707		677		710		1,108
	\$	348,017	\$	336,407	\$	380,042	\$	489,845
Other Training & Professional Dues								
Travel	\$	2,324	\$	_	\$	_	\$	3,000
Tuition & Registration Fees		1,175		112		_		2,000
Professional Dues & Subscript		1,252		1,348		1,275		2,250
	\$	4,751	\$	1,460	\$	1,275	\$	7,250
Contractual Services								
Professional Services	\$	_	\$	_	\$	392,000	\$	340,000
Insurance And Official Bonds		_		327		_		_
Other Contractual		550,013		722,118		390,660		468,000
	\$	550,013	\$	722,445	\$	782,660	\$	808,000
Materials & Supplies Office Supplies	\$		\$	1,756	\$	1,038	\$	1,500
	Ş	627	Ş		Ş		Ş	
Postage		637		725		777		1,000
Computer Software		170		76		2.502		500
Just In Time Office Supplies		1,810		2,438	_	2,582		1,500
Maintenance	\$	2,618	\$	4,995	\$	4,397	>	4,500
Maintenance Office Equipment	\$	_	\$	_	\$	_	\$	1,400
	\$	_	\$	_	\$	_	\$	1,400



DIVISION OF ACCOUNTS

Expenditures (Continued)

	 2020 Actual	 2021 Actual	 2022 Unaudited	 2023 Budget
Interdepart Service Charges				
Charges From Telephone Exch	\$ 2,547	\$ 3,962	\$ 4,371	\$ 5,142
Charges From Print & Repro	5,678	6,660	9,109	10,139
Charges From Central Storeroom	7,082	12,019	10,580	13,960
	\$ 15,307	\$ 22,642	\$ 24,060	\$ 29,241
	\$ 1,934,968	\$ 2,116,716	\$ 2,217,080	\$ 2,630,383
Revenues				
	 2020 Actual	 2021 Actual	 2022 Unaudited	 2023 Budget
Miscellaneous	\$ 8,299	\$ 53,609	\$ _	\$ _
	\$ 8,299	\$ 53,609	\$ _	\$ _



DIVISION OF ACCOUNTS

	No. of Employees			Salary S	chedule	
Budget 2022	December 2022	Budget 2023	Position	Minimum	Maximum	
			ADMINISTRATORS & OFFICIALS			
1	1	1	Commissioner of Accounts	40,314.82	155,504.25	
1	1	1	Deputy Commissioner of Accounts	31,200.00	104,079.81	
2	2	2	_			
			ADMINISTRATIVE SUPPORT			
1	1	1	Assistant Administrator	31,200.00	90,644.85	
2	0	0	Chief Clerk	31,200.00	58,873.98	
5	4	4	Principal Clerk	17.01	27.55	
1	0	0	Receptionist	15.61	16.82	
9	5	5	_			
			<u>PROFESSIONALS</u>			
1	1	1	Accountant IV	31,200.00	69,967.46	
2	2	2	Administrative Officer	31,200.00	63,579.75	
1	1	1	Central Payroll Supervisor	31,200.00	98,404.61	
1	1	1	Chief Systems Analyst	31,200.00	115,184.63	
2	1	1	Contract Compliance Officer	31,200.00	83,376.71	
1	0	0	Deputy Central Payroll Supervisor	31,200.00	74,294.98	
2	2	2	Personnel Administrator	31,200.00	91,088.49	
10	8	8	_			
		5	VACANT FULL TIME			
21	15	20	TOTAL FULL TIME			
			= 			
			<u>PART TIME</u>			
1	1	1	Auditor	31,200.00	69,316.65	
1	1	1	TOTAL PART TIME			
22	16	21	TOTAL DIVISION			



Dedrick C. Stephens, CFE, NCI, Commissioner

Mission Statement

We strive to provide value-added regulatory, financial and administrative shared services that enhance the quality of life in the City of Cleveland. For the benefit of our constituents, we will effectively regulate various professions and industries, efficiently bill for services and fairly collect revenues with the highest degree of integrity and ethics.

The Division of Assessments and Licenses supports the health and safety of our citizens and promotes fair business practices throughout the City of Cleveland. The Division administers and collects various excise and gross receipt taxes to fund City operations; regulate and enforce licensing and permitting laws to protect the public; and manages a city-wide billing and collection service in order to recoup monies expended on various services. Consumers and businesses are uniformly protected by national standards enforced by the Division's Bureau of Weights and Measures. The Division's assessment activities support special improvement districts and recoup funds expended on public improvements. The Division also manages a centralized shared service center that provides accounting, billing, accounts receivable management, and processing services for other City departments.

PROGRAM NAME: LICENSES AND PERMITS

OBJECTIVES:

Ensure that the statutes of the Codified Ordinances of the City are met for the issuance of licenses and permits that protect the public. Assist, educate, and protect the public through the implementation and enforcement of City laws mandating regulation and licensing of businesses, occupations and other specific activities.

ACTIVITIES:

Permitting - Process and issue over 140 different types of licenses and permits. Collect, deposit and accurately account for licenses, permits, invoices, registrations and fees. Provide information and service to business owners on licensure requirements to legally operate.

ACTIVITIES:

Provide value-added centralized shared services of accounting, receipting, processing and licensing services for various City divisions that reduce cost, strengthen internal controls and improve efficiencies.

ACTIVITIES:

Business Regulation - A team of special police officers enforce Divisional licensing requirements fairly and consistently in order to promote compliance with the laws and maintain confidence in the integrity of the City's business regulatory environment. Research and/or canvass City to ensure businesses are properly licensed and observe statutes stipulated in the Ordinance.

PROGRAM NAME: TAX ADMINISTRATION

OBJECTIVES:

Fully collect business tax revenues required to be paid by law and necessary to fund operations of the City, through the uniform and fair administration of admissions, parking, hotel and motor vehicle lessor tax laws in a manner that merits the highest degree of public confidence in our integrity, efficiency and fairness.



ACTIVITIES:

Interpret the laws and educate taxpayers of their obligations and rights. Respond to taxpayer questions. Investigate and audit to identify and resolve discrepancies and discourage tax evasion. Enforce the tax laws through criminal or civil prosecution for those that do not comply voluntarily.

PROGRAM NAME: ASSESSMENTS

OBJECTIVES:

Allocate cost connected to a public improvement to benefitting parties pursuant to State and local laws. Timely and accurately certify all assessments to the County. Prepare, support and administer special assessments, special improvement districts (SIDs) and special energy improvement projects.

ACTIVITIES:

Special Improvement Districts - Assist in the establishment of SIDs that contribute to economic development and quality of life activities throughout the City. Work cooperatively with community development corporation leaders to establish, renew, support and provide funding to SIDs. Neighborhoods with SIDs include Downtown, Gordon Square, Ohio City, Kamm's Corner and Superior Arts. Receipt, reconcile and account for funds of each SID. Prepare check requests of the special assessment revenues to provide funding for the SID. Prepare various reports of financial activities.

ACTIVITIES:

Special Energy Improvement Projects - Certify amounts in the schedule of special assessments of energy projects to the County annually. Receipt, reconcile and account for funds. Prepare documentation to send wires and checks to the trustee or lender that funded the energy efficiency improvement.

ACTIVITIES:

Allocate cost pursuant to State statutes, invoice and account for payments of various assessments - sidewalks, vaults, trees, etc. Other activities include appropriation of property, vacate streets and service of legal notices pursuant to applicable laws.

PROGRAM NAME: EMERGENCY MEDICAL SERVICES BILLING & REIMBURSEMENT

OBJECTIVES:

Efficiently and effectively bill and collect the cost of ambulance transportation services provided by Emergency Medical Service and Hopkins Fire and Rescue to achieve optimal cost recovery in accordance with Federal and State statutes. Provide superior customer service and maintaining best practices in our billing and collection processes.

ACTIVITIES:

Coding & Billing - Transformation of healthcare diagnosis, procedures and medical services into universal medical alphanumeric codes for the City's 911 emergency ambulance transportation service. Specific activities include patient demographic verification; insurance eligibility verification; medical necessity review and medical coding.

ACTIVITIES:

Reimbursement - Process and follow up on claims sent to health insurance companies and governmental payers for reimbursement of services rendered. Submit claims electronically; manage accounts receivable and collection of aging accounts. Other activities include navigating through various payer appeal processes and proper crediting of payments to financial records. Approximately 175,000 claims and invoices are processed annually.



ACTIVITIES:

Compliance - Develop, implement, and monitor a healthcare compliance program based on governmental regulatory guidelines - including internal compliance reviews, audits, risk assessments, and staff education and training. Ensure business processes and systems adhere to Federal and State statutes including the Health Insurance Portability and Accountability Act, False Claims Acts and others.

ACTIVITIES:

Prisoner Health Claims Management- Reduce and control the cost of prisoner healthcare by post-claim eligibility verification; claim management and pricing verification; as well as healthcare services vendor payment management.

PROGRAM NAME: CITY SERVICES BILLING & COLLECTIONS CENTER

OBJECTIVES:

Ensure the collection of revenues due the City for services provided to citizens and businesses by providing accurate and timely billing services for several City departments to achieve optimal cost recovery. Provide responsive and courteous service to end users of City services; and to foster seamless communication and interfaces between all constituent partnerships.

ACTIVITIES:

Billing - Manage the billing and collection programs for numerous city-wide services. Work cooperatively with servicing departments to invoice and collect revenues for the following: board-up, demolition, vacant property cleanup, commercial waste collections, weights and measures and criminal nuisance abatement.

ACTIVITIES:

Account Management - Specific activities performed by this centralized billing service include pre-bill verification; data entry of all billing source documents; generate and distribute invoices; manage accounts receivable, collection of delinquent accounts and annual certification to the County. Administer requests for property lien searches.

ACTIVITIES:

Administer the residential waste collection exemptions program. Review and approve financial transactions.

PROGRAM NAME: BUREAU OF WEIGHTS AND MEASURES

OBJECTIVES:

Assure the accuracy of all commercial weighing and measuring devices through the uniform enforcement of local, State and national weights and measures laws. The Bureau protects consumers and businesses from unfair and deceptive trade practices to assure equity in the marketplace.

ACTIVITIES:

Inspect and seal all commercial weighing and measuring devices. These devices include scales, UPC scanners, timing devices, taximeters, gasoline pumps, etc. Investigate consumer complaints concerning the accuracy of weighing and measuring devices. Check the net content of pre-packaged goods such as meats, produce and other commodities. Issue violations, condemn equipment, and ensure that all violations are resolved.

PROGRAM NAME: FISCAL AND ADMINISTRATION

OBJECTIVES:

To provide division-wide administration through efficient, accurate, and timely processing of internal data items and requests; to effectively provide information and processing services to the citizens and several departments of the City; and to accurately account for all monies and receipts processed by the Division.



ACTIVITIES:

Plan, organize, budget and allocate resources to efficiently provide administrative support for Divisional activities. Manage payment plans, cash application and provide project management support for divisional initiatives. Execute, plan, monitor and control the performance of programs and budgets. Accurate and timely reporting of financial and performance results.

ACTIVITIES:

Plan, design, install, modify, test and support three (3) management information systems and a module of an enterprise resource planning platform to meet various business requirements.

	Outunt Matria	Historic Data						
	Output Metric	2020	2021	2022				
1	Revenue from divisional activities to support municipal and community operations	\$30.6 million	\$44.3 million	\$54.8 million				
2	Entertainment Venues applications issued	18	176	43				
3	Total number of Weights & Measures inspections conducted	7,068	6,411	7,041				

^{*} Note: 2022 figures for Metric 1 excludes residential waste fees that are managed in partnership with the Division of Water, EMS revenues, and Admissions revenues from sports relates playoffs, championships, etc. in order to normalize revenue figures.



Expenditures

		2020 Actual		2021 Actual		2022 Unaudited		2023 Budget
Salaries and Wages			-				-	
Full Time Permanent	\$	2,226,721	\$	2,179,611	\$	2,024,459	\$	2,533,570
Longevity		8,050		7,550		8,500		8,450
Wage Settlements		5,760		_		_		_
Vacation Conversion		_		4,633		_		_
Separation Payments		12,090		9,084		23,573		13,500
Bonus Incentive		_		_		16,000		_
Overtime		29,797		81,749		134,388		90,000
Benefits	\$	2,282,418	\$	2,282,627	\$	2,206,920	\$	2,645,520
Hospitalization	\$	506,427	\$	453,831	\$	473,583	\$	573,141
Prescription	•	100,494	·	91,487	•	91,855	·	115,080
Dental		25,141		22,058		19,167		27,802
Vision Care		3,608		3,430		2,874		4,344
Public Employees Retire System		323,693		322,065		306,746		357,070
Fica-Medicare		31,664		31,765		30,616		36,865
Workers' Compensation		17,928		20,046		25,198		21,390
Life Insurance		1,923		1,798		1,691		2,563
Unemployment Compensation		6,133		_		8,479		_
. ,	\$	1,017,010	\$	946,481	\$	960,209	\$	1,138,255
Other Training & Professional Dues								
Travel	\$	406	\$	1,790	\$	2,102	\$	5,800
Tuition & Registration Fees		2,470		2,631		340		6,000
Training		_		_		_		5,450
Professional Dues & Subscript		3,025		5,550		1,850		3,500
	\$	5,901	\$	9,971	\$	4,292	\$	20,750
Utilities Flootricity Other	ė		ċ	5,400	Ś	4,200	\$	0.000
Electricity - Other	\$ \$		<u>-</u>					9,000
Contractual Services	\$	_	\$	5,400	\$	4,200	\$	9,000
Professional Services	\$	671,952	\$	193,294	\$	500,762	\$	403,868
Court Reporter		_		57		_		2,000
Mileage (Private Auto)		_		_		9		500
Expense Account Reimbursement		55		_		24		250
Advertising And Public Notice		63,204		19,603		9,216		51,200
Insurance And Official Bonds		_		250		_		250
Property Rental		_		251,433		172,137		172,137
Other Contractual		_		_		4,940		_
Credit Card Processing Fees		66,384		156,477		243,364		190,000
	\$	801,595	\$	621,115	\$	930,452	\$	820,205

Expenditures (Continued)

		2020 Actual		2021 Actual		2022 Unaudited		2023 Budget
Materials & Supplies					-			
Postage	\$	386	\$	1,844	\$	1,210	\$	600
Computer Supplies		2,350		1,395		_		2,295
Computer Hardware		3,358		_		_		750
Computer Software		3,300		_		_		3,000
Small Equipment		14,468		3,574		1,197		6,875
Other Supplies		250		646		2,258		2,800
Safety Equipment		5,989		5,989		7,257		6,539
Just In Time Office Supplies		12,261		4,315		6,068		11,000
	\$	42,361	\$	17,762	\$	17,989	\$	33,859
Maintenance								
Maintenance Contracts	\$	_	\$	_	\$	_	\$	2,000
Computer Software Maintenance		_		_		301,500		447,018
	\$	_	\$	_	\$	301,500	\$	449,018
Interdepart Service Charges								
Charges From Telephone Exch	\$	40,242	\$	51,882	\$	6,888	\$	8,103
Charges From Print & Repro		56,409		53,838		67,279		75,169
Charges From Central Storeroom		65,768		38,638		43,162		56,950
Charges From M.V.M.		22,711		26,652		33,186		30,935
	\$	185,130	\$	171,010	\$	150,515	\$	171,157
	\$	4,334,416	\$	4,054,366	\$	4,576,076	\$	5,287,764
Revenues								
		2020 Actual		2021 Actual		2022 Unaudited		2023 Budget
Charges For Services	\$	31,348	\$	134,237	\$	109,810	\$	160,000
Fines, Forfeitures & Settlements	Į.	J 1,J 1 0	Ţ	137,237	Ļ	475	ب	100,000
Licenses & Permits		214 720		267.060				272.000
		214,728		267,068		266,794		273,000
Miscellaneous		(82,361)		139,872		31,439		22,500
Other Tax		17,938,692	_	28,725,928	_	40,035,760	-	40,691,000
	\$	18,102,407	\$	29,267,105	\$	40,444,278	\$	41,146,500



No. of Employees					
Budget 2022	December 2022	Budget 2023	Position	Minimum	Maximum
			ADMINISTRATORS & OFFICIALS		
1	1	1	Assistant Commissioner of Assessments and Licenses	31,200.00	99,604.81
1	1	1	Commissioner of Assessments and Licenses	40,314.82	143,541.17
2	2	2	-		
			ADMINISTRATIVE SUPPORT		
1	0	0	Account Clerk II	15.00	20.51
1	1	1	Billing Clerk	15.61	18.90
3	2	2	Chief Clerk	31,200.00	58,873.98
2	2	2	Senior Cashier	15.00	28.54
7	5	5	_		
			<u>PROFESSIONALS</u>		
2	1	1	Administrative Manager	31,200.00	154,629.45
1	1	1	Adminstrative Officer	31,200.00	63,579.75
2	2	2	Auditor II	31,200.00	72,515.88
2	1	1	Assessments Analyst	31,200.00	60,399.62
7	3	3	Assistant Administrator	31,200.00	90,644.85
1	0	0	Assistant Director of Law I	31,200.00	126,573.85
1	1	1	Business Process Analyst	55,000.00	115,220.16
1	1	1	Chief Auditor	31,200.00	99,604.81
1	1	1	Customer Support Center Manager	65,000.00	112,640.51
2	1	1	Medical Billing Reimbursement Specialist	33.29	33.96
8	4	4	Medical Coder & Billing Analyst	18.73	24.37
2	1	1	Miscellaneous Investigator	19.93	23.46
1	1	1	Personnel Analyst I	31,200.00	52,182.05
1	1	1	Principal Cashier	17.01	27.55
2	1	1	Project Coordinator	31,200.00	99,702.63
2	0	0	Revenue Analyst	31,200.00	64,480.00
1	1	1	Senior Clerk	15.61	19.25
37	21	21	_		



No. of Employees				Salary Schedule			
Budget 2022	December 2022	Budget 2023	Position	Minimum	Maximum		
			<u>TECHNICIANS</u>				
4	4	4	Inspector of Weights & Measures	15.61	21.43		
1	0	0	Supervisor of Weights & Measures	31,200.00	70,264.38		
5	4	4	_				
		16	VACANT FULL TIME				
51	32	48	TOTAL FULL TIME				
			=				
51	32	48	TOTAL DIVISION				



James Hartley, Treasurer

Mission Statement

To collect, protect and invest public monies in a professional manner that is consistent with the guidelines established by the Codified Ordinances of the City of Cleveland.

The City Treasurer is the custodian of all public money of the City. Treasury is the central office through which all banking, treasury management and related auxiliary services are provided to City departments and divisions. Treasury receives and disburses all public money of the City on warrants issued by the Commissioner of Accounts in accordance with the City Charter and Codified Ordinances. Funds are held in approved depositories protected by pledge collateral or invested in accordance with the City's Cash Management and Investment Policy. Treasury is the paymaster for all City employees and as such coordinates the distribution of payroll checks and manages employee direct deposit.

PROGRAM NAME: CASH COLLECTION AND DEPOSITORY SERVICES

OBJECTIVES: To safeguard the City's cash resources from the time of collection to deposit.

ACTIVITIES: Receive and prepare funds for deposit; open and monitor bank accounts;

provide City departments and divisions with access to banking and other

depository services.

PROGRAM NAME: CASH MANAGEMENT

OBJECTIVES: To provide cash management services consistent with approved policies/

procedures and prudent business practices.

ACTIVITIES: Determine cash requirements and maintain appropriate cash flow; process

wire and ACH transfers; administer citywide petty cash and requests for

special change funds.

PROGRAM NAME: DISBURSEMENTS

OBJECTIVES: To maintain secure control over disbursement functions and provide for the

prompt distribution of warrants to pavees.

ACTIVITIES: Print and distribute warrants for vendor payments, employee

reimbursements and CCA refunds.

PROGRAM NAME: INVESTMENTS

OBJECTIVES: To maximize investment returns and maintain a portfolio that provides

safety of principal and sufficient liquidity to meet the operating needs of the

City.

ACTIVITIES: Initiate and record investment transactions; analyze investment activities;

and prepare/maintain the investment portfolio, records and reports.

PROGRAM NAME: PAYROLL SERVICES

To safeguard employee payroll and direct deposit information and provide for secure and efficient distribution of employee payroll checks and **OBJECTIVES:**

vouchers.

Setup and maintain direct deposit of employee payroll; sort and distribute **ACTIVITIES:**

payroll checks, stubs and express vouchers; manage the reissue of lost

checks and direct deposit rejects; and coordinate the distribution of approved

payroll inserts.

	Outunt Matria	Historic Data						
	Output Metric	2020	2021	2022				
1	Interest earnings	\$1,709,440	\$284,769	\$8,389,870				
2	Number of checks processed/printed	30,272	31,633	32,352+				
3	Number of bank accounts managed	89	86	86				



Expenditures

Experiancis		2020 Actual		2021 Actual		2022 Unaudited		2023 Budget
Salaries and Wages								
Full Time Permanent	\$	471,210	\$	480,718	\$	416,916	\$	502,038
Part-Time Permanent		_		_		12,469		29,390
Longevity		3,600		3,600		3,725		2,900
Vacation Conversion		_		9,405		_		_
Separation Payments		_		_		13,316		_
Bonus Incentive		_		_		5,000		_
	\$	474,810	\$	493,723	\$	451,426	\$	534,328
Benefits								
Hospitalization	\$	72,338	\$	72,338	\$	68,308	\$	75,551
Prescription		14,928		14,928		13,150		15,852
Dental		3,899		3,802		2,936		3,972
Vision Care		553		578		454		640
Public Employees Retire System		66,225		70,301		60,881		75,044
Fica-Medicare		6,679		6,952		6,342		7,734
Workers' Compensation		4,113		4,320		5,117		4,438
Life Insurance		265		266		226		340
	\$	169,001	\$	173,485	\$	157,413	\$	183,571
Other Training & Professional Dues								
Travel	\$	150	\$	_	\$	_	\$	_
Tuition & Registration Fees		250		235		100		1,500
Mileage (Priv Auto) Trng Prps		63		62		_		500
Professional Dues & Subscript		510		411		572		1,000
	\$	973	\$	708	\$	672	\$	3,000
Contractual Services								
Parking In City Facilities	\$	_	\$	_	\$	_	\$	350
Insurance And Official Bonds		_		_		11,060		_
Other Contractual		40,491		45,891		47,460		58,800
	\$	40,491	\$	45,891	\$	58,520	\$	59,150
Materials & Supplies				716		250		1 000
Office Supplies	\$	_	\$	716	\$	358	\$	1,000
Postage		_		_				200
Office Furniture & Equipment		216		393		733		7,000
Other Supplies		3,060		3,602		4,260		5,000
Just In Time Office Supplies		113		681		760		1,000
Maintenance	\$	3,389	\$	5,392	\$	6,111	\$	14,200
Maintenance Maintenance Office Equipment	\$	1,495	\$	1,495	\$	1,495	\$	5,000
Maintenance Contracts	*	1,355	•	1,383	~	1,542	Ŧ	1,800
ateriance contracts		2,850		1,505		1,572		1,000



Expenditures (Continued)

	 2020 Actual	 2021 Actual	U	2022 Inaudited	 2023 Budget
Interdepart Service Charges					
Charges From Telephone Exch	\$ 35,891	\$ 49,002	\$	1,740	\$ 2,046
Charges From Print & Repro	2,589	4,194		4,606	5,146
Charges From Central Storeroom	23,336	23,098		24,492	32,316
	\$ 61,815	\$ 76,294	\$	30,838	\$ 39,508
	\$ 753,330	\$ 798,371	\$	708,016	\$ 840,557
Revenues					
	 2020 Actual	 2021 Actual		2022 Inaudited	 2023 Budget
Miscellaneous	\$ 4,113	\$ 33,780	\$	_	\$ _
Interest Earnings/Investment Income	1,709,440	284,351		8,372,396	8,000,000
	\$ 1,713,553	\$ 318,130	\$	8,372,396	\$ 8,000,000



D d 4	No. of Employees	Doodoost		Salary S	Schedule	
Budget 2022	December 2022	Budget 2023	Position	Minimum	Maximum	
			ADMINISTRATORS & OFFICIALS			
1	1	1	City Treasurer	42,758.15	149,845.53	
1	1	1	Deputy City Treasurer	31,200.00	101,048.35	
2	2	2				
			ADMINISTRATIVE SUPPORT			
0	1	1	Administrative Manager	31,200.00	154,629.45	
1	1	1	Principal Cashier	17.01	27.55	
1	1	1	_			
			<u>PROFESSIONALS</u>			
1	1	1	Fiscal Manager	31,200.00	104,654.90	
1	1	1	Investment Manager	31,200.00	99,604.81	
1	0	0	Sr Personnel Assistant	31,200.00	69,316.65	
3	2	2				
		1	VACANT FULL TIME			
6	5	6	TOTAL FULL TIME			
			=			
			PART TIME			
0	1	1	Sr Personnel Assistant	31,200.00	69,316.65	
0	1	1	TOTAL PART TIME			
			=			
6	6	7	TOTAL DIVISION			

DIVISION OF PURCHASES AND SUPPLIES

Tiffany Johnson, CPPB, Commissioner

Mission Statement

To purchase in a timely manner all goods and services for the City, of the correct quality and at the lowest possible cost, in support of the mission of the City of Cleveland and in compliance with all Codified Ordinances.

The Division of Purchases and Supplies is the central office through which all competitively bid purchases for the City are processed, under such regulations as are provided by ordinance and by the direction of the Board of Control. The Division also disposes of all property, real and personal, that has been deemed unsuitable for use, not needed by the City, or may have been condemned as useless. The procurement of goods and services and disposals are processed through the submission of requisitions and/or competitive bidding as required by ordinance authorization.

PROGRAM NAME:PURCHASES AND SUPPLIES

OBJECTIVES:

To procure quality commodities and services at the lowest possible cost and in a timely manner through effective and efficient competitive bidding. To meet or exceed CSB/RSB/MBE/FBE goals. To provide a level playing field where all vendors can compete fairly for city business. To maximize return on the disposal of assets.

ACTIVITIES:

Administers competitive bidding processes for both formal and non-formal bids, develops, implements, and maintains citywide requirements contracts; performs out-reach to the local vendor community; evaluates and reviews recommendations for contract award; prepares and processes contract recommendations for Board of Control approval; executes competitively bid contracts, processes petty cash vouchers; and disposes of surplus property, real and personal.

	Outrout Martin	Historic Data						
	Output Metric	2020	2021	2022				
1	# Competitive Bids processed over \$50k	-	122	175				
2	# Competitive Bids processed under \$50k	-	1,599	2,106				
3	# Competitive Requirements Contracts processed	-	117	57				
4	# Competitive Public Improvement Contracts processed	-	37	53				
5	# Competitive Standard Contracts processed	-	2	2				

^{*} Note: Data unavailable for 2020.



DIVISION OF PURCHASES AND SUPPLIES

Expenditures

		2020 Actual		2021 Actual		2022 Unaudited		2023 Budget
Salaries and Wages								
Full Time Permanent	\$	403,192	\$	333,593	\$	466,004	\$	693,841
Longevity		2,800		3,225		1,775		2,250
Vacation Conversion		_		6,156		_		_
Separation Payments		_		16,447		2,845		_
Bonus Incentive		_		_		6,000		_
	\$	405,992	\$	359,421	\$	476,624	\$	696,091
Benefits								
Hospitalization	\$	74,829	\$	69,783	\$	114,899	\$	141,051
Prescription		16,419		15,225		19,328		30,314
Dental		4,229		3,856		4,619		7,644
Vision Care		555		452		620		1,072
Public Employees Retire System		57,320		49,405		65,107		97,769
Fica-Medicare		5,038		4,768		6,509		10,096
Workers' Compensation		3,898		3,273		5,236		4,686
Life Insurance		313		248		344		620
Unemployment Compensation		_		173		_		_
	\$	162,601	\$	147,183	\$	216,663	\$	293,252
Other Training & Professional Dues								
Travel	\$	_	\$	_	\$	3,021	\$	_
Tuition & Registration Fees		_		1,162		1,232		8,000
Professional Dues & Subscript		1,800		2,419		1,500		4,185
	\$	1,800	\$	3,581	\$	5,753	\$	12,185
Contractual Services								
Mileage (Private Auto)	\$		\$		\$		\$	350
	\$	_	\$	_	\$	_	\$	350
Materials & Supplies	*	110	¢	204	÷	1.640	¢	2.000
Office Supplies	\$	119	\$	204	\$	1,649	\$	3,000
Postage		191		222		54		200
Just In Time Office Supplies	_	2,724	_	4,104	_	3,636	_	5,000
Maintenance	\$	3,034	\$	4,530	\$	5,340	\$	8,200
Maintenance Office Equipment	\$	_	\$	_	\$	_	\$	400
mannenance emec zquipment	\$		\$		\$		\$	400
Interdepart Service Charges	•		•		7		*	400
Charges From Telephone Exch	\$	3,687	\$	3,761	\$	3,535	\$	4,159
Charges From Print & Repro		5,623		6,298		6,597		7,371
Charges From Central Storeroom		666		1,110		541		714
	\$	9,977	\$	11,170	\$	10,673	\$	12,244
	\$	583,404	\$	525,885	\$	715,054	\$	1,022,722
	<u> </u>	,	<u> </u>	,	_	,	_	. , –

191

DIVISION OF PURCHASES AND SUPPLIES

Revenues

	 2020 Actual	 2021 Actual	 2022 Jnaudited	 2023 Budget
Miscellaneous	\$ 7,278	\$ 26,273	\$ 1,500	\$ _
	\$ 7,278	\$ 26,273	\$ 1,500	\$ _

	No. of Employees			Salary S	chedule
Budget 2022	December 2022	Budget 2023	Position	Minimum	Maximum
			ADMINISTRATORS & OFFICIALS		
1	1	1	Commissioner of Purchases & Supplies	42,758.15	149,845.53
1	1	1	_		
			ADMINISTRATIVE SUPPORT		
1	1	1	Assistant Administrator	31,200.00	90,644.85
1	1	1	Principal Clerk	17.01	27.55
2	2	2	_		
			<u>PROFESSIONALS</u>		
3	1	1	Buyer	31,200.00	59,831.92
1	1	1	Deputy Comm Of Purch & Supplies	31,200.00	88,520.98
1	0	0	Financial Systems Coordinator	31,200.00	78,914.84
2	2	2	Project Director	31,200.00	88,646.98
7	4	4	_		
		4	VACANT FULL TIME		
10	7	11	TOTAL FULL TIME		
			- -		
10		11	TOTAL DIVISION		



BUREAU OF INTERNAL AUDIT

Natasha Brandt, CPA, JD, CGMA, Manager Of Internal Audit

Mission Statement

To assist departments and divisions in the achievement of financial and operational goals by planning and conducting financial and administrative audits.

The Bureau of Internal Audit acts as an independent division within the Department of Finance to provide objective assurance and consulting activity designed to add value and improve the City's operations. The Division assists City divisions in the achievement of financial and operational goals by planning and conducting financial and administrative audits and providing continuous monitoring reviews on selected City programs.

PROGRAM NAME:FINANCIAL & OPERATIONAL AUDITING

OBJECTIVES: To improve management's internal, financial, and administrative controls.

ACTIVITIES: Investigate actual and potential lapses of control and incidents of risk and

assist State-required external auditor during the annual citywide audit.

		Historic Data						
	Output Metric	2020	2021	2022				
1	Petty cash audits	75	73	70				
2	Physical inventory audits	N/A	28	19				
3	Review of bi-weekly payroll	26	26	26				



BUREAU OF INTERNAL AUDIT

Expenditures

	 2020 Actual		2021 Actual		2022 Unaudited		2023 Budget
Salaries and Wages							
Full Time Permanent	\$ 394,240	\$	331,920	\$	248,120	\$	379,047
Part-Time Permanent	452		3,555		11,434		_
Longevity	600		775		775		950
Separation Payments	8,434		_		15,970		_
Bonus Incentive	_		_		3,000		_
Overtime	_		_		1		_
	\$ 403,726	\$	336,251	\$	279,299	\$	379,997
Benefits							
Hospitalization	\$ 72,064	\$	49,500	\$	51,803	\$	62,532
Prescription	14,452		11,299		7,888		13,400
Dental	3,592		2,370		1,758		3,450
Vision Care	471		356		229		444
Public Employees Retire System	56,863		48,233		37,099		53,200
Fica-Medicare	5,598		4,689		3,896		5,504
Workers' Compensation	3,683		3,095		3,203		2,746
Life Insurance	270		192		126		218
	\$ 156,992	\$	119,734	\$	106,002	\$	141,494
Other Training & Professional Dues							
Travel	\$ 483	\$	_	\$	_	\$	3,000
Tuition & Registration Fees	4,337		1,956		420		6,000
Mileage (Priv Auto) Trng Prps	167		_		_		900
Professional Dues & Subscript	 1,971		4,916		2,815		5,200
	\$ 6,959	\$	6,872	\$	3,235	\$	15,100
Contractual Services							
Professional Services	\$ _	\$	150,000	\$	_	\$	175,000
Mileage (Private Auto)	_		277		409		_
Parking In City Facilities	_		97		75		1,500
State Auditor Examination	 231,767		363,134		206,969		488,000
	\$ 231,767	\$	513,508	\$	207,453	\$	664,500
Materials & Supplies		٠		٠		÷	000
Office Supplies	\$ -	\$	-	\$	-	\$	800
Computer Software	21,170		23,133		24,000		26,000
Just In Time Office Supplies	 181		1,980		494	_	2,000
	\$ 21,351	\$	25,113	\$	24,494	Ş	28,800



BUREAU OF INTERNAL AUDIT

Expenditures (Continued)

	 2020 Actual	 2021 Actual	u	2022 Inaudited	 2023 Budget
Interdepart Service Charges					
Charges From Telephone Exch	\$ 1,607	\$ 1,701	\$	1,627	\$ 1,914
Charges From Print & Repro	1,149	1,734		2,343	2,617
Charges From Central Storeroom	24	9		2	3
	\$ 2,780	\$ 3,444	\$	3,972	\$ 4,534
	\$ 823,574	\$ 1,004,921	\$	624,455	\$ 1,234,425
Revenues					
	 2020 Actual	 2021 Actual	U	2022 Inaudited	2023 Budget
Miscellaneous	\$ 6,627	\$ 26,595	\$	_	\$ _
	\$ 6,627	\$ 26,595	\$	_	\$ _

	No. of Employees			Salary S	chedule
Budget 2022	December 2022	Budget 2023	Position	Minimum	Maximum
			ADMINISTRATORS & OFFICIALS		
1	1	1	Manager of Internal Audit	40,314.82	143,541.17
1	1	1	_		
			<u>PROFESSIONALS</u>		
1	0	0	Accountant II	17.27	25.73
2	1	1	Auditor	31,200.00	69,316.65
1	1	1	Deputy Auditor	49,500.00	99,347.61
1	0	0	Senior Internal Auditor	31,200.00	78,914.84
5	2	2	_		
		3	VACANT FULL TIME		
6	3	6	TOTAL FULL TIME		
6	3	6	TOTAL DIVISION		

James E. Gentile, CPA, City Controller

Mission Statement

To maintain controls over the City's accounting system and the integrity of the information submitted to that system as well as to prepare and issue financial statements for the City on an annual basis.

The Division of Financial Reporting and Control is the centralized accounting function for the City of Cleveland. The Division's primary responsibilities are:

- Performing reconciliation of cash and investments.
- Maintaining control over the City's accounting system and the integrity of the information submitted to it.
- Preparing and issuing numerous required financial reports including the Comprehensive Annual Financial Report.
- Performing certain accounting tasks that are not applicable to any outside division or department.
- Issuing best practice accounting policies and procedures throughout the City.

PROGRAM NAME:CASH RECONCILIATION

OBJECTIVES: To reconcile cash and investments on a monthly basis to the General Ledger.

ACTIVITIES:

Develop procedures for reconciling and making corrections to general ledger cash and investments for all funds on a monthly basis. Account for the daily reimbursement of commingled cash from segregated funds. Reconcile the balances recorded in the general ledger to the portfolio prepared by the Treasurer. Perform reconciliation's on Municipal Court bank account activity. Assist in implementation of City's cash and investment policy. Monitor the timeliness of draw down activity. Prepare and review the yearend work papers needed for financial reporting purposes. Compile and ensure accuracy of all outstanding warrants. Calculate and distribute commingled interest.

PROGRAM NAME:GENERAL ACCOUNTING

OBJECTIVES: To monitor and control all accounting activity as they relate to the City's general fund, debt service funds, and trust and agency funds.

ACTIVITIES:

Review financial data for the general fund. Periodically review system generated reports to help ensure data accuracy. Train user department's personnel on accounting issues as needed. Prepare and review the year-end work papers needed for financial reporting purposes. Assist in the closing activities and the preparation of the annual financial report. Monitor and ensure proper recording of City debt activity. Prepare certain journal entries that are not directly attributable to a specific department or division. Monitor and reconcile agency fund activity including allocating expenditures to the appropriate funds. Assist in the development of financial reports needed by user departments.



PROGRAM NAME:PROPRIETARY/CAPITAL FUND ACCOUNTING

OBJECTIVES:

To monitor and control all accounting activity as they relate to the City's capital project activity for all fund types, fixed assets, internal service funds, and enterprise funds.

ACTIVITIES:

Train user department's financial personnel on accounting issues as needed. Coordinate and reconcile inter-fund receivable/payable accounts. Prepare and review the year-end work-papers needed for financial reporting purposes. Reconcile the minor enterprise and internal service funds' fixed assets. Maintain status of capital projects activity for all City departments and divisions. Track and assess the adequacy of internal service billings and rates. Initiate drawdowns of capital funds. Periodically review system generated reports to help ensure data accuracy.

PROGRAM NAME: SPECIAL REVENUE ACCOUNTING

OBJECTIVES: To monitor and control all accounting activity as they relate to the City's

grant and miscellaneous non-grant special review funds.

ACTIVITIES:

Periodically review system generated reports to help ensure data accuracy. Train user department's financial personnel on accounting issues as needed. Prepare and review the year-end work papers needed for financial reporting purposes. Establish procedures for closing out inactive grants in the accounting system. Assist grantees in preparing year-end audit schedules and analyses. Monitor cash drawn for all grants operating on a cash reimbursement basis. Reduce the time required to prepare and file cost reimbursement reports for grants. Monitor City grant personnel's compliance with grant agreements. Monitor the City utilization of grant fund to maximize usage. Establish and update citywide grant policies and procedures.

	Outrook Matria	Historic Data						
	Output Metric	2020	2021	2022				
1	City-wide financial reports completed by June 30th	7	7	7				
2	Monthly financial reports distributed after close of month (yearly basis)	84	84	84				
3	Monthly bank reconciliations performed after close of month	257	255	260				



Expenditures

	 2020 Actual	 2021 Actual		2022 Unaudited		2023 Budget
Salaries and Wages						
Full Time Permanent	\$ 919,816	\$ 968,174	\$	951,405	\$	1,102,061
Seasonal	3,866	5,841		6,338		_
Part-Time Permanent	47,639	49,949		69,775		181,872
Longevity	4,300	3,925		3,050		3,225
Vacation Conversion	_	32,627		_		_
Separation Payments	754	5,770		91,068		_
Bonus Incentive	_	_		15,000		_
Overtime	6,627	9,970		13,556		32,198
	\$ 983,001	\$ 1,076,256	\$	1,150,192	\$	1,319,356
Benefits	425.240	100 110		462.762		474 744
Hospitalization	\$ 135,210	\$ 122,442	\$	163,762	\$	171,744
Prescription	27,006	25,604		24,888		34,496
Dental	6,727	6,243		6,340		9,093
Vision Care	1,203	1,201		1,047		1,512
Public Employees Retire System	135,050	150,945		145,818		185,164
Fica-Medicare	13,773	15,119		16,146		19,131
Workers' Compensation	7,471	9,137		12,838		11,308
Life Insurance	 549	 607	_	570		840
Other Training & Professional Dues	\$ 326,990	\$ 331,299	\$	371,407	Ş	433,288
Other Training & Professional Dues Travel	\$ _	\$ 2,199	\$	3,629	\$	15,000
Tuition & Registration Fees	_	880		2,166		3,000
Professional Dues & Subscript	2,410	2,974		1,882		3,400
·	\$ 2,410	\$ 	\$	7,677	\$	21,400
Contractual Services						
Professional Services	\$ _	\$ _	\$	_	\$	100,000
Advertising And Public Notice	58	58		58		100
Parking In City Facilities	132	45		94		200
Other Contractual	 _	 6,155		_		_
	\$ 191	\$ 6,258	\$	152	\$	100,300
Materials & Supplies						
Postage	\$ 18	\$ 8	\$	222	\$	40
Computer Software	_	_		_		2,000
Just In Time Office Supplies	 1,182	 2,519	_	1,440		2,600
Maintenance	\$ 1,200	\$ 2,527	\$	1,661	\$	4,640
Maintenance Office Equipment	\$ _	\$ _	\$	_	\$	120
	\$ _	\$ _	\$	_	\$	120

Expenditures (Continued)

	 2020 Actual	 2021 Actual	 2022 Unaudited	 2023 Budget
Interdepart Service Charges				
Charges From Telephone Exch	\$ 7,293	\$ 9,158	\$ 9,053	\$ 10,650
Charges From Print & Repro	5,403	11,228	12,189	13,618
Charges From Central Storeroom	35	57	28	37
	\$ 12,730	\$ 20,443	\$ 21,270	\$ 24,305
	\$ 1,326,522	\$ 1,442,836	\$ 1,552,358	\$ 1,903,409
Revenues				
	 2020 Actual	 2021 Actual	 2022 Unaudited	 2023 Budget
Miscellaneous	\$ 8,096	\$ 48,836	\$ _	\$ _
	\$ 8,096	\$ 48,836	\$ _	\$ _



	No. of Employees			Salary S	chedule
Budget 2022	December 2022	Budget 2023	Position	Minimum	Maximum
			ADMINISTRATORS & OFFICIALS		
1	1	1	Assistant City Comptroller	41,312.22	133,816.91
1	1	1	City Controller	42,758.15	162,333.54
2	2	2	_		
			PROFESSIONALS		
2	2	2	Accountant Supervisor	31,200.00	85,416.05
1	1	1	Assistant Administrator	31,200.00	90,644.85
1	0	0	FMIS Functional Manager	31,200.00	106,323.88
1	1	1	Fiscal Manager	31,200.00	104,654.90
1	1	1	Grant Administrator	31,200.00	88,520.98
1	0	0	Project Coordinator	31,200.00	99,702.63
7	7	7	Staff Accountant	38,500.00	78,114.53
14	12	12	_		
		1	VACANT FULL TIME		
16	14	15	TOTAL FULL TIME		
			PART TIME		
1	1	1	Accountant IV	31,200.00	69,967.46
6	2	2	Student Aide	11.60	13.00
		4	VACANT PART TIME		
7	3	7	TOTAL PART TIME		
23	17	22	TOTAL DIVISION		



Frolian Roy Fernando, Chief Technology Officer

The Division of Information Technology & Services' mission is to provide information that is stored, transmitted, and/or processed by technology to all areas of the executive branch of City Government. The services include information technical planning, application development and deployment, training, hardware and software acquisition, management of Telecommunications and technical support. The Division also manages the City's servers, operates the data/voice communications network, provides a Customer Support Center and retains responsibility for general office automation.

PROGRAM NAME: APPLICATION & COMPUTER NETWORK APPLICATIONS

OBJECTIVES: To develop, install and maintain the application and network infrastructure

for the citywide enterprise. Ensure the enterprise networks, servers, databases, applications and telecommunication switches are configured and maintained to obtain maximum performance, minimal downtime and are

secured.

ACTIVITIES: Provide development, implementation, maintenance and support for

citywide applications and network infrastructure. Coordinate and support the implementation of new technologies and new systems to maximize the

benefit and reliability to city services and departments.

PROGRAM NAME: TECHNICAL SUPPORT SERVICES

OBJECTIVES: To provide overall technical support for the planning, development,

evaluation, installation and maintenance and inventory of the IT hardware

software environments for the City of Cleveland.

ACTIVITIES: Provide daily monitoring and tuning of the system hardware/software

environments including the maintenance and installation of hardware/ software products, operating support for the recovery from the solution to major system problems and the management and control of technical

resources for the City of Cleveland.

PROGRAM NAME: TELECOMMUNICATIONS DELIVERY SERVICES

OBJECTIVES: To provide effective and cost-efficient telecommunications services to the

City of Cleveland. To provide installation, repair and maintenance services to telecommunications systems and equipment, infrastructure cabling, data

networks and related equipment.

ACTIVITIES: Operate citywide desktop telephones, pagers, cell phones, voicemail

messaging and faxing and implement equipment purchases. Ensure the City's network infrastructure is current and meets the changing technology

needs of the City's Departments and Divisions.



Information Technology & Services

	Outrook Matria	Historic Data						
	Output Metric	2020	2021	2022				
1	Active Network Accounts (User IDs) Supported	-	-	7,370				
2	Core Business Apps, Technology Solutions	-	-	55				
3	Help Desk Tickets, Service Requests Supported	5,810	6,299	8,101				
4	Active Projects and Business Initiatives	-	-	15				

^{*} Note: Figure for Metric 3 in 2022 through 10/2022. Blanks indicate unavailable or incomplete data for respective years and metrics.

Telecommunications

	0.1.101.11	Historic Data						
	Output Metric	2020	2021	2022				
1	Citywide Calls Handled during Business Hours and After Hours	-	-	173,000				
2	Active Projects and Business Initiatives	-	-	31				
3	Help Desk Tickets Supported- Telecommunications/Cellular	-	-	3,901				

^{*}Notes: Blanks indicate unavailable or incomplete data for respective years and metrics.



Expenditures

		2020 Actual	2021 Actual		2022 Unaudited		2023 Budget	
Salaries and Wages								
Full Time Permanent	\$	2,033,945	\$	1,966,682	\$	1,831,916	\$	2,655,587
Seasonal		5,371		_		_		_
Part-Time Permanent		35,509		33,589		33,055		95,330
Longevity		9,125		9,025		10,350		10,325
Wage Settlements		5		_		_		_
Vacation Conversion		_		32,648		_		_
Separation Payments		5,106		9,397		95,987		_
Bonus Incentive		_		_		26,000		_
Overtime		2,679		2,398		1,674		_
	\$	2,091,740	\$	2,053,739	\$	1,998,982	\$	2,761,242
Benefits								
Hospitalization	\$	332,221	\$	322,166	\$	297,100	\$	448,126
Prescription		67,128		64,302		55,533		93,682
Dental		18,131		17,213		14,045		25,121
Vision Care		2,535		2,574		2,006		3,456
Public Employees Retire System		291,822		293,212		261,370		388,418
Fica-Medicare		28,509		28,086		27,541		40,053
Workers' Compensation		17,435		18,084		22,385		19,512
Life Insurance		1,332		1,269		1,140		1,975
Unemployment Compensation		2,273		_		_		_
Clothing Allowance		_		1,414		1,436		2,400
Clothing Maintenance		2,509		1,050		350		1,050
	\$	763,894	\$	749,371	\$	682,906	\$	1,023,793
Other Training & Professional Dues								
Travel	\$	_	\$	150	\$	14,674	\$	10,000
Tuition & Registration Fees		3,869		_		33,935		50,000
Training		_		_		550		_
Professional Dues & Subscript						405		1,000
	\$	3,869	\$	150	\$	49,565	\$	61,000
Utilities Callular Campings	<u> </u>	04.404	٠	102 225	Ļ	40.000	Ļ	
Cellular Services	\$	94,406	\$	182,225	\$	40,900	\$	706
Electricity - Cpp		278		72.402		625		786
Electricity - Other		280,622		73,483		606,843		545,825
Steam		203,782	_	205,123	_	229,293	_	235,592
	\$	579,087	\$	460,832	Ş	877,662	\$	782,203



Expenditures (Continued)

	 2020 Actual	 2021 Actual	 2022 Unaudited	 2023 Budget
Contractual Services				
Professional Services	\$ 165,586	\$ 207,978	\$ 287,176	\$ 351,000
Advertising And Public Notice	_	_	190	_
Parking In City Facilities	35,104	40,315	9,130	41,205
Other Contractual	24,000	19,325	_	_
	\$ 224,690	\$ 267,618	\$ 296,495	\$ 392,205
Materials & Supplies				
Computer Supplies	\$ 1,958	\$ 9,825	\$ 1,844	\$ 3,000
Computer Hardware	8,661	7,585	29,047	33,502
Computer Software	67,038	195,415	129,421	344,075
Just In Time Office Supplies	14,656	3,457	6,682	10,000
	\$ 92,313	\$ 216,283	\$ 166,994	\$ 390,577
Maintenance				
Maintenance Contracts	\$ _	\$ 16,112	\$ _	\$ _
Computer Hardware Maintenance	151,900	5,000	35,727	_
Computer Software Maintenance	1,970,237	2,663,376	5,208,058	5,822,211
Maintenance Building	223,365	167,189	148,143	541,484
	\$ 2,345,502	\$ 2,851,677	\$ 5,391,928	\$ 6,363,695
Interdepart Service Charges				
Charges From Telephone Exch	\$ 744,810	\$ 1,140,706	\$ 1,362,209	\$ 1,602,512
Charges From Print & Repro	6,380	6,932	9,731	10,872
Charges From Central Storeroom	4	13	6	8
Charges From M.V.M.	7,714	12,803	36,061	33,616
	\$ 758,907	\$ 1,160,453	\$ 1,408,007	\$ 1,647,008
	\$ 6,860,003	\$ 7,760,123	\$ 10,872,539	\$ 13,421,723
Revenues				
	 2020 Actual	2021 Actual	 2022 Unaudited	2023 Budget
Charges For Services	\$ 433,165	\$ 432,908	\$ 430,519	\$ 425,000
Miscellaneous	19,022	132,074	2,381	_
	\$ 452,187	\$ 564,982	\$ 432,900	\$ 425,000



	No. of Employees			Salary S	chedule
Budget 2022	December 2022	Budget 2023	Position	Minimum	Maximum
			ADMINISTRATORS & OFFICIALS		
2	2	2	Assistant Commissioner of ITS	31,200.00	110,087.37
1	0	0	Assistant Manager Application Dev/Tech Support	46,224.91	146,984.67
1	1	1	Chief Technology Officer	80,000.00	235,503.65
1	1	1	Commissioner of Information Technology & Services	52,734.82	172,574.85
2	2	2	Supervisor of Hardware Evaluation	31,200.00	104,982.68
7	6	6	_		
			<u>PROFESSIONALS</u>		
1	1	1	Adminstrative Manager	31,200.00	154,629.45
1	1	1	Asset Management Analyst	31,200.00	59,633.19
2	2	2	Assistant Administrator	31,200.00	90,644.85
1	1	1	Building Manager	31,200.00	91,940.88
2	0	0	Business Process Analyst	55,000.00	115,220.16
1	1	1	Data Base Coordinator	31,200.00	93,645.35
1	1	1	Fiscal Manager	31,200.00	104,654.90
4	1	1	Network Analyst II	31,200.00	115,032.28
1	0	0	Program Manager	31,200.00	97,501.09
1	0	0	Project Manager I	31,200.00	80,063.39
2	2	2	Project Manager II	31,200.00	92,196.66
1	1	1	Software Analyst	45,000.00	102,728.12
1	1	1	Supervisor of Systems and Tech Support	55,000.00	93,199.31
1	0	0	Senior Systems Analyst	31,200.00	93,357.65
3	1	1	Systems Analyst	31,200.00	70,429.91
1	1	1	Web Developer	31,200.00	90,533.02
24	14	14	_		
			SERVICE & MAINTENANCE		
3	2	2	Custodial Worker	17.89	21.33
3	2	2			



	No. of Employees			Salary S	chedule
Budget 2022	December 2022	Budget 2023	Position	Minimum	Maximum
			<u>TECHNICIANS</u>		
5	5	5	PC Technician	31,200.00	53,769.65
		10	VACANT FULL TIME		
39	27	37	TOTAL FULL TIME		
			PART TIME		
1	1	1	Sr. Budget & Mgmt Analyst	31,200.00	94,001.90
		3	VACANT PART TIME		
1	1	4	TOTAL PART TIME		
40	28	41	TOTAL DIVISION		



DIVISION OF RISK MANAGEMENT

Eduardo Romero, Commissioner

Mission Statement

Protect the City of Cleveland's financial integrity and the subsequent consequences of accidental losses of a catastrophic nature. Identify, evaluate, analyze risks and recommend appropriate solutions for mitigation. Safeguard the City of Cleveland's assets. Promote an overarching culture of safety through education and accountability.

The Division of Risk Management (DRM) is responsible for effectively managing the City of Cleveland's exposures to accidental losses in order to protect the City's assets and assure operational continuity for its employees and the citizens we serve.

PROGRAM NAME:RISK MANAGEMENT

OBJECTIVES:

To minimize the long-term cost of City activities by the identification, prevention, and mitigation of accidental losses. To apply risk management techniques to minimize the adverse effects of losses and to serve as a cost efficiency center.

	Output Martin	Historic Data				
	Output Metric	2020	2021	2022		
1	Number of work injury, COVID, or personal safety cases managed (Department of Safety personnel only)	-	-	824		
2	Total Medical Only Claims and Lost Time Claims filed (city-wide)	489	491	394		
3	Days absent from Medical Only claims (city-wide)	1,492	1,997	2,496		
4	Days absent from Lost Time claims (citywide)	22,801	15,054	4,671		
5	Safety Medical Unit visits/assessments (Department of Public Safety personnel only)	1,806	1,667	1,648		

^{*}Notes: Blanks indicate unavailable or incomplete data for respective years and metrics.



DIVISION OF RISK MANAGEMENT

Expenditures

	 2020 Actual	 2021 Actual	 2022 Jnaudited	 2023 Budget
Salaries and Wages				
Full Time Permanent	\$ _	\$ _	\$ _	\$ 672,798
Longevity	_	_	_	1,150
	\$ _	\$ _	\$ _	\$ 673,948
Benefits				
Hospitalization	\$ _	\$ _	\$ _	\$ 152,520
Prescription	_	_	_	32,664
Dental	_	_	_	7,584
Vision Care	_	_	_	1,080
Public Employees Retire System	_	_	_	94,492
Fica-Medicare	_	_	_	9,770
Life Insurance	_	_	_	576
Clothing Allowance	_	_	_	530
	\$ _	\$ _	\$ _	\$ 299,216
Other Training & Professional Dues				
Travel	\$ _	\$ _	\$ _	\$ 3,000
Professional Dues & Subscript	_	_	_	10,000
	\$ _	\$ _	\$ _	\$ 13,000
Contractual Services				
Other Contractual	\$ 	\$ 	\$ 	\$ 500,000
	\$ _	\$ _	\$ _	\$ 500,000
Materials & Supplies				
Office Supplies	\$ _	\$ _	\$ _	\$ 2,500
Office Furniture & Equipment	 	 	 	 10,000
	\$ _	\$ _	\$ 	\$ 12,500
	\$ 	\$ 	\$ 	\$ 1,498,664



DIVISION OF RISK MANAGEMENT

	No. of Employees			Salary S	chedule
Budget 2022	December 2022	Budget 2023	Position	Minimum	Maximum
			ADMINISTRATORS & OFFICIALS	31,200.00	112,047.21
0	0	1	Risk Manager		
0	0	1	_		
			<u>PROFESSIONALS</u>		
0	0	1	Administrative Assistant	31,200.00	84,792.75
0	0	3	Administrative Manager	31,200.00	154,629.45
0	0	2	Personnel Administrator	31,200.00	91,088.49
0	0	2	Personnel Assistant	31,200.00	52,381.41
0	0	1	Public Health Nurse III	56,620.18	62,084.01
0	0	9	_		
0	0	10	TOTAL FULL TIME		
0	0	10	TOTAL DIVISION		

209

OFFICE OF BUDGET AND MANAGEMENT

Gregory Cordek, Budget Administrator

Mission Statement

To prepare balanced budgets and provide relevant information that assists decision makers in monitoring and controlling the financial performance of City Departments.

The Office of Budget and Management was established in 1965 to provide budget analysis of financial and performance information, and management consulting services to all City Departments.

PROGRAM NAME:AUDIT COMPLIANCE

OBJECTIVES: To establish and maintain effective, proactive procedures resulting in zero (0) material State Audit findings.

PROGRAM NAME: CAPITAL

OBJECTIVES: To monitor, track, and ensure the proper distribution of Capital funds required per the Capital Office, City Planning, and the Capital Improvement

required per the Capital Office, City Planning, and the Capital Improvement Plan required for the ongoing renovation of the City's neighborhoods.

PROGRAM NAME:FINANCIAL PLANNING

OBJECTIVES: To produce detailed, monthly expenditure and revenue forecasts to help

estimate the future financial state of the City including decisions for controlling expenses and increasing revenue.

PROGRAM NAME:GRANT COMPLIANCE

OBJECTIVES: To aid in the effective administration of grant programs for the City of

Cleveland in accordance with Federal and local Department laws, regulations, policies and procedures.

PROGRAM NAME:MANAGEMENT SUPPORT

OBJECTIVES: To provide ongoing Performance Budget and Financial Advantage training

to Division End Users. To assist and advise the Mayor's Office and the various divisions in the efficient application of the resources available to

them.

PROGRAM NAME: OPERATIONS

OBJECTIVES: To develop the budget document as an operations guide which outlines for constituents how departments and funds are organized and informs the

reader of all funded activities, services and programs to be carried out by each department within the city's available resources. To conduct quarterly status review sessions with Department Managers to ensure ongoing

expenditures coincide with final approved budgets.



OFFICE OF BUDGET AND MANAGEMENT

	0.1.1.00.1.1.1	Historic Data				
Ĭ	Output Metric	2020	2021	2022		
1	Ongoing interdivisional budget meetings	6	40	49		
2	County legislation and other filing	4	4	4		
3	Days needed to upload appropriation ordinance into account software	1	7	0		
4	% of Prior Years' GF Revenue in Reserve*	5.7%	6.6%	15.6%		

^{*}Includes Rainy Day Reserve and Payroll Reserve



OFFICE OF BUDGET AND MANAGEMENT

Expenditures

		2020 Actual		2021 Actual		2022 Unaudited		2023 Budget
Salaries and Wages								
Full Time Permanent	\$	512,359	\$	515,619	\$	511,917	\$	580,332
Longevity		2,075		2,075		3,025		3,125
Vacation Conversion		_		9,004		_		_
Bonus Incentive						6,000		
Benefits	\$	514,434	\$	526,698	\$	520,942	\$	583,457
Hospitalization	\$	54,266	\$	53,064	\$	61,158	\$	72,217
Prescription		11,933		11,421		11,112		15,376
Dental		2,705		2,715		2,557		3,738
Vision Care		568		596		517		756
Public Employees Retire System		71,359		75,588		70,491		82,123
Fica-Medicare		7,238		7,419		7,116		7,266
Workers' Compensation		4,660		4,652		8,182		5,122
Life Insurance		309		311		296		445
	\$	153,037	\$	155,765	\$	161,431	\$	187,043
Other Training & Professional Dues		-						
Travel	\$	_	\$	1,005	\$	994	\$	1,500
Tuition & Registration Fees		_		270		360		800
Professional Dues & Subscript		331		381		592		300
	\$	331	\$	1,656	\$	1,946	\$	2,600
Contractual Services								
Other Contractual	\$	_	\$	_	\$		\$	10,000
	\$	_	\$	_	\$	_	\$	10,000
Materials & Supplies	,		¢		,	50	÷	
Postage	\$	_	\$	_	\$	58	\$	
Just In Time Office Supplies		331	_	245	_	146	_	500
Interdepart Service Charges	\$	331	\$	245	\$	204	\$	500
Charges From Print & Repro	\$	3,715	\$	13,755	\$	1,865	\$	2,076
enarges from time a nepro	\$	3,715	\$	13,755	\$	1,865	\$	2,076
	\$	671,848	\$	698,118	\$	686,387	\$	785,676
Revenues								
		2020 Actual		2021 Actual		2022 Unaudited		2023 Budget
Miscellaneous	\$	4,660	\$	32,506	\$	_	\$	_
	\$	4,660	\$	32,506	\$	_	\$	_



OFFICE OF BUDGET AND MANAGEMENT

	No. of Employees			Salary S	chedule
Budget 2022	December 2022	Budget 2023	Position	Minimum	Maximum
			ADMINISTRATORS & OFFICIALS		
1	1	1	Budget Administrator	31,200.00	124,755.81
1	1	1	_		
			<u>PROFESSIONALS</u>		
1	0	0	Budget Analyst	31,200.00	69,316.65
2	2	2	Budget & Management Analyst	31,200.00	69,021.49
1	1	1	Deputy Budget Administrator	31,200.00	97,137.68
3	2	2	Senior Budget & Management Analyst	31,200.00	94,001.90
7	5	5	_		
-		2	VACANT FULL TIME		
8	6	8	TOTAL FULL TIME		
			=		
8	6	8	TOTAL DIVISION		

213

DIVISION OF PUBLIC HEALTH ADMINISTRATION

David M. Margolius, MD, Director

Mission Statement

To coordinate, direct and supervise the activities of the department.

Cleveland Department of Public Health is committed to improving the quality of life in the City of Cleveland by promoting healthy behavior, protecting the environment, preventing disease and making our communities healthy places to live, visit, work and play. We do this through direct clinical care, prevention and health promotion, licensing and permitting, monitoring and inspecting and educating and informing the public. CDPH completed a strategic plan, where it identified a core framework of five strategic priorities - grow and sustain the competence, professionalism and wellbeing of the CDPH workforce; foster a culture of continuous quality improvement; coordinate internal and external resources for more effective, targeted public health interventions; increase stakeholders' awareness and satisfaction of our services; and engage in practices that expand program activities and enhance service delivery.

The Department consists of five cost centers: Administration, and the Divisions of Health, Environment, Air Quality and Health Equity and Social Justice. In total, the Department employs approximately 140 employees and will have an operating budget in excess of \$24 million in 2021. Grants and revenue from federal, state, and local sources will support more than \$15 million in programs in 2021.

The administration section is responsible for providing additional management and oversight of health department services for the City of Cleveland. Specific activities of the administration section include providing fiscal management, legislative communication, technological support, and quality improvement analysis for health department programs and projects. Human resources is also part of the administration section, offering information about staff wellness activities, payroll, and medical and retirement benefits.

PROGRAM NAME:HUMAN RESOURCES

OBJECTIVES:

Support organizational strategic planning while providing human resource and payroll services to motivate, develop, and retain a diverse and competent workforce within the Department of Public Health.

ACTIVITIES:

Provide records and information relating to compensation and benefits, recruitment and selection of prospective employees, professional development activities, employee services, and health and safety awareness. Provide direction for all employees of the Department of Public Health, deploy strategic objectives in the Workforce Development Plan including professional development and training, and developing policies and procedures that ensure staff work in a safe, supportive, and effective work environment.

PROGRAM NAME:INFORMATION TECHNOLOGY

OBJECTIVES:

Maintain a reliable and scalable technology infrastructure that enables the Department of Public Health to enhance practices, connectivity, and communicative tools to support the needs of the staff. To align the Administration Section with City and Departmental goals of increasing CDPH's ability to effectively address critical issues by utilizing technology to enhance productivity and efficiency.



DIVISION OF PUBLIC HEALTH ADMINISTRATION

ACTIVITIES:

To serve CDPH as the one-stop shop for all helpdesk requests, technical challenges and all other communication issues by managing permissions and servers connectivity. IT priority is to ensure that every division in the department can run their businesses, processes and communications effectively.

PROGRAM NAME: QUALITY IMPROVEMENT AND PERFORMANCE MANAGEMENT

OBJECTIVES:

Develop and implement key plans within the Department of Public Health that address alignment of strategic priorities, community health improvement, performance management, workforce development, quality improvement, and communications. Align existing and prospective health department activities with Public Health Accreditation Board (PHAB) standards. Oversee all accreditation and reaccreditation activities.

ACTIVITIES:

Coordinate the assessment of documentation needs, including the review, selection, and justification of all documentation within the "domain" areas of PHAB reaccreditation. Work with the Executive Team and other leadership to manage the progress of all relevant accreditation tasks. Develop and provide training on fundamental concepts and processes that support accreditation, quality improvement, and performance management. Research and recommend best practices in accreditation, quality improvement, and performance management preparation and maintenance. Increase awareness about accreditation, quality improvement, and performance management topics among staff, leadership, and key partners.

PROGRAM NAME:FISCAL

OBJECTIVES:

To be accurate and timely in all fiscal matters. To maintain complete, digital, accessible, supporting documents for all reports. To support our customers and each other in a professional, understanding and respectful manner. To maintain a proactive attitude and approach by anticipating future problems, needs or changes and developing documented resolutions.

ACTIVITIES:

Develop and analyze information to access the current and future financial status of the Department of Public Health. Provide and interpret financial information. Formulate strategic and long-term plans for the Department of Public Health. Monitor approved budgets and authorize expenditures within City of Cleveland guidelines. Serve as a resource regarding fiscal matters and in resolving fiscal issues.

215

DIVISION OF PUBLIC HEALTH ADMINISTRATION

Expenditures

		2020 Actual		2021 Actual		2022 Unaudited		2023 Budget
Salaries and Wages								
Full Time Permanent	\$	760,783	\$	670,455	\$	927,218	\$	1,318,017
Longevity		4,728		5,750		3,825		4,700
Vacation Conversion		_		11,606		_		_
Separation Payments		9,317		24,606		_		4,000
Bonus Incentive		_		_		12,000		_
Overtime		132		3,566		8,975		7,500
	\$	774,961	\$	715,983	\$	952,017	\$	1,334,217
Benefits								
Hospitalization	\$	161,372	\$	125,337	\$	188,522	\$	222,750
Prescription		32,979		25,073		30,666		43,390
Dental		7,891		6,047		7,429		10,850
Vision Care		1,035		928		1,034		1,620
Public Employees Retire System		108,849		102,644		131,125		185,878
Fica-Medicare		10,834		10,259		13,507		19,182
Workers' Compensation		7,347		7,532		13,447		10,692
Life Insurance		520		404		496		780
Clothing Allowance		_		240		_		130
Clothing Maintenance		_		_		_		150
	\$	330,826	\$	278,465	\$	386,225	\$	495,422
Other Training & Professional Dues								
Travel	\$	1,478	\$	_	\$	_	\$	2,000
Tuition & Registration Fees		719		_		_		5,500
Mileage (Priv Auto) Trng Prps		_		_		49		2,500
Professional Dues & Subscript		20,195		21,886		19,731		21,000
	\$	22,392	\$	21,886	\$	19,780	\$	31,000
Contractual Services		25.404		10.510		10.100		25.000
Professional Services	\$	35,191	\$	10,518	\$	10,100	\$	35,000
Mileage (Private Auto)		170		908		601		1,000
Parking In City Facilities		1,215		1,320		715		1,500
Property Rental		688,649		688,199		686,849		395,409
Other Contractual				20,334		53,005		23,428
	\$	725,225	\$	721,278	\$	751,270	\$	456,337
Materials & Supplies	.	420	¢		÷		,	
Computer Hardware	\$	430	\$	_	\$	_	\$	_
Computer Software		58		_		_		_
Office Furniture & Equipment		204		_		1,321		_
Other Supplies		960		300		_		700
Just In Time Office Supplies		1,457		1,780		763		1,500
	\$	3,108	\$	2,080	\$	2,084	\$	2,200



DIVISION OF PUBLIC HEALTH ADMINISTRATION

Expenditures (Continued)

	2020 Actual	2021 Actual	2022 Unaudited	2023 Budget
Interdepart Service Charges	 			
Charges From Print & Repro	\$ 12,159	\$ 2,098	\$ 6,241	\$ 6,940
Charges From M.V.M.	957	2,775	_	1,294
	\$ 13,116	\$ 4,873	\$ 6,241	\$ 8,234
	\$ 1,869,628	\$ 1,744,565	\$ 2,117,618	\$ 2,327,410
Revenues				 _
	 2020 Actual	 2021 Actual	 2022 Unaudited	 2023 Budget
Grant Revenue	\$ _	\$ _	\$ 6,446	\$ _
Miscellaneous	20,266	46,786	54,884	_
	\$ 20,266	\$ 46,786	\$ 61,330	\$ _



DIVISION OF PUBLIC HEALTH ADMINISTRATION

No. of Employees				Salary Schedule			
Budget 2022	December 2022	Budget 2023	Position	Minimum	Maximum		
			ADMINISTRATORS & OFFICIALS				
1	1	1	Administrative Manager	31,200.00	154,629.45		
1	1	1	Assistant Director	36,590.39	165,322.61		
1	1	1	Director of Public Health	50,795.81	204,022.08		
1	0	0	Departmental Medical Director	80,000.00	267,955.02		
4	3	3	_				
			<u>PROFESSIONALS</u>				
1	1	1	Administrative Officer	31,200.00	63,579.75		
1	0	0	Business Process Analyst	55,000.00	115,220.16		
1	1	1	Chief of Computer Operations	31,200.00	99,604.81		
1	1	1	Fiscal Grant Administrator	40,000.00	101,376.45		
1	1	1	Fiscal Officer Manager	31,200.00	98,137.58		
2	2	2	Project Coordinator	31,200.00	99,702.63		
1	1	1	Project Director	31,200.00	88,646.98		
1	1	1	Sr Budget and Management Analyst	31,200.00	94,001.90		
1	1	1	Sr. Programmer Analyst	31,200.00	76,592.09		
10	9	9	_				
			ADMINISTRATIVE SUPPORT				
1	1	1	Assistant Administrator	31,200.00	90,644.85		
1	1	1	Stock Clerk	15.61	21.15		
2	2	2	_				
		1	VACANT FULL TIME				
16	14	15	TOTAL FULL TIME				
16	14	15	TOTAL DIVISION				



Frances Mills, Commissioner

Mission Statement

The Division of Health's mission is to maximize the health and well-being of the people of Cleveland by preventing disease and injury, promoting wellness, assuring access to quality healthcare, and health education.

The Division of Health is responsible for a broad array of programs and services designed to promote, maintain and improve the health status of Clevelanders. The objective of the Health Division is to interpret and enforce those sections of the State and City law that relate to public health and disease control. Specific activities of the Health Division include direct medical services, public health nursing, communicable disease surveillance, inspection and licensure of medical facilities, laboratory services, chronic disease awareness, education, prevention and health promotion, approaching health by raising awareness of health disparities and health inequities and how social determinants factor into health outcomes.

The Health Division also operates the Bureau of Vital Statistics, which is responsible for the issuance of all birth and death certificates and for keeping, collecting and maintaining those statistics, which reflect the general health status of Cleveland.

Grant funding supplements General Fund monies and enables the Health Division to provide a wide range of health services throughout the community. These services include emergency preparedness activities, immunization activities reproductive planning and direct nursing care, epidemiology and population health including communicable disease surveillance.

PROGRAM NAME:EMERGENCY PREPAREDNESS

OBJECTIVES:

To enhance emergency preparedness in the Greater Cleveland metropolitan statistical area. To develop plans to respond to a large-scale bioterrorist event by dispensing antibiotics to the entire population of the Greater Cleveland MSA within 48 hours.

ACTIVITIES:

Lead emergency preparedness efforts in Northeast Ohio. Engages and maintains relationships with regional public health partners in the Cleveland MSA. Build training and exercise activities that support emergency preparedness. Increase awareness about personal emergency preparedness via education and outreach. Tests emergency preparedness capabilities both locally and regionally through drills and other emergency preparedness exercises. Leads planning and logistics responses to local emergencies such as COVID-19 response and Monkey pox.

PROGRAM NAME:OFFICE OF NURSING

OBJECTIVES: To provide services that protect and promote the health of people who live

and work in Cleveland.

ACTIVITIES: Provide Immunizations, flu vaccinations, and reproductive and adolescent

> health services. Conduct day care, maternity unit, and abortion clinic inspections, and telephone triage. Provides community screening and

preventive health services.

PROGRAM NAME:NEIGHBORHOOD HEALTH CENTERS - J. GLEN SMITH, THOMAS MCCAFFERTY

OBJECTIVES: To provide the public with personal health care programs within their own

neighborhoods.

ACTIVITIES: Immunize children to reduce the incidence of preventable childhood

diseases. Provide education and treatment programs to identify and decrease the incidence of sexually transmitted diseases. Provide laboratory testing medical treatment and direct referral of both adult and child patients. Provide HIV/AIDS prevention activities, testing, supportive services and case management. Provide public health nursing services.

PROGRAM NAME:OFFICE OF EPIDEMOLOGY & POPULATION HEALTH

OBJECTIVES: To provide disease surveillance, data collection, data analysis, health

education, and disease prevention services designed to protect the health of

Clevelanders.

ACTIVITIES: Conduct communicable disease surveillance including follow-up education

and prophylaxis for all reportable diseases within the State of Ohio for all residents within the City of Cleveland. Coordinate outbreak investigations and analyze communicable disease and chronic disease data. Provide education to public health staff, the community, and first responders on communicable diseases, chronic diseases, outbreak investigations and bioterrorism diseases. Coordinate planning activities, exercise development and increased awareness in relation to infectious disease emergencies. Section plays a leadership role in the COVID-19 response and has daily

responsibilities for managing COVID-19 cases.

PROGRAM NAME:BUREAU OF VITAL STATISTICS

OBJECTIVES: To maintain an accurate record of all births occurring in Cleveland and for

anyone born in Ohio and keep those statistics which reflect upon the general health status of the City. To register death certificates for all but 3

municipalities within Cuyahoga County.

ACTIVITIES: Registers birth and death certificates for Cleveland and municipalities

within cuyahoga county. Processes and distributes records of births, death

and stillbirths. Provides indigent cremation services.

PROGRAM NAME:HEALTHY CLEVELAND INITIATIVE

OBJECTIVES: To provide targeted planning and support on key health issues that impact

residents and stakeholders in the City of Cleveland leveraging policies, partnerships and programs within our community that enhance quality of life and help to reduce health disparities and eliminate health inequities.

ACTIVITIES: Utilizing a socio-ecological approach to health, work with partners to

influence health outcomes at all levels of change including policy,

community, organizational, interpersonal and personal levels. Specific focus on following health areas: healthy eating/active living, clean air, health literacy and healthy neighborhoods. committee members, made up of

residents and organizational representatives who play a role in addressing



health in our city carry out the work of the initiative. Staff works closely with the department and other community stakeholders to set priorities and objectives for committee work.

	0.1.101.00	Historic Data						
	Output Metric	2020	2021	2022				
1	Birth Certificates issued	30,449	30,535	43,000				
2	Death Certificates issued	32,805	62,475	73,000				
3	COVID vaccine doses administered	660	71,139	6,629				
4	Childhood Immunizations	221	297	295				
5	HIV testing	1,183	1,463	1,185				

221

DIVISION OF HEALTH

Expenditures

		2020 Actual		2021 Actual		2022 Unaudited		2023 Budget
Salaries and Wages								
Full Time Permanent	\$	1,547,676	\$	1,593,968	\$	1,615,400	\$	2,236,644
Longevity		8,940		9,550		9,150		11,065
Wage Settlements		7		_		_		_
Vacation Conversion		_		12,657		_		_
Separation Payments		37,520		25,464		63,952		31,000
Bonus Incentive		_		_		13,000		_
Overtime		826		21,708		4,498		4,000
	\$	1,594,969	\$	1,663,347	\$	1,706,000	\$	2,282,709
Benefits								
Hospitalization	\$	294,352	\$	230,768	\$	318,868	\$	429,750
Prescription		61,860		48,597		55,626		89,538
Dental		15,463		12,559		14,111		22,260
Vision Care		2,444		2,181		2,415		3,884
Public Employees Retire System		226,551		222,300		227,761		319,579
Fica-Medicare		21,238		22,154		22,609		31,338
Workers' Compensation		18,307		17,259		20,720		17,659
Life Insurance		2,224		1,162		1,275		2,099
Unemployment Compensation		6,544		254		2,057		2,000
Clothing Allowance		1,590		2,090		1,840		2,120
	\$	650,573	\$	559,324	\$	667,281	\$	920,227
Other Training & Professional Dues		_						
Travel	\$	5	\$	_	\$	3,823	\$	1,000
Tuition & Registration Fees		_		982		817		2,000
Mileage (Priv Auto) Trng Prps				_		_		1,000
Professional Dues & Subscript		1,725	_	1,650	_	1,745	_	8,000
Utilities	\$	1,730	\$	2,632	\$	6,385	\$	12,000
Brokered Gas Supply	\$	9,911	\$	10,656	\$	17,767	\$	15,345
Gas	,	7,006	•	8,086	,	9,769	•	8,913
Electricity - Cpp		155,071		147,620		138,945		201,754
Electricity - Other		2,202		1,405		1,240		4,779
,	\$	174,189	\$	167,767	\$	167,721	\$	230,791
Contractual Services	7	-,	-	,	•	,	-	
Professional Services	\$	1,100,724	\$	975,982	\$	1,072,153	\$	1,458,820
Mileage (Private Auto)		1,424		1,978		2,139		9,320
Security Services		_		_		_		54,649
Janitorial Services		14,010		20,000		30,000		30,000
Freight Expense		_		_		_		520



Expenditures (Continued)

	 2020 Actual	 2021 Actual	 2022 Unaudited	 2023 Budget
Advertising And Public Notice	_	_	_	1,000
Parking In City Facilities	685	715	55	1,400
Property Rental	230,771	191,818	191,818	191,818
Subgrantees	243,987	322,864	_	_
Other Contractual	79,180	106,237	571,056	114,200
Indigent Relief	118,774	60,361	242,488	143,250
	\$ 1,789,555	\$ 1,679,954	\$ 2,109,709	\$ 2,004,977
Materials & Supplies				
Office Supplies	\$ _	\$ _	\$ _	\$ 500
Postage	150	66	118	200
Computer Hardware	33	_	_	5,000
Clothing	122	1,772	_	1,000
Office Furniture & Equipment	13,947	6,316	_	600
Hygiene And Cleaning Supplies	_	6,000	3,500	_
Medical Supplies	26,509	20,232	45,717	16,540
Food	_	999	36	1,000
Laboratory Supplies	9,383	20,698	991	25,874
Paper And Other Printing Suppl	18,349	_	_	_
Printed Materials	_	_	176	_
Other Supplies	168	_	1,607	2,000
Pharmaceutical Supplies	37,600	29,777	25,137	12,000
Just In Time Office Supplies	5,279	7,067	6,125	7,000
	\$ 111,541	\$ 92,927	\$ 83,407	\$ 71,714
Maintenance				
Maintenance Contracts	\$ _	\$ _	\$ 640	\$ 1,000
Car Washes	_	280	_	280
Maintenance Misc. Equipment	_	_	_	1,000
Maintenance Building	 300	 480	 390	 500
	\$ 300	\$ 760	\$ 1,030	\$ 2,780
Interdepart Service Charges	257.470	262.404	460 450	544.000
Charges From Telephone Exch	\$ 257,179	\$ 263,401	\$ 462,453	\$ 544,033
Charges From W.P.C.	11,550			1,000
Charges From Print & Repro	27,518	48,861	50,741	56,425
Charges From Central Storeroom	8,066	14,774	7,980	10,529
Charges From M.V.M.	11,893	9,297	8,121	11,016
Charges From Waste Collection	4,669	3,588	3,588	5,000
Charges From Parks Maintenance	 2,588	 2,588	 2,588	 6,670
	\$ 323,464	\$ 342,509	\$ 535,470	\$ 634,673
	\$ 4,646,321	\$ 4,509,220	\$ 5,277,003	\$ 6,159,871



Revenues

	 2020 Actual	 2021 Actual	 2022 Unaudited	 2023 Budget
Charges For Services	\$ 732,652	\$ 1,078,437	\$ 1,311,121	\$ 1,360,565
Grant Revenue	_	_	122,106	_
Miscellaneous	251,376	503,485	508,530	260,400
	\$ 984,028	\$ 1,581,921	\$ 1,941,756	\$ 1,620,965

No. of Employees			Salary Schedule			
Budget 2022	December 2022	Budget 2023	Position	Minimum	Maximum	
			ADMINISTRATORS & OFFICIALS			
1	0	0	Administrative Manager	31,200.00	154,629.45	
1	1	1	Commissioner of Health	45,021.46	172,574.63	
1	0	0	Health Services Administrator	31,200.00	91,261.11	
3	1	1	_			
			<u>PROFESSIONALS</u>			
1	0	0	Assistant Administrator	31,200.00	90,644.85	
1	1	1	Chief of Laboratories	31,200.00	94,618.01	
1	1	1	Dir Of Public Hlth Nursg/nurse practitioner	31,200.00	122,307.89	
2	2	2	Epidemiologist	40,000.00	97,476.23	
1	1	1	Grant Administrator	31,200.00	88,520.98	
1	1	1	Health Center Director	31,200.00	88,520.98	
1	0	0	Health Promotion Coordinator	31,200.00	90,977.66	
1	1	1	Manager of Events	31,200.00	91,940.88	
1	0	0	Preventive Health Counsel	15.00	25.26	
4	4	4	Project Coordinator	31,200.00	99,702.63	
4	2	2	Public Health Nurse III	56,620.18	62,084.01	
1	1	1	Supervisor Of Vital Statistics	31,200.00	65,691.94	
19	14	14	_			
			ADMINSTRATIVE SUPPORT			
7	4	4	Junior Clerk	16.40	17.85	
2	1	1	Principal Clerk	17.01	27.55	
1	1	1	Private Secretary	19.49	24.59	
4	4	4	Senior Clerk	15.61	19.25	
1	1	1	Sr Personnel Assistant	31,200.00	69,316.65	
15	11	11	_			



	No. of Employees		Salary Schedule			
Budget 2022	December 2022	Budget 2023	Position	Minimum	Maximum	
			PARA-PROFESSIONALS			
1	1	1	Community Health Aide	16.25	19.00	
1	1	1	_			
			<u>TECHNICIANS</u>			
2	2	2	Clinical Laboratory Technician II	19.56	27.55	
2	0	0	Clinical Lab Tech II (Phlebotomist)	19.56	27.55	
1	0	0	Emergency Management Coordinator (PHEP)	36,000.00	95,976.90	
2	0	0	Medical Coder Billing Analyst (Registrant)	18.73	24.37	
2	0	0	Nurse Practitioner	31,200.00	122,307.89	
2	0	0	Practical Nurse (RN LPN)	21.18	23.18	
1	0	0	Truck Driver (Mobile Health Clinic)	26,000.00	32,968.00	
12	2	2	_			
		11	VACANT FULL TIME			
50	29	40	TOTAL FULL TIME			
50	29	40	TOTAL DIVISION			

225

DIVISION OF ENVIRONMENT

Patrick Cusick, Acting Commissioner

Mission Statement

To promote, prevent, and protect the environment to ensure citizens who reside in or visit the City of Cleveland are not negatively impacted by environmental hazards.

The Division of Environmental Health performs all of its investigations with the authority of Cleveland's codified ordinance, the State of Ohio Department of Agriculture and the State of Ohio Department of Public Health. Our Division strives to evoke confidence as we promote health and quality of life. Our daily objective is preventing and controlling those diseases or deaths that result from interactions between people and their environment. Our environmental health programs seek to minimize or eliminate risk factors in the human environment that threaten life and health. The span of investigations this Division performs is diverse and culturally sensitive. There are seven (7) environmental health programs within the Division of Environment. Environmental Health Services Program, Farm Animals and Bees, Food Safety, Lead Safe Living Healthy Homes, Public Swimming Pools, Spas and Spray, School Environmental Health and Safety, Hazardous, Solid and Infectious Waste Disposal.

PROGRAM NAME:ENVIRONMENTAL HEALTH SERVICES

OBJECTIVES:

The Division of Environment Environmental Health Services Program objective is to ensure that the citizens in the city of Cleveland are free of environmental hazards that impact the quality of life. Environmental hazards that impact the quality of life in the city of Cleveland are the failure to abate grass 8' in height and/or the failure to abate the nuisance of fourteen noxious weeds, failure to abate the nuisance of refuse and/or junk, garbage, tires and other wastes, failure to abate the nuisance of stagnant water and the failure to eradicate an infestation of insects or rodents. In addition to these exterior hazards, public health sanitarians also inspect for mold and other indoor environmental hazards. Public Health Sanitarians in the Environmental Health Services Program are also responsible for inspecting Barbershops, Public Laundries and Hotel/Motels. Another responsibility of Public Health Sanitarians in Environmental Health Services is the prevention of zoonotic diseases. Zoonotic diseases (also called zoonoses) are infectious diseases that can be spread from animals to humans.

Zoonotic diseases include:

- Those that can be transmitted directly from animals to humans (e.g., rabies)
- Diseases that can be acquired indirectly by humans through ingestion, inhalation or contact with infected animal products, soil, water or other environmental surfaces that have been contaminated with animal waste or a dead animal (e.g., anthrax, leptospirosis)
- Vector-borne diseases that require a mosquito or other arthropod to transmit disease from animals to humans (e.g., Rocky Mountain spotted fever, St. Louis encephalitis, West Nile virus)



PROGRAM NAME:FARM ANIMALS AND BEES

OBJECTIVES:

The Division of Environment Farm Animal Program is designed to allow the citizens of Cleveland to have farm animals based on the square footage of the parcel. The objective of this program is to permit the keeping of farm animals and bees in a manner that prevents nuisances to occupants of nearby properties and prevents conditions that are unsanitary or unsafe. The keeping of chickens, ducks, rabbits and similar farm animals shall be governed by regulations.

PROGRAM NAME:FOOD SAFETY

OBJECTIVES:

The Division of Environment Food Safety Program objective is to ensure that all food sold in the city of Cleveland is safe and wholesome for human consumption. This is achieved by inspecting food service operations (e.g., restaurants, vending machine locations, mobile and temporary food service operations) and retail food establishments (grocery stores and corner stores). All inspections are governed by the rules and regulations of the Ohio Uniform Food Safety Code Chapter 3717 of the Ohio Administrative Code, Chapter 3717 of the Ohio Revised Code related to food service operations and Chapter 3701-21 of the Ohio Administrative Code. In addition to inspecting FSO's and RFE's, the Public Health provides trainings to the general public such as Person-in-Charge and ServSafe courses designed to educate on practices that prevent the spread of foodborne illnesses. Public Health Sanitarians also acts as liaison with the Division of Health's Epidemiology section regarding foodborne disease outbreaks involving food service operations.

PROGRAM NAME:LEAD SAFE LIVING-HEALTHY HOMES

OBJECTIVES:

The Division of Environment Lead Safe Living-Healthy Homes Program objective is to reduce the incidence of lead poisoning in children who reside in the city of Cleveland. The Lead Safe Living-Healthy Homes Program provides lead awareness and education, public health lead investigations and case management to the parents and/or guardians of children who test positive for lead. The program addresses the needs of lead-poisoned children from birth through 72 months of age. The Lead Safe Living-Healthy Homes Program also assists family members, medical care providers and other community members to reduce and prevent lead poisoning. The program also promotes the national lead poisoning prevention guidelines set forth by the CDC.

PROGRAM NAME:PUBLIC SWIMMING POOLS, SPAS AND SPRAY GROUNDS

OBJECTIVES:

The Division of Environment Public Swimming Pools and Spray Ground Program objective is to ensure that all swimming pools, spas and spray grounds in the city of Cleveland are chemically safe and free of recreational waterborne illnesses. Recreational water illnesses are caused by germs you get by swallowing, breathing in mist form, or having contact with contaminated water. Public Health Sanitarians in this program inspect and provide technical assistance and training on the operation, maintenance, troubleshooting and evaluation of public swimming pools, serve as a resource for the general public relative to aquatic recreation issues, protection from disease transmission, personal safety, and complaint investigations.



PROGRAM NAME:SCHOOL ENVIRONMENTAL HEALTH AND SAFETY PROGRAM

OBJECTIVES:

The Division of Environment School Environmental Health and Safety Program objective is to improve the environmental health of Cleveland's schools through non-regulatory means. A growing body of research strongly supports the importance of school environmental health to both the educational success and overall health and well-being of school children and staff. "Poor environmental conditions can thwart academic progress by making it harder for students to concentrate, causing or exacerbating illness in students and staff, increasing absences and lost work days, and diverting school funds to pay for costly repair and remediation projects" (www.eli.org). Public Health Sanitarians in this program inspect all Public and Charter schools in the city of Cleveland utilizing the Ohio Department of Health School Environmental Health Inspection Guidance Documents.

PROGRAM NAME:SOLID AND INFECTIOUS WASTE DISPOSAL

OBJECTIVES:

The Division of Environment Hazardous, Solid and Infectious Waste Disposal objectives are to conduct solid and infectious waste inspections according to the Ohio EPA's regulation s and identify hazardous waste site s. The Division of Environment Hazardous, Solid and Infectious Waste Disposal include the licensing and inspection of facilities that handle solid and infectious wastes such as Sanitary Landfill, Industrial Landfill, Solid Transfer Facilities, Composting Facilities, Construction Demolition Debris Sites, Methane Gas Monitoring and all Solid Waste Facilities undergoing closure. The Program also inspects Infectious Waste Treatment Facilities (where infectious wastes are treated by chemical means, autoclaving, or incineration) and Generators of Infectious Waste Facilities (where infectious wastes are generally stored on-site.) These facilities are sub-divided into two groups - Large Generators (those generating more than 50 pounds in a month); and Small Generators (those generating less than 50 pounds in a month). Such facilities include and dentist offices, tattoo and body hospitals, doctor establishments, or other places that generate infectious waste as defined in the Ohio EPA regulations. This program also oversees the licensing and inspection of tattoo and body piercing establishments.

		Historic Data						
	Output Metric	2020	2021	2022				
1	Food Safety Inspections Completed	3,873	4,420	4,456				
2	Food Complaints Addressed	245	298	239				
3	Nuisance Complaints Received	3,306	6,006	5,035				
4	Other inspections completed (i.e. pools, laundromats, barbershops, tattoo parlors, etc.)	275	250	265				
5	Lead poisoning referrals addressed	219	287	239				



Expenditures

	 2020 Actual	 2021 Actual	 2022 Unaudited	 2023 Budget
Salaries and Wages				
Full Time Permanent	\$ 1,126,400	\$ 1,181,028	\$ 1,050,718	\$ 1,300,410
Longevity	6,975	5,875	6,775	7,675
Wage Settlements	2	1,694	_	_
Vacation Conversion	_	7,077	_	_
Separation Payments	20,084	7,213	47,136	15,000
Bonus Incentive	_	_	6,000	_
Overtime	11,069	14,933	16,181	15,000
	\$ 1,164,529	\$ 1,217,820	\$ 1,126,810	\$ 1,338,085
Benefits				
Hospitalization	\$ 221,695	\$ 187,416	\$ 211,342	\$ 278,059
Prescription	47,315	40,222	39,074	58,770
Dental	12,377	10,025	8,899	14,223
Vision Care	1,772	1,546	1,366	2,272
Public Employees Retire System	164,034	171,230	153,784	184,202
Fica-Medicare	16,049	17,199	15,961	18,968
Workers' Compensation	9,843	10,567	11,769	16,699
Life Insurance	937	896	829	1,333
Unemployment Compensation	_	_	4,770	3,500
Clothing Allowance	_	2,160	840	_
	\$ 474,022	\$ 441,261	\$ 448,634	\$ 578,026
Other Training & Professional Dues				
Travel	\$ 20	\$ _	\$ 1,018	\$ 2,000
Tuition & Registration Fees	1,500	2,609	2,092	2,000
Training	_	865	_	_
Mileage (Priv Auto) Trng Prps	_	_	4	1,000
Professional Dues & Subscript	1,659	2,911	1,471	4,500
	\$ 3,179	\$ 6,385	\$ 4,585	\$ 9,500
Contractual Services				
Professional Services	\$ _	\$ 210,196	\$ 194,237	\$ 222,960
COBRA-Medical Coverage	_	_	11	_
Mileage (Private Auto)	8,789	7,496	8,086	10,000
Security Services	24,699	_	_	_
Advertising And Public Notice	270	_	_	_
Parking In City Facilities	_	_	_	500
Property Rental	132,770	132,770	132,770	132,770
Other Contractual	58,979	34,554	13,193	26,090
	\$ 225,507	\$ 385,016	\$ 348,298	\$ 392,320



Expenditures (Continued)

		2020 Actual		2021 Actual		2022 Unaudited		2023 Budget
Materials & Supplies								
Postage	\$	356	\$	_	\$	_	\$	500
Computer Software		_		_		_		5,000
Purchase Of Tests		_		_		_		877
Chemical		_		_		_		4,000
Fire/Ems Apparatus Parts		_		3,000		_		_
Small Equipment		_		_		_		19,700
Other Supplies		2,071		2,559		_		500
Safety Equipment		_		_		227		_
Just In Time Office Supplies		236		86		3,734		1,700
	\$	2,663	\$	5,644	\$	3,961	\$	32,277
Maintenance								
Maintenance Contracts	\$	_	\$	_	\$	4,873	\$	18,100
Computer Software Maintenance		_		_		_		722
Car Washes		600		_		300		300
	\$	600	\$	_	\$	5,173	\$	19,122
Interdepart Service Charges								
Charges From Telephone Exch	\$	_	\$	24,498	\$	_	\$	24,498
Charges From Print & Repro		11,902		20,823		24,220		26,933
Charges From Central Storeroom		29		_		_		36
Charges From M.V.M.		2,677		2,670		1,921		5,817
	\$	14,608	\$	47,991	\$	26,142	\$	57,284
	\$	1,885,108	\$	2,104,117	\$	1,963,602	\$	2,426,614
Revenues								
		2020 Actual		2021 Actual		2022 Unaudited		2023 Budget
Charges For Services	\$	30,166	\$	27,430	\$	14,398	\$	15,000
Licenses & Permits		30,201		29,610		21,065		22,200
Miscellaneous		10,909		58,575		54		_
	_	71 276	_	115 (15	_	25 517	_	27.200

71,276 \$

115,615 \$

35,517 \$

37,200



No. of Employees			Salary Schedule				
Budget 2022	December 2022	Budget 2023	Position	Minimum	Maximum		
			ADMINISTRATORS & OFFICIALS				
1	1	1	Commissioner of Environment	42,758.15	162,333.54		
1	1	1	_				
			<u>PROFESSIONALS</u>				
1	1	1	Caseworker II	16.27	23.43		
1	0	0	Caseworker Supervisor	31,200.00	54,098.92		
1	1	1	Dist Supv Environmental HIth	31,200.00	71,484.50		
3	2	2	_				
			ADMINISTRATIVE SUPPORT				
1	1	1	Assistant Administrator	31,200.00	90,644.85		
2	2	2	Project Coordinator	31,200.00	99,702.63		
1	1	1	Program Manager	31,200.00	97,501.09		
1	0	0	Receptionist	15.61	16.82		
5	4	4	_				
			<u>TECHNICIAN</u>				
1	0	0	Chemist	21.44	31.15		
1	1	1	Data Conversion Operator	15.61	17.85		
1	1	1	Environmental Compliance Specialist II	16.35	31.74		
1	1	1	Environmental Compliance Specialist III	17.90	33.33		
6	3	3	Public Health Sanitarian I	17.96	21.89		
3	1	1	Public Health Sanitarian II	20.17	27.39		
2	2	2	Public Health Sanitarian III	27.50	28.73		
1	1	1	Public Health Sanitarian IV	29.30	35.32		
16	10	10	_				
		7	VACANT FULL TIME				
25	17	24	TOTAL FULL TIME				
25	17	24	TOTAL DIVISION				

231

DIVISION OF AIR QUALITY

David Hearne, Commissioner

Mission Statement

We are a public health agency continuously improving air quality through citizen engagement and accountable, data-driven regulation of air pollution sources.

Since 1882, the Cleveland Division of Air Quality (CDAQ) has used state of the art approaches to protect the health of greater Clevelanders. CDAQ helps citizens improve the air quality of their region, City, neighborhood, and homes. Through analysis, education, and outreach, we empower our community to breathe easier. CDAQ also serves as Ohio EPA's delegated Local Air Agency for all of Cuyahoga County. CDAQ issues city air pollution permits under the Codified Ordinances of the City of Cleveland, and develops state air pollution control permits on behalf of Ohio EPA. Through facility inspections and investigation of citizen complaints, CDAQ ensures that regulated commercial and industrial sources are in compliance with their permits and any other conditions or requirements specified in Federal, State and local regulations. CDAQ installs, operates, and maintains air quality monitoring equipment, and reports resultant data to Ohio EPA, for ambient levels of criteria air pollutants throughout the Greater Cleveland area, including all of Cuyahoga County, as a component of the statewide monitoring network.

- Some of the many activities of the Division include:
 - Engaging our community to resolve air quality concerns.
 - Inspecting air pollution sources to determine compliance.
 - Investigating citizen air quality complaints.
 - Inspecting demolition sites and renovation projects for compliance with the Asbestos National Emission Standards for Hazardous Air Pollutants.
 - Pursuing appropriate enforcement actions for discovered violations.
 - Operating ambient air quality and special air monitoring equipment 365 days a year.
 - Preparing permits that clearly document air pollution requirements.
 - Providing air quality perspective and expertise for illegal dumping, hazardous waste, and Environmental Crimes Task Force investigations.
 - Witnessing facility stack emissions tests and reviewing the test reports.
 - Providing air quality and pollution prevention information to citizens and community organizations through a range of outreach activities.
 - Supporting programs and initiatives that improve air pollution control throughout the State of Ohio and the United States.



DIVISION OF AIR QUALITY

	Outrout Martin	Historic Data							
	Output Metric	2020	2021	2022					
1	Inspections Performed	134	134	144					
2	Complaints Investigated	364	363	298					
3	Permits Completed	135	165	172					
4	Outreach Events/Presentation	28	49	86					

233

DIVISION OF AIR QUALITY

Expenditures

·	 2020 Actual		2021 Actual	 2022 Unaudited	 2023 Budget
Salaries and Wages					
Full Time Permanent	\$ 338,542	\$	323,917	\$ 311,747	\$ 441,820
Longevity	875		700	700	700
Separation Payments	10,658		_	5,840	7,500
Bonus Incentive	_		_	5,000	_
Overtime	1,908		1,651	139	17,000
	\$ 351,982	\$	326,268	\$ 323,426	\$ 467,020
Benefits					
Hospitalization	\$ 66,402	\$	60,751	\$ 73,746	\$ 74,084
Prescription	14,149		12,625	9,591	15,852
Dental	3,379		3,297	2,663	3,972
Vision Care	568		536	415	648
Public Employees Retire System	47,682		46,953	43,753	62,052
Fica-Medicare	4,846		4,498	4,508	6,408
Workers' Compensation	3,933		3,058	16,442	3,184
Life Insurance	273		229	228	340
Clothing Allowance	400		400	400	1,500
	\$ 141,634	\$	132,348	\$ 151,745	\$ 168,040
Other Training & Professional Dues					
Travel	\$ (56)	\$	_	\$ 5,846	\$ 5,750
Tuition & Registration Fees	_		12,634	1,575	5,750
Mileage (Priv Auto) Trng Prps	_		48	_	1,000
Professional Dues & Subscript	6,873		242	75	500
	\$ 6,817	\$	12,924	\$ 7,496	\$ 13,000
Contractual Services					
Professional Services	\$ _	\$	_	\$ _	\$ 1,800
Mileage (Private Auto)	_		52	_	_
Participation Fee	_		2,655	6,996	7,500
Property Rental	80,245		77,063	74,741	132,770
Local Match-Grant Programs	 276,100		276,100	 276,100	 276,100
	\$ 356,345	\$	355,869	\$ 357,837	\$ 418,170
Materials & Supplies		,		156	
Postage	\$ _	\$	_	\$ 156	\$ _
Computer Supplies	963		_	_	_
Computer Hardware	9,088		_	_	_
Computer Software	875		755	_	1,200
Clothing	3,835		_	_	2,500
Small Equipment	_		2,819	2,814	5,000
Shop Supplies	_		166	_	_



DIVISION OF AIR QUALITY

Expenditures (Continued)

	 2020 Actual	 2021 Actual	ι	2022 Jnaudited	 2023 Budget
Other Supplies	_	_		10,005	_
Special Events Supplies	3,750	6,110		13,309	7,300
Just In Time Office Supplies	_	165		104	_
	\$ 18,511	\$ 10,014	\$	26,389	\$ 16,000
Interdepart Service Charges					
Charges From Telephone Exch	\$ _	\$ 26,371	\$	_	\$ 26,371
Charges From Print & Repro	1,110	995		1,520	1,690
	\$ 1,110	\$ 27,366	\$	1,520	\$ 28,061
Expenditure Recovery					
Expenditure Recovery	\$ _	\$ _	\$	330	\$ _
	\$ _	\$ _	\$	330	\$ _
	\$ 876,400	\$ 864,789	\$	868,743	\$ 1,110,291

Revenues

	 2020 Actual	 2021 Actual	 2022 Unaudited	 2023 Budget
Charges For Services	\$ 138,722	\$ 147,539	\$ 133,357	\$ 135,000
Miscellaneous	3,933	26,943	23,214	_
	\$ 142,655	\$ 174,482	\$ 156,571	\$ 135,000



DIVISION OF AIR QUALITY

	No. of Employees			Salary S	chedule
Budget 2022	December 2022	Budget 2023	Position	Minimum	Maximum
			ADMINISTRATORS & OFFICIALS		
1	1	1	Chief of Air Pollution Outreach	34,008.00	88,199.53
1	1	1	Commissioner of Air Quality	42,758.15	162,333.54
1	1	1	Environmental Prgm Manager	45,000.00	102,728.12
2	2	2	Health Outreach Specialist	34,008.00	57,915.45
5	5	5	_		
			<u>TECHNICIAN</u>		
2	1	1	Env Enforcement Specialist I	15.00	28.06
1	0	0	Indoor Air Quality Specialist	34,008.00	57,915.45
3	1	1	_		
		2	VACANT FULL TIME		
8	6	8	TOTAL FULL TIME		
			=		
8	6	8	TOTAL DIV OF AIR QUALITY		



Lita Wills, Commissioner

Mission Statement

The mission of the newly created Division of Health Equity and Social Justice will be to improve the health outcomes and the overall quality of life for our most disadvantaged populations in order to create thriving neighborhoods and a thriving city.

The City of Cleveland believes that social justice serves as the lens through which we must examine the quality of health and well-being of those who have been impacted the most by systemic challenges that serve as chronic impediments to growth and success. The root causes of many health threats are notably linked to the social determinants of health and the overall conditions that shape a person's opportunity to thrive and achieve their full potential regardless of race, ethnicity, social/economic status, etc. Improving health outcomes and the overall quality of life are essential steps in creating thriving neighborhoods and a thriving city.

A critical part of ensuring that all people are able to attain positive health outcomes is to identify and eliminate the patterns of systematic disadvantage that thwart the well-being of marginalized populations. Such an effort requires a strategic and comprehensive methodology. The magnitude and the intricate nature of this type of endeavor warrants the development of the appropriate infrastructure required to create, advance and sustain the complex, fundamental changes that are required to ensure all City of Cleveland residents are able to thrive and live quality lives. Recognizing this created a new organizational structure specifically designed to support the advancement of this effort-the Division of Health Equity and Social Justice, a division within the Cleveland Department of Public Health.

The key priorities that will be advanced through this new Division will include, but are not limited to, the following:

- Identify the behavioral, cultural, social, environmental, racial and organizational determinants that promote or compromise health in disadvantaged groups; and identify/implement evidence-based strategies to address identified challenges and promote health equity and social justice.
- Improve health outcomes and overall quality of life for disadvantaged populations.

PROGRAM NAME: MENTAL HEALTH AND SUBSTANCE USE

OBJECTIVES: To offer help and guidance to those citizens suffering from mental health or

chemical dependency problems, and to support initiatives that address

substance use prevention and mental health promotion.

ACTIVITIES: Provide counseling and prevention activities for adults, youth, individuals,

families and groups in the area of alcoholism and substance use. Promote

initiatives that address mental health and wellbeing.

PROGRAM NAME: MOMSFIRST

OBJECTIVES: To reduce racial disparities in infant mortality and poor birth outcomes

experienced by African Americans in the City of Cleveland.

ACTIVITIES:

Provide Outreach, Case Management, Health Education, Inter-conceptual Care Services, and Perinatal Depression Screening and Referral through home visits to attain reductions in disparities.

PROGRAM NAME: OFFICE OF HIV/AIDS SERVICES

OBJECTIVES:

To respond to the HIV/AIDS epidemic in Cleveland and Cuyahoga County. To provide regional leadership, planning and advocacy on HIV/AIDS issues; monitor and fund HIV/AIDS programs; provide resource development assistance; and serve as a model in the provision of direct HIV/AIDS services to specific underserved populations.

ACTIVITIES:

Disseminate epidemiological reports and other related information on affected communities. raise public awareness through media, community planning and meetings. Provide advocacy to ensure sufficient funding provided to the region. Provide assistance to agencies in continuous development of programs. Serve on all funding advisory groups. Obtain additional resources for care and services for hiv prevention. Prevent the spread of hiv/aids by maximizing health and social outcomes, and coordinating network with other social service agencies to expand efforts. Establish models of service delivery.

PROGRAM NAME: OFFICE OF MINORITY HEALTH

OBJECTIVES:

To provide leadership to reduce health inequities in minority communities of

Cleveland.

ACTIVITIES:

Inform and educate citizens and professionals about significant minority health and health care issues. Provide technical assistance for program; planning and evaluation related to minority health issues. Monitor and report the health status and outcomes of minority clevelanders. Coordinates of community health efforts affecting cleveland minority populations. Leads community engagement and policy efforts and partnerships related to minority health issues.

INITIATIVES AND PARTNERSHIPS

RAPHC-COALITION: The HESJ Division serves as a conduit between the City of Cleveland and the Racism as a Public Health Crisis Coalition. A public-private partnership between the City of Cleveland and the Cleveland community, established by **Resolution No. 296-2020.** RAPHC-C is a coalition that was formed to develop a framework or strategic plan to address racism and its impacts in the city of Cleveland. The goal of the RAPHC-Coalition is to identify where racism is operating in policy, process and practice and to develop innovative solutions to address it.



	0.1.1.00.1.5	Historic Data							
	Output Metric	2020	2021	2022					
1	MomsFirst number of new participants (mothers)	466	347	308					
2	MomsFirst number of new participants (fathers)	31	22	16					
3	MomsFirst number of face-to-face visits	3,403	1,881	3,361					
4	Number of HOPWA clients receiving rental or mortgage assistance	408	718	507					
5	Number of HOPWA clients receiving nutrition, transportation, or other assistance	918	7,291	1,344					

239

HEALTH EQUITY AND SOCIAL JUSTICE

Expenditures

		2020 ctual		2021 Actual		2022 Unaudited		2023 Budget
Salaries and Wages								
Full Time Permanent	\$	_	\$	38,600	\$	117,942	\$	791,527
Longevity		_		_		_		1,575
Separation Payments		_		_		_		8,000
Bonus Incentive		_		_		1,000		_
Overtime								3,000
	\$	_	\$	38,600	\$	118,942	\$	804,102
Benefits	,			F 406		52.402		175 770
Hospitalization	\$	_	\$	5,406	\$	53,493	\$	175,778
Prescription		_		1,152		3,148		37,383
Dental		_		301		770		9,485
Vision Care		_		37		91		1,234
Public Employees Retire System		_		4,864		16,512		110,799
Fica-Medicare		_		543		1,682		11,460
Workers' Compensation		_		620		1,762		1,169
Life Insurance		_		7		48		677
Unemployment Compensation		_		_		_		2,000
	\$	_	\$	12,931	\$	77,507	\$	349,985
Other Training & Professional Dues								
Travel	\$	_	\$	_	\$	_	\$	4,000
Tuition & Registration Fees		_		_		125		4,000
Professional Dues & Subscript								3,000
	\$	_	\$	_	\$	125	\$	11,000
Contractual Services	,		,	200.000	,	T 000	÷	220.000
Professional Services	\$	_	\$	200,000	\$	5,000	\$	230,000
Mileage (Private Auto)		_		_		_		1,000
Property Rental		_		_		31,248		31,248
Other Contractual					_		_	561,864
Materials & Supplies	\$	_	\$	200,000	\$	36,248	Ş	824,112
Computer Hardware	\$	_	\$	_	\$	_	\$	5,000
Computer Software	•	_	•	_	•	_	•	5,000
Purchase Of Tests		_		_		_		2,000
Just In Time Office Supplies		_		_		665		5,200
222 Time office supplies	\$		\$		\$	665	\$	17,200



Expenditures (Continued)

	2020 Actual	 2021 Actual	u	2022 Inaudited	 2023 Budget
Interdepart Service Charges					
Charges From Telephone Exch	\$ _	\$ _	\$	_	\$ 40,000
Charges From Print & Repro	_	_		250	28,278
Charges From Central Storeroom	_	_		_	500
	\$ _	\$ _	\$	250	\$ 68,778
	\$ 	\$ 251,531	\$	233,737	\$ 2,075,177

	No. of Employees			Salary S	chedule
Budget 2022	December 2022	Budget 2023	Position	Minimum	Maximum
			ADMINISTRATORS & OFFICIALS		
1	1	1	Commissioner of Health/HESJ	45,021.46	172,574.63
1	1	1	_		
			<u>PROFESSIONALS</u>		
1	0	0	Data Base Coordinator	31,200.00	93,645.35
1	0	0	Policy Research Analyst	31,200.00	80,045.85
1	0	0	Project Coordinator	31,200.00	99,702.63
3	0	0	_		
		10	VACANT FULL TIME		
4	1	11	TOTAL FULL TIME		
	= ===================================		■		
4	1	11	TOTAL DIVISION		

Karrie D. Howard, Director

Mission Statement

To provide executive oversight of all activities of the Department of Public Safety including the development of policy, coordination of resources, organizing, budgeting, and the development and implementation of staffing plans for the Divisions of the Department; act as a liaison between the Divisions and Cleveland City Council; and ensure fiscal responsibility for the Department.

The Cleveland Department of Public Safety, consisting of the Divisions of Police; Fire, Emergency Medical Service; Animal Care & Control; Corrections; the Office of Professional Standards; the Civilian Police Review Board; Office of Emergency Management; and Information Technology, works diligently to facilitate and preserve a safe city for those who live, work and play in the City of Cleveland. The Department is supported by team-members who engage in the good works of General Administration, Grant Management, and other additional functions.

Since 2020 the Department of Public Safety has been presented with unprecedented challenges. Faced with remnants of the COVID-19 pandemic the Divisions of Public Safety have functioned with staffing and economic challenges. The Department of Public Safety as a whole has and will continue to work diligently to provide high-quality services to the City. A modern role of Public Safety requires an ever evolving review of operations, policy, accountability, and effectiveness.

The Department of Public Safety looks forward to increased and responsible community engagement; accountability of its members; a robust recruitment plan endeavor to attract applicants from broad sections of the Greater Cleveland Community; a renewed focus on Wellness programs designed for Public Safety Responders; and piloting of the Public Safety Ambassador Program, which will begin a pipeline to careers in public safety and increase community engagement. In addition The Department will also work to acknowledge the extraordinary work of members of the Public Safety team. All of this, will be accomplished through a holistic focus on Public Safety operations, while improving its efficiency and effectiveness.

During 2022, Department of Public Safety aggressively sought grant funding and other supplemental funding to offset costs of operations, which are generally directly incurred by our citizens. These grants and other supplemental state and federal funding sources assists with staffing and equipping our first responders, thereby improving the quality of safety in the City of Cleveland. We will continue this vigilance throughout 2023.

Increased incorporation of technology into the operation and mission of Public Safety will be key to success moving forward. We will work to seek out innovative and helpful technology to improve networks and telecommunications systems.

PROGRAM NAME:GENERAL ADMINISTRATION

OBJECTIVES: To evaluate Department-wide operations, develop and implement necessary

policies to sustain and evolve Department operations.

ACTIVITIES: Provide direction and oversight of the operating Departmental divisions;

research, develop, and update policies; maintain ethical and responsible fiscal control; and coordinate efficient and effective personnel support.



PROGRAM NAME:OFFICE OF EMERGENCY MANAGEMENT

OBJECTIVES: To assist first responders, City employees and the general public in

preventing, planning for, protecting against, responding to and recovering

from disasters and major events, natural or otherwise.

ACTIVITIES: Maintaining and staffing the City's Emergency Operations Center,

developing the City's disaster response plans and annexes, coordinating Incident Management training programs for employees and others, coordinating and training various Community Emergency Response Reams

(CERT).

PROGRAM NAME:OFFICE OF INFORMATION TECHNOLOGY

OBJECTIVES: To maintain and provide technical support for all Public Safety IT needs and

projects such as the 911 Computer Aided Dispatch System (CAD), the Police Records management System (RMS), all radio telecommunications, and all

mobile and security-related infrastructure and equipment.

ACTIVITIES: Maintaining and providing technical and logistical support for all technology

needs of the Department of Public Safety; serving as project sponsor and project manager for new technology projects such as the wireless video surveillance camera system, Automated License Plate Reader System

(APR), and record management systems.

PROGRAM NAME:OFFICE OF INTEGRITY CONTROL, COMPLIANCE, AND EMPLOYEE ACCOUNTABILITY

OBJECTIVES: Review, track, and investigate complaints regarding the Division of Fire and

the Division of EMS, including, but not limited to internal and external complaints, alleged or possible administrative violations, and alleged or possible criminal related conduct/activity. The Department of Human Resources will continue to investigate allegations of sexual harassment,

workplace violence, and EEO related matters.

ACTIVITIES: On-going and random audits of division payroll, record, inventory, and other

administrative activity. Inspections of division facilities and operations in conjunction with the division chain of command. Monitor division compliance with regulatory agencies, including but not limited to licensing and certifications. Any other duties as assigned by the Director of Public

Safety.



Expenditures

·		2020 Actual		2021 Actual		2022 Unaudited		2023 Budget
Salaries and Wages								
Full Time Permanent	\$	2,750,875	\$	2,560,661	\$	2,482,743	\$	3,406,454
Part-Time Permanent		_		_		_		234,000
Longevity		12,275		11,675		10,325		11,500
Wage Settlements		445		_		_		_
Vacation Conversion		_		40,956		_		_
Separation Payments		108,589		76,938		101,180		90,000
Bonus Incentive		_		_		33,000		_
Overtime		29,668		17,373		47,976		20,000
	\$	2,901,852	\$	2,707,604	\$	2,675,224	\$	3,761,954
Benefits								
Hospitalization	\$	463,477	\$	396,838	\$	410,107	\$	681,850
Prescription		96,262		83,235		90,238		143,412
Dental		24,796		22,451		20,226		38,072
Vision Care		3,391		3,322		3,003		5,916
Public Employees Retire System		388,085		379,386		352,293		503,590
Fica-Medicare		40,196		37,499		37,562		53,460
Workers' Compensation		25,316		24,131		30,028		26,204
Life Insurance		1,711		1,565		1,454		3,073
	\$	1,043,234	\$	948,427	\$	944,912	\$	1,455,577
Other Training & Professional Dues								
Travel	\$	599	\$	8,048	\$	10,041	\$	60,000
Tuition & Registration Fees		_		1,195		3,337		155,000
Professional Dues & Subscript		957		593		2,280		1,000
	\$	1,556	\$	9,836	\$	15,658	\$	216,000
Utilities		246						
Brokered Gas Supply	\$	246	\$	_	\$	_	\$	_
Gas		2,117		17,031		20,525		23,597
Electricity - Cpp		224		220		234		326
Electricity - Other		2,737		7,938		4,862		10,691
Steam		72,962		70,050		74,673		90,000
	\$	78,286	\$	95,240	\$	100,293	\$	124,614
Contractual Services	خ	10.076	ċ	4 222	ċ	10 027	Ļ	F 000
Professional Services	\$	19,076	\$	4,333	\$	10,827	\$	5,000
Court Reporter		57		_		_		2.500
Advertising And Public Notice				-		-		2,500
Parking In City Facilities		5,544		7,196		10,724		8,000
Property Rental		189,600		196,350		203,100		210,100
Other Contractual		16,445		50,068		43,318		165,000



Expenditures (Continued)

	 2020 Actual	 2021 Actual	 2022 Unaudited	 2023 Budget
County Aud & Treas Coll Fee	9	3	58	_
	\$ 230,731	\$ 257,950	\$ 268,026	\$ 390,600
Materials & Supplies				
Office Supplies	\$ 75	\$ 1,872	\$ 1,174	\$ 2,500
Postage	_	_	_	350
Computer Supplies	_	_	87	_
Computer Hardware	5,741	4,749	975	8,000
Clothing	_	_	_	30,500
Small Equipment	1,443	889	_	2,000
Office Furniture & Equipment	_	791	_	_
Food	_	7,902	_	5,000
Printed Materials	_	_	_	50,000
Other Supplies	_	_	_	180,315
Just In Time Office Supplies	2,186	3,905	3,305	5,000
	\$ 9,444	\$ 20,107	\$ 5,541	\$ 283,665
Maintenance	-		-	•
Maintenance Contracts	\$ 1,021,961	\$ 1,191,295	\$ 1,457,972	\$ 1,500,015
Computer Hardware Maintenance	316,276	127,662	335,381	773,971
Computer Software Maintenance	_	231,667	_	_
Maintenance Building	2,286	3,319	20,584	_
	\$ 1,340,523	\$ 1,553,943	\$ 1,813,938	\$ 2,273,986
Interdepart Service Charges				
Charges From Telephone Exch	\$ 562,121	\$ 616,433	\$ 299,848	\$ 352,744
Charges From Print & Repro	22,704	23,997	27,997	31,133
Charges From Central Storeroom	2,655	5,274	6,153	8,118
	\$ 587,480	\$ 645,704	\$ 333,998	\$ 391,995
Capital Outlay				
Transfer To Capital Project	\$ 	\$ 30,000	\$ 	\$
	\$ 	\$ 30,000	\$ 	\$
	\$ 6,193,106	\$ 6,268,811	\$ 6,157,591	\$ 8,898,391
Revenues				
	 2020 Actual	 2021 Actual	 2022 Unaudited	 2023 Budget
Charges For Services	\$ 3,386	\$ 9,539	\$ 1,830	\$ 9,000
Fines, Forfeitures & Settlements	800	603	5,899	2,000
Miscellaneous	33,412	194,062	194	5,000
	\$ 	\$ 204,203	\$ 7,923	\$ 16,000



No. of Employees Budget December		Budget		Salary Schedule		
2022	2022	2023	Position	Minimum	Maximum	
			ADMINISTRATORS & OFFICIALS			
1	1	1	Director of Public Safety	50,795.81	204,022.08	
0	1	1	Labor Relations Manager	31,200.00	132,501.95	
2	2	2	Public Safety IT Manager	65,000.00	123,264.6	
3	4	4	_			
			ADMINISTRATIVE SUPPORT			
3	3	3	Principal Clerk	17.01	27.5	
1	0	0	Senior Clerk	15.61	19.2	
4	3	3	_			
			PROFESSIONALS			
7	6	6	Administrative Manager	31,200.00	154,629.4	
1	1	1	Administrative Officer	31,200.00	63,579.7	
2	1	1	Assistant Administrator	31,200.00	90,644.8	
1	1	1	Budget Administrator	31,200.00	124,755.8	
1	1	1	Budget Analyst	31,200.00	69,316.65	
1	1	1	Executive Commission Public Safety Project - Grants	36,590.39	167,609.0	
3	2	2	Executive Commissioner of Public Safety - Operations	36,590.39	167,609.0	
1	1	1	Fiscal Manager	31,200.00	104,654.9	
1	0	0	Grant Administrator	31,200.00	88,520.9	
4	4	4	Network Analyst II	31,200.00	115,032.2	
3	3	3	Payroll Specialist	31,200.00	69,316.6	
2	2	2	Personnel Administrator	31,200.00	91,088.4	
1	1	1	Police Stress Consultant	75,000.00	142,280.1	
2	1	1	Project Coordinator	31,200.00	99,702.6	
1	1	1	Project Director	31,200.00	88,646.9	
3	3	3	Software Analyst	45,000.00	102,728.1	
1	1	1	Systems Analyst	31,200.00	70,429.9	
35	30	30	_			
			TECHNICIAN			
1	0	0	Computer Operator	15.00	27.0	
1	0	0	_			



No. of Employees		5		Salary Schedule			
Budget 2022	et December Budget		Position	Minimum	Maximum		
			NON EEO REPORTING				
1	0	0	Emergency Mgt Planner	36,000.00	95,976.90		
1	1	1	Manager of Public Safety Office QC	31,200.00	102,869.97		
2	1	1					
		7	VACANT FULL TIME				
45	38	45	TOTAL FULL TIME				
			PART TIME				
		12	VACANT PART TIME				
0	0	12	TOTAL PART TIME				
45	38	57	TOTAL DIVISION				

247

DIVISION OF POLICE

Dornat A. Drummond, Chief

Mission Statement

The mission of the Cleveland Division of Police is to serve as guardians of the Cleveland community. Guided by the Constitution, we shall enforce the law, maintain order, and protect the lives, property, and rights of all people. We shall carry out our duties with a reverence for human life and in partnership with members of the community through professionalism, respect, integrity, dedication and excellence in policing.

The highest priority of the Division of Police is providing basic police services to the community. The Division is organized into three main functional operations in order to deliver these services in the most efficient and cost effective manner possible.

Administrative Operations provides the necessary support services that enable Field Operations and Homeland Special Operations to function as effectively as possible. Administrative Operations provides warrant, subpoena, and property processing; radio and telephone communications; management of information and human resources. Additional functions include the reporting and recording of crimes and incidents and the continued development of the Division through planning and training of all personnel.

Field Operations provides response to citizen calls for assistance through uniformed patrol activities in five districts and interacts with citizens via community programs, Community Relations, and the Auxiliary Police. The District support sections assist uniformed patrol efforts through the investigation of major offenses, concentrated enforcement action on specific complaints and crime pattern analysis. The Bureau of Traffic provides crowd control and traffic control at major events and investigates serious traffic accidents. Quality of life issues are addressed by the Community Services Unit.

Homeland Special Operations is composed of three main sections which provide a variety of investigative, technical, and preventative services along with establishing security initiatives. Investigations are completed by detective bureaus that specialize in specific crimes such as homicides, sex crimes, and domestic violence. Support units such as SWAT handle volatile situations where specialized training is required. Technical support provides forensic and crime scene analysis as well as photographic and lab services. Homeland Services prevents, responds, and investigates terror activities in our City and the Greater Cleveland area by securing our airports, analyzing crime data for future preventive crime and terrorist trends. Homeland Services coordinates and shares law enforcement intelligence with local, state, and federal law enforcement agencies.

PROGRAM NAME: ADMINISTRATIVE OPERATIONS

OBJECTIVES: Provide all necessary support activities for the Field Operations and

Homeland Security Operations.

ACTIVITIES: Establish operating policies and procedures for the Division of Police.

Prepare and manage the operating and capital budgets for the Division of Police. Recruit, hire and train both uniform and civilian employees. Record and maintain payroll and personnel records. Collect and record all criminal incident reports. Handle open record requests. Operate and maintain radio and telephone communications. Oversee the storage of recovered,

confiscated, and forfeited property and vehicles.



PROGRAM NAME:FIELD OPERATIONS

OBJECTIVES:

To provide against loss of life, bodily injury, and property loss, and to empower the community and Divisional personnel in their combined efforts to reduce crime with an emphasis on joint planning, evaluation and operations. To reduce traffic accidents in the community and provide safer conditions for motorists, pedestrians, and citizens using public streets within the City of Cleveland.

ACTIVITIES:

Investigate all major offenses against persons and property. Provide Patrol and Community Based Policing activities. Participate with citizens on Community Relations Committees, the Auxiliary Police Program, crime prevention fairs, Night Out Against Crime, the Task Force on Violent Crime, and similar projects in response to community needs. Develop close working relationships with residents by interacting while on patrol and attending community functions.

Provide neighborhood patrols to areas that could benefit from close on-going interaction between the police and the community. Participate in community services programs which aggressively investigates and focuses on deterring crimes that occur on the streets in highly populated, distressed neighborhoods. Conduct DARE programs, Child Accident Prevention Programs, Crime Watch Training, and other programs in response to the needs of the community. Alleviate traffic congestion, restore normal traffic flow, and provide traffic and crowd control at special events. Respond to scenes of traffic accidents and prepare traffic reports.

PROGRAM NAME:HOMELAND SPECIAL OPERATIONS

OBJECTIVES:

To target the perpetrators of specific crimes such as financial crimes, homicides, sexual assaults, drug trafficking, threats and criminal actions against the security of our city for arrest and prosecution.

ACTIVITIES:

Aggressively investigate crimes that occur in the City of Cleveland. Conduct enforcement activities against specific crimes within a target neighborhood using decoy surveillance or search operations based upon crime analysis and trends. Maintain contact with and enlist the assistance of community leaders and residents to identify those responsible for neighborhood criminal activity. Perform crisis intervention; handle hostage negotiations and other highly dangerous and volatile situations where specialized training or equipment is required. Provide support to district operations in improving the quality of life in neighborhoods through the enforcement of drug laws and by suppressing juvenile crime. Detect offenders through criminal processing and the use of the Automated Fingerprint Identification System (AFIS) and the use of firearms through the National Integrated Ballistic Imaging Network (NIBIN). Establish homeland security initiatives within the City of Cleveland and the Greater Cleveland area. Prevent, respond, and investigate terrorist activities in our city and the Greater Cleveland area. Provide security and patrols of Cleveland Hopkins International Airport, Cleveland City Hall, and the borders of the city. Participate in law enforcement partnerships with federal agencies in an effort to combat drugs, conduct gang activity investigations, arrest violent fugitives, identify sexual predators, and control illegal firearms.

	Outrout Matria		Historic Data	
	Output Metric	2020	2021	2022
1	# Criminal Homicides	180	170	N/A**
2	# Guns Confiscated	914	1,305	N/A**
3	# Drugs Confiscated and Seized Cases (This metric is similar to Drug Property)	2,162	2,573	N/A**
4	# Drugs Confiscated/Seized Property Item (This metric is similar to Drug Cases)	4,190	5,514	N/A**
5	# Calls Dispatched	320,074	312,312	N/A**
6	# Tickets	31,623	36,507	N/A**

^{**} Note: Please see the Police 2022 annual report.



Expenditures

·		2020 Actual		2021 Actual		2022 Unaudited		2023 Budget
Salaries and Wages								
Full Time Permanent	\$	9,857,167	\$	10,341,843	\$	9,131,340	\$	10,511,119
Seasonal		_		41		_		_
Military Leave		175,629		181,815		191,847		100,000
Part-Time Permanent		338,036		231,795		147,413		419,390
Student Trainees		1,326,685		1,725,382		1,201,526		2,200,000
School Guards		714,412		652,179		879,225		1,425,000
Uniformed Personnel		105,393,695		99,975,647		98,270,541		108,919,110
Uniformed Overtime		14,675,031		18,310,546		22,068,556		13,000,000
Longevity		791,000		750,000		695,800		671,600
Wage Settlements		113,233		1,581		115,489		_
Vacation Conversion		_		11,962		_		_
Separation Payments		5,033,420		6,101,765		6,051,004		5,000,000
Bonus Incentive		_		_		28,000		_
Overtime		1,665,301		1,895,700		2,015,446		1,700,000
Deferred Overtime Payments		567,519		566,947		567,221		600,000
	\$	140,651,129	\$	140,747,201	\$	141,363,407	\$	144,546,219
Benefits								
Hospitalization	\$	20,003,544	\$	18,633,791	\$	18,524,599	\$	19,126,284
Prescription		4,156,894		3,887,513		3,705,332		3,995,138
Dental		1,059,923		967,141		854,685		1,048,691
Vision Care		155,298		155,821		132,506		170,176
Public Employees Retire System		1,838,212		1,843,303		1,715,176		1,806,847
Police & Firemens Disab & Pens		24,661,698		23,556,757		23,849,744		23,946,760
Fica-Medicare		2,002,370		2,006,407		2,014,088		2,102,986
Workers' Compensation		1,376,415		3,430,877		3,507,623		2,797,261
Life Insurance		80,261		75,746		69,919		92,790
Unemployment Compensation		53,793		12,057		58,963		60,000
Clothing Allowance		710,034		663,993		540,802		627,150
Clothing Maintenance		1,250,492		1,240,000		1,127,142		1,217,350
	\$	57,348,935	\$	56,473,406	\$	56,100,578	\$	56,991,433
Other Training & Professional Dues	.	0.501	,	10.611	÷	122 (42	٠.	200.000
Travel	\$	9,501	\$	19,611	\$	133,642	\$	200,000
Tuition & Registration Fees		11,581		23,157		31,260		20,000
Professional Dues & Subscript	\$	4,429 25,511	\$	3,213 45,981	\$	5,780 170,682	<u> </u>	5,000 225,000
Utilities	ş	23,3 I I	ş	43,701	Ţ	170,002	ş	223,000
Brokered Gas Supply	\$	44,431	\$	58,699	\$	103,662	\$	106,254
Gas		31,994		33,439		40,851		66,282

251

DIVISION OF POLICE

Expenditures (Continued)

• , , ,	 2020 Actual	 2021 Actual	 2022 Unaudited	 2023 Budget
Electricity - Cpp	1,250,057	1,185,346	1,102,163	1,343,344
Electricity - Other	75,723	72,339	71,114	98,468
Steam	124,434	101,715	76,957	113,925
	\$ 1,526,639	\$ 1,451,538	\$ 1,394,747	\$ 1,728,273
Contractual Services				
Professional Services	\$ 608,837	\$ 566,450	\$ 530,083	\$ 845,500
Court Reporter	5,268	33,178	21,674	30,000
Referee Services	49,869	44,383	40,948	50,000
Mileage (Private Auto)	_	_	_	3,000
Janitorial Services	575	_	_	_
Medical Services	2,723	_	2,063	10,000
Advertising And Public Notice	899	1,624	1,301	12,000
Parking In City Facilities	67,167	116,021	107,883	120,000
Insurance And Official Bonds	1,758	_	1,782	_
Property Rental	66,158	62,025	66,477	65,000
Towing	290,000	235,000	223,238	250,000
Other Contractual	30,743	92,211	69,968	100,000
Refunds & Miscellaneous	_	250	_	_
Local Match-Grant Programs	517,962	39,475	147,708	132,206
	\$ 1,641,960	\$ 1,190,617	\$ 1,213,124	\$ 1,617,706
Materials & Supplies				
Office Supplies	\$ 8,997	\$ 4,983	\$ 4,815	\$ 10,000
Postage	813	787	2,037	6,000
Computer Supplies	2,118	_	_	_
Computer Hardware	_	106,422	38,296	50,000
Computer Software	47,217	8,564	1,235	30,000
Fuel	20,037	68,607	89,441	75,000
Clothing	59,255	143,733	24,330	285,000
Hardware & Small Tools	1,815	19,923	71,191	75,000
Small Equipment	146,182	120,388	56,859	80,000
Office Furniture & Equipment	4,332	12,556	53,482	15,000
Ammunition	164,700	209,651	281,702	250,000
Hygiene And Cleaning Supplies	7,866	7,319	6,000	10,000
Lumber, Glass, And Drywall	996	4,233	_	2,000
Medical Supplies	12,899	1,760	1,376	8,000
Food	10,706	14,774	66	15,000
Laboratory Supplies	47,092	11,000	10,016	15,000
Photographic Supplies	27,808	24,574	12,931	40,000
· J · F · · · · · F F · · · ·	,		· -, ·	,

Expenditures (Continued)

		2020 Actual		2021 Actual		2022 Unaudited		2023 Budget
Medical Equipment		1,598		_		_		_
Paper And Other Printing Suppl		_		_		115		_
Printed Materials		12,240		34,657		9,751		15,000
Other Supplies		142,085		129,700		209,289		110,000
Safety Equipment		23,986		5,257		_		_
Batteries		_		_		_		1,000
Just In Time Office Supplies		63,766		45,115		36,855		55,000
Misc Maintenance Supplies		314		_		_		3,000
	\$	806,819	\$	974,004	\$	909,789	\$	1,150,000
Maintenance								
Maintenance Office Equipment	\$	320	\$	_	\$	826	\$	2,000
Maintenance Contracts		1,009,646		107,956		1,206,208		1,887,784
Computer Hardware Maintenance		12,620		_		_		_
Computer Software Maintenance		39,840		129,017		177,459		_
Maintenance Machinery & Tools		_		_		_		2,000
Maintenance Vehicles		_		20,000		35,000		_
Repair Parts		_		10,000		_		_
Car Washes		22,000		18,990		27,763		45,000
Maintenance Misc. Equipment		32,155		17,292		15,000		20,000
Maintenance Building		75,597		47,050		129,352		76,000
Repair Of Overhead Doors		3,326		8,000		31,643		24,000
	\$	1,195,504	\$	358,305	\$	1,623,251	\$	2,056,784
Claims, Refunds, Maintenance								
Judgments, Damages, & Claims	\$	100,500	\$	2,250	\$	100,000	\$	_
Police Chief Expense Fund		105,000		80,000		85,276		250,000
	\$	205,500	\$	82,250	\$	185,276	\$	250,000
Interdepart Service Charges Charges From Telephone Exch	\$	3,067,274	\$	4,175,017	\$	2,486,296	\$	2,924,895
Charges From Radio Comm System	Ţ	1,030,945	ڔ	2,218,019	Ļ		Ļ	
-				2,210,019		1,512,754		2,506,044
Charges From W.P.C. Charges From Print & Repro		1,267 407,563		— 417,244		— 470,299		E22.095
Charges From Central Storeroom								522,985
-		80,837		95,189		88,645		116,962
Charges From M.V.M.		2,847,268		3,185,216		3,545,443		3,305,009
Charges From Parking Garage		7 //25 15 4	-	10 000 608	_	0 102 426	_	0 275 905
	\$	7,435,154	\$ -	10,090,698	\$	8,103,436	<u>\$</u>	9,375,895
	<u>\$</u>	210,837,151	<u>\$</u>	211,414,000	\$	211,064,290	\$	217,941,310

253

DIVISION OF POLICE

Revenues

	_	2020 Actual	 2021 Actual	 2022 Unaudited	 2023 Budget
Charges For Services	\$	485,126	\$ 504,755	\$ 522,095	\$ 634,688
Fines, Forfeitures & Settlements		70	15,521	18,145	_
Grant Revenue		630,140	1,955,759	2,766,174	1,916,666
Miscellaneous		10,404,313	17,779,130	9,212,335	10,817,492
	\$	11,519,649	\$ 20,255,165	\$ 12,518,750	\$ 13,368,846

No. of Employees Budget December		D.,.d4		Salary Schedule				
Budget 2022	2022	Budget 2023	Position	Minimum	Maximum			
			ADMINISTRATORS & OFFICIALS					
1	1	1	Chief of Police	69,682.20	197,122.79			
17	18	18	Captain of Police	105,046.98	117,617.67			
12	11	11	Commander of Police	121,934.50	136,434.90			
1	1	1	Commissioner of Traffic Control	121,934.50	136,434.90			
4	3	3	Deputy Chief of Police	63,966.00	155,730.30			
57	58	58	Lieutenant of Police	90,488.78	101,395.93			
211	176	176	Sergeant of Police	77,938.60	87,411.66			
303	268	268	_					
			ADMINISTRATIVE SUPPORT					
1	0	0	Accountant Clerk I	15.00	19.00			
1	1	1	Accountant Clerk II	15.00	20.51			
3	2	2	Chief Clerk	31,200.00	58,873.98			
11	10	10	Principal Clerk	17.01	27.55			
1	1	1	Private Secretary	19.49	24.59			
3	1	1	Secretary	15.61	20.52			
1	1	1	Stock Clerk	15.61	21.15			
2	2	2	Telephone Operator	17.27	19.78			
1	0	0	Typist	15.61	17.85			
24	18	18	_					
			PARA-PROFESSIONALS					
2	2	2	Docket Clerk	31,200.00	53,930.38			
2	2	2	_					



No. of Employees				Salary Schedule				
Budget 2022	December 2022	Budget 2023	Position	Minimum	Maximum			
			<u>PROFESSIONALS</u>					
1	1	1	Accountant I	16.69	23.43			
2	2	2	Administrative Officer	31,200.00	63,579.75			
1	1	1	Assistant Administrator	31,200.00	90,644.85			
1	1	1	Aviation Unit Manager	88,000.00	115,172.28			
4	0	0	Crime Analyst I	38,000.00	61,836.94			
1	1	1	Crime Analyst III	66,000.00	89,647.03			
1	1	1	Mounted Unit Train Instr-Hndlr	38,000.00	54,641.81			
1	0	0	Personnel Assistant	31,200.00	52,381.41			
1	0	0	Project Coordinator	31,200.00	99,702.63			
1	1	1	Project Director	31,200.00	88,646.98			
1	1	1	Systems Analyst	31,200.00	70,429.91			
15	9	9	_ , ,	·	·			
			PROTECTIVE SERVICES					
979	896	896	Patrol Officer I	67,619.00	75,345.72			
141	31	31	Patrol Officer II	59,062.31	60,243.56			
49	71	71	Patrol Officer III	58,213.33	64,865.28			
168	26	26	Patrol Officer IV	54,855.02	61,123.21			
2	2	2	Police Safety Aide	31,200.00	35,139.29			
180	17	180	Police Trainee*	15.00	17.00			
23	15	15	Traffic Controller	17.51	17.86			
1,362	1,041	1,041	-					
			SERVICE & MAINTENANCE					
7	7	7	Guard	19.47	20.18			
7	7	7	_					
			<u>TECHNICIANS</u>					
10	10	10	Chief Radio Dispatcher	56,629.65	59,203.73			
7	5	5	Communication Specialist - Bilingual	31,200.00	47,200.52			
3	3	3	Data Conversion Supervisor	23.51	23.98			
3	1	1	Fingerprint Examiner	46,950.87	59,601.54			
1	1	1	Forensic Video Specialist	50,000.00	84,044.09			
85	73	73	Police Radio Dispatcher	31,200.00	51,481.50			
23	14	14	Safety Telephone Operator	31,200.00	40,965.03			
1	1	1	Scientific Examiner	68,261.85	74,251.03			
36	30	30	Senior Data Conversion Operator	15.00	33.68			
169	138	138	_					



No. of Employees				Salary S	chedule
Budget 2022	December 2022	Budget 2023	Position	Minimum	Maximum
			NON EEO REPORTING		
0	2	2	Data Analysis Coordinator	31,200.00	99,176.13
1	1	1	Intelligence Analyst I	38,000.00	59,375.13
0	2	2	Investigative Research Special		
1	5	5	_		
		44	VACANT FULL TIME		
		206	VACANT UNIFORM		
1,883	1,488	1,738	TOTAL FULL TIME		
			PART TIME		
4	4	4	Helicopter Pilot	60,000.00	80,771.09
355	211	211	School Crossing Guard	20.50	31.09
34	12	12	Traffic Controller	17.51	17.86
393	227	227	_		
		148	VACANT PART TIME		
393	227	375	TOTAL PART TIME		
2,276	1,715	2,113	TOTAL DIVISION		

^{*} Denotes amount not included in Total Headcount



Anthony P. Luke, Chief

Mission Statement

To serve the City of Cleveland with the highest degree of quality and professionalism through a proactive commitment to prevent and mitigate emergency situations where life and property are at risk.

The Cleveland Division of Fire is responsible for providing fire suppression, fire code enforcement, fire safety education, technical rescue operations, hazardous material regulation and response, basic and advanced life support, and pre-hospital care in support of the Division of Emergency Medical Service (EMS), for the City of Cleveland through a coordinated system of response assets located strategically throughout the community. The Division of Fire supports the response system by conducting administrative operations, communications, and training of its employees to ensure the community receives superior fire, rescue, and emergency medical response.

PROGRAM NAME:ADMINISTRATION

OBJECTIVES: To plan, direct, coordinate, control and evaluate all aspects of the Divisional

operations to ensure resources are being used effectively and efficiently.

ACTIVITIES: Plan and prepare operating and capital budgets. Manage daily operations,

maintain discipline, monitor and implement sick leave, light duty and leave of absence procedures. Collect, compile and enter data on alarms, employee work hours and other data into data base systems. Participate in planning of rehab and construction of Division facilities. Schedule and coordinate public fire education programs, public relations and news releases in conjunction with the Mayor's Office, Public Safety Directors Office and other interested

community organizations.

PROGRAM NAME: COMMUNICATIONS

OBJECTIVES: To provide efficient communication for the Division of Fire in coordination

with the Division of EMS to ensure timely and effective deployment to all

emergencies.

ACTIVITIES: Receive and dispatch all calls for assistance. Determine proper response and

dispatch firefighting and or medical/rescue units. Coordinate and control emergency radio transmission and provide a communications/command vehicle for major incidents. Provide support and maintenance for all communication systems for dispatching and recording of fire alarms,

response times, fire loss estimates and other records.

PROGRAM NAME: OPERATIONS

OBJECTIVES: To save lives and property by: extinguishing and preventing the spread of

fire, providing immediate medical care, rescue and extrication services, abating hazardous material releases, and investigating the causes and

origins of fires and other hazardous situations.

ACTIVITIES: Responds to over 70,000 emergency alarms annually with required

personnel, apparatus and equipment to provide the fire suppression, emergency medical care, transport, and other rescue operations necessary to mitigate any emergency that presents itself to the community where life and

257

DIVISION OF FIRE

property are at risk. Conduct daily training, maintain apparatus, equipment and stations. Inspect buildings and fire hydrants and investigate fires, injuries and accidents.

PROGRAM NAME: OPERATIONS SUPPORT

OBJECTIVES: To provide the required equipment, supplies and support services for Fire

Operations.

ACTIVITIES: Provide, issue, maintain and repair all rescue equipment, small equipment

and supplies to insure other programs maintain operational capacity, including self-contained breathing equipment (SCBA), personal protective clothing, hoses, nozzles, small tools and equipment, supplies and all materials needed for continued operations. Provide 24 hour emergency apparatus repair. Provide pre-incident information on streets, buildings,

hazardous conditions, hydrant and water mains.

PROGRAM NAME:PREVENTION AND PUBLIC EDUCATION

OBJECTIVES: To ensure life safety and reduce fires and the release of hazardous

substances.

ACTIVITIES: Perform fire and life safety inspections of all buildings except one and two

family dwellings. Review new construction and building renovations plans for compliance with state and local fire safety laws. Test new and existing fire protection systems. Review and issue permits for control of flammable and hazardous substances. Provide hazardous material specialists to ensure hazardous material spills are cleaned up in compliance with local, state and

federal laws.

PROGRAM NAME:FIREFIGHTER/EMS/RESCUE TRAINING AND EDUCATION

OBJECTIVES: To provide the necessary knowledge, skills and abilities to enable the

Division of Fire to operate in a safe, efficient, effective and cooperative manner to respond to all emergencies. To also coordinate all pre-hospital care and training with the Division of EMS, ensuring effective, compliant,

and professional application of all the pre-hospital medical care protocols.

ACTIVITIES: Conduct basic training classes for newly appointed firefighter to ensure compliance with federal, state and industry standards. Provide hazardous

material training to members of the division to comply with Federal, OSHA, State and National fire Protection standards. Recertify firefighters as Emergency Medical Technicians and maintain and update the Division Drill manual. Conduct classes on safe driving, pump operations, aerial ladder operation, rescue techniques and other pertinent subjects. Maintain training

records, test and evaluate new equipment and operations methods.



	Outrout Martin	Historic Data							
	Output Metric	2020	2021	2022					
1	# Calls for Service	65,724	74,339	N/A**					
2	# Fire Suppression Responses	2,228	1,739	N/A**					
3	# Medical Emergency Responses	36,695	41,102	N/A**					
4	# Permits Issued	2,706	3,617	N/A**					

^{**}Note: Please see the Fire 2022 annual report.



Expenditures

	 2020 Actual	 2021 Actual	 2022 Unaudited		2023 Budget
Salaries and Wages					
Full Time Permanent	\$ 604,300	\$ 664,691	\$ 500,097	\$	808,865
Military Leave	65,130	82,335	115,628		_
Injury Pay	403	_	_		_
Student Trainees	_	1,059,218	570,313		616,000
Uniformed Personnel	52,534,813	50,482,422	53,469,308		60,155,722
Uniformed Overtime	8,326,800	13,101,741	8,972,664		7,670,000
Longevity	372,800	379,325	374,625		363,200
Wage Settlements	55,412	255	_		_
Vacation Conversion	_	5,830	_		_
Separation Payments	1,238,275	1,169,326	2,760,671		1,200,000
Bonus Incentive	_	_	6,500		_
Overtime	3,819	9,498	13,864		20,000
Deferred Overtime Payments	92,277	127,255	104,292		175,000
	\$ 63,294,030	\$ 67,081,895	\$ 66,887,962	\$	71,008,787
Benefits					
Hospitalization	\$ 8,965,314	\$ 8,856,919	\$ 9,870,206	\$	9,880,372
Prescription	1,873,113	1,838,708	1,876,989		2,003,948
Dental	487,302	467,225	448,827		556,238
Vision Care	63,447	67,827	64,569		83,188
Public Employees Retire System	81,062	85,638	73,445		111,102
Police & Firemens Disab & Pens	15,141,179	15,468,091	15,219,198		16,578,081
Fica-Medicare	886,820	949,121	943,261		994,186
Workers' Compensation	564,658	1,486,888	2,367,569		1,386,889
Life Insurance	32,326	31,753	33,751		44,818
Unemployment Compensation	10,832	0	6,890		_
Clothing Allowance	290,300	301,396	307,470		327,800
Clothing Maintenance	431,750	445,340	472,225		532,675
	\$ 28,828,103	\$ 29,998,909	\$ 31,684,401	\$	32,499,297
Other Training & Professional Dues					
Travel	\$ 3,660	\$ 2,462	\$ 19,993	\$	15,000
Tuition & Registration Fees	6,093	36,394	22,742		25,000
Training	7,918	8,692	_		_
Other Training Supplies	11,011	16,954	4,538		14,500
Mileage (Priv Auto) Trng Prps	1,343	5,277	3,039		5,000
Professional Dues & Subscript	8,010	3,151	2,659	_	6,000
	\$ 38,036	\$ 72,929	\$ 52,971	\$	65,500

Expenditures (Continued)

	 2020 Actual	 2021 Actual	2022 Unaudited	 2023 Budget
Utilities				
Brokered Gas Supply	\$ 65,879	\$ 85,253	\$ 140,835	\$ 150,620
Gas	43,849	41,642	54,831	78,399
Electricity - Cpp	527,211	499,539	511,935	529,740
Electricity - Other	27,773	24,866	28,096	33,532
Steam	32,094	46,015	31,524	34,196
	\$ 696,807	\$ 697,315	\$ 767,221	\$ 826,487
Contractual Services				
Professional Services	\$ 32,108	\$ 55,162	\$ 59,028	\$ 38,000
Court Reporter	1,649	_	13,650	750
Referee Services	7,334	16,610	8,016	_
Mileage (Private Auto)	11,893	6,892	6,916	15,000
Medical Services	_	695	_	10,000
Freight Expense	2,463	370	856	_
Parking In City Facilities	1,815	1,980	1,980	6,500
Property Rental	_	27,869	4,853	_
Equipment Rental	_	1,500	_	_
Other Contractual	40,000	81,110	33,379	136,000
Local Match-Grant Programs	_	14,034	_	_
Credit Card Processing Fees	_	_	51	_
	\$ 97,261	\$ 206,221	\$ 128,728	\$ 206,250
Materials & Supplies				
Office Supplies	\$ _	\$ 76	\$ 2,699	\$ 5,000
Postage	_	261	_	1,000
Computer Supplies	1,809	49	204	2,000
Computer Hardware	711	_	_	2,000
Computer Software	140	140	862	_
Fire/Ems Apparatus Parts	11,300	196,078	5,485	87,840
Clothing	13,400	150,145	51,765	90,000
Hardware & Small Tools	12,089	2,490	17,481	15,000
Small Equipment	26,540	37,130	14,126	45,000
Office Furniture & Equipment	30,686	23,263	14,797	20,000
Electrical Supplies	2,327	5,020	_	4,000
Hygiene And Cleaning Supplies	46,380	47,500	39,730	40,000
Lumber, Glass, And Drywall	_	2,760	2,506	5,000
Medical Supplies	_	16,249	49,043	50,000
Printed Materials	16,246	24,307	46,503	30,000
Other Supplies	86,879	182,056	94,458	76,000
Safety Equipment	51,549	141,009	89,994	150,000

261

DIVISION OF FIRE

Expenditures (Continued)

	 2020 Actual	 2021 Actual	 2022 Unaudited	 2023 Budget
Special Events Supplies	994	_	950	950
Batteries	192	2,318	13,037	5,000
Just In Time Office Supplies	11,458	9,042	9,983	10,000
	\$ 312,700	\$ 839,894	\$ 453,623	\$ 638,790
Maintenance				
Maintenance Office Equipment	\$ _	\$ _	\$ _	\$ 950
Maintenance Contracts	6,719	3,995	5,000	49,000
Computer Hardware Maintenance	2,780	_	25,328	_
Computer Software Maintenance	212,597	159,988	122,773	285,059
Maintenance Electrical Equip	8,769	_	_	3,000
Maintenance Fire Apparatus	_	10,700	22,016	_
Maintenance Vehicles	_	_	_	5,000
Repair Parts	60,418	31,567	54,418	52,000
Car Washes	300	518	900	1,000
Maintenance Misc. Equipment	109,099	63,601	101,322	65,000
Maintenance Building	7,322	13,111	114,350	15,200
Repair Of Overhead Doors	77,845	104,682	63,772	65,000
	\$ 485,850	\$ 388,163	\$ 509,878	\$ 541,209
Claims, Refunds, Maintenance				
Judgments, Damages, & Claims	\$ 102,397	\$ 364	\$ _	\$ 4,000
	\$ 102,397	\$ 364	\$ _	\$ 4,000
Interdepart Service Charges				
Charges From Telephone Exch	\$ 374,047	\$ 395,505	\$ 324,526	\$ 381,774
Charges From Radio Comm System	206,932	459,182	363,192	608,575
Charges From W.P.C.	1,639	_	_	_
Charges From Print & Repro	26,629	41,824	43,154	47,988
Charges From Central Storeroom	288	446	772	1,019
Charges From M.V.M.	 1,536,171	 1,510,098	 2,020,901	 1,883,854
	\$ 2,145,706	\$ 2,407,055	\$ 2,752,545	\$ 2,923,210
Capital Outlay		_		
Transfer To Capital Project	\$ 	\$ 215,466	\$ 	\$
	\$ <u> </u>	\$ 215,466	\$ <u> </u>	\$
	\$ 96,000,889	\$ 101,908,211	\$ 103,237,329	\$ 108,713,530



Revenues

	 2020 Actual	 2021 Actual	 2022 Unaudited	 2023 Budget
Charges For Services	\$ 200,557	\$ 249,842	\$ 112,109	\$ 604,250
Fines, Forfeitures & Settlements	3,518	160	_	_
Grant Revenue	216,361	310,161	_	_
Licenses & Permits	494,382	584,208	879,897	1,018,000
Miscellaneous	722,601	3,296,657	15,232	14,000
	\$ 1,637,419	\$ 4,441,028	\$ 1,007,237	\$ 1,636,250

263

DIVISION OF FIRE

Budget	No. of Employees December	Dudast		Salary So	chedule
2022	2022	Budget 2023	Position	Minimum	Maximum
			ADMINISTRATORS & OFFICIALS		
6	6	6	Assistant Chief of Fire	132,376.50	151,205.28
25	25	25	Battalion Chief of Fire	104,987.53	118,129.13
57	57	57	Captain of Fire	90,437.53	101,835.46
1	1	1	Chief of Fire	64,407.00	197,122.79
165	164	164	Lieutenant of Fire	77,894.42	87,789.19
254	253	253	_		
			ADMINISTRATIVE SUPPORT		
3	2	2	Chief Clerk	31,200.00	58,873.98
1	1	1	Principal Clerk	17.01	27.55
3	2	2	Private Secretary	19.49	24.59
7	5	5	_		
			<u>PROFESSIONALS</u>		
1	0	0	Assistant Personnel Administrator	31,200.00	65,691.94
1	1	1	Personnel Assistant	31,200.00	52,381.41
1	0	0	Project Director	31,200.00	88,646.98
0	1	1	Personnel Administrator	31,200.00	91,088.49
1	1	1	Sr Budget & Mgmt Analyst	31,200.00	94,001.90
4	3	3	_		
			PROTECTIVE SERVICES		
87	39	39	Apprentice-Medic I Fire	57,025.38	58,298.83
0	83	83	Apprentice-Medic II Fire	58,025.38	59,298.83
21	0	0	Apprentice-Medic III Fire	59,525.38	60,798.83
399	363	363	Firefighter	65,807.95	67,581.40
80	0	80	Fire Trainee*	15.00	17.00
507	485	485	_		
		7	VACANT FULL TIME		
		19	VACANT UNIFORM		
772	746	772	TOTAL FULL TIME		
	746	772	_		

^{*} Denotes amount not included in Total Headcount



Orlando D. Wheeler, Interim Commissioner

Mission Statement

We are committed to improving the quality of life in the City of Cleveland by maintaining the highest ethical and professional standards of pre-hospital care, treating our patients with dignity and respect, and caring for each patient as if they were a member of our own family.

The Division of Emergency Medical Service (EMS) is responsible for the delivery of advanced life support pre-hospital medical care and transportation to the appropriate medical facility to victims of illness or injury, for the City of Cleveland through a coordinated communications network. The Division of EMS ensures that patients receive optimal care through an initial cadet training program, Certificate of Accreditation #309 for EMT and continuing education by the State of Ohio Department of Public Safety, a comprehensive performance improvement program, state of the art technologies, and medical oversight from prominent medical professionals throughout the greater Cleveland area.

PROGRAM NAME:ADMINISTRATION

OBJECTIVES: To plan, direct, coordinate, control, and evaluate all aspects of the Division

of EMS.

ACTIVITIES: Prepare, plan, and coordinate the Division's operating and capital budgets.

Recruit and hire employees; maintain disciplinary records, record payroll and personnel records. Maintain patient care records; provide copies for legal, medical and billing purposes. Conduct performance improvement activities and ensure quality service to the public. Time keeping and payroll activities are overseen by a civilian Administrative Manager reporting to an

Assistant Director of the Department of Public Safety.

PROGRAM NAME:OPERATIONS

OBJECTIVES: To respond to emergency scenes, provide basic and advanced life support

pre-hospital medical care and transport patients to appropriate medical

facilities; to ensure preparedness and response for domestic terrorism.

ACTIVITIES: To respond to emergency scenes in a safe and expeditious manner. Provide

basic and advanced pre-hospital medical interventions in accordance with State of Ohio Department of Public Safety guidelines as well as the Northeast Ohio Regional EMS Protocol approved by the Department of Public Safety Medical Director. Transport patients to appropriate medical facilities and thoroughly document all pre-hospital medical patient care and billing information to be used for performance review and service billing. Provide medical supply purchasing and distribution for the Divisions of EMS, Fire and Police, and oversee the logistic and technological support for all pre-hospital care functions for the Division of EMS. Provide supervisory

oversight for all pre-hospital medical care and transportation.

PROGRAM NAME: COMMUNICATIONS

OBJECTIVES: To effectively respond, control and direct all emergency communications via

telephone, radio and data transmissions.

ACTIVITIES: Evaluate 9-1-1 calls for assistance through a call prioritizing system

designed to determine the call type, priority level and subsequent type of

response for the Division of EMS. Provide pre-arrival patient care instructions to assist callers with providing first aid, CPR or defibrillation prior to the arrival of the EMTs and Paramedics. Coordinate resources from other public safety agencies and appropriate third-party resources to assist in the treatment and transportation of patients. Assist other City of Cleveland agencies in checking on the welfare of community members.

PROGRAM NAME:EMPLOYEE TRAINING AND EDUCATION

OBJECTIVES:

To plan, direct, coordinate and assist in all educational activities in a consolidated and cooperative manner with Division of Fire for all pre-hospital medical care, through State of Ohio Certificate of Accreditation #309, for the Department of Public Safety, including EMT, continuing education as well as recertification, cadet training, and quality assurance/performance improvement.

ACTIVITIES:

Provide initial and cadet training for all divisional employees. Conduct State of Ohio EMT, continuing education and re-certification programs and classes for all levels of pre-hospital providers. Conduct professional development activities for administrative, supervisory, field, communication's center employees. Provide professionally recognized enhancement programs for all employees. Provide clinical experience for pre-hospital care providers through the Field Training Officer Program. Perform pre-hospital paramedic and EMT functioning testing as directed by the Department of Public Safety Medical Director. Implement and maintain divisional performance standards to patient care protocols, policies and Set performance benchmarks and monitor operating procedures. compliance to benchmarks. Conduct education and remediation for employee performance that is substandard to performance benchmarks.

PROGRAM NAME: PUBLIC EDUCATION

OBJECTIVES:

To plan, direct, and coordinate all awareness and educational activities for the general public in first aid, CPR, AED, 9-1-1 education, and general health screenings.

ACTIVITIES:

Provide programs that serve to educate the public on general health, safety and lifesaving skills. Provide certification and training in first aid, CPR and AED in accordance with established American Heart Association standards. Function as community training center for the American Heart Association. Provide general health screenings for the community through a series of coordinated neighborhood locations throughout the City of Cleveland. Promote general health and wellness education through cooperative efforts with other leading health agencies. In collaboration with the Department of Aging, assist with the Senior Power Program and the Senior Falls Program to reduce injuries to the city's senior population. Provide city employee CPR and AED training; install and maintain all AEDs located at City of Cleveland properties.



	Outrot Matria	Historic Data							
	Output Metric	2020	2021	2022					
1	Average Response Time to Echo Calls	7.41 minutes	9.15 minutes	N/A **					
2	Average Response Time to Delta Calls	8.54 minutes	9.38 minutes	N/A **					
3	Average Time to Answer 911 Calls	5 seconds	5.1 seconds	N/A **					

^{**} Note: Please see the EMS 2022 annual report.



Expenditures

	 2020 Actual	 2021 Actual	 2022 Unaudited	 2023 Budget
Salaries and Wages				
Full Time Permanent	\$ 18,315,654	\$ 14,609,861	\$ 14,876,956	\$ 16,286,445
Military Leave	63,908	79,188	55,559	_
Part-Time Permanent	4,368	_	_	_
Injury Pay	_	58,910	18,137	_
Student Trainees	433,468	276,786	342,954	504,000
Uniformed Overtime	3,521	_	_	_
Longevity	86,075	90,000	93,650	103,150
Wage Settlements	10,007	24,501	2,018	_
Vacation Conversion	_	8,273	_	_
Separation Payments	148,675	159,413	168,155	125,000
Bonus Incentive	_	_	4,000	_
Overtime	3,317,997	4,091,595	3,960,995	4,000,000
Deferred Overtime Payments	90,067	92,735	90,210	102,500
	\$ 22,473,741	\$ 19,491,262	\$ 19,612,635	\$ 21,121,095
Benefits				
Hospitalization	\$ 2,969,667	\$ 2,935,307	\$ 3,014,305	\$ 3,247,642
Prescription	605,521	602,500	593,903	674,310
Dental	136,229	136,293	136,436	178,107
Vision Care	14,853	20,826	21,844	28,692
Public Employees Retire System	2,515,536	3,404,038	2,719,228	2,937,201
Fica-Medicare	321,287	277,118	277,978	306,023
Workers' Compensation	156,101	376,755	453,678	287,673
Life Insurance	12,669	12,432	12,299	16,426
Unemployment Compensation	7,223	_	0	15,000
Clothing Allowance	128,175	131,700	127,350	140,458
Clothing Maintenance	86,075	83,850	89,525	92,803
	\$ 6,953,335	\$ 7,980,820	\$ 7,446,548	\$ 7,924,335
Other Training & Professional Dues				
Travel	\$ 434	\$ 1,749	\$ 6,736	\$ 10,000
Tuition & Registration Fees	6,941	14,686	19,770	320,000
Other Training Supplies	_	45,413	7,064	25,000
	\$ 7,375	\$ 61,848	\$ 33,570	\$ 355,000
Utilities				
Brokered Gas Supply	\$ 2,385	\$ 2,878	\$ 5,082	\$ 5,385
Gas	1,718	1,675	1,925	2,056
Electricity - Cpp	3	2	2	6
Electricity - Other	 1,961	 1,503	 2,311	2,462
	\$ 6,067	\$ 6,058	\$ 9,320	\$ 9,909



Expenditures (Continued)

	 2020 Actual		2021 Actual		2022 Unaudited		2023 Budget
Contractual Services							
Professional Services	\$ 38,186	\$	37,208	\$	11,752	\$	50,000
Court Reporter	_		476		114		1,000
Referee Services	6,645		14,576		11,051		15,000
Janitorial Services	15,000		15,000		15,000		20,000
Medical Services	1,347		1,383		1,197		2,000
Parking In City Facilities	221		13		145		1,500
Property Rental	_		23,336		_		_
Other Contractual	104,589		32,440		22,273		20,000
	\$ 165,988	\$	124,431	\$	61,531	\$	109,500
Materials & Supplies							
Office Supplies	\$ 4,271	\$	25,833	\$	35,483	\$	10,000
Postage	384		599		162		2,500
Computer Hardware	13,950		2,927		69,220		10,000
Clothing	_		31,470		36,350		52,000
Hardware & Small Tools	2,056		_		91		200
Electrical Supplies	34		_		_		1,500
Hygiene And Cleaning Supplies	11,271		20,989		15,000		35,000
Medical Supplies	807,258		695,829		746,948		500,000
Medical Equipment	144,385		179,821		90,737		200,000
Printed Materials	15,692		47,347		35,312		40,000
Other Supplies	63		3,318		73		500
Safety Equipment	143,180		243,474		264,997		300,000
Pharmaceutical Supplies	384,614		490,000		443,700		750,000
Batteries	36,630		12,411		11,611		30,000
Just In Time Office Supplies	11,283		4,492		5,581		5,000
	\$ 1,575,071	\$	1,758,509	\$	1,755,266	\$	1,936,700
Maintenance							
Maintenance Contracts	\$ 288,440	\$	252,853	\$	468,366	\$	365,000
Computer Hardware Maintenance	6,003		31,121		_		_
Computer Software Maintenance	_		21,755		49,686		_
Maintenance Misc. Equipment	49,635		37,082		19,979		100,000
Maintenance Building	_		9,941		65,323		25,000
Repair Of Overhead Doors	 1,054		4,831		8,926		3,000
	\$ 345,132	\$	357,584	\$	612,281	\$	493,000
Claims, Refunds, Maintenance		Ċ.		÷		,	1.000
Judgments, Damages, & Claims	\$ 	\$		\$		\$	1,000
	\$ _	\$	_	\$	_	\$	1,000



Expenditures (Continued)

	 2020 Actual	 2021 Actual	 2022 Unaudited	 2023 Budget
Interdepart Service Charges				
Charges From Telephone Exch	\$ 258,498	\$ 331,718	\$ 73,876	\$ 86,909
Charges From Radio Comm System	59,694	136,163	98,354	159,887
Charges From Print & Repro	60,415	54,014	43,813	48,722
Charges From Central Storeroom	199	333	618	816
Charges From M.V.M.	1,296,624	1,600,199	1,895,197	1,766,674
	\$ 1,675,430	\$ 2,122,427	\$ 2,111,859	\$ 2,063,008
	\$ 33,202,139	\$ 31,902,938	\$ 31,643,010	\$ 34,013,547
Revenues				
	 2020 Actual	 2021 Actual	 2022 Unaudited	 2023 Budget
Charges For Services	\$ 13,253,518	\$ 15,788,537	\$ 14,368,334	\$ 15,005,300
Grant Revenue	72,780	_	_	_
Miscellaneous	303,001	1,013,219	6,318	2,200
	\$ 13,629,299	\$ 16,801,756	\$ 14,374,653	\$ 15,007,500



	No. of Employees			Salary So	chedule	
Budget 2022	December 2022	Budget 2023	Position	Minimum	Maximum	
			ADMINISTRATORS & OFFICIALS			
1	1	1	Commissioner of Emergency Medical Service	42,758.15	162,333.54	
20	17	17	Emergency Medical Technician Supervisor	55,998.48	66,849.83	
21	18	18	_			
			<u>PROFESSIONALS</u>			
1	1	1	Administrative Manager	31,200.00	154,629.45	
1	1	1	Sr Personnel Assistant	31,200.00	69,316.65	
2	2	2	_			
			<u>TECHNICIANS</u>			
38	29	29	Emergency Medical Dispatcher	37,773.52	52,552.83	
10	5	10	Emergency Medical Dispatcher Trainee*	15.00	15.00	
271	206	206	Emergency Medical Technician	40,048.67	57,038.47	
35	32	35	Emergency Medical Technician Trainee*	15.00	15.00	
309	235	235	_			
			NON EEO REPORTING			
0	1	1	Deputy Commissioner of EMS	31,200.00	98,109.72	
0	1	1	-			
		49	VACANT FULL TIME			
332	255	304	TOTAL FULL TIME			
332	255	304	TOTAL DIVISION			

^{*} Denotes amount not included in Total Headcount



Cory Keller, Manager of Animal Control Services

Mission Statement

The City of Cleveland Division of Animal Care and Control mission is to protect the safety of our residents by impounding stray dogs and nuisance wildlife. Promote responsible pet ownership through enforcement of city animal ordinances, pet identification, and animal adoption programs.

Animal Control Services is responsible for responding to all calls for services or complaints concerning all dogs and nuisance wildlife. The Division is committed to the reduction of the City's nuisance animal population by contracting services to trap and dispose of unwanted skunks, raccoons, opossums, and groundhogs. The Division is also committed to reducing the number of euthanized animals at the kennel by locating owners of lost dogs and promoting animal adoptions, rescues, and transfers to other shelters.

PROGRAM NAME: ANIMAL CONTROL

OBJECTIVES: Enforce city ordinances.

ACTIVITIES: Respond to complaints regarding stray, vicious, and nuisance dogs.

PROGRAM NAME: ANIMAL ADOPTION

OBJECTIVES: Place adoptable animals into responsible homes, rescue organizations, and

other animal shelters.

ACTIVITIES: Promote the Division.

PROGRAM NAME:NUISANCE ANIMAL REMOVAL

OBJECTIVES: Reduce the number of the unwanted nuisance wildlife population that poses

a safety risk to residents and their pets.

ACTIVITIES: Contract services to trap, remove, and dispose of nuisance skunks, raccoons,

opossums and groundhogs.

		Historic Data						
	Output Metric	2020	2021	2022				
1	# Strays Rescued	2,126	2,399	N/A **				
2	# Animal Trapping Data	95	1,851	N/A **				
3	# Adoptions	577	531	N/A **				

^{* *}Note: Please see the Animal Care & Control 2022 annual report.



Expenditures

		2020 Actual		2021 Actual		2022 Unaudited		2023 Budget
Salaries and Wages								
Full Time Permanent	\$	1,332,038	\$	1,267,360	\$	1,211,671	\$	1,582,454
Military Leave		_		_		2,103		_
Part-Time Permanent		109,324		119,409		97,198		351,214
Longevity		3,825		3,825		3,300		5,575
Wage Settlements		397		1		_		_
Separation Payments		5,793		21,860		8,416		10,000
Bonus Incentive		_		_		17,000		_
Overtime		42,401		78,939		108,593		60,000
	\$	1,493,779	\$	1,491,393	\$	1,448,280	\$	2,009,243
Benefits								
Hospitalization	\$	256,303	\$	247,621	\$	277,037	\$	345,215
Prescription		54,206		52,377		47,602		71,788
Dental		12,342		10,430		9,221		16,344
Vision Care		2,264		2,105		1,719		2,868
Public Employees Retire System		214,806		207,728		199,835		278,276
Fica-Medicare		21,131		21,138		20,440		28,966
Workers' Compensation		12,815		90,249		56,989		145,142
Life Insurance		1,389		1,302		1,199		1,881
Unemployment Compensation		6,332		_		_		_
Clothing Allowance		4,000		4,750		4,100		6,925
Clothing Maintenance		6,650		7,000		6,300		7,425
	\$	592,238	\$	644,699	\$	624,442	\$	904,830
Other Training & Professional Dues								
Travel	\$	1,197	\$	_	\$	_	\$	2,000
Tuition & Registration Fees		_		1,050		_		3,000
Training		_		40		_		_
Professional Dues & Subscript			-	1,108				10,000
	\$	1,197	\$	2,197	\$	_	\$	15,000
Utilities Declared Co. Supply	,	4.465	÷	0.000	,	10.220	¢	12 207
Brokered Gas Supply	\$	4,465	\$		\$	10,230	\$	13,207
Gas		11,521		1,282		1,363		2,092
Electricity - Cpp		35,246		33,072		30,777		34,202
Electricity - Other		8,661		_		-		
Security & Monitoring System	\$	10,000 69,894	\$	1,630 44,992	Ś	50,560	\$	16,000 65,501



Expenditures (Continued)

		2020 Actual		2021 Actual		2022 Unaudited		2023 Budget
Contractual Services								
Professional Services	\$	147,319	\$	302,704	\$	340,314	\$	345,000
Court Reporter		_		208		_		_
Computer Software Rental		1,800		1,800		1,800		3,000
Other Contractual		_		_		1,200		2,300
Credit Card Processing Fees		1,115		1,144		1,293		2,000
	\$	150,234	\$	305,857	\$	344,607	\$	352,300
Materials & Supplies								
Computer Software	\$	_	\$	_	\$	1,200	\$	_
Hardware & Small Tools		500		161		296		1,500
Small Equipment		735		5,278		6,195		5,000
Hygiene And Cleaning Supplies		27,812		18,974		22,265		15,000
Medical Supplies		70,882		127,095		141,150		135,000
Other Supplies		_		32,177		21,821		22,000
Safety Equipment		11,180		6,719		2,319		15,000
Special Events Supplies		_		_		_		5,000
Just In Time Office Supplies		2,359		1,244		2,109		2,000
	\$	113,469	\$	191,647	\$	197,355	\$	200,500
Maintenance								
Maintenance Contracts	\$	945	\$	301	\$	4,590	\$	7,500
Computer Software Maintenance		_		_		1,080		_
	\$	945	\$	301	\$	5,670	\$	7,500
Interdepart Service Charges								
Charges From Telephone Exch	\$	55,046	\$	66,603	\$	4,397	\$	5,172
Charges From Radio Comm System		9,324		25,092		14,766		24,715
Charges From Print & Repro		10,920		8,367		13,833		15,383
Charges From Central Storeroom		1,487		1,438		1,410		1,861
Charges From M.V.M.		58,837		76,770		93,125		86,809
	\$	135,614	\$	178,269	\$	127,531	\$	133,940
	\$	2,557,369	\$	2,859,355	\$	2,798,445	\$	3,688,814
Revenues								
		2020 Actual		2021 Actual	_	2022 Unaudited		2023 Budget
Charges For Services	\$	66,680	\$	67,839	\$	52,187	\$	83,000
Miscellaneous	•	12,815	•	63,983	•	3,109		_
	\$	79,495	\$	131,823	\$	55,296	\$	83,000
					Ė		_	



	No. of Employees		Salary Sci					
Budget 2022	December 2022	Budget 2023	Position	Minimum	Maximum			
			ADMINISTRATORS & OFFICIALS					
1	1	1	Chief Animal Control Officer	31,200.00	101,853.25			
1	1	1	Manager of Animal Control Services	31,200.00	101,853.25			
2	2	2						
			ADMINISTRATION SUPPORT					
1	1	1	Chief Clerk	31,200.00	58,873.98			
3	1	1	Jr Clerk	24.21	25.18			
1	1	1	Senior Clerk	15.61	19.25			
5	3	3	_					
			PROTECTIVE SERVICES					
13	9	9	Animal Control Officer	19.87	20.27			
13	9	9	_					
			SERVICE & MAINTENANCE					
2	2	2	Custodial Worker	17.89	21.33			
2	2	2	_					
			<u>TECHNICIANS</u>					
4	3	3	Registered Animal Health Technician	20.04	26.14			
4	3	3	_					
			NON EEO REPORTING					
1	1	1	Animal Adoption Vol/Coor	31,200.00	51,434.98			
1	0	0	Animal Control Supervisor I	40,000.00	65,909.15			
7	5	5	Animal Care Worker	17.10	21.33			
2	2	2	Canine Enrichment Specialist	16.56	21.33			
1	1	1	Shelter Operations Manager	40,000.00	80,000.00			
12	9	9	_					
		8	VACANT FULL TIME					
38	28	36	TOTAL FULL TIME					



	No. of Employees	5		Salary S	chedule	
Budget 2022	December 2022	Budget 2023	Position	Minimum	Maximum	
			PART TIME			
2	1	1	Animal Control Officer	19.87	20.27	
3	0	0	Animal Care Worker	17.10	21.33	
1	1	1	Animal Control Supervisor I	40,000.00	65,909.15	
1	0	0	Jr Clerk	24.21	25.18	
1	0	0	Registered Animal Health Technician	20.04	26.14	
3	2	2	Vet In Charge of Spay & Neut C	31,200.00	106,080.00	
11	4	4	_			
		7	VACANT PART TIME			
11	4	11	TOTAL PART TIME			
49	32	47	TOTAL DIVISION			



DIVISION OF CORRECTION

Lisa Scafidi, Corrections Liaison

Mission Statement

To provide for the incarceration of persons who have been arrested and convicted of crimes and sentenced by the court system

Following more than a decade of discussions and planning, Cleveland and Cuyahoga County entered into an agreement transferring all of Cleveland jail operations to the County Sheriff. The County Sheriff provides all prisoner services, including booking, processing, after booking medical care, and housing for individuals arrested by Cleveland police officers or sentenced by the Judges of Cleveland Municipal Court; and; for individuals arrested by agencies operating under Authorizing Agreements or Memorandums of Understanding with the City of Cleveland.

The Division of Correction continues to monitor the process to ensure compliance with the negotiated terms of the contract between the City and County and ensure the County provides the level of services required by the Agreement and Ohio Administrative code chapter 5120:1-8 "minimum standards for jails in Ohio';" and, validates County invoices for services provided.

	0.1.1.1.1.1.1.1.1.1.1.1.1.1.1.1.1.1.1.1	Historic Data						
	Output Metric	2020	2021	2022				
1	# Inmates received from County Fiscal for verification	10,182	10,008	7,019 **				
2	# Inmates verified as "Cleveland" inmates for payment	7,588	7,644	5,105 **				
3	# Inmate days received from County Fiscal for verification	53,758	55,988	39, 228 **				
4	# Inmate days approved for payment – per diem	23,958	25,033	18,400 **				
5	Savings from billing reconciliations (\$)	\$2,962,971	\$3,064,545	\$2,061,972**				

^{**} Note: 2022 Numbers reflect 1/1/22-10/31/22



DIVISION OF CORRECTION

Expenditures

		2020 Actual	 2021 Actual		2022 Unaudited	 2023 Budget
Salaries and Wages						
Full Time Permanent	\$	54,646	\$ 109,363	\$	139,784	\$ 144,718
Part-Time Permanent		19,057	4,395		_	_
Longevity		575	575		1,500	1,500
Wage Settlements		2,951	220		_	_
Bonus Incentive		_	_		2,000	_
Overtime		_	293		_	_
	\$	77,229	\$ 114,847	\$	143,284	\$ 146,218
Benefits						
Hospitalization	\$	14,416	\$ 17,627	\$	24,609	\$ 22,369
Prescription		3,187	3,901		4,473	4,662
Dental		825	951		1,047	1,146
Vision Care		93	149		182	216
Public Employees Retire System		10,964	16,484		19,780	20,680
Fica-Medicare		1,099	1,580		1,997	2,121
Workers' Compensation		475	78,794		315,318	40,553
Life Insurance		44	67		89	110
Unemployment Compensation		1,436	_		_	_
	\$	32,541	\$ 119,551	\$	367,495	\$ 91,857
Contractual Services						
Medical Services	\$	405,436	\$ 774,229	\$	434,539	\$ 750,000
Other Contractual	<u></u>	2,050,000	3,000,000		4,030,000	 3,000,000
	\$	2,455,436	\$ 3,774,229	\$	4,464,539	\$ 3,750,000
Materials & Supplies						
Office Supplies	\$	_	\$ 	\$	414	\$ 1,000
	\$	_	\$ _	\$	414	\$ 1,000
Interdepart Service Charges Charges From Print & Repro	\$	859	\$ 840	\$	890	\$ 1,126
charges from time a nepro	\$	859	\$ 840	\$	890	\$ 1,126
	\$	2,566,065	\$ 4,009,467	\$	4,976,622	\$ 3,990,201
Davis	<u>-</u>	<u> </u>	<u> </u>		<u> </u>	<u> </u>
Revenues		2020	2024		2022	2022
		2020 Actual	 2021 Actual		2022 Unaudited	 2023 Budget
Miscellaneous	\$	475	\$ 191,988	\$	1,746	\$ _
	\$	475	\$ 191,988		1,746	\$ _
				_		



DIVISION OF CORRECTION

	No. of Employees	;		Salary Se	chedule
Budget 2022	December 2022	Budget 2023	Position	Minimum	Maximum
			<u>PROFESSIONALS</u>		
1	2	2	Project Coordinator	31,200.00	99,702.63
1	2	2	_		
1	2	2	TOTAL FULL TIME		
			_		
1	2	2	TOTAL DIVISION		

279

POLICE INSPECTOR GENERAL

Karrie D. Howard, Director

Mission Statement

To assist the Division of Police in achieving compliance with policies, procedures, and the requirements set forth by the Consent Decree by planning and conducting reviews and audits.

In accordance with paragraphs 250-254 of the Consent Decree, the Police Inspector General will work in the Office of the Mayor, but will report to the Chief of Police. The duties of the Police Inspector General will include a review of the Division of Police policies and practices to determine compliance with state and federal law, effectiveness, consistency with principals to bias-free and community policing and procedural justice. Other duties of the Police Inspector General will include auditing compliance with policies and procedures, conduct investigations, analyze trends and develop specific recommendations for reform concerning policies, procedures, practices, training, and equipment to improve police services and accountability.

PROGRAM NAME: PUBLIC SAFETY INSPTECTOR GENERAL

OBJECTIVES: To work with the Division of Police to achieve compliance with policies,

procedures, state and federal laws, and the requirements of the Consent

Decree.

OBJECTIVES: To work with all Public Safety divisions to ensure continual compliance with

policies, procedures, state and federal laws.

ACTIVITIES: To fulfill the mandates of the Consent Decree, the Inspector General will

perform investigations, analyze trends, and make reports and recommendations, as appropriate, at the request of the Chief of Police or the

Mayor.

ACTIVITIES: The Inspector General will perform investigations, analyze trends, and

make reports and recommendations, as appropriate, at the request of the

Director of Public Safety or the Mayor.



POLICE INSPECTOR GENERAL

Expenditures

		2020 Actual		2021 Actual		2022 Unaudited		2023 Budget
Salaries and Wages								
Full Time Permanent	\$	120,961	\$	11,279	\$	_	\$	160,008
Separation Payments		_		7,218		_		_
	\$	120,961	\$	18,497	\$	_	\$	160,008
Benefits								
Hospitalization	\$	14,416	\$	1,201	\$	_	\$	30,504
Prescription		3,073		384		_		6,528
Dental		825		67		_		1,680
Vision Care		93		8		_		216
Public Employees Retire System		16,917		2,835		_		22,396
Fica-Medicare		1,718		264		_		2,314
Workers' Compensation		221		179		_		50
Life Insurance		44		4		_		120
	\$	37,308	\$	4,942	\$	_	\$	63,808
Other Training & Professional Dues								
Travel	\$	1,790	\$	_	\$	_	\$	2,000
Tuition & Registration Fees		1,150		_		_		3,000
Professional Dues & Subscript		390		_		_		1,000
	\$	3,330	\$	_	\$	_	\$	6,000
Contractual Services								
Professional Services	\$	_	\$	600	\$	_	\$	_
Mileage (Private Auto)		_		_		_		700
	\$	_	\$	600	\$	_	\$	700
Materials & Supplies								
Office Furniture & Equipment	\$	_	\$	_	\$	_	\$	3,750
Just In Time Office Supplies		102						1,500
	\$	102	\$	_	\$	_	\$	5,250
Interdepart Service Charges	.		,		,		¢	500
Charges From Print & Repro	\$		\$		\$		\$	500
	\$		\$		\$		\$	500
	\$	161,701	\$	24,039	\$		\$	236,266
Revenues								
		2020 Actual		2021 Actual		2022 Unaudited		2023 Budget
Miscellaneous	\$	221	\$	_	\$	_	\$	_
	\$	221	\$	_	\$	_	\$	_



POLICE INSPECTOR GENERAL

No. of Employees				Salary Schedule			
Budget 2022	December 2022	Budget 2023	Position	Minimum	Maximum		
			ADMINISTRATORS & OFFICIALS				
1	0	0	Police Inspector General	100,000.00	135,000.00		
1	0	0	-				
			<u>PROFESSIONALS</u>				
1	0	0	Auditor	31,200.00	69,316.65		
1	0	0	_				
		2	VACANT FULL TIME				
2	0	2	TOTAL FULL TIME				
			_				
2	0	2	TOTAL DIVISION				



DEPARTMENT OF JUSTICE

Dornat D. Drummond, Chief of Police

Mission Statement

To account for expenses directly related to the Consent Decree in the areas of recruiting, training, independent monitor review, additional personnel and information technology needs.

In addition to the Divisions of Office of Professional Standards, Police Review Board, Community Police Commission, and the Police Inspector General, the Consent Decree also requires additional functions that include: recruiting, training, independent monitor review, additional personnel and information technology needs.

The recruitment plan will include specific strategies for attracting a diverse group of applicants, including officers that are familiar with the different neighborhoods of Cleveland, who possess strategic thinking and problem solving skills, emotional maturity, interpersonal skills, and the ability to collaborate with a diverse cross-section of the community (Paragraph 304).

The Division of Police will ensure all officers receive adequate training to understand: (a) how to police effectively and safely in accordance with policies; and (b) the requirements of the Consent Decree, Ohio Law, and the Constitution and laws of the Unites States (Paragraph 269).

An independent monitor jointly selected by the City of Cleveland and the Department of Justice will serve as an agent of the court to assess and report whether the requirements of the Consent Decree have been implemented, and whether this implementation is resulting in constitutional and effective policing, professional treatment of individuals, and increased community trust of the Division of Police (Paragraph 350).

Additional Personnel will include:

- Implementation Coordinator (Paragraph 385) To facilitate the provision of data, documents, materials, and access to the City's and the Division of Police's personnel to the independent monitor, Department of Justice, and any other necessary parties to ensure compliance with the requirements of the Consent Decree.
- Civilian Head of Internal Affairs (Paragraph 178) A qualified citizen will be hired to report directly to the Chief of Police. This position will be someone who is not a current or former employee of the Division of Police, and is not a current or retired law enforcement officer.
- Crisis Intervention (Paragraph 131) A Captain and Sergeant of Police will work together to better facilitate communication between the Division of Police and members of the mental health community and to increase the effectiveness of the Crisis Intervention Program.
- The Division of Police will collect and maintain all data and records necessary to accurately evaluate its use of force, search and seizure practices, facilitate transparency, and, as permitted by law, broad public access to information related to the Division of Police. To fulfill the data analysis requirements of the Consent Decree, four information technology positions will be added and additional software will be purchased. (Paragraph 257)

DEPARTMENT OF JUSTICE

PROGRAM NAME: CONSENT DECREE ADDITIONAL PERSONNEL

OBJECTIVES: To account for the additional positions required by the Consent Decree in

the areas of Implementation Coordinator, Civilian Head of Internal Affairs,

and Crisis Intervention.

ACTIVITIES: Implementation Coordinator- Ensure that all data, documents and

records are maintained as provided in the Consent Agree and assist in

assigning implementation and compliance related tasks.

Civilian Head of Internal Affairs- Conduct objective, comprehensive, and

timely investigations of all internal allegations of officer misconduct.

Crisis Intervention- Develop and maintain partnerships with program stakeholders, participate in and implement changes recommended by the Advisory Committee, select candidates for designation of specialized CIT officers, and create ways to honor and recognize Crisis Intervention staff

when appropriate.

PROGRAM NAME:INFORMATION TECHNOLOGY

OBJECTIVES: To ensure collection, tracking, and reporting of data related specific stops

outlined in the Consent Decree.

ACTIVITIES: Routine reporting, an annual assessment to the independent monitor,

development of a protocol to accurately analyze data collected, issue reports

summarizing data, and ensure transparency.

PROGRAM NAME:MONITOR

OBJECTIVES: To work with Cleveland Division of Police to achieve compliance with the

requirements of the Consent Decree.

ACTIVITIES: To fulfill the mandates of the Consent Decree, the independent monitor will

perform compliance reviews, conduct biennial surveys, evaluate outcome measurements, develop a monitoring plan, provide recommendations, and

file written reports with the court every six months.

PROGRAM NAME:RECRUITMENT PLAN

OBJECTIVES: To revise the recruitment procedures and hiring to ensure that the Division

of Police attracts and hires a diverse group of qualified personnel.

ACTIVITIES: Develop and implement a recruitment policy and a strategic recruitment

plan that includes clear goals, objectives, and action steps for attracting

qualified applicants from a broad cross-section of the community.



DEPARTMENT OF JUSTICE

PROGRAM NAME:TRAINING

OBJECTIVES:

To train the Division of Police to reflect their commitment to procedural justice, bias-free policing, community policing, and will install agency expectations that officers police diligently, and have an understanding of commitment to the constitutional rights they encounter.

ACTIVITIES:

Develop and implement a written training plan for the Division of Police's recruit academy, probationary field training, and in-service training to ensure that recruits, and officers are trained to effectively and lawfully carry out their duties in accordance with the policies of the Division of Police, the requirements and goals of the Consent Decree, Ohio law, and the Constitution and laws of the United States.

285

DEPARTMENT OF JUSTICE

Expenditures

		2020 Actual	_	2021 Actual		2022 Unaudited		2023 Budget
Salaries and Wages								
Full Time Permanent	\$	409,443	\$	376,417	\$	398,978	\$	612,478
Part-Time Permanent		73,915		80,801		_		_
Uniformed Personnel		363,236		253,908		105,588		372,767
Uniformed Overtime		18,592		458,677		398,559		230,000
Longevity		3,625		1,975		2,275		4,875
Wage Settlements		225		_		_		_
Vacation Conversion		_		10,421		_		_
Separation Payments		244,631		6,819		106,491		_
Bonus Incentive		_		_		6,000		_
Overtime		2,084		2,533		66		4,000
Deferred Overtime Payments		2,172		_		_		_
	\$	1,117,923	\$	1,191,550	\$	1,017,957	\$	1,224,120
Benefits								
Hospitalization	\$	89,493	\$	80,636	\$	111,391	\$	174,180
Prescription		18,870		16,746		19,237		36,862
Dental		4,003		3,390		2,794		8,502
Vision Care		636		628		526		1,296
Public Employees Retire System		67,126		67,455		56,550		84,686
Police & Firemens Disab & Pens		78,587		139,174		100,845		117,540
Fica-Medicare		15,981		17,095		14,508		17,511
Workers' Compensation		7,397		9,903		9,323		7,821
Life Insurance		429		355		289		666
Clothing Allowance		1,333		1,200		133		2,000
Clothing Maintenance		3,200		2,400		2,400		4,000
	\$	287,056	\$	338,983	\$	317,996	\$	455,064
Other Training & Professional Dues								
Travel	\$	640	\$	_	\$	11,719	\$	18,850
Tuition & Registration Fees		8,065		4,565		21,397		37,050
Professional Dues & Subscript								500
	\$	8,705	\$	4,565	\$	33,116	\$	56,400
Contractual Services	.	F77	¢	255.000	,	15 704	,	F30 000
Professional Services	\$	577	\$	255,000	\$	15,784	\$	530,900
Mileage (Private Auto)		_				_		1,000
Advertising And Public Notice		_		75		297		_
Program Promotion		1,870		2,503		4,386		22,780
Parking In City Facilities		660		660		660		_
Other Contractual		814,820		1,063,519		1,143,593		1,264,539
	\$	817,927	\$	1,321,758	\$	1,164,721	\$	1,819,219



DEPARTMENT OF JUSTICE

Expenditures (Continued)

	 2020 Actual	 2021 Actual	 2022 Unaudited	 2023 Budget
Materials & Supplies				
Computer Software	\$ 224,739	\$ _	\$ _	\$ 10,900
Special Events Supplies	2,673	45	146	15,000
Just In Time Office Supplies	_	_	_	6,500
	\$ 227,412	\$ 45	\$ 146	\$ 32,400
Maintenance				
Maintenance Contracts	\$ 104,184	\$ 375,713	\$ 156,754	\$ 587,000
	\$ 104,184	\$ 375,713	\$ 156,754	\$ 587,000
Interdepart Service Charges				
Charges From Telephone Exch	\$ 5,007	\$ 4,375	\$ 2,749	\$ 3,234
Charges From Print & Repro	523	7,295	9,520	10,587
	\$ 5,529	\$ 11,670	\$ 12,269	\$ 13,821
	\$ 2,568,736	\$ 3,244,283	\$ 2,702,958	\$ 4,188,024
Revenues				
	 2020 Actual	2021 Actual	 2022 Unaudited	 2023 Budget
Miscellaneous	\$ 8,122	\$ 42,365	\$ 	\$
	\$ 8,122	\$ 42,365	\$ 	\$



DEPARTMENT OF JUSTICE

5.1.	No. of Employees			Salary S	chedule
Budget 2022	December 2022	Budget 2023	Position	Minimum	Maximum
			ADMINISTRATORS & OFFICIALS		
1	1	1	Special Assistant to the Mayor	31,200.00	133,803.08
1	0	0	Captain of Police	105,046.98	117,617.67
2	0	0	Sergeant of Police	77,938.60	87,411.66
4	1	1	_		
			<u>PROFESSIONALS</u>		
1	1	1	Data Base Administrator	39,937.34	126,746.59
1	1	1	Data Base Analyst	31,200.00	132,501.95
1	1	1	Project Manager II	31,200.00	92,196.66
3	3	3	_		
			PROTECTIVE SERVICES		
2	0	0	Patrol Officer I	67,619.00	75,345.72
2	0	0	_		
			NON EEO REPORTING		
4	0	0	Data Analysis Coordinator	31,200.00	99,176.13
4	0	0	_		
		4	VACANT FULL TIME		
		5	VACANT UNIFORM		
13	4	13	TOTAL FULL TIME		
			PART TIME		
1	0	0	Executive Assist To The Mayor	50,795.81	204,022.08
1	0	0	TOTAL PART TIME		
14		13	TOTAL DIVISION		
			=		



Frank Williams, Director

Mission Statement

Provide a sustainable, proactive approach to service delivery and recreational activities, which improves the quality of life for our residents and visitors. Provide consistent quality service, clean neighborhoods and safe right of ways for pedestrians, motorists, and visitors that make our city a better place to live, work and play. Operate and maintain clean, accessible, vibrant public spaces for exploration, relaxation, and exercise, while connecting culturally diverse venues of sports, entertainment, and educational experiences.

The Department of Public Works is responsible for planning, constructing, operating, and maintaining all city-owned parks, playgrounds, recreation centers, golf courses, cemeteries, Rockefeller Greenhouse, parking facilities, Markets, and the Cleveland Public Auditorium and Stadium; operation of movable bridges and viaducts; maintenance and repair of all streets and bridges including cleaning, snow removal and ice control, crack sealing and maintenance of all streets and boulevards; maintenance of all traffic control devices, determination and layout of all parking restrictions, design and placement of all traffic markings, traffic signs and traffic control devices; collection and control of all solid waste and recycling; purchase, repair and maintain the City's vehicle fleet. This Department also coordinates the functions of its Divisions with other Departments and offices of the City, and with Federal, State, County, and neighboring municipal agencies.

PROGRAM NAME:ADMINISTRATION

OBJECTIVES:

Control and supervise all activities and personnel of the Office of Administration; shall coordinate departmental support for the various divisions of the Department of Public Works in the areas of personnel, legislation, budgeting, purchasing, information technology and in such additional areas as are determined to be necessary by the Director of Public Works for the efficient operation of the Department; and shall perform such other duties as may from time to time be required by ordinance or by the Director of Public Works.

ACTIVITIES:

Coordinate and enforce all personnel, budget and purchasing, legislation and information technology policies and procedures. Enforce disciplinary actions, prepare and monitor budget revenue and expenditures. Manage technology projects and department specific software/hardware functions. Prepare and process legislation for the Department.

PROGRAM NAME:OPERATIONS

OBJECTIVES: To provide successful management of all operational activities with the

Department of Public works.

ACTIVITIES: Coordinate the operations of the divisions of Motor Vehicle, Park

Maintenance, Parking Facilities, Property Management, Streets, Traffic

Engineering, and Waste Collection.

PROGRAM NAME:RECREATION AND SPECIAL EVENTS

OBJECTIVES:

To coordinate and manage events within the City of Cleveland. To improve community awareness of programs and activities provided by the Department of Public Works. To provide recreation and leisure opportunities at the City's recreation facilities for Cleveland area residents of all ages. To provide a venue for meetings, trade shows and theatrical events.

ACTIVITIES:

Schedule vendor meetings as needed to ensure vendors have the required information to carry out events. Establish event calendars and other promotional literature to market department assets. Provide year round recreation programming and activity. Provide efficient operation of the Public Auditorium and the West Side Market.



Expenditures

		2020 Actual		2021 Actual		2022 Unaudited		2023 Budget
Salaries and Wages								
Full Time Permanent	\$	2,073,424	\$	1,842,753	\$	1,771,758	\$	2,198,828
Longevity		15,150		15,475		12,425		13,500
Vacation Conversion		_		13,630		_		_
Separation Payments		10,591		39,249		92,333		_
Bonus Incentive		_		_		25,000		_
Overtime		_		8,745		3,959		_
	\$	2,099,166	\$	1,919,853	\$	1,905,476	\$	2,212,328
Benefits								
Hospitalization	\$	365,001	\$	330,152	\$	331,934	\$	407,336
Prescription		75,716		68,366		63,395		83,126
Dental		19,182		17,010		15,945		22,055
Vision Care		2,991		2,934		2,496		3,544
Public Employees Retire System		291,213		274,077		250,340		311,777
Fica-Medicare		29,179		26,728		26,571		32,078
Workers' Compensation		18,637		19,315		48,691		26,103
Life Insurance		1,410		1,317		1,247		1,780
Unemployment Compensation		_		1,925		_		_
Clothing Allowance		400		400		400		400
Clothing Maintenance		150		150		150		150
	\$	803,879	\$	742,374	\$	741,170	\$	888,349
Other Training & Professional Dues								
Professional Dues & Subscript	\$		\$		\$	365	\$	2,000
	\$	_	\$	_	\$	365	\$	2,000
Contractual Services	<u>,</u>		÷	500	¢		¢	2.150
Professional Services	\$	-	\$	598	\$	_	\$	2,150
Parking In City Facilities		2,310		2,231		2,233		5,780
Insurance And Official Bonds		_		_		_		250
Property Rental		166,347		166,347		166,347		166,347
Other Contractual		_		_		101,412		_
Credit Card Processing Fees								2,000
	\$	168,657	\$	169,176	\$	269,991	\$	176,527



Expenditures (Continued)

	 2020 Actual	2021 Actual	 2022 Unaudited	 2023 Budget
Materials & Supplies				
Computer Software	_	_	_	28,000
Clothing	_	_	_	1,200
Office Furniture & Equipment	_	_	7,502	17,804
Other Supplies	_	5,842	3,474	200
Special Events Supplies	_	_	2,000	15,000
Just In Time Office Supplies	1,813	2,973	4,059	5,200
	\$ 1,813	\$ 8,815	\$ 17,034	\$ 77,404
Interdepart Service Charges				
Charges From Telephone Exch	\$ 7,610	\$ 8,318	\$ 8,567	\$ 10,078
Charges From Print & Repro	8,089	11,691	20,392	22,677
Charges From Central Storeroom	312	242	659	1,000
Charges From M.V.M.	2,588	3,133	10,841	10,110
	\$ 18,598	\$ 23,384	\$ 40,459	\$ 43,865
Capital Outlay				
Transfer To Capital Project	\$ 	\$ 	\$ 175,000	\$
	\$ 	\$ 	\$ 175,000	\$
	\$ 3,092,113	\$ 2,863,603	\$ 3,149,495	\$ 3,400,473
Revenues				
	 2020 Actual	2021 Actual	 2022 Unaudited	2023 Budget
Charges For Services	\$ 15,137	\$ 36,430	\$ 39,263	\$ 70,000
Licenses & Permits	300	_	_	_
Miscellaneous	46,715	137,829	18,097	20,000
	\$ 62,152	\$ 174,259	\$ 57,360	\$ 90,000



	o. of Employees			Salary So	chedule
Budget 2022	December 2022	Budget 2023	Position	Minimum	Maximum
			ADMINISTRATORS & OFFICIALS		
2	1	1	Assistant Director	36,590.39	165,322.61
1	1	1	Director of Public Works	50,795.81	204,022.08
1	0	0	Manager of Administration	40,314.82	143,541.17
1	0	0	Manager of Events	31,200.00	91,940.88
1	0	0	Public Auditorium Sales Manager	31,200.00	122,307.89
6		2	- Table Additional Sales Manager	31,200.00	122,307.03
V	2	2	ADMINISTRATIVE SUPPORT		
1	1	1	Chief Clerk	31,200.00	58,873.98
1	0	0	Principal Clerk	17.01	27.55
2	1	1	- Tillicipal Clerk	17.01	27.55
2	ı	'	<u>PROFESSIONALS</u>		
2	2	2	Administrative Manager	31,200.00	154,629.45
6	6	6	Assistant Administrator	31,200.00	90,644.85
1	1	1	Assistant Manager of Marketing	31,200.00	86,215.32
1	1	1	Assistant Manager of Recreation	31,200.00	66,938.64
			_		
3	3	3	Budget Analyst Data Base Administrator	31,200.00	69,316.65
1	1	1		39,937.34	126,746.59
1	1	1	Payroll Specialist	31,200.00	69,316.65
4	3	3	Personnel Administrator	31,200.00	91,088.49
6	5	5	Project Coordinator	31,200.00	99,702.63
1	1	1	Project Director	31,200.00	88,646.98
2	0	0	Senior Personnel Assistant	31,200.00	69,316.65
28	24	24			
			<u>TECHNICIANS</u>		
1	1	1	Accident & Safety Inspector	23.94	25.94
1		1	PC Technician	31,200.00	53,769.65
2	2	2	_		
		7	VACANT FULL TIME		
38		36	TOTAL FULL TIME		
38	29	36	TOTAL DIVISION		

Samuel Gissentaner, Commissioner

Mission Statement

To provide recreation opportunities for Cleveland area residents of all age groups.

The Division of Recreation operates 21 recreation centers (includes an indoor roller rink, outdoor roller and ice skating rink, and a residential camp), 1 arts center, 19 indoor pools, 22 outdoor pools, 2 football complex / one with a track, 1 baseball complex and permits 155 ballfields, (including 4 ball-field complexes). Each facility provides recreational opportunities for all ages and interest groups. The involvement of neighborhood residents will continue to be a priority via Friends of Recreation Councils that assist with programming and evaluation.

PROGRAM NAME: CAMPING

OBJECTIVES: To provide recreational opportunities for youth services involving camping

and other outdoor environmental activities.

ACTIVITIES: Operate a summer residential camp program for youth between the ages 9 to

13. Conduct a day camp program for seniors in conjunction with various senior centers throughout the City of Cleveland. Conduct a holistic life program for youth in Conjunction with Cleveland Public Schools.

PROGRAM NAME: CULTURAL ARTS

OBJECTIVES: To provide cultural arts to City residents.

ACTIVITIES: Organize programs in drama, dance, painting, drawing, cartoon arts,

ceramics and pottery.

PROGRAM NAME: FOOD SERVICE PROGRAM

OBJECTIVES: To supplement the dietary requirements of children.

ACTIVITIES: Provide free meals for City of Cleveland youth 18 years of age and under for

both after school and Summer meals.

PROGRAM NAME:ORGANIZED SPORTS

OBJECTIVES: To provide ongoing planning, development and coordination of a variety of

sports programs, both traditional and non-traditional.

ACTIVITIES: Promotes league play in basketball, baseball, softball, football, soccer etc.

PROGRAM NAME:RECREATION CENTERS

OBJECTIVES: To provide year around recreation programs and activities to City residents.

ACTIVITIES: Operate and maintain recreation centers. Develop and implement year

round activities for all ages.

PROGRAM NAME:SUMMER PROGRAMS

OBJECTIVES: To provide supplemental recreation activities to City residents during the

summer season.

ACTIVITIES: Conduct activities in pools, ball-fields, and in recreation centers.



	Output Metric	2020	2021	2022
1	Admittances (# of visitors)	187,598	160,984	326,331
2	Organized Program Participation – Ran by the City (# of participants)	43,089	22,403	33,856
3	Total Lifeguards	30	62	72



Expenditures

•		2020 Actual		2021 Actual		2022 Unaudited		2023 Budget
Salaries and Wages								
Full Time Permanent	\$	4,724,899	\$	4,922,503	\$	4,488,557	\$	5,061,369
Seasonal		151,499		525,851		989,399		1,130,000
Part-Time Permanent		1,469,801		1,218,600		1,622,976		1,332,351
Injury Pay		_		9,161		2,942		_
Longevity		30,900		31,550		28,625		39,900
Wage Settlements		1,360		151		_		_
Vacation Conversion		_		45,160		_		_
Separation Payments		3,187		156,048		41,054		30,000
Bonus Incentive		_		_		42,000		_
Overtime		66,709		203,082		157,566		72,900
	\$	6,448,355	\$	7,112,108	\$	7,373,118	\$	7,666,520
Benefits								
Hospitalization	\$	1,062,409	\$	1,044,581	\$	998,530	\$	1,203,157
Prescription		224,636		221,358		195,979		250,396
Dental		52,521		51,001		43,635		61,133
Vision Care		8,410		8,253		7,067		10,152
Public Employees Retire System		928,208		1,030,253		1,025,599		1,074,836
Fica-Medicare		88,249		98,031		102,101		108,182
Workers' Compensation		65,772		121,850		176,072		150,000
Life Insurance		5,402		5,291		5,002		6,321
Unemployment Compensation		51,588		9,362		2,382		6,000
Clothing Allowance		400		4,500		4,700		400
Clothing Maintenance		1,500		1,950				150
	\$	2,489,095	\$	2,596,428	\$	2,561,066	\$	2,870,727
Other Training & Professional Dues	÷	02.004	ċ	20.100	ċ	40 221	ċ	100.000
Travel	\$	93,984	\$	20,188	\$	40,231	\$	100,000
Tuition & Registration Fees		1,155		93,768		_		570
Professional Dues & Subscript	\$	OF 130	\$	112.056	-	40 221	\$	360
Utilities	\$	95,139	Þ	113,956	Þ	40,231	Þ	100,930
Brokered Gas Supply	\$	193,079	\$	254,118	\$	524,158	\$	490,684
Gas		132,766		149,777		205,988		234,459
Electricity - Cpp		915,765		1,072,312		1,155,086		1,245,709
Electricity - Other		102,836		92,175		123,162		122,004
Security & Monitoring System		13,092		13,872		23,555		15,000
Contractual Utilities		32,096		24,851		33,170		99,000
	\$	1,389,635	\$	1,607,104	\$	2,065,119	\$	2,206,856

Expenditures (Continued)

	 2020 Actual	 2021 Actual	 2022 Unaudited	 2023 Budget
Contractual Services				
Professional Services	\$ 35,386	\$ 24,818	\$ 30,851	\$ 48,270
Mileage (Private Auto)	10	_	7,638	9,000
Waste Disposal Fee - Ohio EPA	_	681	_	_
Parking In City Facilities	6,201	4,981	5,193	7,840
Taxes	_	_	2,008	_
Other Contractual	1,793,955	2,052,430	2,153,618	2,159,370
Bank Service Fees	(125)	(427)	_	_
	\$ 1,835,428	\$ 2,082,483	\$ 2,199,308	\$ 2,224,480
Materials & Supplies				
Chemical	\$ 3,637	\$ 81,463	\$ 110,902	\$ 150,000
Clothing	5,428	10,546	6,863	8,835
Small Equipment	1,996	3,946	3,808	8,000
Electrical Supplies	_	1,184	_	2,250
Hygiene And Cleaning Supplies	3,400	1,630	1,854	3,600
Aquatics (Pool) Supplies	9,029	19,687	999	17,000
Playground Equipment And Suppl	_	2,201	_	15,000
Medical Supplies	86	_	959	1,350
Food	14,378	11,967	27,098	25,000
Other Supplies	2,619	15,325	5,593	12,300
Arts & Crafts Supplies	35,880	33,204	39,522	35,000
Sporting Goods Supplies	11,282	97,299	66,382	75,000
Just In Time Office Supplies	1,219	4,960	5,173	8,300
	\$ 88,954	\$ 283,413	\$ 269,152	\$ 361,635
Maintenance				
Maintenance Contracts	\$ 3,675	\$ 2,183	\$ 2,183	\$ 3,600
Maintenance Machinery & Tools	4,917	5,020	3,450	8,000
Maintenance Fire Apparatus	5,396	4,950	6,330	7,000
Repair Parts	12,670	26,245	_	50,000
Car Washes	630	180	_	450
Maintenance Misc. Equipment	10,533	3,740	10,688	4,000
Maintenance Building	300	750	720	_
	\$ 38,121	\$ 43,067	\$ 23,371	\$ 73,050
Interdepart Service Charges				
Charges From Telephone Exch	\$ 226,210	\$ 139,775	\$ 111,947	\$ 131,695
Charges From Radio Comm System	3,885	9,274	5,671	9,491
Charges From W.P.C.	_	432	664	_
Charges From Print & Repro	16,831	16,948	26,366	30,000



Expenditures (Continued)

	 2020 Actual	 2021 Actual	 2022 Unaudited	 2023 Budget
Charges From Central Storeroom	505	434	396	470
Charges From M.V.M.	169,304	157,793	209,176	195,000
Charges From Waste Collection	16,322	16,380	16,350	20,000
	\$ 433,056	\$ 341,037	\$ 370,569	\$ 386,656
	\$ 12,817,782	\$ 14,179,597	\$ 14,901,933	\$ 15,890,854

Revenues

	_	2020 Actual	 2021 Actual	 2022 Unaudited	 2023 Budget
Grant Revenue	\$	_	\$ 15,000	\$ _	\$ _
Licenses & Permits		1,000	_	20	_
Miscellaneous		66,667	426,932	54,589	9,000
	\$	67,667	\$ 441,932	\$ 54,609	\$ 9,000

	No. of Employees			Salary S	chedule
Budget 2022	December 2022	Budget 2023	Position	Minimum	Maximum
			ADMINISTRATORS & OFFICIALS		
1	0	0	Assistant Commissioner of Recreation	31,200.00	101,308.95
1	1	1	Commissioner of Recreation	42,758.15	173,874.06
1	2	2	Deputy Commissioner of Recreation	31,200.00	97,137.68
6	6	6	Manager of Recreation	40,000.00	91,940.88
9	9	9	_		
			ADMINISTRATIVE SUPPORT		
22	12	12	Junior Clerk	24.21	25.18
1	1	1	Private Secretary	19.49	24.59
2	2	2	Secretary	15.61	20.52
25	15	15	_		
			<u>PROFESSIONALS</u>		
1	1	1	Administrative Manager	31,200.00	154,629.45
1	2	2	Assistant Administrator	31,200.00	90,644.85
4	3	3	Assistant Manager of Recreation	31,200.00	66,938.64
1	0	0	Project Coordinator	31,200.00	99,702.63
23	22	22	Recreation Center Manager	32,500.00	84,486.93
30	28	28	_		



	No. of Employees			Salary S	chedule
Budget 2022	December 2022	Budget 2023	Position	Minimum	Maximum
			SERVICE & MAINTENANCE		
1	1	1	Real Estate Maintenance Man	19.88	21.88
1	1	1	_		
			<u>TECHNICIAN</u>		
20	12	12	Physical Director	15.00	22.38
53	34	34	Recreation Instructor II	17.51	18.57
1	0	0	Recreation Instructor III	17.51	18.57
74	46	46	_		
		31	VACANT FULL TIME		
139	99	130	TOTAL FULL TIME		
		43	VACANT PART TIME		
195	152	195	TOTAL PART TIME		
		243	VACANT SEASONAL		
263	20	263	TOTAL SEASONAL*		
597	271	588	TOTAL DIVISION		

299

DIVISION OF PARKING FACILITIES

Kim Johnson, Commissioner

Mission Statement

To provide adequate Off-Street parking throughout the downtown area and to enforce the On-Street parking throughout the City of Cleveland.

PROGRAM NAME:ON-STREET

OBJECTIVES: To provide for the on-street parking needs of the City of Cleveland.

ACTIVITIES: Enforce parking regulations. Repair and maintain the current parking

meters. Evaluate the parking needs of the City of Cleveland. Compile and maintain accurate records pertaining to parking meter repairs. Propose regulations that will provide rapid curb turnover as well as increase the

supply of available on-street parking areas.

PROGRAM NAME:OFF-STREET

OBJECTIVES: To provide off-street parking within the City of Cleveland

ACTIVITIES: Continue to improve operations. Manage all Community Development

properties not being developed but currently being operated as public parking lots, until such time as development becomes feasible. Oversee and

monitor parking at the Gateway Garages.

	Outrot Martin		Historic Data	
	Output Metric	2020	2021	2022
1	Willard Garage Revenue	\$1,206,329	\$1,407,018	\$1,614,607
2	Gateway East Garage Revenue	\$1,030,833	\$1,496,125	\$1,968,625
3	Municipal Lot Revenue	\$435,280	\$567,221	\$477,582
4	Meter Collection Revenue	\$565,868	\$736,698	\$869,897
5	West Side Market Parking Lots Revenue	\$211,214	\$226,627	\$440,753



DIVISION OF PARKING FACILITIES

Expenditures

	 2020 Actual	 2021 Actual		2022 Unaudited		2023 Budget
Salaries and Wages						
Full Time Permanent	\$ 557,331	\$ 529,457	\$	470,386	\$	546,139
Longevity	6,325	5,850		5,775		6,350
Separation Payments	4,712	1,143		2,179		_
Bonus Incentive	_	_		3,000		_
Overtime	 522	 		_		5,000
	\$ 568,890	\$ 536,450	\$	481,340	\$	557,489
Benefits						
Hospitalization	\$ 172,396	\$ 153,812	\$	168,426	\$	168,221
Prescription	35,996	32,222		31,979		36,378
Dental	9,199	8,006		7,266		8,868
Vision Care	1,409	1,364		1,152		1,504
Public Employees Retire System	81,194	76,096		66,624		80,571
Fica-Medicare	7,885	7,442		6,593		8,132
Workers' Compensation	6,422	20,286		25,973		16,502
Life Insurance	726	673		607		775
Unemployment Compensation	4,216	_		_		_
Clothing Allowance	3,883	3,075		2,500		3,575
Clothing Maintenance	 4,200	3,850		3,500		4,750
	\$ 327,525	\$ 306,827	\$	314,620	\$	329,276
Interdepart Service Charges						
Charges From Telephone Exch	\$ 9,476	\$ 7,613	\$	6,396	\$	7,524
Charges From Radio Comm System	14,528	29,925		19,280		37,000
Charges From M.V.M.	 42,652	 62,601	_	45,615	_	58,500
	\$ 66,656	\$ 100,139	\$	71,292	\$	103,024
	\$ 963,071	\$ 943,416	\$	867,251	\$	989,789
Revenues						
	 2020 Actual	2021 Actual		2022 Unaudited		2023 Budget
Miscellaneous	\$ 6,422	\$ 36,667	\$	_	\$	_
	\$ 6,422	\$ 36,667	\$		\$	_



DIVISION OF PARKING FACILITIES

	No. of Employees			Salary S	chedule
Budget 2022	December 2022	Budget 2023	Position	Minimum	Maximum
			<u>PROFESSIONALS</u>		
2	2	2	Supervisor of Parking Enforcement	31,200.00	44,904.32
2	2	2	_		
			SERVICE & MAINTENANCE		
11	9	9	Parking Enforcement Officer	17.51	17.86
11	9	9	_		
			<u>TECHNICIANS</u>		
1	1	1	Parking Meter Foreman	31,200.00	49,695.93
1	1	1	Parking Meter Serviceman	19.13	19.94
2	2	2	_		
		1	VACANT FULL TIME		
15	13	14	TOTAL FULL TIME		
15	13	14	TOTAL DIVISION		



Thomas A. Nagel, Commissioner

Mission Statement

Provide the City of Cleveland's various general fund and selected enterprise units a facilities maintenance service to propagate clean, safe and energy efficient facilities

PROGRAM NAME:BUILDING OPERATIONS & MAINTENANCE

OBJECTIVES: To provide equipment operators and repair technicians for building HVAC,

emergency systems and equipment, power distribution, lighting, and other

functions necessary to operate a public facility.

ACTIVITIES: Operate chillers, boilers, and fans. Maintain comfortable building interior

temperatures throughout the various seasons. Maintain emergency systems in readiness and keep operational during actual emergencies. Perform the various maintenance and repair functions needed to keep a public facility

operational.

PROGRAM NAME:CAPITAL REPAIRS & IMPROVEMENTS

OBJECTIVES: To provide in-house labor for emergency repairs and planned improvements

to City buildings infrastructures.

ACTIVITIES: Repair, replace and/or add large mechanical, electrical, and plumbing

systems and equipment. Perform related duties upon doors, windows, roofs, walls, ceilings, sidewalks, driveways, sewers and landscape irrigation systems. Remodel interior spaces to accommodate changes in use of the

facility or changes to existing operations.

PROGRAM NAME:FACILITIES SECURITY

OBJECTIVES: Provide point of entry security at City Hall and Hough Multi Purpose

buildings.

ACTIVITIES: Assign Guards to these buildings during operating hours for the purpose of

public safety while visiting the facility. Maintain electronic surveillance

systems, security and burglar monitoring systems.

PROGRAM NAME:HOUSEKEEPING SERVICES

OBJECTIVES: To provide for routine and daily cleaning of selected facilities throughout the

city.

ACTIVITIES: Assign Custodial personnel at facilities in need of daily cleaning due to

heavy use by the general public and/or employees. Provide roving cleaning crews weekly to facilities that do not have a heavy usage pattern. Facilitate the timely removal of trash from buildings and provide preventive pest

control.

303

DIVISION OF PROPERTY MANAGEMENT

	0.1.100.1.1		Historic Data	
	Output Metric	2020	2021	2022
1	Service Requests, Received/Completed	N/A	N/A	1,670 / 1,034
2	Work Orders, Issued/Completed	N/A	N/A	1,551 / 1,308
3	Capital Maintenance Number Contracts / Money Utilized	N/A	N/A	6 / \$1,715,187
4	Staffing % of Budgeted	N/A	N/A	92%



Expenditures

		2020 Actual		2021 Actual		2022 Unaudited		2023 Budget
Salaries and Wages								
Full Time Permanent	\$	3,960,152	\$	4,026,112	\$	4,239,648	\$	4,533,655
Part-Time Permanent		40,226		34,401		_		_
Injury Pay		_		_		12,813		_
Longevity		23,875		24,100		25,525		29,075
Wage Settlements		299		30		_		_
Vacation Conversion		_		17,408		_		_
Separation Payments		15,943		5,839		93,186		20,000
Bonus Incentive		_		_		26,000		_
Overtime		160,128		346,639		444,083		184,979
	\$	4,200,622	\$	4,454,529	\$	4,841,255	\$	4,767,709
Benefits								
Hospitalization	\$	765,863	\$	722,215	\$	709,532	\$	762,907
Prescription		166,240		149,036		159,399		158,120
Dental		40,655		37,139		36,424		39,312
Vision Care		6,166		6,138		5,667		6,580
Public Employees Retire System		606,542		622,905		659,892		653,914
Fica-Medicare		58,280		61,225		67,278		66,056
Workers' Compensation		38,657		45,545		59,111		69,620
Life Insurance		3,066		2,956		3,064		3,795
Unemployment Compensation		3,777		1,523		513		2,000
Clothing Allowance		6,620		4,530		5,350		13,975
Tool Insurance		1,200		800		1,000		_
Clothing Maintenance		7,525		7,425		8,200		8,025
	\$	1,704,589	\$	1,661,436	\$	1,715,429	\$	1,784,304
Other Training & Professional Dues								
Tuition & Registration Fees	\$	_	\$	_	\$	_	\$	10,000
Professional Dues & Subscript		72				68		650
	\$	72	\$	_	\$	68	\$	10,650
Utilities Dealers of Conference	,	16 201	÷	22.271	÷	44.226	Ċ.	45.025
Brokered Gas Supply	\$	16,391	\$	22,371	\$	44,226	\$	45,835
Gas		8,769		9,293		13,095		19,256
Electricity - Cpp		470,896		503,529		515,707		672,896
Electricity - Other		3,027		2,438		3,585		3,961
Steam		941,013		773,851		1,245,862		1,036,462
Combinatival Souriess	\$	1,440,096	\$	1,311,482	\$	1,822,475	\$	1,778,410
Contractual Services Professional Services	\$	_	\$	11,454	\$	2,100	\$	7,396
Mileage (Private Auto)	Į.	_	J	11,17	J	739	Ţ	7,390
mileage (i rivate Auto)		_		_		/39		_



Expenditures (Continued)

	 2020 Actual	 2021 Actual	 2022 Unaudited	 2023 Budget
Security Services	72,112	31,056	67,141	75,000
Parking In City Facilities	2,922	3,769	4,969	3,600
Other Contractual	_	_	7,260	2,103
	\$ 75,034	\$ 46,278	\$ 82,209	\$ 88,099
Materials & Supplies				
Chemical	\$ 25,478	\$ 9,000	\$ 25,032	\$ 4,500
Clothing	7,150	12,850	19,824	6,000
Hardware & Small Tools	_	10,000	_	1,000
Electrical Supplies	14,906	30,000	30,000	35,000
Hygiene And Cleaning Supplies	162,588	65,000	113,402	160,000
Painting Equipment & Supplies	2,500	3,302	3,100	_
Heating And Air Filters	2,750	11,000	20,000	5,000
Medical Supplies	2,984	_	_	800
Other Supplies	1,171	965	1,327	_
Safety Equipment	13,781	3,144	_	30,000
Just In Time Office Supplies	497	1,174	653	1,750
Building Maintenance Supplies	2,157	24,163	3,999	10,000
	\$ 235,962	\$ 170,597	\$ 217,337	\$ 254,050
Maintenance				
Maintenance Contracts	\$ _	\$ 40,000	\$ _	\$ 2,500
Maintenance Machinery & Tools	30,960	70,371	47,993	102,417
Maintenance Fire Apparatus	1,691	_	72,673	63,581
Repair Parts	_	2,495	_	_
Maintenance Building	 11,223	 29,872	55,489	 8,100
	\$ 43,874	\$ 142,738	\$ 176,155	\$ 176,598
Interdepart Service Charges				
Charges From Telephone Exch	\$ 51,661	\$ 52,671	\$ 45,014	\$ 52,955
Charges From Radio Comm System	7,770	17,753	11,779	21,065
Charges From Water	_	_	_	450
Charges From W.P.C.	_	_	_	900
Charges From Print & Repro	2,402	3,405	4,867	5,415
Charges From Central Storeroom	267	320	234	350
Charges From M.V.M.	128,711	130,944	161,480	150,530
Charges From Waste Collection	 2,392	 2,346	 2,185	 5,000
	\$ 193,203	\$ 207,439	\$ 225,559	\$ 236,665
	\$ 7,893,451	\$ 7,994,500	\$ 9,080,487	\$ 9,096,485



Revenues

	 2020 Actual	 2021 Actual	 2022 Unaudited	 2023 Budget
Charges For Services	\$ 81,378	\$ 77,258	\$ 73,473	\$ 77,248
Miscellaneous	57,563	1,278,097	65,161	1,300,000
	\$ 138,941	\$ 1,355,355	\$ 138,634	\$ 1,377,248

	No. of Employees			Salary S	chedule
Budget 2022	December 2022	Budget 2023	Position	Minimum	Maximum
			ADMINISTRATORS & OFFICIALS		
1	1	1	Commissioner of Property Management	45,201.46	172,574.85
1	1	1	Manager of General Maintenance	31,200.00	91,940.88
2	2	2	_		
			ADMINISTRATIVE SUPPORT		
1	1	1	Private Secretary	19.49	24.59
1	1	1	_		
			<u>PROFESSIONALS</u>		
1	1	1	Administrative Manager	31,200.00	154,629.45
2	1	1	Assistant Custodian	31,200.00	57,067.41
5	5	5	Building Stationary Engineer	22.14	35.14
8	7	7	_		
			SERVICE & MAINTENANCE		
24	21	21	Custodial Worker	17.89	21.33
2	2	2	Custodial Worker Supervisor	22.04	24.04
1	1	1	Custodian	31,200.00	83,376.71
3	3	3	Guard	19.47	20.18
1	1	1	Mechanical Handyman	19.61	21.61
13	12	12	Municipal Service Laborer	18.82	20.82
44	40	40	_		
			SKILLED CRAFT		
2	2	2	Carpenter	45.20	56.50
1	1	1	Carpenter Unit Leader	46.45	57.75
1	1	1	Cement Finisher	44.60	55.75



	No. of Employees			Salary S	chedule
Budget 2022	December 2022	Budget 2023	Position	Minimum	Maximum
1	1	1	Chief Building Stationary Engineer	23.67	36.67
4	2	2	Electrical Worker	50.90	63.63
3	3	3	Painter	36.85	46.06
1	1	1	Plasterer	39.73	49.66
5	5	5	Plumber	52.38	65.47
1	1	1	Plumber Foreman	53.63	66.72
1	1	1	Roofer	45.68	57.10
1	1	1	Sheetmetal Worker	55.84	69.80
21	19	19	_		
		2	VACANT FULL TIME		
76	69	71	TOTAL FULL TIME		
	=		=		
76	69	71	TOTAL DIVISION		



Anthony W. Scott, Commissioner

Mission Statement

To provide the City and its neighborhoods with safe and well-maintained parks, trees, gardens, vacant properties and cemeteries.

PROGRAM NAME: CEMETERY MAINTENANCE & SERVICES

OBJECTIVES: To provide for burials and maintenance to Cleveland's Cemetery properties.

ACTIVITIES: Maintain grounds. Provide burial services.

PROGRAM NAME:FIELD MAINTENANCE

OBJECTIVES: To maintain athletic fields and other grounds.

ACTIVITIES: To drag and line ball diamonds to maintain athletic recreational fields and

properties.

PROGRAM NAME:HORTICULTURE, MALL, AND CULTURAL GARDENS

OBJECTIVES: To operate the City Greenhouse.

ACTIVITIES: Develop and maintain an awareness and appreciation of natural foliage in

formal gardens and park areas. Propagate plant material for seasonal displays. Plant and maintain formal gardens, plazas, malls, and other

formal park areas.

PROGRAM NAME: VACANT PROPERTY CUTTING AND CLEANING

OBJECTIVES: To keep vacant properties within the City aesthetically pleasing and to

eliminate health and safety hazards.

ACTIVITIES: Cut weeds and remove debris from vacant properties.

PROGRAM NAME:PARKS GROUND MAINTENANCE

OBJECTIVES: To provide pleasant and attractive public areas.

ACTIVITIES: Cut grass, seed, edge, prune trees and underbrush, mulch, remove debris,

etc.

PROGRAM NAME:SNOW REMOVAL

To provide access around City Hall, Public Square and quadrants, Malls A, B and C, and other City facilities as directed **OBJECTIVES:**

ACTIVITIES: Remove snow from around recreation centers, sidewalks, parking lots,

walkways, bus stops and fire hydrants on City property.

PROGRAM NAME: URBAN FORESTRY

OBJECTIVES: To provide a safe and low risk urban forest while striving to preserve its

natural beauty.

ACTIVITIES: Remove dead and hazardous trees. Prevent unsafe conditions relating to

tree growth. Trim trees for clearance of streetlights, traffic signals and

signs, pedestrian and vehicular traffic, as well as building clearance. Remove overgrown tree roots that cause raised sidewalks, and overgrown tree lawns. Provide public information regarding the care of trees to concerned citizens.

PROGRAM NAME: VEHICLE AND EQUIPMENT REPAIR

OBJECTIVES: To provide mechanical services to off road equipment and vehicles (first

echelon maintenance).

ACTIVITIES: Repair mowers, tractors, trimmers, turf vacs, leaf blowers, weed eaters,

chain saws, mounted equipment, and assorted hand held equipment.

PROGRAM NAME:WAREHOUSE / OPERATIONS HEADQUARTERS

OBJECTIVES: To provide and accurately define the duties and assignments of personnel in

order to provide maximum service levels and to provide adequate storage

and maintenance of tools and equipment.

ACTIVITIES: Planning research reports and deliveries. Maintain the warehouse and its

grounds.

Park Maintenance

	Outrot Matria	Historic Data					
	Output Metric	2020	2021	2022			
1	Trees pruned	-	3,433	2,105			
2	New trees planted	-	1,246	350			
3	Stumps grinded	-	338	162			
4	Vacant lots serviced	-	-	27,039			
5	Vacant structures serviced	-	2,550	3,555			
6	Illegal dump sites serviced (Winter)	-	233	110			

^{*}Notes: Blanks indicate unavailable or incomplete data for respective years and metrics.

Cemeteries

	0.1.18415	Historic Data				
·	Output Metric	2020	2021	2022		
1	Internments Performed	1,374	1,511	1,316		
2	Headstones Set	561	1,005	1,004		
3	Service Requests Completed	958	1,673	1,158		



Expenditures

		2020 Actual		2021 Actual		2022 Unaudited		2023 Budget
Salaries and Wages								
Full Time Permanent	\$	5,145,341	\$	5,586,277	\$	4,929,025	\$	5,362,475
Seasonal		1,707,819		1,957,048		1,697,852		1,817,320
Longevity		37,775		36,250		36,950		44,150
Wage Settlements		7,487		11		351		_
Vacation Conversion		_		2,168		_		_
Separation Payments		95,902		13,252		53,694		44,428
Bonus Incentive		800		500		13,500		_
Overtime		149,307		204,447		611,656		123,930
	\$	7,144,432	\$	7,799,953	\$	7,343,029	\$	7,392,303
Benefits								
Hospitalization	\$	1,241,861	\$	1,277,457	\$	1,253,024	\$	1,286,085
Prescription		260,721		267,629		251,761		264,942
Dental		59,557		59,968		51,704		64,122
Vision Care		9,148		9,958		8,311		10,684
Public Employees Retire System		1,013,125		1,093,833		1,020,891		1,050,442
Fica-Medicare		99,734		108,900		101,997		105,822
Workers' Compensation		66,777		174,656		347,381		661,290
Life Insurance		4,787		4,836		4,329		5,734
Unemployment Compensation		238,676		71,163		244,749		145,000
Clothing Allowance		34,442		35,707		32,200		33,225
Tool Insurance		5,000		5,000		5,000		5,000
Clothing Maintenance		13,457		13,725		12,900		15,775
	\$	3,047,286	\$	3,122,832	\$	3,334,246	\$	3,648,121
Other Training & Professional Dues								
Travel	\$	645	\$	_	\$	_	\$	_
Tuition & Registration Fees		70		70		175		25,000
	\$	715	\$	70	\$	175	\$	25,000
Utilities		40.404		54044		05.057		00.040
Brokered Gas Supply	\$	42,421	\$	54,844	\$	95,857	\$	89,213
Gas		28,405		27,179		31,962		49,322
Electricity - Cpp		456,921		492,223		470,775		633,782
Electricity - Other		33,476		30,657		38,465		40,955
Steam		12,273		11,210		12,515		14,320
Security & Monitoring System				763		3,081		4,108
	\$	573,496	\$	616,877	\$	652,655	\$	831,700
Contractual Services Professional Services	خ	02.760	ċ		ċ	20 517	ċ	10 176
	\$	92,769	\$	- (10	\$	20,517	\$	12,176
Waste Disposal		225		610		4,010		1,350

311

DIVISION OF PARK MAINTENANCE & PROPERTIES

Expenditures (Continued)

		2020 Actual		2021 Actual		2022 Unaudited		2023 Budget
Medical Services		_		_		_		1,349
Program Promotion		_		_		440		_
Parking In City Facilities		605		1,163		1,328		1,360
Property Rental		43,676		43,676		43,676		43,676
Other Contractual		2,328,634		2,357,689		2,538,619		3,579,088
County Aud & Treas Coll Fee				12,760		12,015		_
2009 20 20	\$	2,465,909	\$	2,415,898	\$	2,620,605	Ś	3,638,999
Materials & Supplies	•	_,,	•	_, ,	•	_,0_0,000	•	5,000,000
Chemical	\$	_	\$	_	\$	_	\$	927
Salt & De-Icer		_		_		_		7,200
Auto & Light Truck Parts		5,000		_		_		_
Clothing		_		_		_		1,030
Hardware & Small Tools		14,452		900		11,807		10,000
Seed, Fertilizer & Herbicide		_		4,911		252		13,000
Small Equipment		21,738		14,238		22,306		24,500
Office Furniture & Equipment		_		6,986		_		_
Fence, Posts & Bars		3,000		_		_		15,000
Hygiene And Cleaning Supplies		16,803		37,087		33,970		30,636
Clay, Soil & Turf		16,057		9,118		6,970		10,000
Playground Equipment And Suppl		37,643		28,009		26,608		40,857
Lumber, Glass, And Drywall		5,000		3,000		4,585		10,000
Other Supplies		22,866		28,892		23,810		23,500
Sporting Goods Supplies		7,832		2,085		3,825		5,000
Safety Equipment		23,597		27,923		14,861		26,278
Greenhouse Maintenance Suppl		42,280		43,830		37,515		39,000
Just In Time Office Supplies		365		497		705		1,009
Misc Maintenance Supplies		39,877		8,145		1,200		15,500
	\$	256,512	\$	215,621	\$	188,414	\$	273,437
Maintenance								
Maintenance Contracts	\$	4,446	\$	1,575	\$	8,984	\$	9,270
Computer Software Maintenance		_		_		_		4,500
Repair Parts		256,994		270,000		284,690		270,000
Maintenance Building		_		197		_		_
	\$	261,440	\$	271,772	\$	293,674	\$	283,770
Claims, Refunds, Maintenance								
Judgments, Damages, & Claims	\$	1,750	\$	100,000	\$	_	\$	6,500
Other Refunds & Adjustments				89				
	\$	1,750	\$	100,089	\$	_	\$	6,500

26,191

1,416,880

61,880

1,378,967



DIVISION OF PARK MAINTENANCE & PROPERTIES

Expenditures (Continued)

	2020 Actual	 2021 Actual	_	2022 Unaudited	 2023 Budget
Interdepart Service Charges					
Charges From Telephone Exch	\$ 73,084	\$ 94,875	\$	109,162	\$ 128,420
Charges From Radio Comm System	79,244	170,031		107,321	180,000
Charges From W.P.C.	12,199	2,783		66	4,058
Charges From Print & Repro	18,162	19,441		21,038	23,400
Charges From Central Storeroom	2,506	1,307		1,484	2,000
Charges From M.V.M.	2,273,410	2,306,382		2,871,794	2,678,000
Charges From Waste Collection	257,962	175,694		104,500	365,000
	\$ 2,716,566	\$ 2,770,513	\$	3,215,365	\$ 3,380,878
	\$ 16,468,106	\$ 17,313,623	\$	17,648,163	\$ 19,480,708
Revenues					_
	2020 Actual	 2021 Actual		2022 Unaudited	 2023 Budget
Charges For Services	\$ 1,420,096	\$ 1,377,502	\$	1,390,689	\$ 1,317,087
Licenses & Permits	_	7		_	_

COMPARISON OF STAFFING LEVEL

\$

81,568

1,501,665

406,099

1,783,609

	No. of Employees			Salary Se	chedule
Budget 2022	December 2022	Budget 2023	Position	Minimum	Maximum
			ADMINISTRATORS & OFFICIALS		
1	1	1	Commissioner of Park Maint. & Properties	42,758.15	173,874.06
1	1	1	Deputy Commissioner of Park Maint. & Properties	31,200.00	122,307.89
3	3	3	Manager of Urban Forestry	31,200.00	87,261.17
5	5	5	-		
			ADMINISTRATIVE SUPPORT		
1	1	1	Assistant Administrator	31,200.00	90,644.85
5	4	4	Field Operations Forester	32,445.00	71,298.16
1	1	1	Senior Clerk	15.61	19.25
1	0	0	Storekeeper	19.33	24.09
8	6	6	-		

Miscellaneous



	No. of Employees			Salary S	chedule
Budget 2022	December 2022	Budget 2023	Position	Minimum	Maximum
			PROFESSIONALS		
3	2	2	Administrative Manager	31,200.00	154,629.45
1	1	1	Project Coordinator	31,200.00	99,702.63
4	3	3	_		
			SERVICE & MAINTENANCE		
3	2	2	Gardener	20.97	22.97
12	12	12	Ground Maintenance Foreman	23.78	25.78
13	10	10	Ground Maintenance Truck Driver II	22.22	22.66
2	2	2	Horticulturist Maintenance Foreman	26.58	28.58
39	31	31	Real Estate Maintenance Worker	19.88	21.88
69	57	57	_		
			SKILLED CRAFT		
10	6	6	Arborist I	20.97	22.97
11	10	10	Arborist II	24.13	26.13
5	4	4	Automobile Repair Worker	18.25	24.57
26	20	20	_		
		14	VACANT FULL TIME		
112	91	105	TOTAL FULL TIME		
		359	VACANT SEASONAL		
379	20	379	TOTAL SEASONAL		
491	111	484	TOTAL DIVISION		



DIVISION OF WASTE COLLECTION AND DISPOSAL

Terrell H. Pruitt, Commissioner

Mission Statement

To reduce public health hazards resulting from refuse dumping in City of Cleveland neighborhoods by providing collection and appropriate disposal of residential, commercial, recyclables and city owned public Street waste receptacles for the citizens of the City of Cleveland. The division of Waste Collection and Disposal division is committed to providing an efficient collection and disposal service. The City currently provides service to approximately 152,000 dwelling units on a weekly basis. The waste collection process includes residential waste, recycling, bulk items, tires, receptacles, and dead animal collection.

In 2016 the City completed the delivery of roll-carts for automated collection service. This service was first born as a Pilot Program that begun in 2008 and started with 15,000 Cleveland residents.

The new system was implemented to encourage curbside recycling and increase efficiency. City residents received a black roll-cart for trash and a blue recycling for recycling that can be wheeled to the curb for collection. The new program is now City wide.

The City of Cleveland annually disposes of approximately 230,000 tons of municipal solid waste from residential collection. The majority of the municipal solid waste is processed at the City's Ridge Road Transfer Station, where it is then loaded onto contracted trailers and then shipped to a landfill. The transfer station has a Capacity of 3,000 tons per day. All construction and demolition debris is disposed of via the use of privately owned landfills, and Transfer Stations, or Processing Facilities. The City owned transfer station also accepts waste from local private haulers for a fee.

In addition to providing residential waste collection service, the Division of Waste Collection also offers alternative disposal via the Commercial waste and recycling Collection service program. The Commercial Collection service provides both permanent and temporary dumpster rental services to city residents, local businesses and City facilities, located within the Cleveland area. Our commercial waste and recycling services are offered at a competitive rate.

If the City had to close the Ridge Road Transfer Station, the current final closure, postclosure, and/or corrective measures cost estimates and any other environmental obligations would cost the City \$111,812 and would be paid for by the Waste Collection and Disposal operating budget.

PROGRAM NAME:RESIDENTIAL COLLECTIONS/CURBSIDE RECYCLING

OBJECTIVES: To remove commingled recyclable commodities from the City's waste stream and to reduce the loss of re-usable resources going into the landfills.

ACTIVITIES: Provide weekly collection of solid waste and recyclables, conduct on-site

inspections concerning appearance of areas served, provide bulk by

appointment and once a month collection of bulk items.

PROGRAM NAME:WASTE DISPOSAL/COMMODITY PROCESSING

OBJECTIVES: Recycling collected at curbside is taken to the City transfer station and

loaded into transfer trailers and sent to the Cities contracted processor to

DIVISION OF WASTE COLLECTION AND DISPOSAL

remove solid waste and to prepare recyclable commodities for marketing (i.e. soft/bale).

ACTIVITIES:

Transfer operations, once the municipal solid waste and recycling is delivered to the transferred the trash is sent to the landfill and the recycling is sent to our processor where they sort and market the materials. The Transfer station also provides drop-off sites for residential tires and recycling.

PROGRAM NAME:ANCILLARY SERVICES

OBJECTIVES: To improve the appearance of the City and contribute to the revitalization efforts being made in Downtown Cleveland.

enorts being made in Downtown Clevel

ACTIVITIES:

Provides roll-off boxes for clean ups and special events in neighborhoods and downtown. The Ancillary Division also provides waste collection to the West Side Market, downtown streets and parks and all municipal buildings as well as repair, replace and service outdoor waste receptacles. The Ancillary Division also provides waste container rental through commercial waste collection service, provide distribution and maintenance of roll carts as well as collection of dead animal, document shedding, staffing of the electronics and household hazardous waste drop-off sites. Our Ancillary Division also preforms annual inspection on all private haulers equipment operating within the City of Cleveland.

	0.1.1.1.1.1.1.1.1.1.1.1.1.1.1.1.1.1.1.1	Historic Data								
	Output Metric	2020	2021	2022						
1	Weekly Average Number of Collection Stops	N/A	N/A	330,000						
2	Daily Average Waste Collector Attendance	N/A	N/A	93						
3	Daily Average Waste Collections Driver Attendance	N/A	N/A	74						
4	Daily Average Truck Availability	N/A	N/A	64						



316

DIVISION OF WASTE COLLECTION AND DISPOSAL

Expenditures

		2020 Actual		2021 Actual		2022 Unaudited		2023 Budget
Salaries and Wages								
Full Time Permanent	\$	8,856,501	\$	9,350,986	\$	9,499,857	\$	10,111,498
Seasonal		745,821		898,352		730,403		850,000
Part-Time Permanent		27,287		25,909		6,015		25,004
Injury Pay		_		2,444		_		_
Student Trainees		2,114		_		_		_
Longevity		54,275		52,825		59,025		73,150
Wage Settlements		792		30,805		_		_
Vacation Conversion		_		5,525		_		_
Separation Payments		47,699		35,409		47,455		40,000
Bonus Incentive		500		_		6,000		_
Overtime		1,236,015		1,386,269		1,601,931		1,200,000
	\$	10,971,005	\$	11,788,524	\$	11,950,686	\$	12,299,652
Benefits								
Hospitalization	\$	2,089,605	\$	1,997,382	\$	1,960,452	\$	2,232,634
Prescription		435,629		417,082		414,027		461,844
Dental		107,941		100,393		94,607		114,277
Vision Care		16,542		16,792		15,650		19,872
Public Employees Retire System		1,591,630		1,641,468		1,904,325		1,769,820
Fica-Medicare		152,758		165,613		167,308		178,289
Workers' Compensation		101,397		901,381		1,116,267		697,540
Life Insurance		8,950		8,695		8,595		11,153
Unemployment Compensation		39,294		_		4,187		10,000
Clothing Allowance		78,075		75,358		73,208		74,350
Clothing Maintenance		25,338		24,338		24,650		29,076
	\$	4,647,159	\$	5,348,501	\$	5,783,276	\$	5,598,855
Other Training & Professional Dues						527		0.000
Travel	\$	450	\$	_	\$	537	\$	8,000
Tuition & Registration Fees		150		_		192		1,000
Mileage (Priv Auto) Trng Prps		_		_		_		90
Professional Dues & Subscript			_		_	669		270
Utilities	\$	150	\$	_	\$	1,398	\$	9,360
Brokered Gas Supply	\$	75,378	\$	91,150	\$	176,070	\$	170,053
Gas	•	55,687	-	59,261		83,069	-	78,613
Electricity - Cpp		242,442		198,945		194,684		371,315
<i>,</i>	\$	373,508	\$		\$	453,823	\$	619,981



DIVISION OF WASTE COLLECTION AND DISPOSAL

Expenditures (Continued)

		2020 Actual		2021 Actual		2022 Unaudited		2023 Budget
Contractual Services								
Professional Services	\$	111,260	\$	40,846	\$	95,250	\$	81,300
Referee Services		_		_		_		250
Waste Disposal		7,970,744		10,764,900		9,189,867		9,432,833
Security Services		_		_		_		1,024
Janitorial Services		_		30,907		11,500		2,060
Medical Services		_		_		_		3,500
Waste Disposal Fee - Ohio EPA		1,567,579		1,577,093		1,328,991		1,721,990
Advertising And Public Notice		5,000		_		100,000		100,000
Program Promotion		_		42,230		1,507		_
Parking In City Facilities		_		55		715		1,100
Transfer Station		55,728		_		_		111,812
Special Assessment		1,193		199		65		4,000
Other Contractual		73,428		657,820		433,295		600,000
Credit Card Processing Fees		15,328		19,447		5,513		26,480
	\$	9,800,261	\$	13,133,496	\$	11,166,703	\$	12,086,349
Materials & Supplies								
Office Supplies	\$	_	\$	_	\$	_	\$	1,000
Postage		_		530		_		10,000
Computer Supplies		_		_		_		800
Computer Software		_		_		174		_
Hardware & Small Tools		_		_		_		2,000
Fence, Posts & Bars		_		_		_		1,000
Hygiene And Cleaning Supplies		18,506		13,804		10,044		4,500
Other Supplies		25,641		35		11,908		12,500
Safety Equipment		1,848		9,799		_		4,678
Just In Time Office Supplies		1,991		2,170		3,056		3,000
	\$	47,986	\$	26,339	\$	25,182	\$	39,478
Maintenance								
Maintenance Misc. Equipment	\$	13,126	\$	_	\$	29,880	\$	25,000
Maintenance Building		11,006		27,839		3,180		15,000
Repair Of Overhead Doors				15,000		23,009		5,000
	\$	24,132	\$	42,839	\$	56,068	\$	45,000
Claims, Refunds, Maintenance	÷		Ļ	2 210	۰		۲	0.000
Judgments, Damages, & Claims	\$		\$	3,210	\$		\$	8,000
Interdepart Service Charges	\$	_	\$	3,210	\$	_	\$	8,000
Charges From Telephone Exch	\$	99,232	\$	116,392	\$	112,995	\$	132,930
Charges From Radio Comm System	·	65,886		143,408		110,634		184,900



DIVISION OF WASTE COLLECTION AND DISPOSAL

Expenditures (Continued)

	 2020 Actual	 2021 Actual	 2022 Unaudited	 2023 Budget
Charges From W.P.C.	4,609	4,119	7,272	8,300
Charges From Print & Repro	16,664	38,855	136,572	151,875
Charges From Central Storeroom	324	293	2,737	3,612
Charges From M.V.M.	4,221,300	4,926,748	5,723,468	5,335,331
	\$ 4,408,014	\$ 5,229,815	\$ 6,093,678	\$ 5,816,948
	\$ 30,272,215	\$ 35,922,081	\$ 35,530,813	\$ 36,523,623
Revenues				
	 2020 Actual	 2021 Actual	 2022 Unaudited	 2023 Budget
Charges For Services	\$ 14,287,169	\$ 14,860,589	\$ 13,459,548	\$ 14,958,438
Grant Revenue	_	1,277	10,000	_
Miscellaneous	102,759	619,648	201	500
	\$ 14,389,927	\$ 15,481,514	\$ 13,469,749	\$ 14,958,938

	No. of Employees			Salary S	chedule
		Budget 2023	Position	Minimum	Maximum
			ADMINISTRATORS & OFFICIALS		
5	5	5	Asst. Superintendent of Waste Collection	29.96	31.96
1	1	1	Commissioner of Waste Collection & Disposal	40,314.82	155,504.25
1	1	1	CD Executive Assistant	31,200.00	76,596.79
7	7	7	_		
			ADMINISTRATIVE SUPPORT		
1	2	2	Assistant Administrator	31,200.00	90,644.85
1	0	0	Senior Clerk	15.61	19.25
2		2	_		
			<u>PROFESSIONALS</u>		
1	1	1	Administrative Manager	31,200.00	154,629.45
2	1	1	Project Coordinator	31,200.00	99,702.63
3	2	2	_		
			SKILLED CRAFT		
2	2	2	Construction Equipment Operator Group B	48.30	60.38
2		2	_		



DIVISION OF WASTE COLLECTION AND DISPOSAL

	No. of Employees			Salary S	chedule
Budget 2022	December 2022	Budget 2023	Position	Minimum	Maximum
			SERVICE & MAINTENANCE		
1	1	1	Labor Foreman	23.77	25.77
2	2	2	Municipal Service Laborer	18.82	20.82
4	5	5	Transfer Station Attendant	25.05	27.05
99	75	75	Waste Collection Driver	23.04	23.50
10	10	10	Waste Collection Foreman	23.77	25.77
5	4	4	Waste Collection Foreman I	26.01	28.01
97	82	82	Waste Collector	18.82	21.32
218	179	179	_		
			<u>TECHNICIANS</u>		
2	2	2	Radio Operator	21.49	23.49
2	2	2	_		
		23	VACANT FULL TIME		
234	194	217	TOTAL FULL TIME		
		12	VACANT SEASONAL		
36	24	36	TOTAL SEASONAL		
			=		
-		1	VACANT PART TIME		
1	0	1	TOTAL PART TIME		
			=		
271	218	254	TOTAL DIVISION		



Robert Mavec, Commissioner

Mission Statement

Maintain and upgrade all Traffic Control Devices within the City of Cleveland

The Division of Traffic Engineering is charged with the planning and geometric design of streets, highways, and abutting lands - particularly as related to safe and efficient traffic operation.

The Division is responsible for the erection and maintenance of all traffic control devices; preparation of drawings, standards and specifications; the determination and layout of parking restrictions; and the design and placement of pavement markings, traffic signs and traffic control devices.

PROGRAM NAME:FADED SIGN PROGRAM

OBJECTIVES: Replace missing and badly faded signs.

ACTIVITIES: Check old records against what is currently installed to verify correctness,

also replace any faded or missing signs within the area.

PROGRAM NAME:LED SIGNAL LAMP PROGRAM

OBJECTIVES: Save on energy costs and provide a much more reliable signal lamp.

ACTIVITIES: Replace entire intersection s with the 7-year LED signal lamps whereas the

current incandescent bulb life ids about 6-months.

PROGRAM NAME:PAVEMENT MARKINGS

OBJECTIVES: Ensure that all pavement markings are clear and visible.

ACTIVITIES: The Division paints all pavement markings once a year during the Spring,

Summer, and Fall months. The Division is responsible for over 5,000 crosswalks, 5,000 stop bars, 4,300 pavement arrows, and 630 miles of lane

lines.

PROGRAM NAME:TRAFFIC SIGNALIZATION PROGRAM

OBJECTIVES: Maintain and upgrade all traffic signals within the City of Cleveland.

ACTIVITIES:

Upgrade signal corridors throughout the City of Cleveland. Also replace old mechanical signal controllers with new Solid State traffic controllers that are more reliable and have the ability to adjust with changing traffic

patterns.

	0.1.1.1.1.1.1.1.1.1.1.1.1.1.1.1.1.1.1.1	Historic Data							
	Output Metric	2020	2021	2022					
1	Miles of Lane Line Painted	345	333	342					
2	Crosswalks Painted	4,211	3,671	3,448					
3	Sign Replace Install	8,230	7,291	5,995					
4	Signal Upgrades	22	26	14					



		2020 Actual		2021 Actual		2022 Unaudited		2023 Budget
Salaries and Wages								
Full Time Permanent	\$	1,917,161	\$	1,971,296	\$	1,804,376	\$	1,883,629
Longevity		9,825		11,525		10,400		11,475
Wage Settlements		64		5		_		_
Vacation Conversion		_		16,833		_		_
Separation Payments		_		17,465		11,996		50,000
Bonus Incentive		_		_		3,000		_
Overtime		76,570		88,570		85,965		93,000
	\$	2,003,619	\$	2,105,695	\$	1,915,736	\$	2,038,104
Benefits								
Hospitalization	\$	403,985	\$	399,938	\$	413,297	\$	442,513
Prescription		82,121		80,563		75,510		89,712
Dental		21,081		20,293		18,452		23,223
Vision Care		2,715		2,655		2,374		3,144
Public Employees Retire System		288,914		292,589		266,267		284,509
Fica-Medicare		26,782		27,992		25,241		25,045
Workers' Compensation		17,922		43,225		51,265		85,000
Life Insurance		1,362		1,314		1,225		1,646
Unemployment Compensation		_		_		2,650		2,453
Clothing Allowance		19,390		10,595		10,595		45,175
Clothing Maintenance		6,075		7,875		7,000		15,675
	\$	870,347	\$	887,039	\$	873,874	\$	1,018,095
Utilities Brokered Gas Supply	\$	7,275	\$	10,287	\$	20,535	\$	20,688
Gas	J	3,392	J	3,782	J	5,473	Ţ	5,993
Electricity - Cpp		209,191		223,124				240,400
Electricity - Cpp Electricity - Other						204,509		
Electricity - Other	\$	339,980 559,837	\$	190,376 427,568	\$	290,109 520,626	\$	355,996 623,077
Contractual Services	Į.	339,637	Þ	427,300	ş	320,020	Þ	023,077
Professional Services	\$	1,492	\$	6,476	\$	8,194	\$	1,700
Parking In City Facilities		1,461		1,499		1,612		5,000
Other Contractual		30,000		1,288		49,522		50,000
	\$	32,952	\$	9,264	\$	59,328	\$	56,700
Materials & Supplies								
Clothing	\$	_	\$	_	\$	_	\$	1,500
Hardware & Small Tools		2,354		_		2,490		10,000
Electrical Supplies		12,944		198		_		1,000
Hygiene And Cleaning Supplies		_		_		702		500
Other Supplies		81,712		91,494		67,949		83,300



Expenditures (Continued)

	 2020 Actual	 2021 Actual	 2022 Unaudited	 2023 Budget
Just In Time Office Supplies	_	804	399	1,000
	\$ 97,010	\$ 92,495	\$ 71,540	\$ 97,300
Interdepart Service Charges				
Charges From Telephone Exch	\$ 12,322	\$ 13,490	\$ 13,026	\$ 15,325
Charges From Radio Comm System	11,023	23,223	15,212	25,360
Charges From Light And Power	2,748	4,008	_	_
Charges From Print & Repro	5,681	7,709	10,985	12,220
Charges From Central Storeroom	39	142	11	155
Charges From M.V.M.	115,312	130,738	192,158	180,000
	\$ 147,125	\$ 179,310	\$ 231,392	\$ 233,060
	\$ 3,710,891	\$ 3,701,371	\$ 3,672,497	\$ 4,066,336

Revenues

	 2020 Actual	 2021 Actual	U	2022 Inaudited	 2023 Budget
Charges For Services	\$ _	\$ 1,153	\$	4,752	\$ 2,000
Licenses & Permits	7,500	6,900		5,900	6,000
Miscellaneous	49,174	124,012		4,967	30,500
	\$ 56,674	\$ 132,065	\$	15,619	\$ 38,500



	No. of Employees		Salary Schedule					
Budget 2022	December 2022	Budget 2023	Position	Minimum	Maximum			
			ADMINISTRATORS & OFFICIALS					
1	1	1	Commissioner of Traffic Engineering	42,758.15	149,845.53			
' 1	_	1 1	- Commissioner of Hamic Engineering	42,730.13	149,043.33			
,	•	,						
			ADMINISTRATIVE SUPPORT					
1	1	1	Principal Clerk	17.01	27.55			
1	1	1	_					
			PROFESSIONALS					
1	1	1	Consulting Engineer	36,000.00	104,888.34			
1	1	1	Engineer	22.78	40.37			
0	0	1	Project Coordinator	31,200.00	99,702.63			
2	2	3	_					
			SKILLED CRAFT					
7	8	8	Low Tension Lineman	32.02	33.29			
1	1	1	Sign Painter	37.10	37.84			
1	1	1	Sign Painter Unit Leader	39.94	40.74			
9	10	10	_					
			SERVICE & MAINTENANCE					
1	0	0	Line Helper Driver	22.03	28.97			
3	2	2	Traffic Sign Process Operator	29.12	29.70			
10	8	8	Traffic Sign & Marking Technician	19.23	20.52			
14	10	10	_					
			<u>TECHNICIANS</u>					
1	1	1	Chief of Traffic Signal Unit	31,200.00	99,526.95			
2	2	2	Traffic Sign & Marking Supervisor	29.07	29.66			
1	1	1	Traffic Signal Control Technician	37.91	39.32			
4	4	4	_					
		1	VACANT FULL TIME					
31		30	TOTAL FULL TIME =					
31	28	30	TOTAL DIVISION					

Alyssa Hernandez, Director

Louise V. Jackson, Commissioner, Division of Neighborhood Services

PROGRAM NAME: CONSUMER AFFAIRS

OBJECTIVE: To provide relief from fraudulent, unfair, deceptive, and unconscionable

business practices, by monitoring and enforcing the Cleveland Consumer Protection Code, Fair Housing Codes, and Community Reinvestment Act as

well as State and Federal Consumer Protection laws.

ACTIVITIES: Consumer Affairs enforces Cleveland's 1972 Consumer Protection Code, as

well as educates the public regarding scams and fraudulent business practices. It works with the media, holds public neighborhood forums, and works cooperatively with private and governmental consumer agencies. It interacts with various levels of government to impact key consumer issues, ranging from Public Utilities Commission of Ohio (PUCO) rate matters to banking practices. This office may subpoena witnesses and hold hearings to determine whether a vendor has engaged in unfair practices with a Cleveland consumer. Along with field work, this may result in prosecution.

PROGRAM NAME:EXTERIOR PAINT PROGRAM

OBJECTIVE: This Paint Program provides a valuable incentive to homeowners and

tenants to maintain the exterior of their home and aid in reducing lead based paint hazards. To be eligible, an applicant must be a City resident and live in a one or two family structure that is being painted, and meet the

program income guidelines.

ACTIVITIES: The Program provides grants of up to \$1500 for reimbursement of exterior

paint and paint supplies for owner occupants and up to \$750 for tenants. The grant will not exceed the cost of the exterior paint and supplies. The entire property must be painted to qualify for the reimbursement. Lead regulations must be followed when houses are painted. To ensure compliance, a pre-inspection is conducted to verify that the property needs to be painted and that safe work practices will be followed. A certified Risk Assessor or Clearance Technician must do the final clearance exam. Final clearance as defined by the regulations is a visual clearance of the work site completed by a State Certified Lead Risk Assessor or Clearance Technician.

PROGRAM NAME: COMMUNITY ENGAGEMENT HEALTHY HOME INITIATIVE

OBJECTIVE: The goal of the initiative is to deploy Community Engagement Specialists by

neighborhood to improve the quality of life of residents and the City's housing stock. The program will be focused on healthy homes and linking residents and landlords to resources, education and training once trust is

built.

ACTIVITIES: Under the oversight of the Community Engagement Specialists Manager

(Program Manager), the Community Engagement Specialists (CES) will work out of Community Development Corporations offices and report to the CDC Executive Director or their designee so that they can benefit from the knowledge and network of the CDCs. The main roles and responsibilities of



the Community Engagement Specialists includes: working with the Department of Community Development, Department of Building and Housing, Program Manager, CDC team, and Council member to determine which areas of neighborhood have the most need; identifying external and internal housing issues; building trust with residents and landlords, and provide technical assistance; connecting residents and landlords with internal and external resources; administering the paint program in the field with support from the Home Maintenance Program Administrator; and conduct classes and forums for home owners and landlords on a quarterly basis, with support of Program Manager.

	0.1.184.65	Historic Data							
	Output Metric	2020	2021	2022					
1	Number of people/households served	261 ¹⁾	617	44 ²⁾					
2	Number of housing units painted	311	68	78					
3	Number of community engagement survey interactions	N/A	16,737	19,660					

- 1) This metric includes data for Right to Counsel only from July 2020 December 2020
- 2) This metric includes only the Consumer Affairs data from January 2022 November 2022. The data for Right to Counsel in 2022 has not yet been reported.



		2020 Actual		2021 Actual		2022 Unaudited		2023 Budget
Salaries and Wages								
Full Time Permanent	\$	235,554	\$	186,296	\$	187,640	\$	343,995
Board Members		35,400		36,000		39,358		45,396
Longevity		475		475		775		775
Vacation Conversion		_		5,056		_		_
Separation Payments		_		4,497		2,613		_
Bonus Incentive		_		_		3,000		_
	\$	271,429	\$	232,324	\$	233,386	\$	390,166
Benefits								
Hospitalization	\$	23,860	\$	17,290	\$	54,540	\$	60,299
Prescription		5,495		3,901		5,361		12,584
Dental		1,213		881		1,240		3,129
Vision Care		385		249		258		540
Public Employees Retire System		38,736		32,146		31,824		54,735
Fica-Medicare		3,811		3,279		3,248		5,655
Workers' Compensation		2,390		6,758		2,600		2,276
Life Insurance		178		126		133		285
Unemployment Compensation		1,522		_		1,788		_
	\$	77,590	\$	64,630	\$	100,991	\$	139,503
Other Training & Professional Dues								2 200
Travel	\$	_	\$	_	\$	_	\$	2,200
Tuition & Registration Fees		_		_		_		400
Mileage (Priv Auto) Trng Prps		_		_		_		200
Professional Dues & Subscript			_	40	_		_	
Contractual Services	\$	_	\$	40	\$	_	\$	2,800
Professional Services	\$	1,000,000	\$	1.000.000	Ś	1,500,000	Ś	1,500,000
Mileage (Private Auto)	7	25	7		7		7	200
Advertising And Public Notice		_		_		_		5,800
Parking In City Facilities								200
Other Contractual		_				_		250
other contractadi	\$	1,000,025	\$	1,000,000	\$	1,500,000	\$	1,506,450
Materials & Supplies	4	1,000,023	ş	1,000,000	Ą	1,300,000	Ą	1,300,430
Painting Equipment & Supplies	\$	521,516	\$	518,937	\$	521,232	\$	521,232
Just In Time Office Supplies		1,216		3,795		1,348		1,500
	\$	522,732	\$	522,732	\$		\$	522,732
Interdepart Service Charges								
Charges From Telephone Exch	\$	120	\$	14	\$		\$	14
	\$	120	\$	14	\$	_	\$	14
	\$	1,871,896	\$	1,819,739	\$	2,356,957	\$	2,561,665



Revenues

	 2020 Actual	 2021 Actual	 2022 Unaudited	 2023 Budget
Grant Revenue	\$ _	\$ _	\$ 31,167	\$ _
Miscellaneous	2,390	12,768	_	_
	\$ 2,390	\$ 12,768	\$ 31,167	\$ _

	December Budget		Salary Schedule				
December 2022	Budget 2023	Position	Minimum	Maximum			
		ADMINISTRATORS & OFFICIALS					
11	1	Administrative Manager	31,200.00	154,629.45			
1	1						
		<u>PROFESSIONALS</u>					
2	2	Assistant Administrator	31,200.00	90,644.85			
0	0	Consumer Protection Specialist	15.00	21.39			
2	2	_					
	2	VACANT FULL TIME					
3	5	TOTAL FULL TIME =					
		BOARD MEMBERS					
0	0	Member of Fair Housing Board-Chair	9,538.00	9,538.00			
3	3	Member of Fair Housing Board-Member	8,963.00	8,963.00			
	2	VACANT BOARD MEMBERS					
3	5	TOTAL BOARD MEMBERS					
		-					
6	10	TOTAL DIVISION					
	1 1 2 0 2 3 3 3 3 3 3	2022 2023 1 1 1 1 1 2 2 2 0 0 0 2 2 2 3 5 0 0 3 3 2 3 5	December 2022 Budget 2023 ADMINISTRATORS & OFFICIALS Administrative Manager 1 1 PROFESSIONALS 2 2 Assistant Administrator Consumer Protection Specialist 2 2 VACANT FULL TIME 3 5 TOTAL FULL TIME BOARD MEMBERS 0 0 Member of Fair Housing Board-Chair 3 3 Member of Fair Housing Board-Member VACANT BOARD MEMBERS 3 5 TOTAL BOARD MEMBERS TOTAL BOARD MEMBERS	December 2022Budget 2023PositionMinimumADMINISTRATORS & OFFICIALS11Administrative Manager31,200.00111PROFESSIONALS22Assistant Administrator31,200.0000Consumer Protection Specialist15.0022VACANT FULL TIME35TOTAL FULL TIMEBOARD MEMBERS9,538.0033Member of Fair Housing Board-Chair9,538.0033Member of Fair Housing Board-Member8,963.002VACANT BOARD MEMBERS35TOTAL BOARD MEMBERS			

329

BUILDING AND HOUSING DIRECTOR'S OFFICE

Sally Martin, Director

Mission Statement

The Department of Building & Housing is committed to ensuring that existing and new structures in the City of Cleveland are constructed and maintained in a safe and habitable manner by enforcing the Cleveland Building, Housing, and Zoning Codes, the National Electrical Code, and the Ohio Building, Mechanical, Plumbing, and Elevator Codes. The Department staff reviews construction project plans, issues permits, and inspects properties. The Department's staff provides quality, timely service to their customers and conducts themselves with professionalism and integrity.

This Department was established to administer and enforce the provisions of the Cleveland Building, Housing, and Zoning Codes plus the National Electrical Code and the Ohio Building, Mechanical, Plumbing, and Elevator Codes. The Department has two primary functions - Plan Examination and Code Enforcement and is divided into two divisions, Construction Permitting and Code Enforcement, and the Director's Office. The Department registers building contractors, issues permits, inspects all new construction and major rehabilitation, engages in a systematic and complaint driven code enforcement program for existing properties and provides nuisance abatement to unsafe and/or condemned properties.

PROGRAM NAME:DIRECTOR'S OFFICE

OBJECTIVES: The Director's Office manages the Department's business operations.

ACTIVITIES: The Director's Office monitors the Department expenditures and revenues

and performs accounting functions. The staff in the Director's Office maintains records and provides information services. This division performs

personnel, labor-relations, and technology functions.



BUILDING AND HOUSING DIRECTOR'S OFFICE

		2020 Actual		2021 Actual		2022 Unaudited		2023 Budget
Salaries and Wages								
Full Time Permanent	\$	1,454,874	\$	1,519,452	\$	1,498,042	\$	1,893,977
Longevity		10,675		11,250		9,925		9,750
Vacation Conversion		_		12,874		_		_
Separation Payments		16,101		1,770		40,063		10,000
Bonus Incentive		_		_		13,000		_
Overtime		9,637		80		18,792		15,000
Benefits	\$	1,491,287	\$	1,545,426	\$	1,579,822	\$	1,928,727
Hospitalization	\$	265,646	\$	252,951	\$	253,889	\$	329,902
Prescription	·	55,282	·	52,993	•	48,562	,	69,476
Dental		13,397		11,964		10,381		16,059
Vision Care		1,958		2,086		1,845		2,856
Public Employees Retire System		206,644		220,993		213,191		263,254
Fica-Medicare		20,537		21,635		22,113		27,116
Workers' Compensation		12,245		13,597		18,037		15,712
Life Insurance		1,065		1,103		1,062		1,584
	\$	576,775	\$	577,322	\$	569,081	\$	725,959
Other Training & Professional Dues								
Travel	\$	6,632	\$	_	\$	58	\$	7,000
Tuition & Registration Fees		4,899		6,125		1,534		2,500
Other Training Supplies		_		_		237		250
Mileage (Priv Auto) Trng Prps		_		_		_		100
Professional Dues & Subscript		_		_		_		1,000
	\$	11,530	\$	6,125	\$	1,829	\$	10,850
Contractual Services								
Professional Services	\$	183,800	\$	334,608	\$	537,946	\$	636,102
Court Reporter		_		_		_		124
Travel- Non-Training		_		20		_		138
Mileage (Private Auto)		243		_		237		405
Medical Services		_		_		_		412
Freight Expense		_		_		_		134
Advertising And Public Notice		383		399		208		_
Parking In City Facilities		8,203		10,864		9,286		10,800
Property Rental		_		_		_		327,328
Other Contractual		101,104		82,427		15,580		131,607
County Aud & Treas Coll Fee		445		1,486		2,350		_
Credit Card Processing Fees		23,068		20,079		29,130		24,000
	\$	317,245	\$	449,883	\$	594,737	\$	1,131,050

331

BUILDING AND HOUSING DIRECTOR'S OFFICE

Expenditures (Continued)

		2020 Actual		2021 Actual		2022 Unaudited		2023 Budget
Materials & Supplies								
Office Supplies	\$	111	\$	229	\$	_	\$	500
Postage		305		198		160		515
Computer Supplies		_		_		_		1,500
Computer Hardware		1,638		_		_		_
Computer Software		3,381		_		_		2,000
Office Furniture & Equipment		1,026		_		611		691
Hygiene And Cleaning Supplies		178		_		192		_
Shop Tools		35		65		_		_
Other Supplies		_		_		_		412
Special Events Supplies		_		_		11		_
Batteries		51		74		40		103
Just In Time Office Supplies		2,721		8,606		2,843		9,785
	\$	9,446	\$	9,171	\$	3,857	\$	15,506
Maintenance								
Maintenance Office Equipment	\$	_	\$	1,190	\$	_	\$	_
Maintenance Contracts		_		_		_		6,000
Computer Software Maintenance		_		76		_		_
	\$	_	\$	1,266	\$	_	\$	6,000
Claims, Refunds, Maintenance								
Judgments, Damages, & Claims	\$		\$		\$		\$	3,000
Internal mont Compiles Channels	\$	_	\$	_	\$	_	\$	3,000
Interdepart Service Charges Charges From Telephone Exch	\$	76,671	\$	80,730	\$	66,688	\$	78,452
Charges From Print & Repro	*	89,615	7	111,537	Ÿ	121,626	7	135,252
Charges From Central Storeroom		105,072		145,174		127,599		168,361
Charges From M.V.M.		8,900		17,366		27,030		25,197
Charges From Parking Garage		0,900		17,500		13		23,137
Charges Flori Farking Garage	\$	280,258	\$	354,808	\$	342,957	\$	407,262
	\$	2,686,543	\$	2,944,000	\$	3,092,284	\$	4,228,354
	=	2,000,545	-	2,344,000	,	3,032,204	<u> </u>	7,220,334

Revenues

	2020 Actual	2021 Actual	2022 Unaudited	2023 Budget
Charges For Services	\$ 268,322	\$ 270,419	\$ 447,969	\$ 400,650
Fines, Forfeitures & Settlements	_	183	_	_
Licenses & Permits	15,066,629	18,749,095	22,005,451	22,542,749
Miscellaneous	27,373	99,367	13,198	39,670
Other Shared Revenue	_	_	17	_
	\$ 15,362,324	\$ 19,119,064	\$ 22,466,636	\$ 22,983,069



BUILDING AND HOUSING DIRECTOR'S OFFICE

Dd 4	No. of Employees	Dd 4		Salary S	chedule	
Budget 2022	December 2022	Budget 2023	Position	Minimum	Maximum	
			ADMINISTRATORS & OFFICIALS			
1	1	1	Director of Building & Housing	50,795.81	204,022.08	
1	0	0	Secretary to the Director	36,590.39	164,322.61	
0	1	1	Assistant Director - General	36,590.39	165,322.61	
2	2	2	_			
			ADMINISTRATIVE SUPPORT			
5	3	3	Legal Secretary	31,200.00	61,851.78	
3	3	3	Principal Cashier	17.01	27.55	
1	0	0	Senior Cashier	15.00	28.54	
1	1	1	Senior Clerk	15.61	19.25	
10	7	7	_			
			<u>PROFESSIONALS</u>			
2	2	2	Accountant II	17.27	25.73	
0	1	1	Administrative Manager	31,200.00	154,629.45	
2	1	1	Administrative Officer	31,200.00	63,579.75	
2	0	0	Assistant Administrator	31,200.00	90,644.85	
1	1	1	Assistant Plan Examiner	18.87	27.05	
1	0	0	Data Base Administrator	39,937.34	126,746.59	
2	0	0	Demolition Compliance Officer	31,200.00	111,525.20	
2	2	2	Financial Systems Coordinator	31,200.00	78,914.84	
2	2	2	Env Compliance Specialist II	16.35	31.74	
1	1	1	Program Manager	31,200.00	97,501.09	
1	1	1	Fiscal Manager	31,200.00	104,654.90	
1	1	1	Project Coordinator	31,200.00	99,702.63	
17	12	12	_			
			PARA PROFESSIONALS			
1	1	1	Paralegal	31,200.00	51,207.57	
1		1	_			



BUILDING AND HOUSING DIRECTOR'S OFFICE

	No. of Employees			Salary Schedule				
Budget 2022	December 2022	Budget 2023	Position	Minimum	Maximum			
			TECHNICIAN					
2	2	2	Sr Data Conversion Operator	15.00	33.68			
2	2	2	_					
			NON EEO REPORTING					
2	2	2	Business Process Analyst	55,000.00	115,220.16			
2	2	2	_					
		5	VACANT FULL TIME					
34	26	31	TOTAL FULL TIME					
			<u>PARTIME</u>					
1	0	0	Student Aide	11.60	13.00			
		0	VACANT PART TIME					
1	0	0	TOTAL PART TIME					
35	26 	31	TOTAL DIVISION					



Thomas Vanover, Commissioner

PROGRAM NAME:DIVISION OF CODE ENFORCEMENT

OBJECTIVES:

The Division of Code Enforcement inspects structures to enforce the Cleveland Building, Housing, and Zoning Codes, the National Electrical Code, and the Ohio Building, Mechanical, Plumbing, and Elevator Codes. These inspections are to maintain uniform standards and requirements for residential, commercial, and industrial buildings.

ACTIVITIES:

The staff in the Division of Code Enforcement inspects all new and rehabilitation construction, engages in a systematic and complaint-driven code-enforcement program for existing properties, and provides nuisance abatement to unsafe and/or condemned properties. The inspectors issue violation notices, condemn, board-up and secure, abate, or demolish those structures not in compliance with these Codes when the structures constitute a nuisance and/or a hazard to the general public.

	Output Metric	Historic Data						
		2020	2021	2022				
1	Code Enforcement Inspections	39,653	47,197	39,979				
2	Complaints Received	1,452	6,083	5,984				
3	Violation Notices Issued	3,789	4,491	4,564				

335

DIVISION OF CODE ENFORCEMENT

		2020 Actual		2021 Actual				2023 Budget	
Salaries and Wages									
Full Time Permanent	\$	5,688,327	\$	5,840,750	\$	5,277,876	\$	5,706,277	
Longevity		28,025		31,225		30,050		64,125	
Vacation Conversion		_		4,226		_		_	
Separation Payments		31,330		31,948		25,319		20,000	
Bonus Incentive		2,400		_		19,000		_	
Overtime		6,157		4,834		15,977		12,000	
Benefits	\$	5,756,240	\$	5,912,982	\$	5,368,222	\$	5,802,402	
Hospitalization	\$	1,127,559	\$	1,026,727	\$	1,037,884	\$	1,144,841	
Prescription	•	238,075	•	216,272	•	205,582	•	238,950	
Dental		62,397		54,210		49,202		60,381	
Vision Care		8,780		7,772		7,148		9,460	
Public Employees Retire System		823,674		831,749		747,625		802,368	
Fica-Medicare		80,286		82,899		74,775		81,695	
Workers' Compensation		47,351		59,454		69,055		59,535	
Life Insurance		4,702		4,362		4,107		5,480	
Unemployment Compensation		14,895						28,000	
Clothing Maintenance		1,350		1,050		900		600	
Automoible Maintenance Allow						_		2,400	
	Ś	2,409,069	\$	2,284,496	\$	2,196,279	\$	2,433,710	
Other Training & Professional Dues	•	_,,	•	_,, ., ., .	•	_,	•	_,,	
Travel	\$	_	\$	_	\$	3,777	\$	_	
Tuition & Registration Fees		12,410		10,865		12,128		10,400	
Other Training Supplies		1,308		_		2,585		7,500	
Mileage (Priv Auto) Trng Prps		1,302		_		40		1,500	
Professional Dues & Subscript		2,000		2,000		2,000		5,000	
	\$	17,020	\$	12,865	\$	20,531	\$	24,400	
Contractual Services									
Professional Services	\$	_	\$	1,000	\$	_	\$	_	
Travel- Non-Training		80		654		768		4,000	
Mileage (Private Auto)		126,582		156,295		143,498		195,000	
Parking In City Facilities		9,845		4,785		1,265		7,500	
Wellness Expense Anthem		_		146		_		_	
Other Contractual		24,162			_	15,600		25,000	
Materials & Supplies	\$	160,670	\$	162,880	\$	161,131	\$	231,500	
Office Supplies	\$	_	\$	_	\$	_	\$	1,545	
Postage	4	_	7	_	7	24	τ.		
1 ostage		_ _				44			



Expenditures (Continued)

	2020 Actual	2021 Actual	2022 Unaudited	2023 Budget
Computer Supplies	_	65	_	2,575
Computer Hardware	585	_	_	_
Clothing	19,648	16,176	16,200	17,000
Small Equipment	988	903	_	_
Office Furniture & Equipment	1,490	_	_	_
Photographic Supplies	_	_	_	2,060
Other Supplies	_	_	36	_
Safety Equipment	10,416	12,189	9,855	13,600
Just In Time Office Supplies	3,762	5,099	4,416	5,000
	\$ 36,889	\$ 34,432	\$ 30,532	\$ 41,780
	\$ 8,379,887	\$ 8,407,654	\$ 7,776,694	\$ 8,533,792
	·			

Revenues

	_	2020 Actual	 2021 Actual	 2022 Unaudited	 2023 Budget
Charges For Services	\$	(800)	\$ _	\$ _	\$ _
Miscellaneous		47,351	280,561	_	_
	\$	46,551	\$ 280,561	\$ _	\$ _



	No. of Employees	D. 1		Salary S	Schedule		
Budget 2022	December 2022	Budget 2023	Position	Minimum	Maximum		
			ADMINISTRATORS & OFFICIALS				
1	1	1	Commissioner of Code Enforcement	42,758.15	162,333.54		
1	1	1	_				
			ADMINISTRATIVE SUPPORT				
1	1	1	Principal Clerk	17.01	27.55		
4	4	4	Legal Secretary	31,200.00	61,851.78		
5	5	5	_				
			<u>PROFESSIONALS</u>				
1	1	1	Bureau Manager - Building	31,200.00	96,736.10		
1	1	1	Bureau Manager - Demolition	31,200.00	96,736.10		
1	1	1	Chief Electrical Inspector	31,200.00	80,071.23		
1	1	1	Chief Elevator Inspector	31,200.00	80,071.23		
1	1	1	Chief Plumbing Inspector	31,200.00	80,071.23		
1	1	1	Chief Heating Inspector	31,200.00	80,071.23		
2	0	0	Demolition Contract Specialist	31,200.00	111,448.42		
1	1	1	Assistant Plan Examiner	18.87	27.05		
2	1	1	Paralegal	31,200.00	51,207.57		
11	8	8	_				
			<u>TECHNICIAN</u>				
7	7	7	Chief Building Inspector	31,200.00	80,071.23		
7	6	6	Elevator Inspector	29.18	34.14		
1	0	0	Environmental Compliance Specialist III	17.90	33.33		
31	23	23	Residential Building Inspector	20.64	25.19		
5	4	4	Residential Building Inspc Interim	22.71	26.53		
7	5	5	Senior Data Conversion Operator	15.00	33.68		
58	45	45					
			NON EEO REPORTING				
10	9	9	Building Inspector 1	28.52	29.09		
2	2	2	Building Inspector 2	30.10	30.70		
4	4	4	Building Inspector 3	31.67	32.30		
2	0	0	Building Inspector Interim	22.71	26.53		
0	1	1	Electrical Safety Inspector Trainee	29.55	33.10		



	No. of Employees			Salary Schedule			
Budget 2022	December 2022	Budget 2023	Position	Minimum	Maximum		
2	2	2	Electrical Safety Inspector 1	29.55	33.10		
2	0	0	Electrical Safety Inspector 2	30.05	33.60		
3	2	2	Mechanical Inspector 1	15.00	23.22		
2	2	2	Mechanical Inspector 2	28.52	29.09		
1	1	1	Mechanical Inspector 3	30.01	30.70		
2	1	1	Plumbing Inspector 1	29.55	32.45		
2	2	2	Plumbing Inspector 2	30.05	32.95		
1	1	1	Plumbing Inspector 3	30.55	33.45		
33	27	27	_				
		15	VACANT FULL TIME				
108	86	101	TOTAL FULL TIME				
108	86	101	TOTAL DIVISION				

DIVISION OF CONSTRUCTION PERMITTING

Navid Hussain, Commissioner

PROGRAM NAME: DIVISION OF CONSTRUCTION PERMITTING

OBJECTIVES: The Division of Construction Permitting insures that standards are met

when structures are constructed, altered, or repaired.

ACTIVITIES: The Division of Construction Permitting reviews permit applications

according to City and State standards. This division registers contractors before the contractors obtain permits to perform construction work in the

City.

	Output Metric	Historic Data								
	Carpat mana	2020	2021	2022						
1	Permits Issued	14,617	15,606	15,728						
2	Construction Permit Value	\$873 M	\$1.09 B	\$1.27 B						
3	Permit Inspections	38,703	42,295	37,524						
4	Rental Registrations	58,641	60,985	62,127						
5	# of Units with a Lead Safe Certificate Issued in that year		7,031	13,743 *unaudited						





DIVISION OF CONSTRUCTION PERMITTING

		2020 Actual		2021 Actual		2022 Unaudited		2023 Budget
Salaries and Wages								
Full Time Permanent	\$	1,043,449	\$	1,107,717	\$	1,042,858	\$	1,139,665
Longevity		8,000		8,000		8,475		8,025
Vacation Conversion		_		1,477		_		_
Separation Payments		_		_		3,542		10,000
Bonus Incentive		_		_		7,000		_
Overtime		10,454		_		13,541		6,000
	\$	1,061,903	\$	1,117,194	\$	1,075,416	\$	1,163,690
Benefits								
Hospitalization	\$	177,037	\$	171,793	\$	185,332	\$	207,758
Prescription		37,495		36,451		35,597		43,836
Dental		9,569		9,073		8,340		10,860
Vision Care		1,524		1,487		1,398		1,864
Public Employees Retire System		150,284		159,949		149,114		159,221
Fica-Medicare		14,292		15,053		14,423		14,734
Workers' Compensation		9,006		9,919		12,153		11,201
Life Insurance		795		799		781		1,043
Unemployment Compensation		_		_		_		12,896
	\$	400,002	\$	404,523	\$	407,138	\$	463,413
Other Training & Professional Dues								
Tuition & Registration Fees	\$	_	\$	798	\$	370	\$	500
Other Training Supplies		_		_		_		1,200
Mileage (Priv Auto) Trng Prps		_		_		_		500
Professional Dues & Subscript								1,000
	\$	_	\$	798	\$	370	\$	3,200
Contractual Services Professional Services	\$	10,000	\$	10,000	\$	10,000	\$	10,300
Mileage (Private Auto)	Ţ	10,000	Ţ	10,000	Ų	10,000	Ţ	10,500
Freight Expense		_		9		_		100
Other Contractual		3,300		_		3,300		8,343
Other Contractual	\$	13,300	\$	10,009	\$		\$	18,743
Materials & Supplies	Þ	13,300	Þ	10,009	ş	13,300	Þ	10,743
Office Supplies	\$	_	\$	_	\$	_	\$	400
Computer Supplies		_		_		_		300
Just In Time Office Supplies		1,066		712		1,605		3,000
	\$	1,066	\$	712	\$	1,605	\$	3,700



DIVISION OF CONSTRUCTION PERMITTING

Revenues

	2020 Actual	 2021 Actual	2022 audited	 2023 Budget
Miscellaneous	\$ 9,006	\$ 60,839	\$ _	\$ _
	\$ 9,006	\$ 60,839	\$ _	\$ _

	No. of Employees			Salary S	chedule
Budget 2022	December 2022	Budget 2023	Position	Minimum	Maximum
			ADMINISTRATORS & OFFICIALS		
1	1	1	Assistant Commissioner of Construction Permitting	31,200.00	105,232.03
1	1	1	Commissioner of Construction Permitting	42,758.15	162,333.54
2	2	2	_		
			ADMINISTRATIVE SUPPORT		
1	1	1	Project Coordinator	31,200.00	99,702.63
1	0	0	Customer Support Rep	15.92	21.05
1	1	1	Senior Clerk	15.61	19.25
3	2	2	_		
			<u>PROFESSIONALS</u>		
4	4	4	Assistant Plan Examiner	18.87	27.05
5	4	4	Master Plan Examiner	31,200.00	119,875.05
9	8	8	_		
			<u>TECHNICIANS</u>		
3	3	3	Senior Data Conversion Oper	15.00	33.68
3		3	_		
			NON EEO REPORTING		
2	2	2	Residential Plan Examiner	19.00	23.62
2		2	_		
		2	VACANT FULL TIME		
19	17	19	TOTAL FULL TIME		
			=		
19	17	19	TOTAL DIVISION		



Tessa Jackson, Director

Mission Statement

To provide governmental leadership that will capitalize on Cleveland's economic strength by the encouragement of economic development, and to provide programs for the city, which will generate additional tax revenue, employment and real property values.

Major responsibilities include the following: manage the overall operations of the Department; plan a comprehensive economic development program; operate major commercial/institutional development and redevelopment programs; develop and implement a comprehensive industrial development strategy; operate business investment lending programs; serve as an ombudsman for small businesses within City government; coordinate small business assistance groups; organize local neighborhood based retention and expansion plans; provide business development and marketing resources; and planning and economic policy support.

PROGRAM NAME:ADMINISTRATION

OBJECTIVES:

To provide day-to-day management of staff assignments, program development, legislation affairs, program policy and planning. To provide a development strategy for Cleveland in cooperation with other city departments and provide economic development support to the Mayor, City Council, city departments, and the business community. Also, perform capital and operating budget management, loan portfolio and compliance management, grantor agency financial reporting, and coordinate program audits and management information services.

ACTIVITIES:

Provide policy for program management and administer loan programs.

PROGRAM NAME:BUSINESS DEVELOPMENT

OBJECTIVES:

To assist in the development of real estate opportunities for new businesses as well as assist area businesses with City regulatory, licensing, zoning and building code procedures and clearances. Also, provide assistance in real estate and site location and drafts of expansion plans for area businesses. Develop strategies to promote Cleveland as a good place to live and work.

ACTIVITIES:

Collect and make available pertinent real estate and city data. Produce site and expansion plans. Implement interdepartmental programs. Implement and administer the Neighborhood Development Investment Fund (NDIF). Produce marketing brochures promoting both Cleveland and Economic Development assistance programs.



PROGRAM NAME:BUSINESS RETENTION & EXPANSION

OBJECTIVES:

To provide assistance to commercial, industrial, and residential business or projects using federal, state, local and private resources to foster economic development in the City of Cleveland.

ACTIVITIES:

Market loan programs to the business and the lending community as viable sources of fixed asset financing; package low interest long term loans and tax incentives to businesses; package loans and grants to local development corporations to support for-profit and non-profit neighborhood development; secure federal funds for commercial lending; utilize the Cleveland Citywide Development Corporation to review proposed development projects. Coordinate small business assistance groups; organize local neighborhood based retention and expansion plans.

	Outured Martin		Historic Data	Data			
	Output Metric	2020	2021	2022			
1	Number of Incentives	20	74	47			
2	Committed City Funding	\$1,514,682	\$20,317,936	\$8,186,217			
3	Jobs Created	320	1,618	N/A			

^{*}Note: Metric 2 includes only funding commitments such as closed contracts. 2022 figures for Metrics 2 excludes a \$9 million HUD 108 loan to FMCFP LLC, a \$12 million loan for Shaker Square, \$936,996 JCIP transfers to Sherwin-Williams, and encumbered funds for business attraction incentive offers. Final 2022 figures for Metric 3 will not be available until Quarter 1 of 2023.

		2020 Actual		2021 Actual		2022 Unaudited		2023 Budget
Salaries and Wages								
Full Time Permanent	\$	1,209,158	\$	1,118,910	\$	1,041,697	\$	1,349,324
Part-Time Permanent		_		_		11,162		_
Longevity		4,100		4,525		4,525		3,450
Vacation Conversion		_		13,883		_		_
Separation Payments		6,804		5,075		74,713		_
Bonus Incentive		_		_		9,000		_
	\$	1,220,061	\$	1,142,393	\$	1,141,098	\$	1,352,774
Benefits								
Hospitalization	\$	177,949	\$	138,266	\$	165,607	\$	227,329
Prescription		37,191		34,351		39,839		47,240
Dental		9,417		9,180		7,089		13,050
Vision Care		1,466		1,474		972		1,716
Public Employees Retire System		169,666		174,141		148,175		185,193
Fica-Medicare		17,085		17,077		16,115		19,181
Workers' Compensation		10,731		10,194		12,831		11,219
Life Insurance		719		696		507		843
Unemployment Compensation		_		_		4,108		_
	\$	424,223	\$	385,379	\$	395,243	\$	505,771
Other Training & Professional Dues								
Travel	\$		\$		\$		\$	50,000
	\$	_	\$	_	\$	_	\$	50,000
Interdepart Service Charges	<u>,</u>	0.100	¢	0.601	,	7.646	÷	0.502
Charges From Print & Repro	\$	9,199	\$	9,601	\$	7,646	\$	8,502
Charges From Central Storeroom		1,687		2,630		3,211		4,237
Charges From M.V.M.		446	_	100	_		_	
	\$	11,331	\$	12,331	\$	10,857	\$	12,739
	\$	1,655,616	\$	1,540,103	<u>\$</u>	1,547,198	-	1,921,204
Revenues								
		2020 Actual		2021 Actual		2022 Unaudited		2023 Budget
Licenses & Permits	\$	107,705	\$	108,782	\$	114,221	\$	110,958
Miscellaneous		10,731		152,191		71,110		_
	\$	118,436	\$	260,973	\$	185,331	\$	110,958



	No. of Employees			Salary S	chedule
Budget 2022	December 2022	Budget 2023	Position	Minimum	Maximum
			ADMINISTRATORS & OFFICIALS		
1	0	0	Assistant Director	36,590.39	165,322.61
1	1	1	Budget Administrator	31,200.00	124,755.81
1	1	1	Director of Economic Development	50,795.81	204,022.08
1	1	1	Executive Assistant To The Mayor	50,795.81	204,022.08
4	3	3	_		
			<u>PROFESSIONALS</u>		
2	1	1	Administrative Manager	31,200.00	154,629.45
1	0	0	Assistant Administrator	31,200.00	90,644.85
1	0	0	Auditor	31,200.00	69,316.65
3	1	1	Development Finance Analyst I	34,000.00	70,905.43
4	3	3	Development Finance Analyst II	51,043.20	100,089.05
3	1	1	Economic Development Specialist	40,000.00	56,632.08
1	0	0	Office Manager	31,200.00	54,845.04
2	3	3	Project Coordinator	31,200.00	99,702.63
17	9	9	_		
			NON EEO REPORTING		
0	1	1	Staff Accountant	38,500.00	78,114.53
0	1	1	-		
		7	VACANT FULL TIME		
21	13	20	TOTAL FULL TIME		
21	13	20	TOTAL DIVISION		



COUNTY AUDITOR DEDUCTIONS

	 2020 Actual		2021 Actual	 2022 Unaudited	 2023 Budget
Contractual Services					
Non Productive Land Sales	\$ 12,400	\$	22,924	\$ 134,394	\$ _
Board Of Election Expense	637,583		_	1,167,955	150,000
County Aud & Treas Coll Fee	744,455		1,027,612	1,236,337	1,000,000
	\$ 1,394,438	\$	1,050,536	\$ 2,538,686	\$ 1,150,000
	\$ 1,394,438	\$	1,050,536	\$ 2,538,686	\$ 1,150,000



TRANSFERS TO OTHER FUNDS

	 2020 Actual	 2021 Actual	 2022 Unaudited	 2023 Budget
Interfund Subsidies				
Transfer To Rainy Day Res Fund	\$ _	\$ 7,691,000	\$ 20,000,000	\$ _
Transfer To Stadium Fund	9,486,600	10,194,803	9,660,630	10,290,000
Subsidy To St Construction	13,900,000	17,000,000	17,226,982	8,464,575
Transfer to Other SubClasses	11,216,330	17,117,250	312,102,272	6,920,000
Transfer To Debt Service Fund	8,795,394	10,481,633	11,390,236	12,663,043
Transfer To Schools Rec Fund	1,125,000	1,125,000	1,125,000	1,125,000
Subsidy To Sinking Fund	797,000	713,819	616,992	731,308
Subsidy To Cemetery	150,000	_	249,480	268,454
Transfer To Parking Facilities	2,000,000	_	800,000	1,509,022
Subsidy to Golf Courses	705,000	605,000	602,817	662,526
Subsidy to Conv Center	1,750,000	1,717,000	1,830,456	2,396,005
Subsidy to Westside Market	_	493,000	540,375	216,529
	\$ 49,925,324	\$ 67,138,505	\$ 376,145,240	\$ 45,246,462
Capital Outlay				
Transfer To Capital Project	\$ 13,962,000	\$ 15,976,276	\$ 6,300,000	\$
	\$ 13,962,000	\$ 15,976,276	\$ 6,300,000	\$ _
	\$ 63,887,324	\$ 83,114,781	\$ 382,445,240	\$ 45,246,462



OTHER ADMINISTRATIVE

	 2020 Actual	 2021 Actual	 2022 Unaudited	 2023 Budget
Other Training & Professional Dues				
Tuition & Registration Fees	\$ _	\$ _	\$ 24,500	\$ _
Professional Dues & Subscript	2,494	2,468	14,403	14,403
Ohio Municipal League	24,600	24,600	24,600	24,600
NOACA	68,559	68,559	_	160,000
Mayors & Mgrs Assoc.	19,500	19,500	19,500	19,500
Global Cleveland	125,000	125,000	150,000	150,000
U.S. Conference Of Mayors	17,511	17,511	_	17,511
National League Of Cities	19,920	19,920	_	19,920
Greater Cleveland Partnership	25,000	25,000	25,000	25,000
	\$ 302,584	\$ 302,558	\$ 258,003	\$ 430,934
Utilities				
Electricity - Cpp	\$ 14,332,330	\$ 14,174,615	\$ 13,785,551	\$ 15,044,400
	\$ 14,332,330	\$ 14,174,615	\$ 13,785,551	\$ 15,044,400
Contractual Services				
Professional Services	\$ 757,735	\$ 877,628	\$ 1,125,000	\$ 820,000
Insurance And Official Bonds	_	5,901	_	_
Property Rental	_	900,000	3,000,000	2,800,000
Other Contractual	479,081	244,260	203,161	250,000
Justice Center-Tower Maint	3,702,068	_	2,800,000	2,500,000
Local Match-Grant Programs	_	_	160,000	_
Bank Service Fees	138,277	124,102	107,746	150,000
	\$ 5,077,161	\$ 2,151,890	\$ 7,395,908	\$ 6,520,000
	\$ 19,712,075	\$ 16,629,064	\$ 21,439,461	\$ 21,995,334



OTHER ADMINISTRATIVE

Revenues

 2020 Actual		2021 Actual		2022 Unaudited		2023 Budget
\$ 1,764,033	\$	1,688,745	\$	615,208	\$	668,332
151		14,428		356,250		_
60,344,252		108,963,904		215,000,000		_
_		5,000		_		_
12,983,699		13,989,594		14,150,267		13,977,652
10,688,575		14,530,152		15,576,248		16,754,500
38,373,449		39,078,992		44,868,430		41,980,401
25,504,426		29,422,197		31,125,941		31,759,940
_		_		_		4,500,000
_		0		_		_
410,100,006		429,087,081		463,416,301		470,400,000
5,603		418		17,474		_
\$ 559,764,195	\$	636,780,512	\$	785,126,119	\$	580,040,825
\$	\$ 1,764,033 151 60,344,252 — 12,983,699 10,688,575 38,373,449 25,504,426 — 410,100,006 5,603	\$ 1,764,033 \$ 151 60,344,252 — 12,983,699 10,688,575 38,373,449 25,504,426 — 410,100,006 5,603	Actual Actual \$ 1,764,033 \$ 1,688,745 151 14,428 60,344,252 108,963,904 — 5,000 12,983,699 13,989,594 10,688,575 14,530,152 38,373,449 39,078,992 25,504,426 29,422,197 — — 410,100,006 429,087,081 5,603 418	Actual Actual \$ 1,764,033 \$ 1,688,745 \$ 151 14,428 60,344,252 108,963,904 — 5,000 12,983,699 13,989,594 10,688,575 14,530,152 38,373,449 39,078,992 25,504,426 29,422,197 — — 0 410,100,006 429,087,081 5,603 418	Actual Actual Unaudited \$ 1,764,033 \$ 1,688,745 \$ 615,208 151 14,428 356,250 60,344,252 108,963,904 215,000,000 — 5,000 — 12,983,699 13,989,594 14,150,267 10,688,575 14,530,152 15,576,248 38,373,449 39,078,992 44,868,430 25,504,426 29,422,197 31,125,941 — — — 410,100,006 429,087,081 463,416,301 5,603 418 17,474	Actual Actual Unaudited \$ 1,764,033 \$ 1,688,745 \$ 615,208 \$ 151 14,428 356,250 356,250 60,344,252 108,963,904 215,000,000 — 12,983,699 13,989,594 14,150,267 10,688,575 14,530,152 15,576,248 38,373,449 39,078,992 44,868,430 25,504,426 29,422,197 31,125,941 — — — — 410,100,006 429,087,081 463,416,301 5,603 418 17,474

Special Revenue Fund



Restricted Income Tax Fund: Established in 1981, this fund receives one-ninth of the City's income tax collections. These funds are restricted by law to expenditures for capital improvements and debt service.

Street Construction: This fund supports basic street maintenance including snow removal, street repairs, and resurfacing. The primary revenue sources are the State Auto License and Gasoline taxes and an operating transfer from the General Fund.

Rainy Day Reserve Fund: This fund was created in 1993 pursuant to Ordinance 1987-92. General Fund revenues in excess of anticipated expenditures are to be credited to this fund to be used only during periods of significant economic downturns or to fund unanticipated one-time General Fund obligations.

School Activities: School payments for recreation and cultural activities are made through this fund group. Revenue is derived from parking and vehicle lessor taxes by transfer payments from the General Fund.



		2020 Actual		2021 Actual		2022 Unaudited		2023 Budget	 \$ Change	% Change
RESTRICTED INCOME TAX FUND										
RECEIPTS	\$	51,428,514	\$	53,660,393	\$	58,389,679	\$	59,200,000	\$ 810,321	1%
EXPENDITURES		54,392,929		53,511,822		53,590,754		63,875,000	10,284,246	19%
Net	\$	(2,964,415)	\$	148,571	\$	4,798,925	\$	(4,675,000)	\$ (9,473,925)	-197%
Decertifications		750,000		98,444		197,244		_		_
Beginning Balance		2,252,587		38,172		285,187		5,281,356		_
Ending Balance	\$	38,172	\$	285,187	\$	5,281,356	\$	606,356	\$ (4,675,000)	-89%
STREET CONSTRUCTION										
RECEIPTS	\$	32,341,635	\$	36,731,084	\$	36,054,233	\$	30,215,005	\$ (5,839,228)	-16%
EXPENDITURES		39,239,755		35,097,405		37,257,402		36,710,322	(547,080)	-1%
Net	\$	(6,898,120)	\$	1,633,679	\$	(1,203,169)	\$	(6,495,317)	\$ (5,292,148)	440%
Decertifications		8		45,273		87,952		_		_
Beginning Balance		13,053,816		6,155,704		7,834,655		6,719,439		-
Ending Balance	\$	6,155,704	\$	7,834,655	\$	6,719,439	\$	224,122	\$ (6,495,317)	-97%
FT Staffing Levels		147		137		137		151		_
RAINY DAY RESERVE FUND										
RECEIPTS	\$	212,554	\$	7,721,621	\$	20,824,876	\$	_	\$ (20,824,876)	%
EXPENDITURES										%
Net	\$	212,554	\$	7,721,621	\$	20,824,876	\$	_	\$ (20,824,876)	-100%
Beginning Balance		37,073,185		37,285,738		45,007,359		65,832,235		
Ending Balance	\$	37,285,738	\$	45,007,359	\$	65,832,235	\$	65,832,235	\$ 	%
SCHOOL ACTIVITIES										
RECEIPTS	\$	1,125,000	\$	1,125,000	\$	1,125,000	\$	1,125,000	\$ _	%
EXPENDITURES		1,125,000		1,125,000		1,125,000		1,125,000	_	%
Net	\$		\$		\$	_	\$		\$ _	%
Beginning Balance	_		_		_		_			
Ending Balance	\$		\$		\$		\$		\$ 	%



	 2020 Actual		2021 Actual	2022 Unaudited			2023 Budget	 \$ Change	% Change
PAYROLL RESERVE									
RECEIPTS	\$ _	\$	_	\$	90,000,000	\$	_	\$ (90,000,000)	-100%
EXPENDITURES	_		_		_		_	_	%
Net	\$ _	\$	_	\$	90,000,000	\$	_	\$ (90,000,000)	-100%
Beginning Balance	_		_		_		90,000,000		_
Ending Balance	\$ _	\$	_	\$	90,000,000	\$	90,000,000	\$ _	%
LEVELAND STADIUM									
RECEIPTS	\$ 15,552,372	\$	15,321,179	\$	14,784,784	\$	14,640,000	\$ (144,784)	-1%
EXPENDITURES	10,722,300		22,444,740		18,754,842		14,698,532	(4,056,310)	-22%
Net	\$ 4,830,071	\$	(7,123,561)	\$	(3,970,058)	\$	(58,532)	\$ 3,911,526	-99%
Decertifications	_		_		_		_	_	_
Beginning Balance	29,760,171		34,590,242		27,466,681		23,496,623	(3,970,058)	_
Ending Balance	\$ 34,590,242	\$	27,466,681	\$	23,496,623	\$	23,438,091	\$ (58,532)	0%

Special Revenue Funds



RESTRICTED INCOME TAX

	 2020 Actual	 2021 Actual	 2022 Unaudited	 2023 Budget
Interfund Subsidies				
Transfer to Other SubClasses	\$ 35,379,928	\$ 36,821,484	\$ 38,969,104	\$ 41,947,064
	\$ 35,379,928	\$ 36,821,484	\$ 38,969,104	\$ 41,947,064
Capital Outlay				
Transfer To Capital Project	\$ 16,484,743	\$ 14,612,047	\$ 12,519,535	\$ 20,991,082
	\$ 16,484,743	\$ 14,612,047	\$ 12,519,535	\$ 20,991,082
Debt Service				
Professional Srvcs-Debt Srvc	\$ 359	\$ 369	\$ 381	\$ _
Principal	1,952,490	1,522,971	1,582,848	473,354
Interest	575,409	554,950	518,886	463,500
	\$ 2,528,258	\$ 2,078,290	\$ 2,102,114	\$ 936,854
	\$ 54,392,929	\$ 53,511,821	\$ 53,590,753	\$ 63,875,000
Revenues				
	 2020 Actual	 2021 Actual	 2022 Unaudited	 2023 Budget
Income Tax	\$ 51,262,502	\$ 53,635,886	\$ 57,927,038	\$ 58,800,000
Interest Earnings/Investment Income	166,012	24,507	462,641	400,000
	\$ 51,428,514	\$ 53,660,393	\$ 58,389,678	\$ 59,200,000



STREET CONSTRUCTION, MAINTENANCE & REPAIR

Randall Scott, Commissioner

Mission Statement

The mission of the Division of Streets is to maintain a safe/clean pavement condition and bridge condition along the major, minor, and residential streets within the City of Cleveland. This includes all aspects of Snow Removal, Pavement Repairs, Resurfacing, Bridge Maintenance, Street Sweeping, and Graffiti Abatement.

PROGRAM NAME:BRIDGE MAINTENANCE

OBJECTIVES: To ensure that the City of Cleveland bridge network is maintained and in

good working condition, including five movable bridges over the Cuvahoga

River.

ACTIVITIES: The Division reviews bridge inspection reports and makes necessary repairs

to the bridge stock based on the inspections. The general maintenance includes drainage systems, expansion joints, and minor surface repairs. The Division is also responsible for staffing the movable bridges during their 24

hour operation.

PROGRAM NAME:GRAFFITI ABATEMENT

OBJECTIVES: To insure the removal of graffiti from all areas in the City of Cleveland.

ACTIVITIES: The Division aggressively removes or covers up any graffiti within the City

of Cleveland's right of way and parks using the Division's own resources and

with the assistance of volunteers.

PROGRAM NAME:SNOW AND ICE CONTROL

OBJECTIVES: To provide snow and ice control services and maintain reasonable and safe

traffic flow along the main and residential streets of the City of Cleveland.

ACTIVITIES:

Provide anti-icing and de-icing to all primary routes during light snow conditions. Conduct tandem plowing of all primary routes during heavy snow. Plow and/or salt residential streets. Respond to requests for snow/ice

control service.

PROGRAM NAME:STREET CLEANING

To provide a clean appearance and provide safe road conditions for main streets and residential streets within the City. **OBJECTIVES:**

ACTIVITIES: Clean streets. Remove litter. Reduce the amount of pollutants flowing into

our sanitary sewer systems.

PROGRAM NAME:STREET REPAIR

OBJECTIVES: To maintain, repair deficiencies, and remove all hazardous areas within the

City of Cleveland's roadway network.

ACTIVITIES: The Division systematically repairs pot holes throughout the city year round

and most importantly in the spring time when pot holes are most prevalent. The Division also repairs deteriorated roadway base and caps utility cuts.

STREET CONSTRUCTION, MAINTENANCE & REPAIR

PROGRAM NAME:STREET RESURFACING

OBJECTIVES: To maintain, repair, and improve the pavement condition within the City of

Cleveland.

ACTIVITIES: Using allocated capital funding, the Division of Streets removes old

deteriorated pavement and replaces it with new asphalt surfaces. The Division of Streets also replaces all ADA ramps on roadways that are

completely resurfaced.

	Outrook Matria	Historic Data							
	Output Metric	2020	2021	2022					
1	Total Tons Used "Potholes"	1,904 tons	2,232 tons	2,369 tons					
2	Street Sweeping Miles	3,780	3,780	2,520					
3	Lineal Footage of Leaf Pick-Up	842 curb miles	842 curb miles	842 curb miles					
4	Illegal dump sites serviced (Summer)	1,970	2,200	3,195					



Expenditures

		2020 Actual		2021 Actual		2022 Unaudited		2023 Budget
Salaries and Wages								
Full Time Permanent	\$	8,694,300	\$	9,125,777	\$	8,607,901	\$	8,967,436
Seasonal		3,890,175		4,281,692		5,719,270		5,465,232
Injury Pay		6,579		1,562		_		_
Longevity		55,075		54,775		51,850		52,800
Wage Settlements		4,058		137		_		_
Vacation Conversion		_		19,552		_		_
Separation Payments		91,959		185,783		68,618		100,000
Bonus Incentive		_		_		7,000		_
Overtime		1,034,209		1,210,103		2,003,035		1,000,000
	\$	13,776,355	\$	14,879,379	\$	16,457,674	\$	15,585,468
Benefits								
Hospitalization	\$	1,554,970	\$	1,516,075	\$	1,473,016	\$	1,496,721
Prescription		324,673		320,771		316,270		312,372
Dental		73,322		69,753		61,990		77,660
Vision Care		11,390		12,043		10,806		13,680
Public Employees Retire System		1,980,698		2,059,470		2,041,289		2,192,865
Fica-Medicare		191,273		207,544		230,587		221,407
Workers' Compensation		121,032		384,439		393,769		367,920
Life Insurance		6,103		6,016		5,687		7,489
Unemployment Compensation		209,572		50,837		100,709		150,000
Clothing Allowance		41,875		41,318		38,800		41,178
Tool Insurance		4,470		4,470		3,960		_
Clothing Maintenance		19,425		19,050		17,775		25,334
	\$	4,538,802	\$	4,691,787	\$	4,694,657	\$	4,906,626
Other Training & Professional Dues								
Travel	\$	_	\$	_	\$	3,190	\$	_
Professional Dues & Subscript		225						
110000	\$	225	\$	_	\$	3,190	\$	_
Utilities Brokered Gas Supply	\$	53,803	\$	80,108	\$	145,413	\$	128,982
Water	Ţ	1,504	Ļ	80,108	ڔ	145,415	ڔ	8,233
				40,000		64 676		
Gas		41,536		48,088		64,676		61,106
Electricity - Cpp		94,378		100,323		84,936		139,941
Electricity - Other		27,025		21,293		34,667		31,370
Security & Monitoring System		13,412	_	44,367	_	-	_	1,200
Contractual Services	\$	231,658	\$	294,178	\$	329,693	Ş	370,832
Professional Services	\$	207,672	\$	277,102	\$	416,798	\$	261,550
	•	- ,- =	•			-, -	•	- ,

Special Revenue Funds



STREET CONSTRUCTION, MAINTENANCE & REPAIR

Expenditures (Continued)

		2020 Actual		2021 Actual		2022 Unaudited		2023 Budget
Medical Services		_		_		_		2,500
Parking In City Facilities		2,549		4,308		4,758		6,604
Property Rental		12,443		169,989		125,000		125,000
Equipment Rental		60,869		85,999		147,400		80,000
Other Contractual		900		900		81,729		252,000
other confidence.	\$	284,433	\$	538,298	\$	775,685	\$	727,654
Materials & Supplies	*	201/133	•	330,230	•	775,005	•	727,034
Salt & De-Icer	\$	3,706,877	\$	2,237,576	\$	2,212,217	\$	2,250,000
Construction Equipment Parts		_		_		49,999		_
Clothing		6,000		_		_		2,060
Hardware & Small Tools		1,410		_		_		10,000
Welding Supplies & Equipment		10,000		58,675		10,000		8,000
Boilers, Heaters & Cool Equip		10,000		20,000		10,000		15,450
Seed, Fertilizer & Herbicide		335		6,750		_		1,000
Small Equipment		11,870		67,145		60,975		10,740
Electrical Supplies		27,816		12,102		49,999		6,180
Fence, Posts & Bars		_		13,365		_		1,090
Hygiene And Cleaning Supplies		48,338		22,489		44,689		23,000
Painting Equipment & Supplies		20,827		25,192		20,331		15,000
Motors And Pumps		_		6,036		12,540		_
Lumber, Glass, And Drywall		15,351		28,506		34,256		5,000
Other Supplies		284,597		186,929		231,031		250,000
Guard Rail Supplies		29,670		49,944		72,703		30,000
Bridge Maintenance Supplies		503,153		270,625		247,485		639,885
Safety Equipment		4,130		51,472		43,204		11,000
Just In Time Office Supplies		5,070		7,461		4,007		4,000
Building Maintenance Supplies		5,348		_		8,349		6,000
Paving Material		22,291		2,150		_		150,000
Asphalt		380,222		194,250		185,455		450,000
Cement Sand & Gravel		511,755		382,828		380,339		475,000
Misc Maintenance Supplies		129,132		577,767		321,677		100,000
	\$	5,734,192	\$	4,221,261	\$	3,999,256	\$	4,463,405
Maintenance								
Computer Software Maintenance	\$	_	\$	_	\$	138,877	\$	18,000
Maintenance Machinery & Tools		_		_		_		15,450
Repair Parts		9,461		_		_		_
Repair Of Overhead Doors		16,640		45,835		91,484		30,000
	\$	26,101	\$	45,835	\$	230,361	\$	63,450



Expenditures (Continued)

	 2020 Actual	 2021 Actual	 2022 Unaudited	 2023 Budget
Claims, Refunds, Maintenance				
Judgments, Damages, & Claims	\$ _	\$ _	\$ 1,000	\$ 5,000
	\$ _	\$ _	\$ 1,000	\$ 5,000
Interdepart Service Charges				
Charges From Telephone Exch	\$ 336,232	\$ 167,145	\$ 52,103	\$ 61,295
Charges From Radio Comm System	87,218	180,024	120,885	200,541
Charges From W.P.C.	1,817	2,472	7,246	5,000
Charges From Print & Repro	22,935	26,680	31,765	35,766
Charges From Central Storeroom	219	111	101	119
Charges From M.V.M.	2,818,999	3,140,654	3,915,868	3,650,313
Charges From Waste Collection	7,488	6,912	8,064	5,000
	\$ 3,274,908	\$ 3,523,997	\$ 4,136,032	\$ 3,958,034
Capital Outlay				
Local Resurfacing	\$ 2,773,081	\$ 1,602,668	\$ 2,773,081	\$ 2,773,081
Street Const/Reconst	_	300,000	_	_
Transfer To Capital Project	8,600,000	5,000,000	3,856,772	3,856,772
	\$ 11,373,081	\$ 6,902,668	\$ 6,629,853	\$ 6,629,853
	\$ 39,239,755	\$ 35,097,404	\$ 37,257,402	\$ 36,710,322
Revenues	 _			
	 2020 Actual	 2021 Actual	 2022 Unaudited	 2023 Budget
Charges For Services	\$ 27,525	\$ 13,413	\$ 12,889	\$ 35,000
Licenses & Permits	929,773	1,096,279	544,756	895,200
Miscellaneous	121,792	755,815	170,556	400
Other Shared Revenue	17,289,323	17,856,630	17,908,354	18,074,405
Transfers In	13,900,000	17,000,000	17,226,982	11,000,000
Interest Earnings/Investment Income	73,222	8,948	190,697	210,000
	\$ 32,341,636	\$ 36,731,085	\$ 36,054,233	\$ 30,215,005



	lo. of Employees			Salary S	chedule
Budget 2022	December 2022	Budget 2023	Position	Minimum	Maximum
			ADMINISTRATORS & OFFICIALS		
2	1	1	Assistant Commissioner of Streets	31,200.00	105,232.03
1	1	1	Commissioner of Streets	40,314.82	155,504.25
0	1	1	Project Coordinator	31,200.00	99,702.63
3	3	3	_		
			<u>PROFESSIONALS</u>		
1	1	1	Administrative Manager	31,200.00	154,629.45
1	1	1	Assistant Administrator	31,200.00	90,644.85
1	1	1	Section Chief of Engineering and Construction	50,000.00	115,184.63
3	3	3	_		
			SKILLED CRAFT		
3	3	3	Asphalt Construction Unit Leader	29.10	43.68
19	15	15	Asphalt Tamper	27.94	41.85
1	1	1	Bridge Oiler	19.64	25.55
2	2	2	Carpenter	45.20	56.50
3	3	3	Construction Equipment Operator Group A	48.42	60.53
5	5	5	Construction Equipment Operator Group B	48.30	60.38
18	14	14	Electric Bridge Operator	20.35	20.76
4	4	4	Electric Bridge Operator Unit Leader	21.79	22.23
2	2	2	Electrical Worker	50.90	63.63
3	3	3	Ironworker	49.77	62.21
1	1	1	Jackhammer Operator	27.94	41.85
1	1	1	Machinist	22.26	26.11
1	1	1	Master Mechanic	49.22	61.53
11	8	8	Paver	28.28	42.46
3	3	3	Paving Unit Leader	29.12	43.68
4	4	4	Street Equipment Maintenance Specialist	27.99	28.55
8	7	7	Street Maintenance District Unit Leader	36.79	38.79
7	9	9	Street Maintenance Unit Leader	23.77	25.77
3	3	3	Welder/Fabricator Technician	27.41	29.41
99	89	89	_		



	No. of Employees			Salary S	chedule
Budget 2022	December 2022	Budget 2023	Position	Minimum	Maximum
			SERVICE & MAINTENANCE		
1	1	1	Concrete Mixer Driver	26.66	27.19
1	2	2	General Shop Unit Leader	29.98	31.98
10	5	5	Municipal Service Laborer	18.82	20.82
3	3	3	Street Carry-all Driver	27.99	28.55
2	2	2	Tanker Truck Driver	27.99	28.55
24	23	23	Truck Driver	22.51	22.96
41	36	36	_		
			<u>TECHNICIAN</u>		
5	6	6	Radio Operator	21.49	23.49
5	6	6	_		
		14	VACANT FULL TIME		
151	137	151	TOTAL FULL TIME		
		34	VACANT SEASONAL		
127	143	177	TOTAL SEASONAL (PEAK) *		
127	= =====================================	1//	=		
278	280	328	TOTAL DIVISION		

^{*} Due to the seasonal nature of the division, position titles vary throughout the year. Therefore, averages, rather than actual employees are used.

Special Revenue Funds



SCHOOLS RECREATION & CULTURAL

Expenditures

	 2020 Actual	 2021 Actual	 2022 Unaudited	 2023 Budget
Contractual Services				
Other Contractual	\$ 1,125,000	\$ 1,125,000	\$ 1,125,000	\$ 1,125,000
	\$ 1,125,000	\$ 1,125,000	\$ 1,125,000	\$ 1,125,000
	\$ 1,125,000	\$ 1,125,000	\$ 1,125,000	\$ 1,125,000
Revenues				
	 2020 Actual	 2021 Actual	 2022 Unaudited	 2023 Budget
Transfers In	\$ 1,125,000	\$ 1,125,000	\$ 1,125,000	\$ 1,125,000
	\$ 1,125,000	\$ 1,125,000	\$ 1,125,000	\$ 1,125,000



CLEVELAND STADIUM

Expenditures

	 2020 Actual	 2021 Actual	 2022 Unaudited	 2023 Budget
Contractual Services				
Professional Services	\$ 14,398	\$ 177,853	\$ _	\$ 250,000
Insurance And Official Bonds	387,792	394,692	510,000	425,000
Stadium Property Tax	783,510	829,895	798,532	798,532
	\$ 1,185,700	\$ 1,402,440	\$ 1,308,532	\$ 1,473,532
Interfund Subsidies				
Transfer To Debt Service Fund	\$ 8,536,600	\$ 9,042,300	\$ 9,514,073	\$ 9,225,000
	\$ 8,536,600	\$ 9,042,300	\$ 9,514,073	\$ 9,225,000
Capital Outlay				
Transfer to other SubFunds	\$ 1,000,000	\$ 12,000,000	\$ 7,932,236	\$ 4,000,000
	\$ 1,000,000	\$ 12,000,000	\$ 7,932,236	\$ 4,000,000
	\$ 10,722,300	\$ 22,444,740	\$ 18,754,841	\$ 14,698,532
Revenues				
	 2020 Actual	 2021 Actual	2022 Unaudited	 2023 Budget
Charges For Services	\$ 250,000	\$ 250,000	\$ 250,000	\$ 250,000
Miscellaneous	_	_	4,733	_
Other Shared Revenue	4,837,448	4,870,011	4,669,485	4,000,000
Transfers In	10,336,600	10,194,803	9,660,630	10,290,000
Interest Earnings/Investment Income	128,323	6,365	199,936	100,000
	\$ 15,552,371	\$ 15,321,179	\$ 14,784,784	\$ 14,640,000

Major Enterprise Funds



Enterprise Funds are used to account for operations that function in a manner similar to private business enterprises and are financed primarily by user fees to the general public. Major Enterprises, consisting of Public Utilities and Airports, are totally self-supporting



		2020 Actual		2021 Actual		2022 Inaudited		2023 Budget	 \$ Change	% Change
UTILITIES ADMINISTRATION										
RECEIPTS	\$	6,530,001	\$	6,664,977	\$	8,161,291	\$	9,407,428	\$ 1,246,137	15%
EXPENDITURES		6,713,911		6,786,318		7,248,894		9,407,428	2,158,534	30%
Net	\$	(183,910)	\$	(121,341)	\$	912,397	\$	_	\$ (912,397)	-100%
Decertifications		24,170		1,332		12,788		_		_
Beginning Balance		573,467		413,727		293,718		1,218,903		_
Ending Balance	\$	413,727	\$	293,718	\$	1,218,903	\$	1,218,903	\$ _	%
FT Staffing Levels		56		57		48		73	25	52 %
FISCAL CONTROL										
RECEIPTS	\$	7,467,734	\$	7,679,630	\$	7,607,013	\$	8,924,031	\$ 1,317,018	17%
EXPENDITURES		7,682,809		7,854,058		7,689,164		8,924,031	1,234,867	16%
Net	\$	(215,075)	\$	(174,428)	\$	(82,151)	\$	_	\$ 82,151	-100%
Decertifications		29,316		1,326		_		_		_
Beginning Balance		479,379		293,620		120,518		38,367		_
Ending Balance	\$	293,620	\$	120,518	\$	38,367	\$	38,367	\$ _	%
FT Staffing Levels		73		75		68		83	15	22%
WATER										
RECEIPTS	\$	321,637,242	\$	323,234,887	\$	323,865,269	\$	320,305,522	\$ (3,559,747)	-1%
EXPENDITURES		329,319,665		328,330,826		339,638,136		382,188,972	42,550,836	13%
Net	\$	(7,682,423)	\$	(5,095,939)	\$	(15,772,867)	\$	(61,883,450)	\$ (46,110,583)	292%
Decertifications		706,653		538,348		448,459		_		_
Beginning Balance		199,250,511		192,274,741		187,717,150		172,392,742		_
Ending Balance	\$ 1	92,274,741	\$ 1	87,717,150	\$ 1	72,392,742	\$ 1	10,509,292	\$ (61,883,450)	-36%
FT Staffing Levels		1,019		991		909		1,187	278	31%

	2020 Actual	2021 Actual	2022 Unaudited	2023 Budget	\$ Change	% Change
WATER POLLUTION CONTROL						
RECEIPTS	\$ 28,152,280	\$ 28,197,946	\$ 31,379,041	\$ 33,106,275	\$ 1,727,234	6%
EXPENDITURES	29,825,294	27,201,922	29,661,275	39,897,595	10,236,320	35%
Net	\$ (1,673,014)	\$ 996,024	\$ 1,717,766	\$ (6,791,320)	\$ (8,509,086)	-495%
Decertifications	7,971	1,367	80,110	_		_
Beginning Balance	23,486,603	21,821,560	22,818,951	24,616,827		_
Ending Balance	\$ 21,821,560	\$ 22,818,951	\$ 24,616,827	\$ 17,825,507	\$ (6,791,320)	-28%
FT Staffing Levels	130	127	125	165	40	32 %
CLEVELAND PUBLIC POWER						
RECEIPTS	\$ 189,070,965	\$ 200,033,650	\$ 192,856,233	\$ 220,594,587	\$ 27,738,354	14%
EXPENDITURES	189,598,457	197,231,864	202,262,488	220,594,587	18,332,099	9%
Net	\$ (527,492)	\$ 2,801,786	\$ (9,406,255)	\$ —	\$ 9,406,255	-1009
Decertifications	606,769	32,409	34,056	_		_
Beginning Balance	26,495,863	26,575,140	29,409,335	20,037,136		_
Ending Balance	\$ 26,575,140	\$ 29,409,335	\$ 20,037,136	\$ 20,037,136	\$ —	%
FT Staffing Levels	219	204	201	290	89	44%
PORT CONTROL						
RECEIPTS	\$ 161,644,262	\$ 167,495,302	\$ 156,166,157	\$ 173,640,580	\$ 17,474,423	11%
EXPENDITURES	149,317,611	149,025,510	157,261,097	173,640,580	16,379,483	10%
Net	\$ 12,326,651	\$ 18,469,792	\$ (1,094,940)	\$ —	\$ 1,094,940	-1009
Receivables & Adjustments	2,185,018	4,228,920	(1,147,449)	_		_
Decertifications	776,193	57,065	1,786,765	_		_
Beginning Balance	80,368,172	95,656,034	118,411,811	117,956,187		_
Ending Balance	\$ 95,656,034	\$ 118,411,811	\$ 117,956,187	\$ 117,956,187	\$	%
FT Staffing Levels	328	296	305	405	100	33%



UTILITIES GENERAL ADMINISTRATION

Martin J. Keane, Director

Mission Statement

To provide administrative control and supervision over the Division of Utilities Fiscal Control, Water, Water Pollution Control, Cleveland Public Power, the Office of Radio Communication, TV20 and the Photography Lab.

The Department of Public Utilities is composed of the following divisions and sections: General Administration, Radio Communication, Utilities Fiscal Control, Water, Water Pollution Control, and Cleveland Public Power. Also included in the Department are TV20 and the Photography Lab sections. The Department is self-supporting but participates in obtaining federal and state grants and loans for various improvements when these monies are available.

The Division of Utilities Administration is specifically designed to have administrative charge, control, and supervision over the Divisions of Utilities Fiscal Control, Water, Water Pollution Control, Cleveland Public Power and the Office of Radio Communications. Functions and duties of the various divisions are treated separately under their respective headings. In addition, the Division of Utilities Administration is responsible for providing high quality customer service to customers of the Divisions of Water, Water Pollution Control, and Cleveland Public Power.

PROGRAM NAME:ADMINISTRATION

OBJECTIVES: To coordinate and manage the activities of the Department of Public

Utilities.

ACTIVITIES: Monitor the promotion of Cleveland Small Business Enterprise involvement

in the procurement process. Direct operating and financial performance of Water, Water Pollution, Cleveland Public Power, and the Office of Radio Communications. Manage priorities and oversee capital improvement plans. Provide oversight and control of customer service, finance, human resources,

information technology and public affairs functions for all divisions.

PROGRAM NAME: CABLE TELEVISION

OBJECTIVE: To educate and inform the citizens of Cleveland regarding City services,

programs initiatives and events by way of the City of Cleveland cable access

television station

ACTIVITIES: TV20 "LIVE" on-line streaming 24 hours a day and video on demand.

Provide original programming to promote the many services made available to the residents of the City of Cleveland. Features Mayoral press conferences, "LIVE" broadcasts of Cleveland City Council Committee Meetings, a Weekly News show and programs regarding education,

housing, healthcare, economic development, arts and entertainment.

UTILITIES GENERAL ADMINISTRATION

PROGRAM NAME: PHOTOGRAPHIC BUREAU

OBJECTIVE: To visually document the activities, events and business of the City of

Cleveland.

ACTIVITIES: Serve as the Mayor's photographers; provide photographic services to all

City entities, including departments, divisions and Cleveland City Council; offer digital images for use in City government print publications and electronic media. Photograph current events happening in the City for

public relations and historical purposes.



UTILITIES GENERAL ADMINISTRATION

Expenditures

	 2020 Actual		2021 Actual		2022 Unaudited		2023 Budget
Salaries and Wages							
Full Time Permanent	\$ 4,001,954	\$	3,971,526	\$	3,560,983	\$	5,267,118
Student Trainees	69,684		51,107		20,386		94,994
Longevity	18,700		20,275		21,400		20,825
Vacation Conversion	_		63,783		_		_
Separation Payments	2,701		118,051		175,921		72,000
Bonus Incentive	_		_		43,000		_
Overtime	7,653		18,464		53,981		54,500
	\$ 4,100,692	\$	4,243,205	\$	3,875,671	\$	5,509,437
Benefits							
Hospitalization	\$ 613,223	\$	616,034	\$	550,025	\$	902,442
Prescription	127,480		129,048		113,709		189,354
Dental	32,071		31,326		26,761		47,578
Vision Care	4,953		5,517		4,312		7,544
Public Employees Retire System	569,984		592,204		513,081		759,534
Fica-Medicare	55,180		57,709		53,082		78,357
Workers' Compensation	33,122		43,245		39,524		40,355
Life Insurance	2,557		2,583		2,222		4,034
Unemployment Compensation	 5,726		_		3,549		_
	\$ 1,444,296	\$	1,477,665	\$	1,306,264	\$	2,029,198
Other Training & Professional Dues							
Travel	\$ 11,373	\$	•	\$	823	\$	32,000
Tuition & Registration Fees	3,320		2,696		4,987		15,000
Other Training Supplies	_		_		_		12,000
Professional Dues & Subscript	 5,125		414	_	914		11,000
Contractual Sorvices	\$ 19,818	\$	5,392	\$	6,724	\$	70,000
Contractual Services Professional Services	\$ 81,919	\$	5,169	\$	140,142	\$	235,000
Cable Professional Services	4,510	·	4,252	·	5,554	·	6,500
Mileage (Private Auto)	1,055		659		1,580		3,300
Advertising And Public Notice	9,066		1,146		3,500		34,000
Program Promotion	9,000		10,000		70,380		77,000
Parking In City Facilities	14,015		16,205		17,891		22,120
Insurance And Official Bonds	_		100		_		
Property Rental	118,728		118,728		118,728		118,728
Other Contractual	119,396		155,090		192,063		277,250
	\$ 357,689	\$	311,349	\$	549,837	\$	773,898

UTILITIES GENERAL ADMINISTRATION

Expenditures (Continued)

		2020 Actual		2021 Actual		2022 Unaudited		2023 Budget
Materials & Supplies								
Office Supplies	\$	101	\$	_	\$	_	\$	_
Postage		11		97		13		1,000
Computer Supplies		_		884		_		1,000
Computer Hardware		5,772		472		7,455		6,000
Computer Software		1,513		2,443		468		4,800
Office Furniture & Equipment		_		_		1,414		3,000
Photographic Supplies		2,539		8,159		9,233		18,000
Other Supplies		779		14,795		526		2,500
Just In Time Office Supplies		1,297		1,818		3,528		6,600
	\$	12,011	\$	28,667	\$	22,637	\$	42,900
Maintenance								
Maintenance Office Equipment	\$	_	\$	_	\$	_	\$	500
Maintenance Contracts		7,797		4,737		7,797		9,060
Computer Software Maintenance		_		1,000		10,922		7,250
Maintenance Utility Systems		13,471		3,024		13,251		20,000
Maintenance Misc. Equipment		3,606		4,607		8,614		10,000
	\$	24,874	\$	13,368	\$	40,585	\$	46,810
Claims, Refunds, Maintenance								
Judgments, Damages, & Claims	\$	100,000	\$	_	\$	_	\$	_
Indirect Cost		633,509		670,053		670,052		633,183
	\$	733,509	\$	670,053	\$	670,052	\$	633,183
Interdepart Service Charges Charges From Telephone Exch	ė	2,894	\$	2,874	\$	4,529	\$	6 161
	\$		Ş	2,074	Ş	4,329	Ş	6,464
Charges From Water		1,063		0.635		16 270		20.050
Charges From Print & Repro		7,672		9,635		16,279		20,050
Charges From Central Storeroom		3		13		2 402		14
Charges From M.V.M.	_	2,805	_	16,766	_	2,483	_	5,474
Capital Outlay	\$	14,436	\$	29,289	Ş	23,295	\$	32,002
Trucks	\$	_	\$	7,330	\$	_	\$	250,000
Other Equipment	*	6,585	•		•	3,829	•	20,000
Transfer To Capital Project		_		_		750,000		
	\$	6,585	\$	7,330	\$	753,829	\$	270,000
	\$	6,713,911	\$	6,786,318	\$	7,248,894	\$	9,407,428
	-	-,,	<u> </u>	c,. 50,5 .0	<u>-</u>	.,0,054	_	2, .37, .20



UTILITIES GENERAL ADMINISTRATION

Revenues

	 2020 Actual	 2021 Actual	 2022 Unaudited	 2023 Budget
Charges For Services	\$ 5,230,843	\$ 5,165,097	\$ 6,018,235	\$ 7,389,493
Miscellaneous	1,299,158	1,499,881	2,143,056	2,017,935
	\$ 6,530,001	\$ 6,664,977	\$ 8,161,291	\$ 9,407,428

Dl	No. of Employees	Decidence		Salary S	chedule
Budget 2022	December 2022	Budget 2023	Position	Minimum	Maximum
			ADMINISTRATORS & OFFICIALS		
1	0	0	Assistant Manager-App. Dev. and Technical Support	46,224.91	146,984.67
1	1	1	Chief Assistant Director of Law	31,500.00	174,924.05
1	1	1	Director of Public Utilities	100,000.00	375,000.00
1	0	0	General Manager of Administrative Services	31,200.00	110,567.26
2	2	2	Manager of Marketing	31,200.00	122,307.89
1	1	1	Network/Data Center Operations Manager	55,000.00	125,556.68
2	1	1	Safety Programs Officer I	31,200.00	80,063.60
0	1	1	Executive Commissioner of Public Safety-Operations	36,590.39	167,609.0
0	1	1	Secretary to Director	36,590.39	164,322.6
9	8	8	_		
			ADMINISTRATIVE SUPPORT		
1	1	1	Chief Clerk	31,200.00	58,873.9
1	0	0	Legal Secretary	31,200.00	61,851.7
2	1	1	_		
			<u>PROFESSIONALS</u>		
14	8	8	Administrative Manager	31,200.00	154,629.4
9	7	7	Assistant Administrator	31,200.00	90,644.8
1	1	1	Assistant Contract Compliance Officer	31,200.00	66,938.6
2	1	1	Assistant Director of Law I (S)	31,200.00	126,573.8
3	1	1	Assistant Manager of Marketing	31,200.00	86,215.3
1	1	1	Assistant Personnel Administrator	31,200.00	65,691.9
1	1	1	Chief Photographer	31,200.00	61,242.3
2	0	0	Civil Service Examiner II	31,200.00	72,117.0
	1	1	Data Base Coordinator	31,200.00	93,645.3
1	•			5.,200.00	,



UTILITIES GENERAL ADMINISTRATION

	No. of Employees			Salary Schedule				
Budget 2022	December 2022	Budget 2023	Position	Minimum	Maximum			
2	1	1	Hazardous Material Specialist	21.63	38.64			
1	1	1	Network Analyst II	31,200.00	115,032.28			
1	1	1	Personnel Administrator	31,200.00	91,088.49			
1	1	1	Photographer	15.00	37.41			
5	2	2	Project Coordinator	31,200.00	99,702.63			
4	2	2	Reporter/Producer-TV20	31,200.00	80,071.23			
3	2	2	Safety Program Manager	31,200.00	104,982.68			
1	0	0	Senior Graphic Designer	40,000.00	79,980.75			
1	1	1	Senior Systems Analyst	31,200.00	93,357.65			
1	1	1	Superintendent of Motorized Equipment	31,200.00	78,184.48			
1	1	1	Systems Analyst	31,200.00	70,429.91			
2	2	2	Telecommunications Specialist	31,200.00	79,852.78			
1	0	0	Web Developer	31,200.00	90,533.02			
59	37	37	_					
			<u>TECHNICIANS</u>					
1	0	0	Business Process Analyst	55,000.00	115,220.16			
2	2	2	Senior Computer Operator	15.61	31.78			
3	2	2	_					
	<u> </u>	25	VACANT FULL TIME					
73	48	73	TOTAL FULL TIME					
		9	VACANT TRAINEE					
10	1	10	TOTAL TRAINEE					
83	49	83	TOTAL DIVISION					



Catherine Troy, Interim CFO

Mission Statement

To provide professional financial management services and protect the fiscal integrity of funds and assets for all divisions of the City of Cleveland, Department of Public Utilities. The CFO's office monitors collections for the Department of Public Utilities to ensure we maximize collection of revenue and the efficient allocation and expending of funds necessary to support each division's operation. To adhere to the practice of generally accepted accounting principles in a manner consistent with the guidelines received by the State of Ohio and the City of Cleveland codified Ordinances.

PROGRAM NAME: ACCOUNTS RECEIVABLE SECTION

OBJECTIVES: Review and audit all customer billing transactions and perform required

accounting duties of the operating divisions.

ACTIVITIES: Audit customer refunds; process certified collection receipts; reconcile bank

statements and process returned checks due to non-sufficient funds; Perform daily and monthly bank reconciliations. Prepare month end billing activity reports for Water (CWD), Sewer and Cleveland Public Power (CPP).

PROGRAM NAME:ADMINISTRATION

OBJECTIVES: To supervise all financial units of the Department of Public Utilities

(including contracts and compliance, payables, purchasing, budget, inventory, payroll, capital, etc.) in order to manage financial controls and

compliance, ensuring prudent financial management.

ACTIVITIES: Provide timely, accurate, audible reporting of all financial transactions.

PROGRAM NAME:CASH RECEIPTS AND REMITTANCE PROCESSING

OBJECTIVES: To process water, sewer and electricity customer payments and mail deposit

receipts in 24 hours.

ACTIVITIES: Process all payments. Account for all activities in the Water and Cleveland

Public Power billing systems. Prepare bank deposits and funds for delivery to the City of Cleveland Treasurer. Archive all payment stubs and payment

information as required by law and regulations.

PROGRAM NAME:CUSTOMER PAYMENT CENTER

OBJECTIVE: The Customer Payment Center of the Division of Utilities Fiscal Control is

responsible for taking customer payments at the Carl B. Stokes Public

Utilities Building at 1201 Lakeside Avenue each business day.

ACTIVITIES: Collect all over the counter payments. Balance all cash transactions at the

end of each business day. Over the counter payments are uploaded into CWD's Customer Care & Billing system and CPP's Banner billing system

each night.



PROGRAM NAME:GENERAL ACCOUNTING SECTION

OBJECTIVES: Compile financial reports for the Department of Public Utilities. Comply

with all reporting requirements set by the State of Ohio and the

Governmental Accounting Standards Board (GASB).

ACTIVITIES: Monitor all financial transactions, i.e. bill payments, revenue, expenditures

and miscellaneous receipts. Account for all cash and currency as required by City of Cleveland ordinance. Verify that all cash and currency are remitted to the City of Cleveland Treasury. Perform all accounting functions. Prepare financial statements and operational reports for the divisions of

Water, Water Pollution Control and Cleveland Public Power.

	0.1.184.6	Historic Data						
	Output Metric	2020	2021	2022				
1	Payments Processed	8,077,156	8,033,453	7,328,061				



Expenditures

Salaries and Wages Full Time Permanent \$ 4,470,644 \$ 4,583,905 \$ 4,215,756 \$ 5,088,851 Longevity 35,325 36,757 3,4650 3,675 Wage Settlements 76 — — — Vacation Conversion 21,819 134,409 2,2753 5,650,00 Bonus Incentive 31,112 2,902 6,146 7,500,00 Vovertime 31,112 2,902 6,146 7,500,00 Vovertime 31,112 2,902 6,146 7,500,00 Powertime 31,112 2,902 6,146 7,500,00 Powertime 31,112 2,902 6,149 7,500,00 Powertime 31,112 3,902 1,149,00 2,914,00 2,902,00 Powertime 4,1659 3,921 3,313 4,757 3,000 3,000 3,000 3,000 3,000 3,000 3,000 3,000 3,000 3,000 3,000 3,000 3,000 3,000 3,000 3,000 3,000			2020 Actual		2021 Actual		2022 Unaudited		2023 Budget
Longevity 35,325 36,575 34,650 36,650 Wage Settlements 76 3,124 3,125 6,02 Separation Conversion 2,138 13,449 2,27 6,00 Separation Payments 2,139 13,449 2,35,00 6,00 Bonus Incentive 3,131 2,902 1,449 75,000 Overtime 3,131 2,902 1,439,60 75,000 Brefit 4,858,90 1,652 1,519,60 2,902,40 Prescription 16,839 165,22 151,90 2,902,40 Dental 4,659 5,79,00 8,344 Public Employees Retire System 6,444 6,692 5,79 8,344 Workers' Compensation 3,793 4,692 5,79 8,344 Use Infoling Allowance 3,336 3,400 3,100 3,100 3,100 3,100 3,100 3,100 3,100 3,100 3,100 3,100 3,100 3,100 3,100 3,100 3,100 3,100	Salaries and Wages								
Wage Settlements 76 38,124 ————————————————————————————————————	Full Time Permanent	\$	4,470,644	\$	4,583,929	\$	4,215,756	\$	5,088,851
Vacation Conversion a 38,124 a a c <td>Longevity</td> <td></td> <td>35,325</td> <td></td> <td>36,575</td> <td></td> <td>34,650</td> <td></td> <td>36,550</td>	Longevity		35,325		36,575		34,650		36,550
Separation Payments 21,819 134,490 29,753 65,000 Bonus Incentive 4 3 29,022 61,609 75,000 Wordine 31,513 29,022 61,409 75,000 Breefits 8 4,822,410 \$ 4,439,605 \$ 982,463 Prescription 6163,599 165,225 151,900 201,468 Dental 6,647 6,6692 3,570 4,767 Wision Car 6,647 6,6692 5,709 8,344 Public Employees Retire System 644,460 666,515 60,501 71,013 Fica-Medicare 3,393 66,375 60,851 71,026 Worker Compensation 3,793 43,433 45,488 44,000 Unemployment Compensation 6,023 1,600 1,600 1,600 Unemployment Compensation 6,023 1,600 1,600 1,600 Unemployment Compensation 6,023 1,600 1,600 1,600 1,600 Unemployment Compensation 6,02 </td <td>Wage Settlements</td> <td></td> <td>76</td> <td></td> <td>_</td> <td></td> <td>_</td> <td></td> <td>_</td>	Wage Settlements		76		_		_		_
Bonus Incentive 31.132 2.000 3.000 75.000 Covertime 3.1132 2.0202 6.1,405 75.000 Benefits 1 4.858,999 8.482,214 8.749,000 9.024,604 Prescription 5 815,116 5 794,780 7.579,000 3.021,608 Prescription 6.8359 165,225 151,900 2.01,408 Dental 4.1,659 3.92,91 3.33,10 2.757,70 Vision Care 6.844 6.6615 6.05,04 7.10,103 Public Employees Retire System 6.4344 6.6615 6.05,04 7.10,103 Public Employees Retire System 6.4344 6.6615 6.05,04 7.10,103 Public Employees Retire System 6.234 6.6615 6.05,04 7.10,103 Using Lice Insurance 3.393 6.333 6.333 45,488 44,000 Using Lice Insurance 3.393 1.30 1.60 1.60 1.60 1.60 1.60 1.60 1.60 1.60 1.	Vacation Conversion		_		38,124		_		_
Overtime 31,132 2,902 61,496 75,000 Benefits 1 4,858,996 8,948,214 8,439,606 9,982,463 Hospitalization \$ 815,116 \$ 7,974,700 \$ 982,463 Prescription 663,599 165,225 151,950 201,468 Dental 41,659 39,291 33,310 47,577 Vision Care 6,847 6,657 6,050,40 710,135 Fica-Medicare 63,339 66,375 6,050,40 710,135 Fica-Medicare 3,338 63,75 6,050,40 710,135 Fica-Medicare 3,338 34,343 45,488 4,000 Worker's Compensation 3,338 3,360 3,124 4,524 Unemployment Compensation 6,022 1,800 1,600 1,600 1,600 Clothing Aliowance 1,338 1,800 1,600 1,600 1,600 1,600 1,600 1,600 1,600 1,600 1,600 1,600 1,600 1,600 1,600	Separation Payments		21,819		134,490		92,753		65,000
Benefits Benefits Hospitalization \$ 815,116 \$ 794,784 \$ 749,000 \$ 982,463 Prescription 168,359 165,225 151,950 201,468 Dental 41,659 39,201 33,310 47,577 Vision Care 6,847 6,661 5,794 8,444 Public Employees Retire System 644,460 666,150 605,001 710,135 Fica-Medicare 62,393 66,375 60,851 710,135 Fica-Medicare 3,393 43,433 45,488 44,000 Life Insurance 3,386 3,50 3,124 4,52 Unemployment Compensation 6,022 - - - - Clothing Maintenance 1,50 1,80 1,60 - - Clothing Maintenance 1,789,036 1,788,009 1,615,09 \$ 2,070,437 Travel 7,789,036 1,788,009 1,615,09 \$ 1,60 - - - - - - - -	Bonus Incentive		_		_		35,000		_
Benefits Prescription \$ 815,116 \$ 794,786 \$ 749,060 \$ 982,463 Prescription 246,659 329,201 333,01 247,676 Dental 46,669 6,692 5,790 8,844 Public Employees Retire System 644,469 666,159 608,51 710,103 Fica-Medicare 62,393 43,433 45,688 44,000 Workers' Compensation 3,393 3,303 3,124 4,622 Unemployment Compensation 6,022 - 6 3,124 4,624 Unemployment Compensation 6,023 1,080 3,134 4,624 Unemployment Compensation 6,022 - 6 6 - Clothing Allowance 1,530 1,080 1,080 - - - Clothing Maintenance 1,530 1,080 1,080 1,080 - - - - - - - - - - - - - - -<	Overtime		31,132		29,022		61,496		75,000
Hospitalization \$ 815,116 \$ 794,784 \$ 749,000 \$ 982,468 Prescription 168,359 165,225 151,950 201,488 Dental 41,659 39,291 33,310 47,577 Vision Care 6,847 6,6692 5,790 8,344 Public Employees Retire System 644,460 666,692 5,790 710,135 Fica-Medicare 62,393 66,375 605,045 710,135 Workers' Compensation 37,935 43,433 45,488 44,000 Life Insurance 3,386 3,360 3,124 4,424 Unemployment Compensation 6,022 — — — Clothing Allowance 1,560 1,800 1,680 — — Clothing Maintenance 1,500 1,800 1,600 — — — Travel 5 7,834 5 5 1,500 — — 1,500 — 1,500 — 1,500 — — — —		\$	4,558,996	\$	4,822,140	\$	4,439,656	\$	5,265,401
Prescription 168,359 165,225 151,950 201,468 Dental 41,659 39,291 33,310 47,577 Vision Care 6,847 6,692 5,790 8,344 Public Employees Retire System 644,460 666,150 60,504 710,135 Fica-Medicare 62,393 66,375 60,851 71,926 Workers' Compensation 37,935 43,433 45,488 44,000 Life Insurance 3,386 3,360 3,124 4,524 Unemployment Compensation 6,022 - - - Clothing Allowance 1,560 1,800 1,680 - Clothing Maintenance 1,580 1,580 1,680 6 - Clothing Maintenance 9,178,903 1,788,609 1,600 6 - Tavel 5 - 5 1,51 5 1,500 Tavel 5 - 5 1,5 3,368 1,500 1,500 Tavel									
Dental 41,659 39,291 33,310 47,577 Vision Care 6,847 6,692 5,790 8,344 Public Employees Retire System 644,460 666,150 605,046 710,135 Fica-Medicare 62,393 66,375 60,851 71,926 Workers' Compensation 37,935 43,433 45,488 44,000 Life Insurance 3,386 3,360 3,124 4,524 Unemployment Compensation 6,022 — — — Clothing Allowance 1,560 1,800 1,680 — Clothing Maintenance 1,500 1,500 1,600 — Clothing Maintenance 1,500 1,500 1,600 — Taylor 1,500 1,500 1,600 — Total Maintenance 9,189,000 1,500 1,600 — Total Maintenance 9,189,000 1,500 1,500 1,500 1,500 1,500 1,500 1,500 1,500 1,500 1,500	Hospitalization	\$	815,116	\$	794,784	\$	749,060	\$	982,463
Vision Care 6,847 6,692 5,790 8,344 Public Employees Retire System 644,460 666,150 605,046 710,135 Fica-Medicare 62,333 66,375 60,851 71,926 Workers' Compensation 37,935 43,433 45,488 44,000 Life Insurance 3,366 3,360 3,124 4,524 Unemployment Compensation 6,022 ————————————————————————————————————	Prescription		168,359		165,225		151,950		201,468
Public Employees Retire System 644.46 666.15 605.04 710,135 Fica-Medicare 62,393 66,375 60,851 71,926 Workers' Compensation 37,935 43,433 45,488 44,000 Life Insurance 3,386 3,360 3,124 4,524 Unemployment Compensation 6,022 — — — Clothing Allowance 1,560 1,800 1,600 — Clothing Maintenance 1,300 1,788,600 1,000 — Clothing Maintenance 1,789,000 1,788,600 1,607,690 2,070,437 Total Training Supplies 1,171 5,380 3,368 1,000 Titloth & Registration Fees 1,171 5,345 3,568 1,000 Other Training Supplies 1,009 1,614 8,36 1,000 Other Training Supplies 1,095 1,614 8,36 1,000 Professional Dues & Subscript 1,095 1,61 8,36 1,000 Professional Services 4,126	Dental		41,659		39,291		33,310		47,577
Fica-Medicare 62,393 66,375 60,851 71,926 Workers' Compensation 37,935 43,433 45,488 44,000 Life Insurance 3,386 3,360 3,124 4,524 Unemployment Compensation 6,022 — — — Clothing Allowance 1,560 1,800 1,680 — Clothing Maintenance 1,300 1,500 1,400 — Clothing Maintenance 1,300 1,500 1,400 — Total Services \$ 1,789,003 \$ 1,886,09 \$ 1,657,698 \$ 2,070,437 Total Training Supplies \$ 1,71 534 3,368 10,000 Other Training Supplies 1,093 173 — — — Other Training Supplies 1,093 1,641 83,96 7,000 —	Vision Care		6,847		6,692		5,790		8,344
Workers' Compensation 37,935 43,433 45,488 44,000 Life Insurance 3,386 3,360 3,124 4,524 Unemployment Compensation 6,022 — — — — Clothing Allowance 1,560 1,800 1,680 — — Clothing Maintenance 1,300 1,500 1,400 — — Clothing Maintenance 1,300 1,580 1,400 — — Clothing Maintenance 1,300 1,580 1,400 — — Clothing Maintenance 1,300 1,580 1,400 — — Clothing Maintenance 1,300 1,500 1,400 —	Public Employees Retire System		644,460		666,150		605,046		710,135
Life Insurance 3,386 3,360 3,124 4,524 Unemployment Compensation 6,022 — — — — Clothing Allowance 1,560 1,800 1,680 — — Clothing Maintenance 1,300 1,500 1,400 — — Clothing Maintenance 1,300 1,500 1,600 — — Clothing Maintenance 1,300 1,500 1,400 — — Clothing Maintenance 1,300 1,500 1,400 —	Fica-Medicare		62,393		66,375		60,851		71,926
Unemployment Compensation 6,022 —	Workers' Compensation		37,935		43,433		45,488		44,000
Clothing Allowance 1,560 1,800 1,680 ————————————————————————————————————	Life Insurance		3,386		3,360		3,124		4,524
Clothing Maintenance 1,300 1,500 1,400 — Other Training & Professional Dues \$ 1,789,036 \$ 1,788,609 \$ 1,657,698 \$ 2,070,437 Travel \$ - \$ - \$ 1,251 \$ 15,000 Tuition & Registration Fees 1,171 534 3,368 10,000 Other Training Supplies 1,093 1,734 839 7,000 Professional Dues & Subscript 1,095 1,641 839 7,000 Professional Services \$ 3,360 \$ 2,347 \$ 5,457 \$ 32,000 Program Promotion 471 - - - - Program Promotion 471 -	Unemployment Compensation		6,022		_		_		_
Other Training & Professional Dues \$ 1,789,036 \$ 1,788,609 \$ 1,657,698 \$ 2,070,437 Travel \$ — \$ — \$ 1,251 \$ 15,000 Tuition & Registration Fees 1,171 534 3,368 10,000 Other Training Supplies 1,093 173 — — Professional Dues & Subscript 1,093 1,641 839 7,000 Professional Services \$ 41,286 \$ 775 \$ 138,220 \$ 100,000 Program Promotion 471 — — — Parking In City Facilities 2,393 2,640 2,420 3,000 Other Contractual 43,350 32,642 — — 82,000 Materials & Supplies \$ 87,499 \$ 36,057 \$ 140,640 \$ 185,000 Postage — — — — — — 5,000 Computer Hardware — — — — — 3,000 — — — — — — — — <td>Clothing Allowance</td> <td></td> <td>1,560</td> <td></td> <td>1,800</td> <td></td> <td>1,680</td> <td></td> <td>_</td>	Clothing Allowance		1,560		1,800		1,680		_
Other Training & Professional Dues Travel \$ — \$ 1,251 \$ 15,000 Tuition & Registration Fees 1,171 534 3,368 10,000 Other Training Supplies 1,093 173 — — Professional Dues & Subscript 1,095 1,641 839 7,000 Professional Services \$ 3,360 \$ 2,347 \$ 5,457 \$ 32,000 Professional Services \$ 41,286 \$ 775 \$ 138,220 \$ 100,000 Program Promotion 471 —	Clothing Maintenance		1,300		1,500		1,400		_
Travel \$ - \$ 1,251 \$ 15,000 Tuition & Registration Fees 1,171 534 3,368 10,000 Other Training Supplies 1,093 173 - - - Professional Dues & Subscript 1,095 1,641 839 7,000 \$ 3,360 \$ 2,347 \$ 5,457 \$ 32,000 Contractual Services Professional Services \$ 41,286 \$ 775 \$ 138,220 \$ 100,000 Program Promotion 471 - - - - - Parking In City Facilities 2,393 2,640 2,420 3,000 3,000 Other Contractual 43,350 32,642 - - 82,000 Materials & Supplies \$ 87,499 \$ 36,057 \$ 140,640 \$ 185,000 Postage \$ 21,678 \$ - - - -		\$	1,789,036	\$	1,788,609	\$	1,657,698	\$	2,070,437
Tuition & Registration Fees 1,171 534 3,368 10,000 Other Training Supplies 1,093 173 — — Professional Dues & Subscript 1,095 1,641 839 7,000 \$ 3,360 \$ 2,347 \$ 5,457 \$ 32,000 Contractual Services Professional Services \$ 41,286 \$ 775 \$ 138,220 \$ 100,000 Program Promotion 471 — — — — Parking In City Facilities 2,393 2,640 2,420 3,000 Other Contractual 43,350 32,642 — 82,000 Materials & Supplies \$ 87,499 36,057 \$ 140,640 \$ 185,000 Postage \$ 21,678 \$ — \$ — \$ 5,000 Postage — — — — 1,000 Computer Hardware — — — — — 3,000									
Other Training Supplies 1,093 173 —		\$	_	\$	_	\$	1,251	\$	
Professional Dues & Subscript 1,095 1,641 839 7,000 \$ 3,360 2,347 5,457 32,000 Contractual Services \$ 41,286 7755 138,220 100,000 Program Promotion 471 — — — Parking In City Facilities 2,393 2,640 2,420 3,000 Other Contractual 43,350 32,642 — 82,000 Materials & Supplies \$ 7,900 \$ 36,057 \$ 140,640 185,000 Postage \$ 21,678 \$ — \$ — \$ 5,000 Postage — — — — 3,000 Computer Hardware — — — — 3,000	Tuition & Registration Fees		1,171		534		3,368		10,000
Contractual Services \$ 3,360 \$ 2,347 \$ 5,457 \$ 32,000 Professional Services \$ 41,286 \$ 775 \$ 138,220 \$ 100,000 Program Promotion 471 — — — — Parking In City Facilities 2,393 2,640 2,420 3,000 Other Contractual 43,350 32,642 — 82,000 Materials & Supplies \$ 87,499 \$ 36,057 \$ 140,640 \$ 185,000 Postage \$ 21,678 \$ — \$ — \$ 5,000 Postage — — — — 3,000 Computer Hardware — — — — 3,000	Other Training Supplies		1,093		173		_		_
Contractual Services Professional Services \$ 41,286 \$ 775 \$ 138,220 \$ 100,000 Program Promotion 471 — — — — — — Parking In City Facilities 2,393 2,640 2,420 3,000 Other Contractual 43,350 32,642 — — 82,000 Materials & Supplies \$ 87,499 \$ 36,057 \$ 140,640 \$ 185,000 Postage \$ 21,678 \$ — \$ — \$ 5,000 Postage — — — — 1,000 Computer Hardware — — — — 3,000	Professional Dues & Subscript		1,095		1,641		839		7,000
Professional Services \$ 41,286 \$ 775 \$ 138,220 \$ 100,000 Program Promotion 471 — — — Parking In City Facilities 2,393 2,640 2,420 3,000 Other Contractual 43,350 32,642 — 82,000 Materials & Supplies \$ 87,499 \$ 36,057 \$ 140,640 \$ 185,000 Office Supplies \$ 21,678 \$ — \$ — \$ 5,000 Postage — — — — — 1,000 Computer Hardware — — — — — 3,000		\$	3,360	\$	2,347	\$	5,457	\$	32,000
Program Promotion 471 — — — Parking In City Facilities 2,393 2,640 2,420 3,000 Other Contractual 43,350 32,642 — 82,000 Materials & Supplies 87,499 \$ 36,057 \$ 140,640 \$ 185,000 Office Supplies \$ 21,678 \$ — \$ — \$ 5,000 Postage — — — — 1,000 Computer Hardware — — — — 3,000			44.006				420.000		400.000
Parking In City Facilities 2,393 2,640 2,420 3,000 Other Contractual 43,350 32,642 — 82,000 Materials & Supplies		\$		\$	//5	\$	138,220	\$	100,000
Other Contractual 43,350 32,642 — 82,000 Materials & Supplies \$ 36,057 \$ 140,640 \$ 185,000 Office Supplies \$ 21,678 \$ — \$ — \$ 5,000 Postage — — — — 1,000 Computer Hardware — — — — 3,000					_		_		_
Materials & Supplies \$ 21,678 \$	- ·						2,420		
Materials & Supplies Office Supplies \$ 21,678 \$ - \$ - \$ 5,000 Postage	Other Contractual					_			
Office Supplies \$ 21,678 \$ - \$ - \$ 5,000 Postage 1,000 Computer Hardware 3,000	Matarials & Supplies	\$	87,499	\$	36,057	\$	140,640	\$	185,000
Postage — — — 1,000 Computer Hardware — — — 3,000		\$	21.678	\$	_	\$	_	Ś	5.000
Computer Hardware — — 3,000		*		7	_	~	_	т	
	_		_		_		_		
							_		

UTILITIES FISCAL CONTROL

Expenditures (Continued)

	 2020 Actual	 2021 Actual		2022 Unaudited	 2023 Budget
Office Furniture & Equipment	7,722	5,488		4,635	10,000
Other Supplies	5,768	_		3	2,000
Just In Time Office Supplies	5,103	4,172		8,123	20,000
	\$ 40,271	\$ 9,660	\$	12,762	\$ 44,000
Maintenance					
Maintenance Office Equipment	\$ _	\$ _	\$	_	\$ 5,000
Maintenance Contracts	211,688	91,091		270,907	215,000
Computer Software Maintenance	_	_		42,859	55,000
	\$ 211,688	\$ 91,091	\$	313,766	\$ 275,000
Claims, Refunds, Maintenance					
Indirect Cost	\$ 969,003	\$ 995,229	\$	995,228	\$ 969,177
	\$ 969,003	\$ 995,229	\$	995,228	\$ 969,177
Interdepart Service Charges					
Charges From Print & Repro	\$ 22,956	\$ 24,628	\$	27,249	\$ 33,016
	\$ 22,956	\$ 24,628	\$	27,249	\$ 33,016
Capital Outlay					
Computer Hardware	\$ _	\$ _	\$	96,709	\$ _
Other Equipment	 	 84,295			 50,000
	\$ 	\$ 84,295	\$	96,709	\$ 50,000
	\$ 7,682,809	\$ 7,854,058	\$	7,689,164	\$ 8,924,031
Revenues					
	 2020 Actual	 2021 Actual	-	2022 Unaudited	 2023 Budget
Charges For Services	\$ 7,418,213	\$ 7,428,060	\$	7,573,540	\$ 8,916,531
Miscellaneous	37,935	250,052		216	_
Interest Earnings/Investment Income	11,577	1,498		33,229	7,500
Non Operating Other/Other	9	20		27	_
. <u>-</u>	\$ 7,467,734	\$ 7,679,630	\$	7,607,012	\$ 8,924,031



D al 4	No. of Employees	D.,d4		Salary S	:hedule	
Budget 2022	December 2022	Budget 2023	Position	Minimum	Maximum	
			ADMINISTRATORS & OFFICIALS			
1	0	0	Budget Administrator	31,200.00	124,755.81	
1	1	1	Utilities Comptroller	31,200.00	111,853.03	
2	1	1	_			
			ADMINISTRATIVE SUPPORT			
1	1	1	Chief Clerk	31,200.00	58,873.98	
5	4	4	Head Storekeeper	20.72	26.74	
1	1	1	Principal Cashier	17.01	27.55	
1	1	1	Principal Clerk	17.01	27.55	
4	4	4	Senior Cashier	15.00	28.54	
1	1	1	Stock Clerk	15.61	21.15	
8	8	8	Storekeeper	19.33	24.09	
21	20	20	_			
			<u>PROFESSIONALS</u>			
3	3	3	Accountant I	16.69	23.43	
6	4	4	Accountant II	17.27	25.73	
1	1	1	Accountant III	17.96	28.5	
5	6	6	Accountant Supervisor	31,200.00	85,416.0	
6	6	6	Administrative Manager	31,200.00	154,629.4	
1	0	0	Administrative Officer	31,200.00	63,579.7	
7	6	6	Assistant Administrator	31,200.00	90,644.8	
2	1	1	Buyer	31,200.00	59,831.92	
1	1	1	Chief Auditor	31,200.00	99,604.8	
3	1	1	Fiscal Manager	31,200.00	104,654.90	
4	4	4	Personnel Assistant	31,200.00	52,381.4	
1	1	1	Senior Budget and Management Analyst	31,200.00	94,001.90	
3	2	2	Senior Internal Auditor	31,200.00	78,914.84	
3	1	1	Staff Accountant	38,500.00	78,114.5	
4	3	3	Warehouse Inventory Manager	31,200.00	88,646.98	
50	40	40	-			



	No. of Employees			Salary Schedule					
Budget 2022	December 2022	Budget 2023	Position	Minimum	Maximum				
			<u>TECHNICIANS</u>						
10	7	7	Senior Data Conversion Operator	15.00	33.68				
10	7	7	_						
		15	VACANT FULL TIME						
83	68	83	TOTAL FULL TIME						
			=						
83	68	83	TOTAL DIVISION						



Alex Margevicius, Commissioner

Mission Statement

To provide a reliable supply of high quality water and customer services to promote public health and safety, economy, and quality of life of Greater Cleveland.

The Division of Water (CWD) was created in 1853 and charged with the responsibility of taking in and treating lake water, pumping and distributing potable water and providing related water services to customers within its service areas.

The Division of Water operates a major public water supply system, which services not only the City of Cleveland, but also approximately 79 suburban municipalities in Cuyahoga, Geauga, Lake, Medina, Portage, and Summit counties. The present service area covers about 680 square miles of which 593 square miles are for core services while 87 square miles are provisional emergency feed areas. CWD serves more than 1.4 million people. The City is empowered to establish rates and collect charges for the service provided by its Water Division, to acquire property and construct facilities to provide water services throughout the greater Cleveland service area and to perform other necessary functions with respect to the operation and maintenance of the water works system. The Division of Water is a self-supporting regional utility.

The Division of Water draws raw water from four intake tunnels in Lake Erie, chemically treats and disinfects the water, passes it through mixing and settling basins and then sand and gravel filters so that it becomes potable, and pumps it into reservoirs, storage towers, tanks and distribution lines. These services are provided to all of greater Cleveland, with approximately 50% of the water to industrial and commercial users and the remaining 50% to residential users.

The Division of Water maintains and operates four treatment plants, five major pumping stations, eleven secondary pumping stations, twenty one storage facilities, and about 5,200 miles of water mains in four different pressure zones which are determined by elevation above and distance away from the lake. The City of Cleveland has recognized that a viable public water supply system is essential to the social and economic growth of a metropolitan city. If the City and surrounding areas are to grow it is necessary for the area to have an adequate, economical and sustainable public water supply.

PROGRAM NAME: CAPITAL

OBJECTIVES: To upgrade and improve the water treatment and delivery system.

ACTIVITIES: Utilize engineering staff to design and undertake capital projects. Continue

a multi-year, ongoing Capital Improvement Program to sustain aging

infrastructure.

PROGRAM NAME: WATER OPERATIONS

OBJECTIVES: To provide potable water and related water services to customers in the

Greater Cleveland service areas.

ACTIVITIES: Take in and treat lake water, pump and distribute potable water. Install

and read meters to determine customer usage. Make service calls for system

maintenance.



	0.1.1.1.1.1.1.1.1.1.1.1.1.1.1.1.1.1.1.1	Historic Data							
	Output Metric	2020	2021	2022					
1	Bills on Time (within 4 days of read)	99.8%	99.9%	99.8%					
2	Number of bills issued	5,314,982	5,340,418	5,009,555					
3	AMR Bills issues based on Actual Reads	95.4%	95.51%	94.7%					
4	Number of AMR bills issued	4,881,124	4,843,850	4,755,374					



Expenditures

		2020 Actual		2021 Actual		2022 Unaudited		2023 Budget
Salaries and Wages								
Full Time Permanent	\$	56,751,386	\$	58,648,358	\$	54,936,430	\$	60,988,910
Military Leave		5,130		9,418		9,978		_
Part-Time Permanent		75,093		83,948		53,987		46,452
Injury Pay		20,425		5,538		10,029		_
Student Trainees		209,722		89,025		142,883		380,970
Longevity		371,925		372,725		355,150		382,700
Wage Settlements		18,422		33,315		12,150		_
Vacation Conversion		_		228,718		_		_
Separation Payments		394,778		743,447		890,567		880,000
Bonus Incentive		_		12,646		251,706		_
Overtime		4,268,406		4,835,751		4,566,764		5,162,350
	\$	62,115,286	\$	65,062,888	\$	61,229,643	\$	67,841,382
Benefits								
Hospitalization	\$	10,707,843	\$	10,419,462	\$	9,852,343	\$	11,816,807
Prescription		2,233,340		2,178,852		2,056,240		2,435,358
Dental		557,017		530,782		479,856		603,327
Vision Care		83,535		83,218		74,709		98,504
Public Employees Retire System		8,846,645		9,083,341		8,450,248		8,651,490
Fica-Medicare		856,320		901,139		849,525		875,081
Workers' Compensation		652,843		998,684		1,488,292		1,478,323
Life Insurance		44,779		43,923		41,394		55,002
Unemployment Compensation		97,592		0		50,923		_
Clothing Allowance		221,170		230,200		210,160		249,623
Tool Insurance		9,760		9,490		10,030		8,060
Clothing Maintenance		117,450		122,020		121,735		133,484
	\$	24,428,295	\$	24,601,110	\$	23,685,455	\$	26,405,059
Other Training & Professional Dues Travel	\$	31,487	\$		\$	53,668	\$	165,350
	Ş		Ş	62 202	Ş		Ş	
Tuition & Registration Fees Training		19,315 70,000		63,392		78,723 48,575		159,260 27,600
				E 276				
Other Training Supplies		1,678		5,276		2,852		10,950
Mileage (Priv Auto) Trng Prps		220.220		270.006		204 400		500
Professional Dues & Subscript		238,239	_	279,096	_	304,408	_	306,954
Utilities	\$	360,719	\$	347,764	\$	488,226	\$	670,614
Brokered Gas Supply	\$	285,677	\$	376,064	\$	712,970	\$	941,781
Sewer-Other Sewer-Other	•	15,824,899	-	7,770,988		6,158,672	-	7,662,602
Telephone		1,088,606		1,115,615		1,078,474		1,748,788
•								•

DIVISION OF WATER

Expenditures (Continued)

	 2020 Actual	 2021 Actual	 2022 Unaudited	 2023 Budget
Water	75,000	75,000	75,000	100,000
Gas	413,717	475,854	676,516	784,748
Electricity - Cpp	17,249,241	16,977,860	16,409,812	18,969,460
Electricity - Other	4,888,573	4,247,688	4,972,163	4,944,815
Steam	58,007	53,113	66,963	70,535
	\$ 39,883,720	\$ 31,092,182	\$ 30,150,570	\$ 35,222,729
Contractual Services				
Professional Services	\$ 9,140,505	\$ 6,671,637	\$ 10,891,101	\$ 10,864,589
Mileage (Private Auto)	1,114	_	1,019	3,725
Advertising And Public Notice	28,944	22,674	22,855	215,250
Program Promotion	34,518	115,825	64,132	125,850
Parking In City Facilities	5,170	8,975	3,708	9,390
Taxes	136,033	130,697	132,283	142,000
Property Rental	71,931	137,460	78,847	179,120
Equipment Rental	48,014	85,206	13,740	104,800
Other Contractual	3,192,459	2,936,131	1,897,129	4,829,080
State Auditor Examination	81,000	85,000	78,857	81,000
Bank Service Fees	243,418	263,875	257,248	264,000
Credit Card Processing Fees	3,276,567	3,280,057	3,477,065	3,326,567
	\$ 16,259,672	\$ 13,737,537	\$ 16,917,982	\$ 20,145,371
Materials & Supplies				
Office Supplies	\$ 155,790	\$ _	\$ _	\$ _
Postage	3,567,665	4,135,238	3,412,541	4,002,000
Computer Supplies	585	50	6,175	16,500
Computer Hardware	863,543	579,411	453,910	1,000,800
Computer Software	79,391	55,363	11,162	152,000
Fuel	195,218	30,000	153,702	327,000
Chemical	8,382,618	7,524,999	7,741,057	16,161,395
Salt & De-Icer	12,146	13,356	14,540	30,750
Clothing	23,853	27,503	17,088	25,400
Hardware & Small Tools	305,857	300,940	245,277	400,000
Small Equipment	230,786	305,053	271,123	463,000
Office Furniture & Equipment	5,871	36,091	59,348	53,000
Electrical Supplies	377,597	280,434	367,494	437,000
Hygiene And Cleaning Supplies	218,260	106,863	171,737	207,300
Plumbing Supplies And Equip	3,452	_	_	_
Motors And Pumps	191,806	23,080	95,041	533,400
Laboratory Supplies	316,773	244,937	400,735	504,000



Expenditures (Continued)

		2020 Actual		2021 Actual		2022 Unaudited		2023 Budget
Other Supplies		71,129		149,966		108,729		210,300
Safety Equipment		885,151		562,195		481,755		494,270
Just In Time Office Supplies		32,104		37,016		38,270		79,300
Building Maintenance Supplies		179,132		48,476		35,819		126,600
Cement Sand & Gravel		2,602,965		2,479,902		3,191,744		3,553,000
Misc Maintenance Supplies		166,187		215,952		177,268		322,500
	\$	18,867,877	\$	17,156,825	\$	17,454,513	\$	29,099,515
Maintenance								
Maintenance Office Equipment	\$	_	\$	_	\$	_	\$	1,200
Maintenance Contracts		68,723		3,551		52,883		402,500
Computer Hardware Maintenance		645,010		1,595,769		892,935		1,161,200
Computer Software Maintenance		4,242,191		5,071,063		4,723,934		5,207,958
Maintenance Machinery & Tools		89,311		146,683		240,102		386,200
Maintenance Vehicles		201,750		187,600		341,470		275,300
Maintenance Utility Systems		22,766,165		18,622,036		22,020,933		25,727,089
Maintenance Misc. Equipment		946,429		499,484		578,808		1,467,492
Maintenance Building		1,220,172		1,197,086		1,712,398		1,374,000
	\$	30,179,752	\$	27,323,273	\$	30,563,461	\$	36,002,939
Claims, Refunds, Maintenance								
Court Costs	\$	750	\$	2,027	\$	600	\$	2,500
Judgments, Damages, & Claims		164,261		348,581		258,965		400,000
Indirect Cost		4,721,518		4,751,819		4,751,820		4,683,936
	\$	4,886,529	\$	5,102,427	\$	5,011,385	\$	5,086,436
Interdepart Service Charges	¢	2 200	Ļ		۲		÷	2,650
Charges From General Fund	\$	2,300	\$	2 202 640	\$	<u></u>	\$	2,650
Charges From Telephone Exch		1,750,242		2,392,648		501,884		1,168,273
Charges From Utilities Admin		3,761,620		3,731,211		4,327,770		5,249,380
Charges From Fiscal Control		5,341,116		5,348,200		5,452,950		6,306,279
Charges From Radio Comm System		217,103		511,184		327,290		539,129
Charges From W.P.C.		81,076		120,530		180,921		155,100
Charges From Print & Repro		183,059		166,795		168,716		187,362
Charges From M.V.M.		2,467,811		3,147,281		3,832,898		3,539,160
Charges Frm Str Cnst Mnt & Rep		_		340,725		_		100,000
Charges From Waste Collection		68,468		65,732		65,133		85,560
Carried Outland	\$	13,872,794	\$	15,824,305	\$	14,857,562	\$	17,332,893
Capital Outlay Infrastructure	\$		\$		\$		\$	43,000,000
Professional Services	Ş	_	Ą	_	Ļ	_	ڔ	
		_		_		_		2,500,000
Building Betterments -Existing		_		_		_		25,000,000

DIVISION OF WATER

Expenditures (Continued)

		2020 Actual	 2021 Actual	 2022 Unaudited	 2023 Budget
Computer Software		_	_	_	400,000
Computer Hardware		_	_	_	400,000
Motorized Equipment		_	_	_	300,000
Automobiles		_	_	_	100,000
Trucks		_	_	_	1,500,000
Machinery, Tools, Instruments		_	_	_	500,000
Other Equipment		_	_	_	1,300,000
Transfer To Water Capital Proj		68,900,000	67,000,000	78,300,000	_
	\$	68,900,000	\$ 67,000,000	\$ 78,300,000	\$ 75,000,000
Debt Service					
Professional Srvcs-Debt Srvc	\$	41,718	\$ 36,694	\$ 37,554	\$ 5,000,000
Principal		30,558,666	43,045,376	44,907,336	51,495,952
Interest		18,964,640	18,000,442	16,034,451	12,886,080
	\$	49,565,024	\$ 61,082,512	\$ 60,979,341	\$ 69,382,032
	\$	329,319,667	\$ 328,330,823	\$ 339,638,137	\$ 382,188,970
		<u> </u>	 	 	

Revenues

	 2020 Actual	 2021 Actual	 2022 Unaudited	 2023 Budget
Charges For Services	\$ 317,477,557	\$ 318,881,998	\$ 315,657,269	\$ 309,185,536
Fines, Forfeitures & Settlements	16,449	11,404	12,958	_
Licenses & Permits	577,007	571,219	1,063,095	1,020,000
Miscellaneous	596,741	3,424,023	66,778	600,000
Interest Earnings/Investment Income	2,957,741	338,501	7,064,238	9,500,000
Non Operating Other/Other	2,751	7,738	887	_
	\$ 321,628,246	\$ 323,234,883	\$ 323,865,225	\$ 320,305,536



No. of Employees				Salary Schedule		
Budget 2022	December 2022	Budget 2023	Position	Minimum	Maximum	
			ADMINISTRATORS & OFFICIALS			
1	1	1	Administrator of Engineering and Planning	31,200.00	132,501.95	
3	1	1	Application Delivery Services Manager	65,000.00	112,640.51	
2	2	2	Assistant Chief of Water Distribution	31,200.00	102,053.58	
3	0	0	Assistant Director - General	36,590.39	165,322.61	
5	2	2	Assistant Manager-App. Dev. and Technical Support	46,224.91	146,984.67	
3	2	2	Assistant Water Plant Manager - Parma	31,200.00	85,213.27	
1	1	1	Chief of Public Utilities Security	65,000.00	138,633.30	
1	1	1	Chief of Pumping	31,200.00	114,893.31	
1	1	1	Chief of Purification	31,200.00	102,080.86	
1	1	1	Commissioner of Water	45,201.46	242,568.76	
4	4	4	Customer Support Center Manager	65,000.00	112,640.51	
1	1	1	General Manager of Administrative Services	31,200.00	110,567.26	
3	3	3	Manager of General Maintenance	31,200.00	91,940.88	
1	0	0	Manager of Telecommunications	31,200.00	122,307.89	
1	1	1	Manager of Water Distribution Systems	31,200.00	137,159.96	
1	1	1	Network Data Center Operations Manager	55,000.00	125,556.68	
4	1	1	Safety Programs Officer I	31,200.00	80,063.60	
7	4	4	Safety Programs Officer II	31,200.00	56,308.32	
1	0	0	Secretary to Director of Public Utilities	36,590.39	164,322.61	
7	5	5	Superintendent of Distribution	31,200.00	79,972.99	
51	32	32	_			
			ADMINISTRATIVE SUPPORT			
3	3	3	Chief Clerk	31,200.00	58,873.98	
16	10	10	Customer Account Associate Billing Service	16.65	21.65	
29	20	20	Customer Account Associate Credit and Collections	15.00	21.65	
62	34	34	Customer Service Representative - Call Center	15.92	21.05	
5	4	4	Customer Support Associate Meter Operations	15.92	21.05	
1	1	1	Customer Support Center Manager of Billing Services	65,000.00	112,640.51	
3	3	3	Head Storekeeper	20.72	26.74	
17	13	13	Principal Clerk	17.01	27.55	
1	0	0	Secretary	15.61	20.52	
2	1	1	Senior Clerk	15.61	19.25	
9	9	9	Storekeeper	19.33	24.09	

DIVISION OF WATER

	No. of Employees				chedule
Budget 2022	December 2022	Budget 2023	Position	Minimum	Maximum
2	2	2	Telephone Operator	17.27	19.78
150	100	100			
_	_		PROFESSIONALS	46.60	22.42
1	1	1	Accountant I	16.69	23.43
1	1	1	Accountant Supervisor	31,200.00	85,416.05
1	1	1	Accounts Payable Manager	31,200.00	82,295.98
20	18	18	Administrative Manager	31,200.00	154,629.45
5	2	2	Administrative Officer	31,200.00	63,579.75
2	1	1	Asset Management Coordinator	31,200.00	89,546.29
40	30	30	Assistant Administrator	31,200.00	90,644.85
1	1	1	Assistant Chief of Public Utilities Security	60,000.00	106,641.00
5	2	2	Assistant Director of Law I (s)	31,200.00	126,573.85
2	1	1	Assistant Manager of Marketing	31,200.00	86,215.32
8	6	6	Associate Engineer	24.04	47.78
4	2	2	Billing Services Analyst	31,200.00	76,531.40
1	1	1	Chief Civil Engineer	31,200.00	99,604.81
1	1	1	Chief of Laboratories	31,200.00	94,618.01
8	5	5	Chief Systems Analyst	31,200.00	115,184.63
1	0	0	Chief Training Officer	31,200.00	83,376.71
2	1	1	Construction Technician	15.00	27.05
14	9	9	Consulting Engineer	36,000.00	104,888.34
1	0	0	Contract Compliance Officer	31,200.00	83,376.71
2	1	1	Data Base Administrator	39,937.34	126,746.59
3	0	0	Data Base Analyst	31,200.00	132,501.95
2	0	0	Data Base Coordinator	31,200.00	93,645.35
4	3	3	Deputy Project Director	64,167.00	123,632.78
1	1	1	Engineer	22.78	40.37
3	1	1	Fiscal Manager	31,200.00	104,654.90
4	3	3	GIS/IS Coordinator	52,000.00	110,473.42
3	2	2	GIS Technician	31,200.00	56,587.73
4	2	2	Hazardous Materials Specialist	21.63	38.64
1	1	1	Labor Relations Manager	31,200.00	132,501.95
4	3	3	Labor Relations Officer	31,200.00	91,261.11
11	7	3 7	Network Analyst II	31,200.00	115,032.28
			Personnel Administrator		
6	3	3		31,200.00	91,088.49
8	6	6	Personnel Assistant	31,200.00	52,381.41



	No. of Employees			Salary Se	chedule
Budget 2022	December 2022	Budget 2023	Position	Minimum	Maximum
24	18	18	Project Coordinator	31,200.00	99,702.63
6	4	4	Project Director	31,200.00	88,646.98
1	0	0	Project Manager II	31,200.00	92,196.66
1	0	0	Regulatory Compliance Manager	50,000.00	94,970.71
2	1	1	Safety Programs Manager	31,200.00	104,982.68
2	2	2	Senior Electric Security System Technician	35.13	43.91
3	2	2	Senior Systems Analyst	31,200.00	93,357.65
1	1	1	Software Analyst	45,000.00	102,728.12
1	1	1	Supervisor of Systems and Technical Support	55,000.00	93,199.31
6	7	7	Systems Analyst	31,200.00	70,429.91
3	2	2	Talent Development Specialist	31,200.00	85,724.98
16	12	12	Unit Supervisor	26.48	27.01
1	1	1	Warehouse Inventory Manager	31,200.00	88,646.98
4	4	4	Water Plant Manager	31,200.00	114,893.31
16	13	13	Water Service Investigator	21.92	22.36
2	0	0	Web Developer	31,200.00	90,533.02
263	184	184	_		
			DADA DDOFFESIONALS		
1	1	1	PARA-PROFESSIONALS Chief Legal Investigator	31,200.00	78,914.84
			Claims Examiner		
2		1	— Cidiffis Examiner —	15.00	32.46
2	ı	'			
			PROTECTIVE SERVICES		
6	4	4	Security Manager	31,200.00	106,783.20
53	43	43	Security Officer	14.44	22.85
59	47	47	_		
			SKILLED CRAFT		
12	13	13	Assistant Water Plant Manager	31,200.00	85,213.27
2	2	2	Bricklayer	45.66	57.08
1	1	1	Bricklayer Foreman	46.91	58.33
2	2	2	Bricklayer Helper	28.10	42.99
4	4	4	Carpenter	45.20	56.50
1	4 1		Carpenter Carpenter Foreman	45.20 46.45	50.50 57.75
		1	Cement Finisher	44.60	
8	8	8			55.75
2	2	2	Cement Finisher Foreman	45.85	57.00

DIVISION OF WATER

No. of Employees Budget December		Budget		Salary S	chedule
2022	2022	2023	Position	Minimum	Maximum
1	1	1	Chief Building Stationary Engineer	23.67	36.67
13	11	11	Construction Equipment Operator Group A	48.42	60.5
2	2	2	Construction Equipment Operator Group B	48.30	60.3
14	14	14	Electrical Worker	50.90	63.6
1	1	1	Electrical Worker Foreman	52.15	64.8
1	1	1	Ironworker	49.77	62.2
30	27	27	Machinist	22.26	26.1
1	1	1	Machinist Helper	19.28	22.0
7	7	7	Machinist Unit Leader	15.00	30.9
5	5	5	Painter	36.85	46.0
1	1	1	Painter Foreman	38.10	47.3
3	2	2	Pipefitter	56.46	70.5
1	1	1	Pipefitter Foreman	57.71	71.8
3	3	3	Plumber	52.38	65.4
2	2	2	Sheet Metal Worker	55.84	69.8
1	1	1	Small Equipment Repair Worker	18.36	23.2
56	48	48	Water Plant Operator I	21.74	31.6
1	0	0	Water System Construction Inspector Supervisor	31,200.00	72,867.6
0	1	1	Student Trainee Water Distribution Worker	10.00	11.9
1	1	1	Welder Fabricator	27.41	29.4
176	163	163	=		
			SERVICE & MAINTENANCE		
12	10	10	Custodial Worker	17.89	21.3
2	2	2	Custodial Worker Supervisor	22.04	24.0
2	2	2	Grounds Maintenance Worker	18.82	20.8
10	8	8	Labor Unit Leader	23.77	25.7
57	48	48	Municipal Service Laborer	18.82	20.8
30	25	25	Truck Driver	22.51	22.9
13	12	12	Water Hydraulic Repairman	23.36	24.6
1	1	1	Water Hydraulic Supervisor	29.54	30.0
7	6	6	Water Hydraulic Unit Leader	27.27	27.2
15	10	10	Water Pipe Repair Supervisor	29.34	30.3
33	23	23	Water Pipe Repair Unit Leader	25.43	26.3
99	86	86	Water Pipe Repairman	19.07	23.9
14	12	12	Water System Construction Inspector	22.00	27.9
295	245	245	'		



Budget 2022	December				chedule
	2022	Budget 2023	Position	Minimum	Maximum
			<u>TECHNICIANS</u>		
1	1	1	Access Control Specialist	60,700.00	95,976.90
5	2	2	Business Process Analyst	55,000.00	115,220.16
5	5	5	Chemist	21.44	31.15
3	1	1	Chief Radio Dispatcher	27.38	27.88
1	1	1	Computer Operator	15.00	27.05
1	1	1	Environmental Compliance Specialist I	15.00	26.96
1	0	0	Inspection Supervisor of Permits and Sales	29.28	29.78
10	9	9	Inspector of Permits and Sales	22.70	26.29
7	2	2	Instrumentation Technician II	26.47	27.73
4	3	3	Laboratory Assistant	15.61	20.12
93	73	73	Meter Technician	18.02	21.59
8	7	7	Meter Technicain Supervisor	29.26	29.76
15	10	10	Meter Technician Unit Leader	25.96	26.46
20	18	18	Radio Dispatcher	23.87	24.35
3	1	1	Senior Chemist	20.44	27.05
2	1	1	Senior Draftsman	15.61	23.00
1	1	1	Senior Programmer Analyst	31,200.00	76,592.09
1	1	1	Telecommunications Analyst I	15.00	49.25
181	137	137	_		
		278	VACANT FULL TIME		
1,177	909	1,187	TOTAL FULL TIME		
1	1	1	TOTAL PART TIME		
		18	VACANT TRAINEE		
30	6	24	TOTAL TRAINEE		
1,208		1,212	TOTAL DIVISION		

WATER POLLUTION CONTROL

Ramona N. Lowery, Commissioner

Mission Statement

Provide services that sustain the free-flow of surface water through cleaning and maintaining a network of sewers and sewer connections.

The Division of Water Pollution Control manages the sanitary sewage, stormwater drainage, and combined collections systems in the City of Cleveland. The Division is responsible for the network of sewers conveying sanitary sewage and industrial waste in the City of Cleveland from their point of origin to an interceptor sewer or treatment facility for processing.

Water Pollution Control is responsible for cleaning and maintaining a network of 1,436 miles of sewer lines, approximately 43,000 catch basins and adjoining laterals, and 12 pump stations. The Division is also charged with managing and supervising the elimination, control or regulation of any matter relating to pollution of water courses within the City limits.

Water Pollution Control has expanded services by extending regular business days, and the Division continues to upgrade service equipment to insure adequate resources are available to address sewer concerns. The Division has established a preventive maintenance program in known flooding areas to eliminate potential street and basement flooding problems before they occur. As the storm water agent for the City of Cleveland, Water Pollution Control has established storm water best management demonstration projects at its Kirby Avenue headquarters to test alternatives to divert storm water from entering combined sewer systems.

PROGRAM NAME: CAPITAL

OBJECTIVE: Maintain and improve the main sewers, pump stations, connections and

appurtenances.

ACTIVITIES: Purchase and repair motorized equipment related to preservation of the

sewer system. Construct new storm water storage facilities, relief sewers.

replacement sewers and pump stations.

PROGRAM NAME: MAINTENANCE OPERATIONS

OBJECTIVE: Maintain the free-flow of sanitary and clear water through elimination of

potential blockages and conditions that could result in loss of service,

personal injury or property damage.

ACTIVITIES: Remove debris in right of ways and flush potential blockages. Clean catch

> basins, main sewers, house connections, and other appurtenances of the system. Repair damaged main sewers, catch basins, manholes and connections within the limits of the pavement. Repair, maintain and replace sewer pump stations and appurtenances. Conduct preventive maintenance in known flooding areas through personal or remote televised inspections.

PROGRAM NAME: MARKETING

OBJECTIVE: Provide Public Education and Community Participation

ACTIVITIES: Work with various groups and organizations, school systems, environmental

fairs and other media events to educate the public on important issues



WATER POLLUTION CONTROL

regarding services we provide to the public, environmental issues impacting the use of the sewer system such as, the Stormwater Phase II regulations.

PROGRAM NAME: PERMITS AND INSPECTION

OBJECTIVE: To address customer concerns relative to street and basement flooding;

maintain accurate sewer records and verify that construction of sewer

connections meet the standards of the division.

ACTIVITIES: Respond to flooding complaints. Inspect construction of sewers. Identify,

measure and record the location of new and existing lateral connections.

PROGRAM NAME: TEST TEE PROGRAM

OBJECTIVE: To provide an improved level of service to our customers by determining if a

problem exists in the City's portion of the sewer connection or the customers.

without cost to the customer.

ACTIVITIES: Investigate sewer connections from existing test tee to the main sewer.

Install test tees in the treelawn and investigate sewer connections from test

tee excavation to the main sewer.

	<u> </u>	Historic Data				
	Output Metric	2020	2021	2022		
1a	Response time to water in basement requests during work hours (average minutes)	52.25	42.20	39.02		
1b	Total Call outs – work hours	5,193	4,540	4,406		
2a	Response time to water in basement requests during off hours (average minutes)	57.83	49.40	37.44		
2b	Total Call outs – off hours	499	321	198		
3a	Catch basins cleaned	8,393	11,734	10,673		
3b	Catch basins inspected	15,308	19,989	24,448		
4	House connection repairs – Time to complete repair (days)	2.80	2.40	2.80		
5	Total repairs completed	302	304	285		

Major Enterprise Funds

391

WATER POLLUTION CONTROL

Expenditures

		2020 Actual		2021 Actual		2022 Unaudited		2023 Budget
Salaries and Wages								
Full Time Permanent	\$	7,092,099	\$	7,369,776	\$	7,391,527	\$	9,619,367
Injury Pay		3,161		11,619		7,375		_
Student Trainees		44,901		89,150		235,551		128,038
Longevity		43,150		38,750		43,225		46,500
Wage Settlements		1,148		74		_		_
Vacation Conversion		_		19,010		_		_
Separation Payments		116,874		37,951		33,854		45,000
Bonus Incentive		_		_		20,000		_
Overtime		233,650		241,194		231,385		300,000
	\$	7,534,982	\$	7,807,524	\$	7,962,917	\$	10,138,905
Benefits								
Hospitalization	\$	1,317,583	\$	1,256,425	\$	1,230,635	\$	1,852,036
Prescription		274,949		262,438		259,583		385,278
Dental		69,280		65,473		62,286		99,406
Vision Care		10,050		9,767		9,441		15,144
Public Employees Retire System		1,071,827		1,091,545		1,106,274		1,435,454
Fica-Medicare		106,544		110,032		111,028		145,591
Workers' Compensation		79,622		227,723		608,013		322,235
Life Insurance		5,785		5,676		5,657		8,848
Unemployment Compensation		1,703		_		3,513		_
Clothing Allowance		39,760		35,660		36,600		45,000
Tool Insurance		3,540		4,540		4,540		5,500
Clothing Maintenance		23,900		22,515		23,050		25,000
	\$	3,004,542	\$	3,091,795	\$	3,460,620	\$	4,339,492
Other Training & Professional Dues								
Travel	\$	8,190	\$	9,365	\$	12,799	\$	20,685
Tuition & Registration Fees		3,436		9,532		8,653		12,215
Other Training Supplies		140		_		_		_
Professional Dues & Subscript		7,485		2,398	_	4,723		98,135
Hailiaine	\$	19,251	\$	21,294	\$	26,174	\$	131,035
Utilities Brokered Gas Supply	\$	35,001	\$	48,469	\$	87,336	\$	97,000
Sewer-Other	*	17,802	7	13,096	7	11,806	7	18,025
Telephone		44,392		17,978		124,867		100,000
Telephone		77,372		17,570		127,007		100,000



WATER POLLUTION CONTROL

	 2020 Actual	 2021 Actual	 2022 Unaudited	 2023 Budget
Water	7,654	5,116	4,465	12,500
Gas	26,575	25,747	40,642	60,000
Electricity - Cpp	169,196	160,884	151,327	209,267
Electricity - Other	10,840	13,518	18,065	16,000
·	\$ 311,461	\$ 	\$ 	\$ 512,792
Contractual Services				
Professional Services	\$ 2,718,620	\$ 773,257	\$ 753,626	\$ 767,384
Mileage (Private Auto)	_	_	_	600
Advertising And Public Notice	15,876	500	1,000	12,000
Program Promotion	36,841	22,219	27,286	23,000
Parking In City Facilities	1,595	1,320	1,880	2,500
Property Rental	_	_	_	4,000
Equipment Rental	32,950	20,000	8,000	20,000
Other Contractual	331,782	184,834	236,577	412,350
State Auditor Examination	33,000	20,000	13,584	20,000
Bank Service Fees	1,255	1,480	1,758	2,500
Credit Card Processing Fees	1,375	1,424	1,462	3,000
	\$ 3,173,293	\$ 1,025,035	\$ 1,045,173	\$ 1,267,334
Materials & Supplies				
Office Supplies	\$ 57,354	\$ 240	\$ _	\$ _
Postage	_	_	17	100
Computer Supplies	833	_	_	3,500
Computer Hardware	20,681	30,327	20,391	25,000
Clothing	5,640	4,372	3,314	3,000
Hardware & Small Tools	28,505	22,258	55,367	45,000
Small Equipment	5,558	4,684	224	5,000
Office Furniture & Equipment	12,526	8,260	23,450	2,500
Electrical Supplies	42,211	25,000	15,000	25,000
Hygiene And Cleaning Supplies	22,761	25,728	12,000	20,000
Shop Tools	_	60	_	_
Other Supplies	22,263	42,648	18,387	12,566
Safety Equipment	196,367	105,431	104,449	100,000
Just In Time Office Supplies	3,315	1,591	3,037	5,000
Building Maintenance Supplies	41,637	22,300	61,608	66,000
Paving Material	_	300,000	299,843	300,000
Cement Sand & Gravel	_	551,771	401,800	700,000
	\$ 459,651	\$ 1,144,669	\$ 1,018,887	\$ 1,312,666

Major Enterprise Funds

393

WATER POLLUTION CONTROL

Computer Hardware Maintenance 3,000 12,751 12,632 1 Computer Software Maintenance 93,261 141,001 103,672 16 Maintenance Vehicles 581,488 581,421 751,936 76 Maintenance Utility Systems 1,677,577 881,147 1,003,021 1,30 Maintenance Building 425,377 3,847 2,500 2 Maintenance Building 420 420 — Judgments, Damages, & Claims 4,8915 9,2202 1,868,676 8 Indirect Cost 1,098,451 1,094,079 1,094,080 1,15 Indirect Cost 1,098,451			2020 Actual		2021 Actual		2022 Unaudited		2023 Budget
Computer Hardware Maintenance 3,000 12,751 12,632 1 Computer Software Maintenance 93,261 141,001 103,672 16 Maintenance Vehicles 581,488 581,421 751,936 76 Maintenance Utility Systems 1,677,577 881,147 1,003,021 1,30 Maintenance Building 42,537 3,847 2,500 2 Maintenance Building 420 420 — Loss, Refunds, Maintenance 1,098,491 1,094,079 1,094,080 1,15 Indirect Cost 1,098,4	Maintenance								
Computer Software Maintenance 93,261 141,001 103,672 16 Maintenance Vehicles 581,458 581,421 751,936 76 Maintenance Utility Systems 1,677,577 881,147 1,003,021 1,30 Maintenance Misc. Equipment 24,537 3,847 2,500 2 Maintenance Building — 1,025,587 1,878,761 \$2,266 Claims, Refunds, Maintenance Judgments, Damages, & Claims \$ 1,098,451 1,094,09 1,040,000 1,15 Inder Cost 1,098,451 1,094,09 1,040,000 1,15 Inder Gepart Service Charges 1,098,451 1,094,09 1,15 1,15 Charges From Telephone Exch \$ 6,0990 \$ 76,090 \$ 111,230 \$ 13 Charges From Tiscal Control 741,818 742,60 757,350 9 7 Charges From Maior Comm System 46,057 101,883 64,597 10 Charges From Print & Repro 19,512 26,145 3,083 3,31 Charges From Print & Repro <t< td=""><td>Maintenance Office Equipment</td><td>\$</td><td>5,000</td><td>\$</td><td>5,000</td><td>\$</td><td>5,000</td><td>\$</td><td>5,000</td></t<>	Maintenance Office Equipment	\$	5,000	\$	5,000	\$	5,000	\$	5,000
Maintenance Vehicles 581,458 581,421 751,936 76 Maintenance Utility Systems 1,677,577 881,147 1,003,021 1,30 Maintenance Misc. Equipment 24,537 3,847 2,500 2 Maintenance Building - 420 - - Use Mindenance Building - 420 - - Udgments, Damages, & Claims \$ 48,915 \$ 92,202 \$ 48,692 \$ 8 Indirect Cost 1,098,451 1,094,079 1,094,009 1,15 5 Indirect Cost 1,098,451 1,094,079 1,094,009 1,15 5 1,24 Indirect Cost 1,098,451 1,094,079 1,094,009 1,15 5 8 8 1,15 5 8 8 8 1,15 5 1,24 4 8 1,12 5 1,24 4 1,15 1,15 5 1,24 1 1,15 1,15 5 1,24 1 1,15 1,15 1,15 1,15<	Computer Hardware Maintenance		3,000		12,751		12,632		10,000
Maintenance Utility Systems 1,677,577 881,147 1,003,021 1,30 Maintenance Misc. Equipment 24,537 3,847 2,500 2 Maintenance Building 2,384,832 3,162,587 \$ 1,878,761 \$ 2,266 Claims, Refunds, Maintenance 3,094,551 1,094,079 1,094,080 1,15 Undgments, Damages, & Claims \$ 48,915 \$ 92,202 48,692 \$ 8 Indirect Cost 1,098,451 1,094,079 1,094,080 1,15 Charges From Telephone Exch \$ 60,999 \$ 76,090 \$ 112,301 \$ 13 Charges From Fleephone Exch \$ 60,999 \$ 76,090 \$ 112,301 \$ 13 Charges From Fleephone Exch \$ 60,999 \$ 76,090 \$ 112,301 \$ 13 Charges From Radio Comm System 46,057 101,883 64,597 10 Charges From Water 3,171,439 2,797,906 3,089,233 3,10 Charges From Wint & Repro 19,512 26,145 3,089,233 3,0 Charges From Water Collection 3,362 2,882,379	Computer Software Maintenance		93,261		141,001		103,672		162,948
Maintenance Misc. Equipment 24,537 3,847 2,500 2 Maintenance Building 2 3420 ————————————————————————————————————	Maintenance Vehicles		581,458		581,421		751,936		763,000
Maintenance Building 4 4 5 2,384,832 \$ 1,625,587 \$ 1,878,761 \$ 2,268 Claims, Refunds, Maintenance 3 48,915 \$ 92,202 \$ 48,692 \$ 8 Indirect Cost 1,098,451 1,094,079 1,104,000 1,15 Interdepart Service Charges 1,147,366 \$ 1,186,281 \$ 1,142,702 \$ 13 Charges From Telephone Exch \$ 60,990 \$ 76,090 \$ 112,301 \$ 13 Charges From Elephone Exch \$ 60,990 \$ 76,090 \$ 112,301 \$ 13 Charges From Badio Commodities Admin \$ 22,450 \$ 507,807 601,080 8 13 Charges From Radio Comm System 46,057 101,883 64,597 10 Charges From Water 3,171,439 2,797,900 3,089,233 3,10 Charges From Water Collection 201,876 285,379 488,476 45 Charges From Waste Collection 3,362 2,282 2,232 2,282 2,232 2,282 2,232 2,282 2,232 2,282 2,232 2,282	Maintenance Utility Systems		1,677,577		881,147		1,003,021		1,305,000
Claims, Refunds, Maintenance \$ 2,384,832 \$ 1,625,587 \$ 1,878,761 \$ 2,266 Judgments, Damages, & Claims \$ 48,915 \$ 92,202 \$ 48,692 \$ 8 Indirect Cost 1,098,451 1,094,079 1,094,089 1,15 Interdepart Service Charges \$ 1,147,366 \$ 1,186,281 \$ 1,142,772 \$ 1,24 Charges From Telephone Exch \$ 60,990 \$ 76,090 \$ 112,301 \$ 13 Charges From Utilities Admin \$ 22,450 \$ 507,807 601,080 8 1 Charges From Radio Comm System 46,057 101,883 64,597 10 Charges From White Repro 19,512 26,145 30,892,33 3,00 Charges From M.V.M. 201,876 285,379 488,476 45 Charges From Waste Collection 3,362 2,282 2,323 3 Charges From Waste Collection 3,362 2,282 2,323 3 Infrastructure \$ 7,675,504 \$ 7,689 \$ 7,48 Professional Services \$ 7,90 \$ 3,527,705 \$ 4,682,400 <t< td=""><td>Maintenance Misc. Equipment</td><td></td><td>24,537</td><td></td><td>3,847</td><td></td><td>2,500</td><td></td><td>22,500</td></t<>	Maintenance Misc. Equipment		24,537		3,847		2,500		22,500
Claims, Refunds, Maintenance Judgments, Damages, & Claims \$ 48,915 \$ 92,202 \$ 48,602 \$ 8 8 8 1 1,094,079 \$ 1,094,000 \$ 1,155 \$ 1,147,466 \$ 1,198,451 \$ 1,194,070 \$ 1,094,000 \$ 1,155 \$ 1,142,070 \$ 1,094,000 \$ 1,155 \$ 1,142,070 \$ 1,094,000 \$ 1,12,000 \$ 1,094,000 \$ 1,12,000 \$ 1,094,0	Maintenance Building		_		420		_		_
Midgments, Damages, & Claims \$ 48,915 \$ 92,202 \$ 48,605 \$ 1,155 \$ 1,104,005 \$ 1,155 \$ 1,147,366 \$ 1,104,007 \$ 1,094,005 \$ 1,125 \$ 1,124,705 \$ 1,124,705 \$ 1,124,705 \$ 1,124,705 \$ 1,124,705 \$ 1,124,705 \$ 1,124,705 \$ 1,12		\$	2,384,832	\$	1,625,587	\$	1,878,761	\$	2,268,448
Indirect Cost	Claims, Refunds, Maintenance								
S	Judgments, Damages, & Claims	\$	48,915	\$	92,202	\$	48,692	\$	88,000
Name	Indirect Cost		1,098,451		1,094,079		1,094,080		1,156,099
Charges From Telephone Exch \$ 60,990 \$ 76,090 \$ 112,301 \$ 13 Charges From Utilities Admin 522,450 507,807 601,080 81 Charges From Fiscal Control 741,818 742,810 757,350 97 Charges From Radio Comm System 46,057 101,883 64,597 10 Charges From Water 3,171,439 2,797,906 3,089,233 3,10 Charges From Print & Repro 19,512 26,145 30,830 3 Charges From M.V.M. 201,876 285,379 488,476 45 Charges From Waste Collection 3,362 2,282 2,323 Charges From Waste Collection 3,362 2,282 2,323 Infrastructure \$ 4,767,504 \$ 4,658,949 \$ 5,146,191 \$ 5,722 Capital Outlay Infrastructure \$ 9 \$ 9 \$ 7,48 Professional Services \$ 9 \$ 9 \$ 7,48 Professional Services \$ 4,500,000 3,527,705 4,682,400 \$ 8,000 Professional		\$	1,147,366	\$	1,186,281	\$	1,142,772	\$	1,244,099
Charges From Utilities Admin 522,450 507,807 601,080 81 Charges From Fiscal Control 741,818 742,810 757,350 97 Charges From Radio Comm System 46,057 101,883 64,597 10 Charges From Water 3,171,439 2,797,906 3,089,233 3,10 Charges From Print & Repro 19,512 26,145 30,830 3 Charges From M.V.M. 201,876 285,379 488,476 45 Charges From Waste Collection 3,362 2,282 2,323 10 Charges From Waste Collection 3,362 2,282 2,323 10 Infrastructure \$ 4,767,504 \$ 4,658,949 \$ 5,146,191 \$ 5,722 Capital Outlay Infrastructure \$ - \$ - \$ - \$ - Professional Services - \$ - \$ - \$ - Building Betterments - Existing - - - - 16 Trucks - 4,500,000 3,527,705 4,682,400			60.000		74.000		442.204		422.442
Charges From Fiscal Control 741,818 742,810 757,350 97 Charges From Radio Comm System 46,057 101,883 64,597 10 Charges From Water 3,171,439 2,797,906 3,089,233 3,10 Charges From Print & Repro 19,512 26,145 30,830 3 Charges From M.V.M. 201,876 285,379 488,476 45 Charges From Str Cnst Mnt & Rep — 118,646 — 10 Charges From Waste Collection 3,362 2,282 2,323 2,72 Capital Outlay S 4,658,949 \$ 5,146,191 \$ 5,72 Engliding Betterments - Existing — — — — 20 Building Betterments - Existing — <td< td=""><td></td><td>\$</td><td></td><td>\$</td><td></td><td>\$</td><td></td><td>\$</td><td>132,112</td></td<>		\$		\$		\$		\$	132,112
Charges From Radio Comm System 46,057 101,883 64,597 100 Charges From Water 3,171,439 2,797,906 3,089,233 3,100 Charges From Print & Repro 19,512 26,145 30,830 3 Charges From M.V.M. 201,876 285,379 488,476 45 Charges From Str Cnst Mnt & Rep — 118,646 — 10 Charges From Waste Collection 3,362 2,282 2,323 2,282 2,323 5,722 Capital Outlay Infrastructure \$ 4,767,504 \$ 4,658,949 \$ 5,146,191 \$ 5,722 Professional Services — \$ — \$ — \$ 7,48 Professional Services — \$ — \$ — \$ 7,48 15 Trucks — — — — — 15 Trucks — — — — — 16 Transfer To Wpc Capital Proj 4,500,000 3,527,705 4,682,400 \$ 8,000 Pofessional Srvcs-Debt Srvc <t< td=""><td></td><td></td><td></td><td></td><td>·</td><td></td><td></td><td></td><td>813,284</td></t<>					·				813,284
Charges From Water 3,171,439 2,797,906 3,089,233 3,10 Charges From Print & Repro 19,512 26,145 30,830 3 Charges From M.V.M. 201,876 285,379 488,476 45 Charges From Str Cnst Mnt & Rep — 118,646 — 10 Charges From Waste Collection 3,362 2,282 2,323 — Capital Outlay * 4,658,949 \$ 5,146,191 \$ 5,722 Infrastructure \$ — \$ — \$ — \$ 7,48 Professional Services —			•		·				977,029
Charges From Print & Repro 19,512 26,145 30,830 3 Charges From M.V.M. 201,876 285,379 488,476 45 Charges From Str Cnst Mnt & Rep — 118,646 — 10 Charges From Waste Collection 3,362 2,282 2,323 — Capital Outlay S 4,658,949 \$ 5,146,191 \$ 5,722 Infrastructure S — S — \$ 7,48 Professional Services — — — — 20 Building Betterments - Existing —									108,133
Charges From M.V.M. 201,876 285,379 488,476 45 Charges Frm Str Cnst Mnt & Rep — 118,646 — — 10 Charges From Waste Collection 3,362 2,282 2,323 —									3,100,000
Charges Frm Str Cnst Mnt & Rep — 118,646 — 10 Charges From Waste Collection 3,362 2,282 2,323 2,722 Capital Outlay \$ 4,767,504 \$ 4,658,949 \$ 5,146,191 \$ 5,722 Infrastructure \$ — \$ — \$ — \$ 7,48 Professional Services — — — \$ 7,48 Professional Services — — — \$ 20 Building Betterments - Existing — — — — 15 Trucks — — — — — 16 Transfer To Wpc Capital Proj 4,500,000 3,527,705 4,682,400 \$ 8,000 Debt Service — \$ — \$ 2,700 \$ 11 Principal 806,594 961,110 1,036,159 2,05 Interest 1,715,818 1,867,166 1,820,011 2,78									34,248
Charges From Waste Collection 3,362 2,282 2,323 \$ 4,767,504 \$ 4,658,949 \$ 5,146,191 \$ 5,722 Capital Outlay Infrastructure \$ — \$ — \$ — \$ 7,48 Professional Services — — — — — — — — — — — — — 20 Building Betterments - Existing — — — — — — — — — — — — — — — — — — —	_		201,876				488,476		455,350
Capital Outlay \$ 4,767,504 \$ 4,658,949 \$ 5,146,191 \$ 5,722 Infrastructure \$ — \$ — \$ — \$ — \$ 7,48 Professional Services — — — — — — — — 20 Building Betterments - Existing — — — — — — — — — — 15 Trucks — — — — — — — — — — — — — 16 Transfer To Wpc Capital Proj 4,500,000 3,527,705 4,682,400 \$ 8,000 Debt Service Professional Srvcs-Debt Srvc \$ — \$ — \$ — \$ 2,700 \$ 11 Principal 806,594 961,110 1,036,159 2,05 Interest 1,715,818 1,867,166 1,820,011 2,78			_		•		_		100,000
Capital Outlay	Charges From Waste Collection								2,633
Infrastructure		\$	4,767,504	\$	4,658,949	\$	5,146,191	\$	5,722,789
Professional Services — — — 20 Building Betterments - Existing —	-	÷		۲		٠		Ļ	7 404 000
Building Betterments - Existing —		\$	_	\$	_	Ş	_	\$	7,484,000
Trucks — <td></td> <td></td> <td>_</td> <td></td> <td>_</td> <td></td> <td>_</td> <td></td> <td>200,000</td>			_		_		_		200,000
Transfer To Wpc Capital Proj 4,500,000 3,527,705 4,682,400 \$ 8,000 Debt Service \$ — \$ — \$ 2,700 \$ 11 Principal 806,594 961,110 1,036,159 2,05 Interest 1,715,818 1,867,166 1,820,011 2,78			_		_		_		150,000
Debt Service \$ 4,500,000 \$ 3,527,705 \$ 4,682,400 \$ 8,000 Professional Srvcs-Debt Srvc \$ — \$ — \$ 2,700 \$ 11 Principal 806,594 961,110 1,036,159 2,05 Interest 1,715,818 1,867,166 1,820,011 2,78							_		166,000
Debt Service Professional Srvcs-Debt Srvc \$ — \$ — \$ 2,700 \$ 11 Principal 806,594 961,110 1,036,159 2,05 Interest 1,715,818 1,867,166 1,820,011 2,78	Transfer To Wpc Capital Proj	_		_		_			
Professional Srvcs-Debt Srvc \$ — \$ 2,700 \$ 11 Principal 806,594 961,110 1,036,159 2,05 Interest 1,715,818 1,867,166 1,820,011 2,78	Dobt Sarvica	\$	4,500,000	Ş	3,527,705	Ş	4,682,400	Ş	8,000,000
Principal 806,594 961,110 1,036,159 2,05 Interest 1,715,818 1,867,166 1,820,011 2,78		\$	_	\$	_	\$	2,700	\$	119,000
Interest 1,715,818 1,867,166 1,820,011 2,78		·	806,594		961,110		•		2,057,310
	·								2,783,725
		\$		\$		\$		\$	4,960,035
\$ 29,825,294 \$ 27,201,922 \$ 29,661,274 \$ 39,897		\$	29,825,294	\$	27,201,922	\$	29,661,274	\$	39,897,595



WATER POLLUTION CONTROL

Revenues

	 2020 Actual	 2021 Actual	 2022 Unaudited	 2023 Budget
Charges For Services	\$ 27,422,954	\$ 27,533,252	\$ 30,475,631	\$ 32,736,276
Grant Revenue	5,500	_	_	_
Licenses & Permits	321,267	248,234	281,038	300,000
Miscellaneous	162,157	389,540	334	_
Interest Earnings/Investment Income	240,402	26,920	622,036	70,000
	\$ 28,152,281	\$ 28,197,946	\$ 31,379,040	\$ 33,106,276

	No. of Employees	.		Salary S	chedule
Budget 2022	December 2022	Budget 2023	Position	Minimum	Maximum
			ADMINISTRATORS & OFFICIALS		
1	1	1	Administrator of Engineering and Planning	31,200.00	132,501.95
1	1	1	Commissioner of Water Pollution Control	40,314.82	155,504.2
2	1	1	Deputy Commissioner of Water Pollution Control	31,200.00	105,232.0
1	1	1	Manager of General Maintenance	31,200.00	91,940.88
1	1	1	Superintendent of Sewer Maintenance	31,200.00	83,231.8
6	5	5	_		
			ADMINISTRATIVE SUPPORT		
1	1	1	Chief Clerk	31,200.00	58,873.9
4	4	4	Customer Service Representative - Call Center	15.92	21.0
2	0	0	Data Control Clerk	15.00	19.7
1	1	1	Senior Clerk	15.61	19.2
8	6	6	_		
			<u>PROFESSIONALS</u>		
1	2	2	Administrative Manager	31,200.00	154,629.4
1	1	1	Administrative Officer	31,200.00	63,579.7
3	3	3	Assistant Administrator	31,200.00	90,644.8
8	5	5	Associate Engineer	24.04	47.7
1	1	1	Chief Civil Engineer	31,200.00	99,604.8
1	1	1	Construction Technician	15.00	27.0
3	3	3	Consulting Engineer	36,000.00	104,888.3
1	0	0	Project Coordinator	31,200.00	99,702.6
1	1	1	Unit Supervisor	26.48	27.0
20	17	17	_		



WATER POLLUTION CONTROL

Budget	No. of Employees December	Budget		Salary S	chedule
2022	2022	2023	Position	Minimum	Maximum
			SKILLED CRAFT		
5	0	0	Apprentice Sewer Service Worker	15.00	18.04
3	2	2	Bricklayer	45.66	57.08
3	2	2	Bricklayer Helper	28.10	42.99
5	2	2	Const. Equipment Operator Group A	48.42	60.53
1	1	1	Const. Equipment Operator Group B	48.30	60.3
1	1	1	Electrical Worker	50.90	63.63
3	2	2	Heavy Duty Technician	24.14	29.42
1	1	1	Heavy Duty Technician Unit Leader	32.39	36.51
4	2	2	Machinist	22.26	26.11
2	2	2	Machinist Unit Leader	15.00	30.94
28	15	15	_		
			SERVICE & MAINTENANCE		
2	2	2	Custodial Worker	17.89	21.33
1	1	1	Custodial Worker Supervisor	22.04	24.04
8	6	6	House Connection Inspector	17.85	21.90
5	4	4	Municipal Service Laborer	18.82	20.82
5	5	5	Sewer Construction & Maint. Operations Supervisor	29.34	29.84
14	9	9	Sewer Maintenance Unit Leader	25.43	25.93
16	13	13	Sewer Maintenance Unit Leader Operator	26.66	27.16
54	39	39	Sewer Service Worker	15.00	35.46
105	79	79	_		
			<u>TECHNICIANS</u>		
3	3	3	Radio Dispatcher WPC	23.87	24.35
3	3	3	_		
		40	VACANT FULL TIME		
170	125	165	TOTAL FULL TIME		
		9	VACANT TRAINEES		
11	7	16	TOTAL TRAINEES		
			<u> </u>		



Ammon Danielson, Commissioner

Mission Statement

To provide reliable and economical electric service to all electric customers in the City of Cleveland.

The Division of Cleveland Public Power is responsible for all electric generation, transmission, and distribution facilities owned by the city. The Division provides electricity to about 77,000 residential, commercial, industrial, and governmental customers. In addition, the Division provides service to over 67,000 streetlights in the City of Cleveland.

The Division purchases power from numerous sources, which includes American Electric Power, AMP, and New York Power Authority, and obtains transmission services through the Midwest ISO and the PJM Interconnection. In addition, the division uses its three 15 mW gas turbines and six 1.8 mW gas peaking turbines to provide for its customers' requirements. Wholesale power is brought into the system via the Division's four 138 kV interconnections. The interconnections are located at the Division's Lake Road Substation, Nottingham Substation, Pofok Substation, and the Ridge Road Substation.

Cleveland Public Power is currently undergoing a Capacity Expansion Program that will extend the southern portion of CPP's transmission system and improve CPP's system reliability and ability to serve future load growth opportunities.

PROGRAM NAME:CLEVELAND PUBLIC POWER OPERATIONS

OBJECTIVES: To generate, transmit and distribute electricity and to provide effective

street lighting.

ACTIVITIES: Purchase power wholesale from diversified sources. Generate electricity

from CPP's gas turbines and other potential sources. Distribute electricity through neighborhood substations Provide and maintain effective street lighting. Respond to emergency calls 24 hours a day with trouble crews.

PROGRAM NAME:CLEVELAND PUBLIC POWER OPERATIONS CAPITAL

OBJECTIVES: To reinforce and expand current systems through capital improvements.

ACTIVITIES: Connect new customers to the electrical system. Make improvements to

land, buildings, and structures. Purchase and repair motorized equipment related to upkeep of electrical generation, transmission and distribution

facilities.



	0.1.184.6		Historic Data	
·	Output Metric	2020	2021	2022
1	Minor outages repaired in 2 hours	N/A	N/A	93%
2	Major outages repairs in 8 hours	N/A	N/A	86%
3	Total Minor Outages	N/A	N/A	293
4	Total Major Outages	N/A	N/A	189
5	Number of bills issued	N/A	916,594	840,625
6	Bills on Time (within 4 days of read)	N/A	99.9%	99.9%
7	Percentage of Bills Outstanding 180 days of more (active)	N/A	N/A	15%
8	Amount Outstanding 180 days or more (active)	\$6,529,226	\$7,579,516	\$4,443,285

^{*} Note: Data collection and recording for Metrics 1 through 4 and 7 new in 2022. No figures available for Metrics 5 and 6 in 2020 due to the implementation of a new billing system on 12/2020.



Expenditures

Statemar Manyes In Imme Permanent \$ 15,83,939 \$ 14,017,937 \$ 14,026,177 \$ 16,026,000 Injury Por 18,937 4,948 1,713 -20,000 Student Trainees 317,445 1,903,56 28,143 1,206,000 Longevity 99,700 92,450 87,550 9,015 Wage Settlements 2,322 3,303,52 212,324 2,205,000 Separation Payments 153,573 3,763,52 2,203,000 2,200,000 South Conversion 2,200 2,105,70 2,203,000 2,203,000 Bound Students 2,200 2,203,000 2,203,000 2,203,000 South Convertion 2,203,000			2020 Actual		2021 Actual		2022 Unaudited		2023 Budget
Injury Pay 18,937 4,288 1,731 ————————————————————————————————————	Salaries and Wages								
Student Trainees 317.44s 199,35e 281,4s 126,60e Longevity 99,70 92,4s 87,5s 90,10s Wage Settlements 43,2z 88 ————————————————————————————————————	Full Time Permanent	\$	15,582,939	\$	14,917,937	\$	14,626,177	\$	16,930,903
Longevity 99,00 92,450 87,550 90,100 Wage Settlements 43,272 87 − − − − Vacation Conversion − − 88,072 12,234 225,000 Separation Payments 220 0 39,200 − − Sonus Incentive 200 10,705,40 2,703,40 − 2,003,40 Overtime 2,224,861 2,105,714 2,703,40 2,503,80 Poeter 1,8440,927 1,715,445 1,786,167 2,503,80 Benefits 1 1,474 4,91,00 4,71,379 6,21,00 Prescription 1,147 4,91,00 4,71,379 6,21,00 1,50,00 Dental 1,262,00 1,91,60 1,60,94 1,50,00 1,50,00 Usion Car 1,936 1,91,30 4,61,73 1,61,50 1,24,10 1,24,10 1,24,10 1,24,10 1,24,10 1,24,10 1,24,10 1,24,10 1,24,10 1,24,10 1,24,10 1,24,10 1,24,10 1,24,10 1,24,10	Injury Pay		18,937		4,288		1,731		_
Wage Settlements 43,272 87 ————————————————————————————————————	Student Trainees		317,445		199,356		281,443		126,660
Vacation Conversion ————————————————————————————————————	Longevity		99,700		92,450		87,550		90,150
Separation Payments 153,573 376,352 122,324 220,000 39,000 320,000	Wage Settlements		43,272		87		_		_
Bonus Incentive 200 39,00 39,00 35,00 Overtime 2,224,861 2,105,764 2,703,47 2,503,82 Benefits 1 1,175,40,87 2,178,61,87 2,178,61,87 3,004,506 Brescription 5,245,4187 2,935,931 2,228,77 3,004,506 Prescription 1,126,60 116,655 106,94 150,004 Post of Land 1,266,00 1,116,655 106,94 2,140,00 Vision Care 1,266,00 1,91,30 1,695 2,240,10 2,2	Vacation Conversion		_		58,072		_		_
Overtime 2,224,861 2,105,75 2,703,475 2,703,675 2,803,003,503 Benefits 8 8 8 8 2,245,418 2,235,033 2,287,772 \$3,004,506 Prescription 514,745 4,91,603 4,77,37 6,21,568 Dental 126,609 116,655 10,004 2,245,108 Public Employees Retire System 2,622,038 2,461,355 2,475,40 2,463,73 Fica-Medicare 2,573,439 247,20 249,014 2,463,73 Worker Compensation 119,863 487,201 3,91,72 2,463,73 Unemployment Compensation 119,863 487,201 3,91,72 1,250,73 Clothing Allowance 12,404 2,93,20 9,107 2,125,73 Oling Maintenance 3,73,20 3,03,20 3,00 3,00 3,00 Total Insurance 3,73,20 3,00 3,00 3,00 3,00 3,00 3,00 3,00 3,00 3,00 3,00 3,00 3,00 3,00 3,0	Separation Payments		153,573		376,352		122,324		225,000
Benefits 18,440,927 \$ 17,754,457 \$ 17,861,871 \$ 19,876,534 Hospitalization \$ 2,454,187 \$ 2,350,931 \$ 2,287,772 \$ 3,004,06 Prescription 514,745 491,603 477,379 621,568 Dental 126,605 116,655 106,949 150,049 Vision Care 19,365 19,139 16,957 24,166 Public Employees Retire System 2,622,038 2,461,365 2,475,491 2,463,763 Fica-Medicare 257,439 247,207 249,014 242,624 Workers' Compensation 191,863 487,261 863,771 915,075 Life Insurance 10,027 9,553 9,187 13,282 Unemployment Compensation 11,888 1,052 21,941 12,500 Clothing Allowance 12,440 2,943 4,14 12,500 Clothing Maintenance 87,363 103,489 93,260 73,053 Tool Insurance 87,499 9,569 10,50 73,053 Tool Employment Compensat	Bonus Incentive		200		200		39,200		_
Breenfits Frescription \$ 2,454,187 \$ 2,350,943 \$ 2,287,772 \$ 3,004,056 Prescription 514,748 491,603 477,379 521,668 Dental 126,605 111,665 10,605 10,703 2,401,66 Vision Care 19,306 19,139 1,695 2,403,60 Public Employees Retire System 2,622,038 2,461,365 2,475,491 2,403,60 Fica-Medicare 257,439 247,207 249,014 242,524 Workers' Compensation 191,863 487,261 863,771 915,005 Life Insurance 10,027 9,553 9,187 13,282 Unemployment Compensation 11,888 1,092 2,1941 12,200 Clothing Allowance 12,401 7,875 9,350 7,305 Clothing Allowance 2,243,332 10,3485 9,350 7,305 Clothing Allowance 8,736 10,3485 9,350 7,305 Clothing Allowance 8,873 10,3485 9,350 7,305	Overtime		2,224,861		2,105,716		2,703,447		2,503,821
Hospitalization \$ 2,454,187 \$ 2,350,931 \$ 2,287,772 \$ 3,004,506 Prescription 514,745 491,603 477,379 621,568 Dental 126,605 116,655 100,940 150,049 Vision Care 19,365 19,139 16,957 24,196 Public Employees Retire System 2,622,038 2,461,365 2,475,491 2,463,763 Fica-Medicare 257,439 247,207 249,014 242,542 Workers' Compensation 191,863 487,261 863,771 915,075 Life Insurance 10,027 9,553 9,916 13,282 Unemployment Compensation 11,888 1,052 21,941 126,033 Clothing Allowance 12,441 2,940 4,140 126,035 Clothing Maintenance 87,365 103,485 93,260 7,305 Tool Insurance 12,441 2,949,066 6,615,353 7,647,269 Clothing Allowance 4,442 3,00 3,00 3,00 3,00 3,00 3,00<		\$	18,440,927	\$	17,754,457	\$	17,861,871	\$	19,876,534
Prescription 514,745 491,603 477,379 621,568 Dental 126,605 116,655 106,940 150,049 Vision Care 19,365 19,139 16,957 24,106 Public Employees Retire System 2,622,038 2,461,365 2,475,491 24,63,763 Fica-Medicare 257,439 247,207 249,014 242,524 Worker's Compensation 191,863 487,261 863,771 915,075 Life Insurance 10,027 9,553 9,187 13,282 Unemployment Compensation 11,888 1,052 21,941 126,735 Clothing Allowance 124,411 2,940 4,140 126,735 Clothing Maintenance 87,352 103,485 93,260 7,305 Tool Insurance 87,352 103,485 93,260 7,305 Tool Insurance 87,352 103,485 93,260 7,307 Tool Insurance 87,352 103,485 93,260 7,307 Tool State Tailling Supplies 9									
Dental 126,605 116,655 106,940 150,040 Vision Care 19,365 19,139 16,957 24,196 Public Employees Retire System 2,622,038 2,461,365 2,475,491 24,63,763 Fica-Medicare 257,439 247,207 249,014 242,524 Workers' Compensation 191,863 487,261 863,771 915,075 Life Insurance 10,027 9,553 9,187 13,282 Unemployment Compensation 11,888 1,052 21,941 12,500 Clothing Allowance 124,401 2,940 4,140 126,735 Tool Insurance 87,365 13,855 9,500 -6 Clothing Maintenance 87,365 13,855 9,500 -7 Tavel \$ 4,000 \$ 6,299,66 \$ 6,615,353 7,647,269 Tavel \$ 4,000 \$ 9,000 \$ 13,500 Tavel \$ 4,000 \$ 10,000 \$ 13,500 Other Training Supplies \$ 6,75 \$ 2,000 \$ 2,000	Hospitalization	\$	2,454,187	\$	2,350,931	\$	2,287,772	\$	3,004,506
Vision Care 19,365 19,139 16,957 24,196 Public Employees Retire System 2,622,038 2,461,365 2,475,491 2,463,763 Fica-Medicare 257,439 247,207 249,014 242,524 Workers' Compensation 191,863 487,261 863,771 915,075 Life Insurance 10,027 9,553 9,187 13,282 Unemployment Compensation 11,888 1,052 21,941 12,500 Clothing Allowance 12,440 2,943 4,140 126,735 Tool Insurance 12,400 7,875 9,500 -7,305 Clothing Maintenance 87,365 103,485 93,260 73,053 Tool Insurance 87,365 103,485 93,260 73,053 Tool Insurance 87,365 103,485 93,260 73,053 Tool Tool Insurance 87,365 103,485 93,260 73,053 Tool Tool Insurance 88,365 103,985 93,260 73,053 Tool Tool Tool Insurance 1	Prescription		514,745		491,603		477,379		621,568
Public Employees Retire System 2,622,038 2,461,365 2,475,491 2,463,762 Fica-Medicare 257,439 247,277 249,014 242,542 Workers' Compensation 191,863 487,261 863,771 915,075 Life Insurance 10,027 9,553 9,187 13,282 Unemployment Compensation 11,888 1,052 21,941 126,703 Clothing Allowance 124,410 2,943 4,140 126,735 Tool Insurance 12,400 7,875 9,500 -7,305 Clothing Maintenance 87,365 103,485 93,260 7,305 Clothing Maintenance 87,365 103,485 93,260 7,305 Tool Insurance 88,566 82,996 8,51,353 8,161,353 8,161,353 8,161,353 8,161,3	Dental		126,605		116,655		106,940		150,049
Fica-Medicare 257,439 247,207 249,014 242,542 Workers' Compensation 191,863 487,261 863,771 915,075 Life Insurance 10,027 9,553 9,187 13,282 Unemployment Compensation 11,888 1,052 21,941 12,600 Clothing Allowance 12,440 2,940 4,140 126,735 Tool Insurance 87,365 103,485 93,260 7,305 Clothing Maintenance 87,365 103,485 93,260 7,305 Clothing Maintenance 87,365 103,485 93,260 7,647,269 White Training Maintenance 87,365 103,485 93,260 7,647,269 White Training & Professional Dues \$ 4,979 \$ 10,873 13,500 13,500 Tavel \$ 4,979 \$ 2,946 10,873 8,150 10,000 10,000 10,000 10,000 10,000 10,000 10,000 10,000 10,000 10,000 10,000 10,000 10,000 10,000	Vision Care		19,365		19,139		16,957		24,196
Workers' Compensation 191,863 487,261 863,771 915,072 Life Insurance 10,027 9,553 9,187 13,282 Unemployment Compensation 11,888 1,052 21,941 12,500 Clothing Allowance 124,410 2,940 4,140 126,735 Tool Insurance 12,400 7,875 9,500 Clothing Maintenance 87,365 103,485 93,200 73,053 Clothing Maintenance 87,365 103,485 93,200 73,053 Tool Insurance 88,765 10,895 10,895 10,897 10,897 Tavel 4,749 5 5 10,893 10,000 10,000 Professional Dues	Public Employees Retire System		2,622,038		2,461,365		2,475,491		2,463,763
Life Insurance 10,027 9,553 9,187 13,282 Unemployment Compensation 11,888 1,052 21,941 12,500 Clothing Allowance 124,410 2,940 4,140 126,735 Tool Insurance 87,365 103,485 9,500 73,053 Clothing Maintenance 87,365 103,485 93,260 73,053 Other Training Suplies \$4,797 \$6,299,066 6,615,335 7,647,269 Tuition & Registration Fees 859 \$10,873 13,500 10,000 10,000 10,000 10,000 10,000 10,000 10,000 10,000 10,000 6,512 10,000	Fica-Medicare		257,439		247,207		249,014		242,542
Unemployment Compensation 11,888 1,052 21,941 12,500 Clothing Allowance 124,410 2,940 4,140 126,735 Tool Insurance 12,440 7,875 9,500 73,053 Clothing Maintenance 87,365 103,485 93,260 73,053 Total Clothing Maintenance 87,365 80,299,066 813,500 Total Clothing Maintenance 889	Workers' Compensation		191,863		487,261		863,771		915,075
Clothing Allowance 124,410 2,940 4,140 126,735 Tool Insurance 12,400 7,875 9,500 -73,053 Clothing Maintenance 87,365 103,485 93,260 73,053 S 6,432,332 6,299,066 6,615,353 7,647,269 Other Training & Professional Dues Travel 4,797 5 10,873 8,150 Other Training Supplies - 3,000 10,000 10,000 Professional Dues & Subscript 61,891 62,615 60,606 65,212 Brokered Gas Supply 43,087 60,895 107,953 152,000 Sewer-Other 31,553 48,113 45,222 41,600 Water 13,282 252,074 483,551 400,000 Water 13,282 20,356 19,732 20,000 Gas 37,200 47,743 69,893 102,000 Electricity - Other 1,285,884 1,266,197 1,487,476 2,055,750 Steam 44,365	Life Insurance		10,027		9,553		9,187		13,282
Tool Insurance 12,400 7,875 9,500 — Clothing Maintenance 87,365 103,485 93,260 73,053 Cher Training & Professional Dues Travel \$ 4,797 \$ — \$ 10,873 \$ 13,500 Tuition & Registration Fees 859 — \$ 10,873 \$ 8,150 Other Training Supplies — 3,000 10,000 10,000 10,000 Professional Dues & Subscript 61,891 62,615 60,606 65,212 Brokered Gas Supply \$ 43,087 60,895 107,953 152,000 Sewer-Other 31,553 48,113 45,222 41,600 Water 13,282 252,074 483,551 400,000 Water 13,282 252,074 483,551 400,000 Gas 37,200 47,743 69,893 102,000 Electricity - Other 1,285,884 1,266,197 1,487,476 2,055,750 Steam 44,365 49,238 50,021 50,000	Unemployment Compensation		11,888		1,052		21,941		12,500
Clothing Maintenance 87,365 103,485 93,260 73,053 Other Training & Professional Dues 7,647,269 7,647,269 Travel \$ 4,797 \$ — \$ 10,873 \$ 13,500 Tuition & Registration Fees 859 — \$ 1,387 8,150 Other Training Supplies — 3,000 10,000 10,000 Professional Dues & Subscript 61,891 62,615 82,866 96,862 Utilities \$ 67,547 65,615 82,866 96,862 Brokered Gas Supply \$ 43,087 60,895 107,953 152,000 Sewer-Other 31,553 48,113 45,222 41,600 Water 13,282 25,2074 483,551 400,000 Water 37,200 47,743 69,893 102,000 Gas 37,200 47,743 69,893 102,000 Electricity - Other 1,285,884 1,266,197 1,487,476 2,055,750 Steam 44,365 49,238 50,021 50,000 <td>Clothing Allowance</td> <td></td> <td>124,410</td> <td></td> <td>2,940</td> <td></td> <td>4,140</td> <td></td> <td>126,735</td>	Clothing Allowance		124,410		2,940		4,140		126,735
Other Training & Professional Dues \$ 6,432,332 \$ 6,299,066 \$ 6,615,353 \$ 7,647,269 Travel \$ 4,797 \$ — \$ 10,873 \$ 13,500 Tuition & Registration Fees 859 — 1,387 8,150 Other Training Supplies — 3,000 10,000 10,000 Professional Dues & Subscript 61,891 62,615 60,606 65,212 Brokered Gas Supply \$ 43,087 \$ 65,615 \$ 107,953 \$ 152,000 Sewer-Other 31,553 48,113 45,222 41,600 Telephone 413,252 252,074 483,551 400,000 Water 13,282 20,356 19,732 20,000 Gas 37,200 47,743 69,893 102,000 Electricity - Other 1,285,884 1,266,197 1,487,476 2,055,750 Steam 44,365 49,238 50,021 50,000	Tool Insurance		12,400		7,875		9,500		_
Other Training & Professional Dues Travel \$ 4,797 \$ — \$ 10,873 \$ 13,500 Tuition & Registration Fees 859 — 1,387 8,150 Other Training Supplies — 3,000 10,000 10,000 Professional Dues & Subscript 61,891 62,615 60,606 65,212 \$ 67,547 \$ 65,615 \$ 82,866 \$ 96,862 Utilities Brokered Gas Supply \$ 43,087 \$ 60,895 \$ 107,953 \$ 152,000 Sewer-Other 31,553 48,113 45,222 41,600 Telephone 413,252 252,074 483,551 400,000 Water 13,282 20,356 19,732 20,000 Gas 37,200 47,743 69,893 102,000 Electricity - Other 1,285,884 1,266,197 1,487,476 2,055,750 Steam 44,365 49,238 50,021 50,000	Clothing Maintenance		87,365		103,485		93,260		73,053
Travel \$ 4,797 \$ — \$ 10,873 \$ 13,500 Tuition & Registration Fees 859 — 3,000 10,000 10,000 Professional Dues & Subscript 61,891 62,615 60,606 65,212 For Fraction of Experiments \$ 67,547 \$ 65,615 \$ 82,866 \$ 96,862 Utilities * 43,087 \$ 60,895 \$ 107,953 \$ 152,000 Sewer-Other 31,553 48,113 45,222 41,600 Telephone 413,252 252,074 483,551 400,000 Water 13,282 20,356 19,732 20,000 Gas 37,200 47,743 69,893 102,000 Electricity - Other 1,285,884 1,266,197 1,487,476 2,055,750 Steam 44,365 49,238 50,021 50,000		\$	6,432,332	\$	6,299,066	\$	6,615,353	\$	7,647,269
Tuition & Registration Fees 859 — 1,387 8,150 Other Training Supplies — 3,000 10,000 10,000 Professional Dues & Subscript 61,891 62,615 60,606 65,212 \$ 67,547 \$ 65,615 \$ 82,866 96,862 Utilities *** <td>Other Training & Professional Dues</td> <td></td> <td></td> <td></td> <td></td> <td></td> <td></td> <td></td> <td></td>	Other Training & Professional Dues								
Other Training Supplies — 3,000 10,000 10,000 Professional Dues & Subscript 61,891 62,615 60,606 65,212 \$ 67,547 \$ 65,615 \$ 82,866 96,862 Utilities Brokered Gas Supply \$ 43,087 \$ 60,895 \$ 107,953 \$ 152,000 Sewer-Other 31,553 48,113 45,222 41,600 Telephone 413,252 252,074 483,551 400,000 Water 13,282 20,356 19,732 20,000 Gas 37,200 47,743 69,893 102,000 Electricity - Other 1,285,884 1,266,197 1,487,476 2,055,750 Steam 44,365 49,238 50,021 50,000	Travel	\$	4,797	\$	_	\$	10,873	\$	
Professional Dues & Subscript 61,891 62,615 60,606 65,212 Vtilities Brokered Gas Supply \$ 43,087 \$ 60,895 \$ 107,953 \$ 152,000 Sewer-Other 31,553 48,113 45,222 41,600 Telephone 413,252 252,074 483,551 400,000 Water 13,282 20,356 19,732 20,000 Gas 37,200 47,743 69,893 102,000 Electricity - Other 1,285,884 1,266,197 1,487,476 2,055,750 Steam 44,365 49,238 50,021 50,000	Tuition & Registration Fees		859		_		1,387		8,150
Utilities \$ 67,547 \$ 65,615 \$ 82,866 \$ 96,862 Brokered Gas Supply \$ 43,087 \$ 60,895 \$ 107,953 \$ 152,000 Sewer-Other 31,553 48,113 45,222 41,600 Telephone 413,252 252,074 483,551 400,000 Water 13,282 20,356 19,732 20,000 Gas 37,200 47,743 69,893 102,000 Electricity - Other 1,285,884 1,266,197 1,487,476 2,055,750 Steam 44,365 49,238 50,021 50,000	Other Training Supplies		_		3,000		10,000		10,000
Utilities Brokered Gas Supply \$ 43,087 \$ 60,895 \$ 107,953 \$ 152,000 Sewer-Other 31,553 48,113 45,222 41,600 Telephone 413,252 252,074 483,551 400,000 Water 13,282 20,356 19,732 20,000 Gas 37,200 47,743 69,893 102,000 Electricity - Other 1,285,884 1,266,197 1,487,476 2,055,750 Steam 44,365 49,238 50,021 50,000	Professional Dues & Subscript		61,891		62,615		60,606		65,212
Brokered Gas Supply \$ 43,087 \$ 60,895 \$ 107,953 \$ 152,000 Sewer-Other 31,553 48,113 45,222 41,600 Telephone 413,252 252,074 483,551 400,000 Water 13,282 20,356 19,732 20,000 Gas 37,200 47,743 69,893 102,000 Electricity - Other 1,285,884 1,266,197 1,487,476 2,055,750 Steam 44,365 49,238 50,021 50,000		\$	67,547	\$	65,615	\$	82,866	\$	96,862
Sewer-Other 31,553 48,113 45,222 41,600 Telephone 413,252 252,074 483,551 400,000 Water 13,282 20,356 19,732 20,000 Gas 37,200 47,743 69,893 102,000 Electricity - Other 1,285,884 1,266,197 1,487,476 2,055,750 Steam 44,365 49,238 50,021 50,000		¢	/3 N87	¢	60 805	¢	107 053	¢	152,000
Telephone 413,252 252,074 483,551 400,000 Water 13,282 20,356 19,732 20,000 Gas 37,200 47,743 69,893 102,000 Electricity - Other 1,285,884 1,266,197 1,487,476 2,055,750 Steam 44,365 49,238 50,021 50,000		ų		J		Ą		Ų	
Water 13,282 20,356 19,732 20,000 Gas 37,200 47,743 69,893 102,000 Electricity - Other 1,285,884 1,266,197 1,487,476 2,055,750 Steam 44,365 49,238 50,021 50,000									
Gas 37,200 47,743 69,893 102,000 Electricity - Other 1,285,884 1,266,197 1,487,476 2,055,750 Steam 44,365 49,238 50,021 50,000									
Electricity - Other 1,285,884 1,266,197 1,487,476 2,055,750 Steam 44,365 49,238 50,021 50,000							•		
Steam 44,365 49,238 50,021 50,000									
	·								
	Steam	\$	1,868,621	\$	1,744,617	\$	2,263,848	\$	2,821,350

Major Enterprise Funds

399

CLEVELAND PUBLIC POWER

	2020 Actual	2021 Actual	2022 Unaudited	2023 Budget
Contractual Services	 	 	 	
Professional Services	\$ 3,868,626	\$ 1,468,333	\$ 3,456,254	\$ 2,102,753
Waste Disposal Fee - Ohio EPA	_	65	_	_
Program Promotion	31,698	66,649	64,369	69,667
Parking In City Facilities	1,870	1,980	1,760	1,980
Insurance And Official Bonds	17,947	_	_	_
Property Rental	282,509	265,377	262,896	323,790
Equipment Rental	23,900	30,000	_	30,000
Other Contractual	1,468,270	1,070,749	1,156,751	1,229,763
State Auditor Examination	28,000	31,000	12,571	31,000
Bank Service Fees	(16,097)	9,284	8,553	30,000
Credit Card Processing Fees	465,856	464,960	503,056	550,000
	\$ 6,172,580	\$ 3,408,397	\$ 5,466,209	\$ 4,368,953
Materials & Supplies				
Office Supplies	\$ 42,337	\$ 269	\$ _	\$ _
Postage	452,156	381,740	377,451	411,775
Computer Hardware	91,529	39,655	41,100	65,000
Computer Software	54,528	6,500	26,035	_
Fuel	125,000	_	50,000	125,000
Purchased Power	91,804,936	91,017,232	96,382,872	115,678,800
Power Transmission Costs	18,193,430	27,227,360	30,551,912	23,751,878
CapacityCharges	10,860,003	8,677,755	4,855,631	5,532,907
Clothing	130,000	6,000	53,621	106,000
Hardware & Small Tools	32,561	83,940	95,466	135,000
Small Equipment	22,207	_	11,327	20,000
Office Furniture & Equipment	196	_	7,140	4,000
Electrical Supplies	741,714	384,032	511,129	567,500
Hygiene And Cleaning Supplies	17,475	17,227	15,301	27,000
Other Supplies	146,930	82,923	35,366	35,868
Safety Equipment	211,886	166,365	173,086	181,500
Capital Improvement Inventory	4,021,436	5,629,179	5,397,213	4,954,523
Just In Time Office Supplies	4,353	5,577	5,461	10,000
Building Maintenance Supplies	21,435	_	_	_
Paving Material	3,000	_	4,905	5,000
Cement Sand & Gravel	_	180,300	178,726	200,000
	\$ 126,977,111	\$ 133,906,056	\$ 138,773,744	\$ 151,811,751
Maintenance	-	-	-	-
Maintenance Contracts	\$ 19,750	\$ _	\$ _	\$ _
Computer Hardware Maintenance	_	62,603	19,221	236,000
Computer Software Maintenance	340,677	304,342	371,079	522,465



		2020 Actual	2021 Actual	2022 Unaudited		2023 Budget
Maintenance Vehicles		406,057	512,368	393,501		468,500
Car Washes		28,100	_	_		_
Maintenance Utility Systems		178,184	12,615	116,992		1,000,000
Maintenance Misc. Equipment		62,006	_	30,218		78,000
Maintenance Building		330,050	349,252	282,677		400,000
	\$	1,364,822	\$ 1,241,179	\$ 1,213,689	\$	2,704,965
Claims, Refunds, Maintenance						
Judgments, Damages, & Claims	\$	8,402	\$ 72,004	\$ 33,157	\$	60,000
Indirect Cost		1,767,558	 1,801,679	1,801,680		1,744,949
	\$	1,775,960	\$ 1,873,683	\$ 1,834,837	\$	1,804,949
Interdepart Service Charges						
Charges From General Fund	\$	7,546	\$ 1,855	\$ _	\$	_
Charges From Telephone Exch		1,735,498	4,088,124	4,007,524		4,714,479
Charges From Utilities Admin		940,400	914,049	1,081,940		1,330,829
Charges From Fiscal Control		1,335,279	1,337,050	1,363,240		1,600,000
Charges From Radio Comm System		96,253	193,830	130,034		216,734
Charges From Water		433,695	427,294	430,499		440,730
Charges From W.P.C.		3,801	3,053	3,537		10,000
Charges From Print & Repro		33,365	39,827	41,386		56,050
Charges From M.V.M.		260,430	343,814	514,708		496,116
Charges From Waste Collection		48,103	 38,418	 27,993		45,000
	\$	4,894,370	\$ 7,387,315	\$ 7,600,861	\$	8,909,938
Capital Outlay						
Infrastructure	\$	_	\$ _	\$ _	\$	1,600,000
Professional Services		_	_	_		850,000
Building Betterments -Existing		_	_	_		200,000
Computer Software		_	_	_		140,000
Computer Hardware		_	_	_		60,000
Automobiles		_	_	_		209,931
Trucks		_	_	_		711,238
Other Equipment		_	_	_		828,831
Trans To Light&Power Cap Proj		9,759,500	 7,625,000	 4,655,936		
	\$	9,759,500	\$ 7,625,000	\$ 4,655,936	\$	4,600,000
Debt Service						
Professional Srvcs-Debt Srvc	\$	60,800	\$ 51,000	\$ 51,600	\$	70,000
Principal		4,752,500	9,104,117	9,551,761		9,960,000
Interest	_	7,031,387	 6,771,362	 6,289,917	_	5,922,016
	<u>\$</u>	11,844,686	\$ 15,926,479	\$ 15,893,278	\$	15,952,016
	\$	189,598,456	\$ 197,231,864	\$ 202,262,490	\$	220,594,587

401

CLEVELAND PUBLIC POWER

Revenues

	 2020 Actual	 2021 Actual	 2022 Unaudited	 2023 Budget
Charges For Services	\$ 188,023,694	\$ 198,247,568	\$ 191,503,933	\$ 213,814,583
Licenses & Permits	30,804	4,335	5,276	_
Miscellaneous	176,079	1,049,873	11,728	130,000
Other Tax	5,790,909	5,951,222	5,935,131	6,000,000
Interest Earnings/Investment Income	149,980	24,929	636,360	650,000
Non Operating Other/Other	(5,101,130)	(5,244,286)	(5,236,193)	_
	\$ 189,070,335	\$ 200,033,640	\$ 192,856,235	\$ 220,594,583

ľ	No. of Employees			Salary S	chedule
Budget 2022	December 2022	Budget 2023	Position	Minimum	Maximum
			ADMINISTRATORS & OFFICIALS		
1	1	1	Administrator of Engineering and Planning	31,200.00	132,501.9
2	1	1	Assistant Commissioner of Cleveland Public Power	31,200.00	143,955.8
5	2	2	Assistant Supt. Of Electric Transmission and Distribution	31,200.00	100,089.0
1	1	1	Chief Supt. of Electric Transmission and Distribution	50,000.00	122,637.1
1	1	1	Commissioner of Cleveland Public Power	45,201.46	202,752.8
1	1	1	Customer Support Center Manager	65,000.00	112,640.5
1	0	0	Deputy Commissioner of Cleveland Public Power	46,224.91	152,740.5
3	2	2	Supt. of Electrical Transmission and Distribution	50,000.00	116,972.0
15	9	9	_		
			ADMINISTRATIVE SUPPORT		
1	0	0	Chief Clerk	31,200.00	58,873.9
22	14	14	Customer Service Representative - Call Center	15.92	21.0
0	2	2	Customer Account Associate Billing Services	16.65	21.6
0	6	6	Customer Account Associate Credit & Collections	15.00	21.6
2	2	2	Principal Clerk	17.01	27.5
1	1	1	Senior Clerk	15.61	19.2
26	25	25	_		
			PROFESSIONALS		
6	6	6	Administrative Manager	31,200.00	154,629.4
1	1	1	Administrative Officer	31,200.00	63,579.7
7	6	6	Assistant Administrator	31,200.00	90,644.8



No. of Employees				Salary Schedule			
Budget 2022	December 2022	Budget 2023	Position	Minimum	Maximum		
1	1	1	Assistant Manager of Marketing	31,200.00	86,215.32		
2	2	2	Associate Engineer	24.04	47.78		
5	4	4	Chief Electric Transmission Operator	42.89	43.74		
6	3	3	Consulting Engineer	36,000.00	104,888.34		
1	1	1	Energy Marketing Manager	31,200.00	131,444.96		
1	0	0	Electric Transmission SCADA Engineer	31,200.00	115,184.63		
2	1	1	GIS Technician	31,200.00	56,587.73		
7	5	5	Project Coordinator	31,200.00	99,702.63		
1	1	1	Transmissions Operations Manager	31,200.00	117,900.21		
1	1	1	Unit Supervisor	26.48	27.01		
41	32	32					
			SKILLED CRAFT				
2	0	0	Apprentice Cable Splicer I	27.61	29.74		
0	2	2	Apprentice Cable Splicer II	27.61	29.74		
2	0	0	Apprentice Cable Splicer IV	27.61	29.74		
7	0	0	Apprentice Lineman	27.81	29.96		
2	4	4	Apprentice Lineman II	27.81	29.96		
4	2	2	Apprentice Lineman III	27.81	29.96		
4	6	6	Apprentice Lineman IV	27.81	29.96		
2	1	1	Cement Finisher	44.60	55.75		
1	1	1	Cement Finisher Foreman	45.85	57.00		
2	2	2	Construction Equipment Operator Group A	48.42	60.53		
4	4	4	Electric Transmission and Distribution Inspector	36.13	42.17		
8	8	8	Electrical Worker	50.90	63.63		
1	1	1	Electrical Worker Foreman	52.15	64.88		
7	6	6	Heavy Duty Technician	24.14	29.42		
1	1	1	Heavy Duty Technician Unit Leader	32.39	36.51		
4	2	2	Line Clearance Man	26.84	29.56		
6	4	4	Line Foreman	38.73	44.81		
7	4	4	Lineman Leader	40.49	43.38		
5	3	3	Low Tension Lineman	32.02	33.29		
1	0	0	Low Tension Lineman Apprentice	27.27	28.91		
0	1	1	Low Tension Lineman Apprentice II	27.27	28.91		
1	1	1	Painter	36.85	46.06		
21	12	12	Senior Lineman	39.30	42.17		
12	6	6	Trouble Line Worker	37.36	43.41		
104	71	71	=				



DI	No. of Employees	D		Salary Schedule			
Budget 2022	December 2022	Budget 2023	Position	Minimum	Maximum		
			SERVICE & MAINTENANCE				
1	1	1	Cable Foreman	41.90	44.81		
6	2	2	Cable Splicer Helper II	27.76	28.97		
6	5	5	Custodial Worker	17.89	21.33		
1	1	1	Electric Meter Industrial Installer	34.19	35.51		
2	2	2	Electric Meter Instrument Specialist and General Tester	34.57	35.90		
2	2	2	Electric Meter Service Foreman	38.73	40.14		
3	1	1	Electric Meter Service Installer I	31.85	33.75		
6	5	5	Electric Meter Service Installer II	29.68	30.90		
2	0	0	Electric Meter Apprentice 1st	26.68	29.29		
2	2	2	Electric Meter Apprentice 2nd	26.68	29.29		
1	0	0	Gas Turbine Mechanic	31.85	33.75		
1	1	1	General Construction Unit Leader	37.10	39.10		
9	3	3	Intern Apprentice	16.91	17.25		
1	0	0	Instrumentation Tech I	23.72	25.18		
16	12	12	Line Helper Driver	22.03	28.97		
15	4	4	Line Helper Driver II	22.03	28.97		
4	3	3	Line Switchman	41.42	44.31		
6	5	5	Municipal Service Laborer	18.82	20.82		
6	5	5	Senior Cable Splicer	36.13	42.17		
1	1	1	Transformer Repair Foreman	37.97	42.52		
3	1	1	Underground Conduit Foreman	38.73	44.81		
94	56	56	_				
			<u>TECHNICIANS</u>				
5	5	5	Dispatcher Electric System Operator	33.23	34.53		
4	2	2	Meter Reader	15.61	17.68		
1	1	1	Senior Draftsman	15.61	23.00		
10	8	8	_				
		89	VACANT FULL TIME				
290	201	290	TOTAL FULL TIME				
		3	VACANT TRAINEES				
15	12	15	TOTAL TRAINEES				



Dennis D Kramer, Interim Director

Mission Statement

To create a competitive airport of choice by providing an authentic, safe travel experience that exceeds our passengers' expectations and builds the trust of our partners, our people and our stakeholders.

The Department of Port Control is responsible for the administration and control of all activities at Cleveland Hopkins International and Burke Lakefront Airports as well as the use of City owned land along Lake Erie and the Cuyahoga River.

Included in this responsibility are the planning, development and maintenance of airfields, terminal complexes and all related facilities. The DPC manages the day-to-day operations at both airports; accepts and supervises the expenditure of grants from the state and federal agencies. It sets and collects landing fees, rentals, concession fees, and other airport related charges. The Department represents the City in negotiations for the airport related contracts. Additionally, the Department is responsible for providing safe, efficient, friendly, and professional service to the traveling public and other airport users.

The primary objectives of the Division of Cleveland Hopkins International and Burke Lakefront Airports will be to maintain the airfields, terminals, and other structures for the safety and comfort of the traveling public and other airport users, while keeping the cost increase at or below the rate of inflation. Planned capital improvements will allow for improved safety and increased capacity of the airfields. Promotional and air service programs will be continued to improve public awareness of airports' functions; environmental programs will be implemented to permit the greatest use of the airfields at the least discomfort to the surrounding residents.

PROGRAM NAME:ADMINISTRATION AND PERFORMANCE MANAGEMENT

OBJECTIVES: To provide administrative support to all divisions of the Department.

ACTIVITIES: Oversee human resources, safety & risk management, organizational

development, performance management, and administrative services.

PROGRAM NAME:BUSINESS DEVELOPMENT & MANAGEMENT

OBJECTIVES: To provide business development and management services to Department

tenants and service providers.

ACTIVITIES: Oversee concession contracts, property leases, property development

projects, ground transportation, and inventory control.

PROGRAM NAME:BURKE LAKEFRONT AIRPORT-OPERATIONS

OBJECTIVES: To maintain a safe and efficient airfield and facilities.

ACTIVITIES: Oversee the daily operations of Burke Lakefront Airport, including airfield

operations, facilities maintenance, and custodial and Airport Rescue Fire

Fighting.

PROGRAM NAME:CLEVELAND HOPKINS INTERNATIONAL AIRPORT-**OPERATIONS**

OBJECTIVES: To maintain a safe and efficient airfield and facilities.

ACTIVITIES: Oversee the daily operations of the Cleveland Hopkins International

Airport, including airfield operations, grounds maintenance, building maintenance, custodial services, utilities management, airport security, vehicle maintenance, and Airport Rescue Fire Fighting.

PROGRAM NAME:DIRECTOR'S OFFICE

OBJECTIVES: To provide general oversight and direction to the Department.

ACTIVITIES: Oversee legislative and corporate affairs, disadvantage/minority/female

business development, and legal support.

PROGRAM NAME:PLANNING AND ENGINEERING

OBJECTIVES: To provide oversight of all construction and environmental projects at the

Airports.

ACTIVITIES: Oversee capital planning, engineering, construction. real estate.

environmental and noise abatement activities.

PROGRAM NAME:FINANCE AND PROCUREMENT

OBJECTIVES: To provide financial management and procurement support services to all

divisions of the Department.

Oversee accounting, budgeting, auditing, financial analysis/reporting, and ACTIVITIES:

procurement activities.

PROGRAM NAME:INFORMATION TECHNOLOGY SERVICES

To provide information technology support services to airport users and OBJECTIVES:

Department employees.

ACTIVITIES: Oversee network planning, design, installation and maintenance as well as

software systems installation, maintenance, and integration.

PROGRAM NAME:MARKETING AND AIR SERVICE DEVELOPMENT

OBJECTIVES: To provide marketing, public relations, and air service development services

to the public and Departmental employees.

ACTIVITIES: Oversee advertising, public relations, community relations, air service

development, and airport terminal support services.

PROGRAM NAME:PLANNING

OBJECTIVES: To provide for the future developments of the Airport system.

ACTIVITIES: To mange the strategic direction of the Airport development and identify the

> infrastructure needed to satisfy customer needs; managing environmental compatibility, and monitoring and implementing applicable federal and state environmental incentives; and managing digital information needs and

identify infrastructure needed to maintain effective e-commerce.



		Historic Data						
	Output Metric	2020	2021	2022				
1	Customers – Total passengers	4,122,517	7,283,896	9,000,000				

407

AIRPORT GENERAL OPERATIONS

Expenditures

		2020 Actual		2021 Actual		2022 Unaudited		2023 Budget
Salaries and Wages								
Full Time Permanent	\$	20,435,755	\$	19,637,154	\$	18,122,661	\$	25,516,581
Seasonal		871,701		653,496		413,369		700,000
Military Leave		4,439		7,842		3,060		_
Part-Time Permanent		226,169		125,125		98,823		225,996
Longevity		122,850		116,100		103,550		107,600
Wage Settlements		11,984		313		_		_
Vacation Conversion		_		125,528		_		_
Separation Payments		413,828		362,424		306,108		368,118
Bonus Incentive		1,600		1,186		139,500		_
Overtime		1,588,336		2,480,703		3,080,284		2,300,000
	\$	23,676,661	\$	23,509,871	\$	22,267,357	\$	29,218,295
Benefits								
Hospitalization	\$	3,654,258	\$	3,236,282	\$	2,987,316	\$	3,427,623
Prescription		769,101		675,054		625,492		999,734
Dental		192,780		168,320		147,606		252,341
Vision Care		29,111		27,218		23,421		39,320
Public Employees Retire System		3,351,493		3,282,902		3,048,552		4,046,545
Fica-Medicare		332,393		330,922		312,428		407,375
Workers' Compensation		249,590		461,698		517,139		488,772
Life Insurance		15,460		13,997		12,908		21,405
Unemployment Compensation		157,787		49,315		104,002		_
Clothing Allowance		139,950		127,212		129,548		173,985
Tool Insurance		11,150		11,150		9,150		_
Clothing Maintenance		50,500		43,850		38,775		69,625
	\$	8,953,573	\$	8,427,920	\$	7,956,337	\$	9,926,725
Other Training & Professional Dues	ė	93	Ļ	4 226	۲	71 077	۲	02.750
Travel	\$		\$		\$	71,877	\$	93,750
Tuition & Registration Fees		2,774		7,450		63,022		137,176
Other Training Supplies		2,560		140 525		126 100		194 720
Professional Dues & Subscript	\$	121,702 127,129	_	140,525 1 52,311	_	126,109	_	184,739
Utilities	ş	127,129	Þ	132,311	Þ	261,008	Þ	415,665
Brokered Gas Supply	\$	282,414	\$	308,800	\$	623,436	\$	422,997
Water		720,380		884,160		1,276,748		1,199,624
Gas		169,465		378,795		228,919		250,206
Electricity - Cpp		275,730		268,028		250,337		317,048
Electricity - Other		3,558,723		3,443,591		3,847,847		5,517,650
	\$	5,006,711	\$	5,283,375	\$	6,227,287	\$	7,707,525



	 2020 Actual			 2022 Unaudited	2023 Budget	
Contractual Services						
Professional Services	\$ 2,278,326	\$	2,909,592	\$ 4,593,067	\$	6,039,000
Travel- Non-Training	_		3,115	_		_
Waste Disposal	57,445		55,000	570,000		_
Advertising And Public Notice	_		785	795		2,000
Program Promotion	32,700		_	_		25,000
Participation Fee	8,487		13,542	14,826		_
Parking In City Facilities	2,074		1,738	2,792		4,000
Insurance And Official Bonds	1,186,710		1,347,328	1,500,461		1,650,000
Taxes	4,362,907		4,356,671	4,400,852		4,950,997
Parking Tax	1,820,767		1,125,808	2,451,346		2,443,917
Equipment Rental	_		24,850	163,962		75,000
Other Contractual	5,617,667		3,952,774	9,249,345		11,328,417
State Auditor Examination	36,000		35,000	13,179		40,000
Transfer To Other Airport Fnd	8,000,000		12,000,000	12,000,000		12,000,000
Customized	229,165		_	_		_
Bank Service Fees	7,111		10,874	20,752		18,000
Credit Card Processing Fees	8,603		14,336	14,764		20,000
	\$ 23,647,962	\$	25,851,413	\$ 34,996,140	\$	38,596,331
Materials & Supplies						
Postage	\$ 1,896	\$	2,861	\$ 2,015	\$	4,000
Computer Hardware	108,461		26,352	53,624		91,000
Computer Software	_		10,840	94,408		71,000
Chemical	1,701,822		886,939	1,808,240		2,030,000
Clothing	27,278		_	4,845		100,800
Hardware & Small Tools	43,301		400	30,602		35,000
Boilers, Heaters & Cool Equip	187,000		_	101,228		50,000
Seed, Fertilizer & Herbicide	_		5,000	30,000		35,000
Small Equipment	20,000		10,387	70,389		35,000
Office Furniture & Equipment	2,469		4,260	20,882		52,262
Electrical Supplies	22,000		15,000	948,462		1,005,000
Fence, Posts & Bars	50,000		400,000	20,132		50,000
Hygiene And Cleaning Supplies	410,278		451,630	332,285		351,875
Medical Supplies	39,899		71,950	59,256		80,000
Food	29,265		29,337	36,929		7,550
Other Supplies	696,000		875,691	1,012,912		1,262,700
Safety Equipment	73,760		76,255	117,744		99,519
Special Events Supplies	119		_	100		5,000

Major Enterprise Funds

409

AIRPORT GENERAL OPERATIONS

		2020 Actual		2021 Actual		2022 Unaudited		2023 Budget
Just In Time Office Supplies		15,239		21,769		25,144		25,000
Building Maintenance Supplies		225,520		203,213		10,959		36,250
Cement Sand & Gravel		59,906		29,917		109,033		51,500
Misc Maintenance Supplies		39,900		29,917		109,033		50,000
wise maintenance supplies	\$	3,714,212	\$	3,121,800	\$	4,889,190	\$	5,528,456
Maintenance	Ş	3,7 14,212	Ą	3,121,000	ş	4,007,170	ş	3,320,430
Computer Hardware Maintenance	\$	247,805	\$	75,546	\$	77,475	\$	82,000
Computer Software Maintenance		680,645		758,147		1,029,113		1,140,774
Maintenance Machinery & Tools		1,748,319		1,534,443		592,598		865,500
Maintenance Fire Apparatus		7,957		13,000		13,500		14,500
Maintenance Vehicles		528,769		394,388		678,956		605,500
Maintenance Utility Systems		78,369		6,043		_		_
Maintenance Misc. Equipment		963,465		861,786		1,012,382		1,050,000
Maintenance Building		10,164		13,026		15,470		1,500
-	\$	4,265,492	\$	3,656,378	\$	3,419,494	\$	3,759,774
Claims, Refunds, Maintenance								
Judgments, Damages, & Claims	\$	267,465	\$	249,333	\$	115,012	\$	450,000
Indirect Cost		3,219,380		3,219,380		3,219,380		3,219,380
	\$	3,486,845	\$	3,468,713	\$	3,334,392	\$	3,669,380
Interdepart Service Charges								
Charges From General Fund	\$	8,279,694	\$	7,522,952	\$	8,008,749	\$	8,007,492
Charges From Telephone Exch		1,076,251		1,657,897		910,391		1,250,000
Charges From Utilities Admin		2,088		2,451		2,105		2,088
Charges From Radio Comm System		267,578		483,811		344,526		500,000
Charges From W.P.C.		_		_		_		2,000
Charges From Print & Repro		54,671		55,419		60,506		75,000
Charges From Central Storeroom		3,303		2,652		3,112		2,000
Charges From M.V.M.		(219)		40,811		47,537		35,000
Charges From Division Of Maint		13,923		_		40,000		40,000
Charges From Waste Collection		54,656		82,945		77,902		86,000
	\$	9,751,945	\$	9,848,938	\$	9,494,828	\$	9,999,580
Capital Outlay								
Transfer To Airports Cap Proj	\$	729,465	<u></u>		\$	1,850,000	\$ -	2,000,000
Debt Service	\$	729,465	\$	_	\$	1,850,000	\$	2,000,000
Principal Principal	\$	44,093,000	\$	44,559,732	\$	43,498,864	\$	45,760,000
Interest	7	21,864,616	7	21,145,060	4	19,066,204	7	17,058,848
	\$	65,957,616	\$	65,704,792	\$	62,565,068	\$	62,818,848
	\$	149,317,612	\$	149,025,510	\$	157,261,100	\$	173,640,579
	_	115,517,012	<u>-</u>	,023,3.10	<u></u>	,_0.,.00	_	., 5,5 10,57

Major Enterprise Funds



AIRPORT GENERAL OPERATIONS

Revenues

	2020 Actual			2021 Actual	 2022 Unaudited	2023 Budget	
Charges For Services	\$	108,505,821	\$	131,347,359	\$ 120,201,342	\$	143,894,882
Fines, Forfeitures & Settlements		4,422		1,100	140		_
Grant Revenue		41,766,744		20,306,626	16,919,386		8,545,700
Miscellaneous		10,694,998		15,363,951	16,997,719		19,200,000
Sale Of City Assets		_		399,611	_		_
Interest Earnings/Investment Income		585,892		76,417	2,047,572		2,000,000
Non Operating Other/Other		86,381		240	_		_
	\$	161,644,259	\$	167,495,303	\$ 156,166,159	\$	173,640,582

	No. of Employees Budget December			Salary Schedule			
2022	2022	Budget 2023	Position	Minimum	Maximum		
			ADMINISTRATORS & OFFICIALS				
1	0	0	Administrator of Engineering and Planning	31,200.00	132,501.95		
5	4	4	Administration Bureau Manager	40,314.82	155,504.25		
2	2	2	Asst. Manager Appl Dev/Technical Support	46,224.91	146,984.67		
1	1	1	Commissioner of Cleve. Hopkins Int. Airport	40,314.92	173,874.06		
2	1	1	Deputy Comm. of Cleve. Hopkins Int. Airport	31,200.00	114,691.24		
1	1	1	Director of Port Control	100,000.00	375,000.00		
1	1	1	General Manager of Administrative Services	31,200.00	110,567.26		
1	1	1	HR Fiscal Administrator	31,200.00	74,899.14		
14	11	11	_				
			ADMINISTRATIVE SUPPORT				
1	1	1	Chief Clerk	31,200.00	58,873.98		
3	3	3	Principal Clerk	17.01	27.55		
1	1	1	Private Secretary	19.49	24.59		
1	1	1	Private Secretary to the Director	31,200.00	54,653.05		
1	1	1	Head Storekeeper	20.72	26.74		
1	1	1	Network/Data Center Operations Manager	55,000.00	125,556.68		
2	2	2	Stock Clerk	15.61	21.15		
2	2	2	Storekeeper	19.33	24.09		
12	12	12	_				



	No. of Employees			Salary Schedule			
Budget 2022	December 2022	Budget 2023	Position	Minimum	Maximum		
			<u>PROFESSIONALS</u>				
1	1	1	Accountant III	17.96	28.54		
4	3	3	Accountant IV	31,200.00	69,967.46		
13	11	11	Administrative Manager	31,200.00	154,629.45		
3	2	2	Administrative Officer	31,200.00	63,579.75		
1	0	0	Airport Chief Engineer	31,200.00	132,501.95		
1	1	1	Airport Comptroller	31,200.00	104,982.68		
5	5	5	Airport Maintenance Manager	31,200.00	110,567.48		
6	7	7	Airport Maintenance Superintendent	31,200.00	74,342.74		
3	2	2	Airport Maintenance Supervisor	31,200.00	71,639.35		
1	1	1	Airport Operations/ Sec Manager	31,200.00	105,232.03		
1	1	1	Airport Planning Envir. Officer	31,200.00	104,982.68		
1	0	0	Airport Safety Manager	31,200.00	108,067.64		
1	1	1	Air Trade Development Manager	31,200.00	122,307.89		
3	4	4	Assistant Administrator	31,200.00	90,644.85		
2	1	1	Assistant Director of Law I (S)	31,200.00	126,573.85		
0	1	1	Assistant Director of Law II	31,500.00	135,168.61		
1	0	0	Assistant Airport Safety Chief/Training	31,200.00	70,234.84		
1	1	1	Chief Civil Engineer	31,200.00	99,604.81		
1	0	0	Chief Eng & Constr Inspector	29.77	31.77		
1	0	0	Chief Systems Analyst	31,200.00	115,184.63		
1	0	0	Chief Training Officer	31,200.00	83,376.71		
2	0	0	Consulting Engineer	36,000.00	104,888.34		
1	1	1	Contract Compliance Officer	31,200.00	83,376.71		
2	2	2	Fiscal Manager	31,200.00	104,654.90		
1	0	0	Labor Relations Officer	31,200.00	91,261.11		
2	2	2	Network Analyst II	31,200.00	115,032.28		
2	2	2	Personnel Administrator	31,200.00	91,088.49		
21	18	18	Project Coordinator	31,200.00	99,702.63		
1	1	1	Project Director	31,200.00	88,646.98		
1	1	1	Safety Programs Officer 1	31,200.00	80,063.60		
2	2	2	Super Admin Services-Data	31,200.00	62,770.08		
1	0	0	Sr. Graphic Designer	40,000.00	79,980.75		
2	0	0	Systems Analyst	31,200.00	70,429.91		
1	1	1	Warehouse Inventory Manager	31,200.00	88,646.98		
90	72	72	_				



	No. of Employees	D.,,,d4		Salary Schedule			
Budget 2022	December 2022	Budget 2023	Position	Minimum	Maximum		
			SKILLED CRAFT				
2	2	2	Carpenter	45.20	56.50		
8	8	8	Electrical Worker	50.90	63.63		
1	1	1	Electrical Worker Foreman	52.15	64.88		
11	9	9	Heavy Duty Mechanic	24.14	29.42		
2	2	2	Heavy Duty Unit Leader	32.39	36.51		
3	2	2	Painter	36.85	46.06		
1	1	1	Painter Foreman	38.10	47.31		
2	2	2	Plumber	52.38	65.47		
30	27	27	_				
			SERVICE & MAINTENANCE				
16	9	9	Airport Field Foreman	23.77	25.77		
64	39	39	Airport Maintenance Man	21.50	21.93		
1	1	1	Building Stationary Engineer	22.14	35.14		
51	47	47	Custodial Worker	17.89	21.33		
7	5	5	Custodial Worker Supervisor	22.04	24.04		
1	1	1	Supt Vehicle Admin Services	31,200.00	83,376.71		
4	2	2	Window Washer	17.89	23.99		
144	104	104	_				
			<u>TECHNICIANS</u>				
4	5	5	Airport Term Operations Agent	16.24	20.48		
17	5	5	Airport Operations Agent I	19.87	24.35		
8	8	8	Airport Operations Agent II	24.97	28.66		
6	4	4	Airport Operations Agent III	31,200.00	66,756.52		
3	3	3	Airport Operations Superintendent	53,682.00	122,622.22		
12	10	10	Airport Safety Supervisor	65,116.65	73,831.68		
2	2	2	Airport Security Coordinator	31,200.00	74,899.14		
3	1	1	Engineering & Construction Inspector	22.42	24.42		
1	1	1	Environmental Assistant	31,200.00	60,274.69		
1	1	1	Radio Dispatcher	16.82	31.20		
57	40	40	_				



	No. of Employees			Salary Schedule				
Budget 2022	December 2022	Budget 2023	Position	Minimum	Maximum			
			PROTECTIVE SERVICE					
42	37	37	ARFF Paramedic	21.22	30.60			
2	2	2	Airport Safety Shift Commander	31,200.00	84,486.93			
44	39	39	_					
	-	100	VACANT FULL TIME					
391	305	405	TOTAL FULL TIME					
		7	VACANT PART TIME					
10	3	10	TOTAL PART TIME					
		7	VACANT SEASONAL					
25	18	25	TOTAL SEASONAL					
426	326	440	TOTAL DIVISION					



Small Enterprise Funds



Enterprise Funds are used to account for operations that function in a manner similar to private business enterprises and are financed primarily by user fees to the general public. Small Enterprise Group, consisting of Cemeteries, Golf Courses, Municipal Parking Facilities, the Cleveland Public Auditorium and the West Side Market, do not maintain full accrual accounting and may require tax support.



\$ 1,393,5 1,393,1	741 174 5 321 300	\$ \$ \$	1,845,125 1,736,744 108,381 2,026 55,800 166,207	\$ \$	1,792,770 1,752,104 40,666 14,493 166,207 221,366	\$	1,743,454 1,964,819 (221,365) — 221,366	\$	(49,316) 212,715 (262,031)	-3% 12% -644%
1,730,7 5 54,4 1,3 5 55,8 5 1,393,5 1,393,1	741 174 5 321 300	\$	1,736,744 108,381 2,026 55,800 166,207	\$	1,752,104 40,666 14,493 166,207 221,366	\$	1,964,819 (221,365) — 221,366	\$	212,715	12%
1,730,7 5 54,4 1,3 5 55,8 5 1,393,5 1,393,1	741 174 5 321 300	\$	1,736,744 108,381 2,026 55,800 166,207	\$	1,752,104 40,666 14,493 166,207 221,366	\$	1,964,819 (221,365) — 221,366	\$	212,715	12%
5 54,4 1,3 5 55,8 5 1,393,5 1,393,1	5 321 300 17		108,381 2,026 55,800 166,207		40,666 14,493 166,207 221,366		(221,365) — 221,366			
1,3 55,8 51,393,5 1,393,1	5 321 300 17		2,026 55,800 166,207		14,493 166,207 221,366		<u> </u>		(262,031)	-644% —
5 55,8 1,393,5 1,393,1	321 300 17	\$	55,800 166,207	\$	166,207 221,366	\$			_	_
5 55,8 1,393,5 1,393,1	17	\$	166,207	\$	221,366	\$			_	
5 1,393,5 1,393,1	17	\$		\$		\$	1			
\$ 1,393,5 1,393,1			17					\$	(221,365)	-100%
1,393,1	565				16		18		2	13%
1,393,1	565									
1,393,1		\$	1,366,079	\$	1,307,659	\$	1,262,526	\$	(45,133)	-3%
	104		1,364,017		1,382,456		1,408,984		26,528	2%
4 ہ	161	\$	2,061	\$	(74,797)	\$	(146,458)	\$	(71,661)	96%
	8		216		217,390		_			_
1,1	120		1,589		3,866		146,459		_	_
1,5	89	\$	3,866	\$	146,459	\$	1	\$	(146,458)	-100%
		\$		\$		\$		\$		5%
				_		_				-2%
4/8,6	800	\$	(534,674)	\$		\$	(130,475)	\$	637,953	-83%
	_		707				_			%
040 1							130 475		_	
		<u> </u>		<u> </u>		<u> </u>		¢	(130 475)	-100%
		=		=		=	<u>_</u>	٠ ==		8%
	13		13		13		14			6 %0
2,467,9	998	\$	2,470,773	\$	2,854,019	\$	3,235,322	\$	381,303	13%
2,403,2	205		2,541,012		2,849,743		3,247,728		397,985	14%
64,7	792	\$	(70,239)	\$	4,276	\$	(12,406)	\$	(16,682)	-390%
	_		10,039		2,418		_		_	_
1,1	120		65,912		5,713		12,407			
65,9	12	\$	5,713	\$	12,407	\$	1	\$	(12,406)	-100%
	\$ 6,091,7 5,613,1 \$ 478,6 \$ 1,418,7 \$ 2,467,9 2,403,2 \$ 64,7 \$ 65,9	\$ 1,589 \$ 6,091,771 5,613,163 \$ 478,608 ————————————————————————————————————	\$ 1,589 \$ \$ \$ \$ \$ \$ \$ \$ \$ \$ \$ \$ \$ \$ \$ \$ \$ \$ \$	\$ 1,589 \$ 3,866 \$ 6,091,771 \$ 5,216,912 5,613,163 5,751,587 \$ 478,608 \$ (534,674) 	\$ 1,589 \$ 3,866 \$ \$ 6,091,771 \$ 5,216,912 \$ 5,613,163 5,751,587 \$ 478,608 \$ (534,674) \$	\$ 1,589 \$ 3,866 \$ 146,459 \$ 6,091,771 \$ 5,216,912 \$ 7,932,880 5,613,163 5,751,587 8,701,308 \$ 478,608 \$ (534,674) \$ (768,428) —	\$ 1,589 \$ 3,866 \$ 146,459 \$ \$ \$ \$ \$ \$ \$ \$ \$ \$ \$ \$ \$ \$ \$ \$ \$ \$ \$	\$ 1,589 \$ 3,866 \$ 146,459 \$ 1 \$ 6,091,771 \$ 5,216,912 \$ 7,932,880 \$ 8,361,242 \$ 5,613,163 5,751,587 8,701,308 8,491,717 \$ 478,608 \$ (534,674) \$ (768,428) \$ (130,475) — — 10,000 — — 787 3,995 — 940,188 1,418,796 884,908 130,475 \$ 1,418,796 \$ 884,908 \$ 130,475 \$ 0 13 13 13 14 \$ 2,467,998 \$ 2,470,773 \$ 2,854,019 \$ 3,235,322 2,403,205 2,541,012 2,849,743 3,247,728 \$ 64,792 \$ (70,239) \$ 4,276 \$ (12,406) — 10,039 2,418 — 1,120 65,912 5,713 12,407	\$ 1,589 \$ 3,866 \$ 146,459 \$ 1 \$ \$ 6,091,771 \$ 5,216,912 \$ 7,932,880 \$ 8,361,242 \$ \$ 5,613,163	\$ 1,589 \$ 3,866 \$ 146,459 \$ 1 \$ (146,458) \$ 6,091,771 \$ 5,216,912 \$ 7,932,880 \$ 8,361,242 \$ 428,362 \$ 5,613,163 5,751,587 8,701,308 8,491,717 (209,591) \$ 478,608 \$ (534,674) \$ (768,428) \$ (130,475) \$ 637,953 — — — 10,000 — — — 940,188 1,418,796 884,908 130,475 — — \$ 1,418,796 \$ 884,908 \$ 130,475 \$ 0 \$ (130,475) \$ 13 \$ 2,467,998 \$ 2,470,773 \$ 2,854,019 \$ 3,235,322 \$ 381,303 397,985 \$ 64,792 \$ (70,239) \$ 4,276 \$ (12,406) \$ (16,682) — — 10,039 2,418 — — — — 1,120 65,912 5,713 12,407 — —



	 2020 Actual	 2021 Actual		2022 Unaudited		2023 Budget		\$ Change	% Change
WEST SIDE MARKET									
RECEIPTS	\$ 1,182,356	\$ 1,623,822	\$	1,716,498	\$	1,621,529	\$	(94,969)	-6%
EXPENDITURES	1,619,386	1,667,336		1,331,677		2,036,069		704,392	53%
Net	\$ (437,030)	\$ (43,514)	\$	384,821	\$	(414,540)	\$	(799,361)	-208%
Decertifications	_	_		13,269		_			_
Beginning Balance	496,995	59,965		16,451		414,541		_	_
Ending Balance	\$ 59,965	\$ 16,451	\$	414,541	\$	1	\$	(414,540)	-100%
FT Staffing Levels	 5	6		5		6		1	20%

Small Enterprise Funds

417

CEMETERIES

Expenditures

		2020 Actual		2021 Actual		2022 Unaudited		2023 Budget
Salaries and Wages								
Full Time Permanent	\$	806,980	\$	830,347	\$	805,686	\$	878,140
Longevity		6,150		6,575		6,225		7,100
Wage Settlements		202		20		_		_
Separation Payments		_		6,022		_		_
Bonus Incentive		_		_		2,000		_
Overtime		35,442		39,844		37,661		48,068
D 64	\$	848,773	\$	882,808	\$	851,571	\$	933,308
Benefits Hospitalization	\$	208,374	\$	180,240	\$	172,509	\$	210,383
Prescription	Ţ	43,279	Ţ	37,232	J	35,135	J	42,922
Dental		10,478		8,776		7,917		10,192
Vision Care		1,544		1,455		1,319		1,720
Public Employees Retire System		123,424		123,341		118,649		133,974
Fica-Medicare		11,898		12,454		11,947		13,181
Workers' Compensation		7,692		9,066		17,276		57,160
Life Insurance		780		703		710		988
Unemployment Compensation		_		425		_		12,896
Clothing Allowance		5,600		5,477		4,400		5,600
Tool Insurance		1,000		1,000		1,000		1,000
Clothing Maintenance		2,100		1,950		1,650		2,100
Clothing Municertance	\$	416,170	\$	382,121	\$	372,512	\$	492,116
Other Training & Professional Dues	•	,	•	55_,	•	0.7 -, 0.1 -	•	.,
Professional Dues & Subscript	\$	_	\$	_	\$	_	\$	52
	\$	_	\$	_	\$	_	\$	52
Utilities								
Brokered Gas Supply	\$	4,931	\$	11,149	\$	20,836	\$	11,742
Gas		3,962		4,838		7,773		6,985
Electricity - Cpp		40,090		43,136		38,104		44,911
Electricity - Other		34,964		31,492		32,739		34,967
Security & Monitoring System	.	1,822	_	3,068		1,932		3,690
Contractual Services	\$	85,768	\$	93,683	\$	101,384	\$	102,295
Professional Services	\$	_	\$	_	\$	_	\$	2,000
Medical Services		_		_	-	_		309
Other Contractual		208,568		208,568		210,020		208,568
Bank Service Fees		3,205		3,797		2,632		2,060
Credit Card Processing Fees		16,888		19,411		18,160		13,650
	\$	228,660	\$	231,775	\$	230,812	\$	226,587



CEMETERIES

		2020 Actual		2021 Actual		2022 Unaudited		2023 Budget
Materials & Supplies								
Hardware & Small Tools	\$	_	\$	1,482	\$	_	\$	1,030
Seed, Fertilizer & Herbicide		8,204		3,294		8,598		9,940
Small Equipment		_		_		191		4,000
Hygiene And Cleaning Supplies		2,001		_		750		2,000
Clay, Soil & Turf		1,600		_		4,500		4,708
Lumber, Glass, And Drywall		6,918		8,406		12,612		10,000
Other Supplies		8,651		6,931		6,529		12,847
Safety Equipment		845		636		_		1,900
Just In Time Office Supplies		420		438		427		824
	\$	28,640	\$	21,187	\$	33,607	\$	47,249
Maintenance								
Maintenance Contracts	\$	_	\$	_	\$	1,875	\$	5,000
Maintenance Machinery & Tools		25		_		_		1,000
Maintenance Fire Apparatus		_		_		_		258
Maintenance Building		1,775		_		4,935		1,258
	\$	1,800	\$	_	\$	6,810	\$	7,516
Claims, Refunds, Maintenance								
Judgments, Damages, & Claims	\$		\$		\$		\$	1,751
	\$	_	\$	_	\$	_	\$	1,751
Interdepart Service Charges Charges From Telephone Exch	\$	10,406	\$	11,465	\$	9,897	\$	11,650
Charges From W.P.C.	,	4,651	ļ	1,905	Ļ	9,097	ڔ	1,000
Charges From Print & Repro		3,244		3,937		4,428		5,280
		·				•		•
Charges From Central Storeroom		1,127		1,187		1,288		1,700
Charges From M.V.M.		100,690		106,676		139,794		130,315
Charges From Division Of Maint				_				1,000
Charges From Waste Collection		810			_			3,000
	\$	120,929	\$	125,171	\$	155,406	\$	153,945
	\$	1,730,741	\$	1,736,744	\$	1,752,104	\$	1,964,819

Small Enterprise Funds

419

CEMETERIES

Revenues

2022 2023 Unaudited Budget
9,427 \$ 960,219 \$ 915,000
4,360 — —
5,954 496,350 490,000
— 249,480 268,454
3,946 83,229 70,000
438 3,492 —
,125 \$ 1,792,770 \$ 1,743,454
1,: 5,: 3,:

No. of Employees		i		Salary S	Salary Schedule			
Budget 2022	December 2022	Budget 2023	Position	Minimum	Maximum			
			ADMINISTRATORS & OFFICIALS					
1	1	1	Manager of Urban Forestry	31,200.00	87,261.17			
1	1	1	_					
			ADMINISTRATIVE SUPPORT					
1	1	1	Senior Clerk	15.61	19.25			
1	1	1	_					
			<u>PROFESSIONALS</u>					
1	1	1	Assistant Administrator	31,200.00	90,644.85			
1	1	1	_					
			SERVICE & MAINTENANCE					
9	7	7	Cemetery Maintenance Worker I	18.82	20.82			
2	2	2	Cemetery Maintenance Worker II	28.93	30.93			
2	2	2	Cemetery Foreman	23.78	25.78			
1	1	1	Cemetery Supervisor	27.17	29.17			
14	12	12	_					
			SKILLED CRAFT					
1	1	1	Automobile Repair Worker	18.25	24.57			
1	1	1	_					
	-	2	VACANT FULL TIME					
18	16	18	TOTAL FULL TIME					
18	16	18	TOTAL DIVISION					



GOLF COURSE

Expenditures

	 2020 2021 Actual Actual		2022 Unaudited		2023 Budget		
Utilities							
Electricity - Other	\$ 40,849	\$	19,859	\$	44,562	\$	46,786
Security & Monitoring System	_		2,512		540		_
	\$ 40,849	\$	22,371	\$	45,102	\$	46,786
Contractual Services							
Professional Services	\$ 759,055	\$	755,000	\$	755,000	\$	755,000
Security Services	1,284		744		744		1,500
Taxes	_		2,794		3,218		10,000
Property Rental	95		_		_		_
Other Contractual	528,683		526,897		530,772		514,230
Credit Card Processing Fees	12,906		14,208		13,680		17,000
	\$ 1,302,022	\$	1,299,643	\$	1,303,415	\$	1,297,730
Materials & Supplies							
Hygiene And Cleaning Supplies	\$ 4,186	\$	2,825	\$	4,929	\$	15,450
Food	30,470		20,506		10,000		13,000
Other Supplies	3,965		10,585		8,779		13,557
Sporting Goods Supplies	_		6,964		9,394		10,000
Cement Sand & Gravel	7,000		_		_		_
	\$ 45,621	\$	40,880	\$	33,101	\$	52,007
Maintenance							
Maintenance Fire Apparatus	\$ 713	\$	690	\$	390	\$	680
Maintenance Building	3,532		_		_		619
	\$ 4,245	\$	690	\$	390	\$	1,299
Interdepart Service Charges							
Charges From Print & Repro	\$ 366	\$	433	\$	448	\$	585
Charges From Division Of Maint	_		_		_		4,585
Charges From Waste Collection	_		_		_		5,992
	\$ 366	\$	433	\$	448	\$	11,162
	\$ 1,393,103	\$	1,364,017	\$	1,382,456	\$	1,408,984
Revenues						-	
	2020		2021		2022		2023
	 Actual		Actual		Unaudited		Budget
Charges For Services	\$ 674,328	\$	748,270	\$	695,836	\$	600,000
Miscellaneous	14,237		12,808		9,005		_
Transfers In	705,000		605,000		602,817		662,526
	\$ 1,393,565	\$	1,366,079	\$	1,307,659	\$	1,262,526
		_		_			

${\bf Small\ Enterprise\ Funds}$

421

PARKING LOTS GENERAL OPERATIONS

Expenditures

		2020 Actual		2021 Actual		2022 Unaudited		2023 Budget
Salaries and Wages								
Full Time Permanent	\$	612,329	\$	691,526	\$	773,638	\$	868,317
Part-Time Permanent		119,512		134,319		119,220		130,014
Longevity		4,000		3,800		5,000		5,825
Wage Settlements		171		2		_		_
Separation Payments		35,088		16,764		_		_
Bonus Incentive		_		_		6,000		_
Overtime		12,919		25,986		51,228		55,000
	\$	784,020	\$	872,397	\$	955,085	\$	1,059,156
Benefits								
Hospitalization	\$	170,697	\$	160,658	\$	159,756	\$	197,756
Prescription		34,652		33,323		35,050		39,642
Dental		8,917		7,776		6,844		9,399
Vision Care		1,178		1,158		1,116		1,580
Public Employees Retire System		108,997		120,169		132,573		142,083
Fica-Medicare		10,985		12,286		13,407		14,636
Workers' Compensation		7,092		7,763		9,776		13,135
Life Insurance		577		566		581		835
Unemployment Compensation		3,618		_		7,187		5,000
Clothing Allowance		3,163		2,500		2,500		2,900
Clothing Maintenance		493		450		450		600
	\$	350,368	\$	346,649	\$	369,240	\$	427,566
Other Training & Professional Dues								
Professional Dues & Subscript	\$	920	\$	595	\$	595	\$	1,515
	\$	920	\$	595	\$	595	\$	1,515
Utilities Electricity - Cpp	\$	135,499	\$	134,772	\$	128,515	\$	175,673
Electricity - Other	Ţ	8,690	ڔ	6,031	Ļ	9,381	Ų	11,593
Liectricity - Other	\$	144,190	\$	140,803	ċ	137,896	<u> </u>	187,266
Contractual Services	7	144,130	Þ	140,003	ş	137,070	ş	107,200
Professional Services	\$	1,505,794	\$	1,799,794	\$	1,717,179	\$	2,300,000
Security Services		2,000		500		2,000		14,600
Taxes		245,340		260,599		250,750		250,750
Parking Tax		269,406		267,938		429,221		606,186
Property Rental		99,612		99,612		99,612		100,000
Equipment Rental		9,999		9,999		9,999		10,000
Special Assessment		4,582		4,582		4,426		4,750



PARKING LOTS GENERAL OPERATIONS

		2020 Actual		2021 Actual		2022 Unaudited		2023 Budget
Other Contractual		23,945		43,900		2,716,945		2,737,000
Bank Service Fees		19,602		16,160		6,808		30,000
Credit Card Processing Fees		73,201		67,427		141,138		200,000
	\$	2,253,481	\$	2,570,511	\$	5,378,078	\$	6,253,286
Materials & Supplies								
Clothing	\$	5,000	\$	_	\$	5,000	\$	5,000
Hardware & Small Tools		_		_		_		2,000
Welding Supplies & Equipment		_		_		200		200
Electrical Supplies		5,000		2,500		1,200		_
Hygiene And Cleaning Supplies		3,758		2,465		_		1,350
Other Supplies		24,707		8,240		14,880		15,000
Batteries		10,752		11,720		16,000		16,000
Just In Time Office Supplies		917		1,097		1,519		2,100
	\$	50,135	\$	26,022	\$	38,799	\$	41,650
Maintenance								
Maintenance Contracts	\$	32,015	\$	44,801	\$	63,577	\$	120,000
Repair Parts		8,798		11,400		16,000		20,000
Car Washes		975		960		_		1,000
Maintenance Building		600		600		600		
	\$	42,388	\$	57,761	\$	80,177	\$	141,000
Claims, Refunds, Maintenance Indirect Cost	\$	214,479	\$	203,139	\$	226,040	\$	247,463
munect cost	\$	214,479	\$	203,139	\$	226,040	\$	247,463
Interdepart Service Charges	•	214,473	ş	203,139	ş	220,040	Ą	247,403
Charges From Telephone Exch	\$	23,320	\$	40,623	\$	42,533	\$	50,040
Charges From Light And Power		5,335		_		_		_
Charges From Print & Repro		5,381		13,612		5,524		6,145
Charges From Central Storeroom		93		118		91		130
Charges From M.V.M.		14,964		20,066		26,550		25,000
Charges From Waste Collection		1,080		1,040		1,060		1,500
Charges From Parks Maintenance		5,266		_		1,662		50,000
	\$	55,439	\$	75,459	\$	77,421	\$	132,815
Interfund Subsidies								
Transfer to Other SubClasses	\$	637,340	\$	79,157	\$	15,705	\$	_
	\$	637,340	\$	79,157	\$	15,705	\$	_
Debt Service				4 - 4		4		
Principal	\$	933,527	\$	1,344,709	\$	1,405,079	\$	_
Interest		146,877		34,384		17,194		
	\$	1,080,404	\$	1,379,093	\$	1,422,273	\$	
	\$	5,613,163	\$	5,751,587	\$	8,701,308	\$	8,491,717

Small Enterprise Funds



PARKING LOTS GENERAL OPERATIONS

Revenues

		2020 Actual	 2021 Actual	 2022 Unaudited		2023 Budget
Charges For Services	\$	3,807,688	\$ 4,667,016	\$ 6,647,257	\$	6,388,400
Fines, Forfeitures & Settlements		_	240,000	_		_
Miscellaneous		21,131	41,956	56,263		15,000
Transfers In		2,000,000	_	800,000		1,509,022
Other Tax		269,406	267,938	429,221		448,800
Interest Earnings/Investment Income		3,546	2	138		20
	\$	6,101,771	\$ 5,216,912	\$ 7,932,880	\$	8,361,242
	-				_	



PARKING LOTS GENERAL OPERATIONS

	No. of Employees			Salary S	chedule
Budget 2022	December 2022	Budget 2023	Position	Minimum	Maximum
			ADMINISTRATORS & OFFICIALS		
1	1	1	Commissioner of Parking Facilities	40,314.82	155,504.25
2	2	2	Manager of Parking	31,200.00	91,940.88
3	3	3	_		
			ADMINISTRATIVE SUPPORT		
1	1	1	Administrative Manager	31,200.00	154,629.45
1	1	1	Assistant Administrator	31,200.00	90,644.85
1	1	1	Senior Clerk	15.61	19.25
3	3	3	_		
			<u>PROFESSIONALS</u>		
1	1	1	Budget Analyst	31,200.00	69,316.65
1	1	1	_		
			SERVICE & MAINTENANCE		
4	4	4	Parking Coordinator	16.01	18.88
2	2	2	Parking Attendant	16.01	18.88
6	6	6	_		
			<u>TECHNICIANS</u>		
2	2	2	Parking Meter Collector	25.05	27.05
2	2	2	_		
15	15	15	TOTAL FULL TIME		
		12	VACANT PART TIME		
19		19	TOTAL PART TIME		
		12	=		
34	22	34	TOTAL DIVISION		

PUBLIC AUDITORIUM

Susie Claytor, Executive Commissioner

Mission Statement

To strengthen Cleveland's economy by delivering efficient, excellent service through promotion, marketing and management of the Public Auditorium, West Side Market and First Energy Stadium.

The Deputy Commissioner of the Public Auditorium has authority over three major service operations: the Public Auditorium and Conference Center, the West Side Market and First Energy Stadium. The Public Auditorium and Conference Center includes the recent renovations to the lower level meeting room area and upgrades to the main auditorium floor. The new construction features a new spacious pre-function area that can accommodate up to 500 people and will have multi-purpose programming opportunities. The new space includes ten meeting rooms that can be set up to make up to 15 meeting room accommodations. The lower level will offer a walkway to the Cleveland Convention Center. The historic Public Auditorium seats 10,000 and has over 29,000 square feet of usable exhibition space that can be arranged to accommodate up to 165 exhibits. The performing arts area of the Auditorium includes a 3000 seat Music Hall and 600 seat Little Theater.

PROGRAM NAME: ADMINISTRATIVE OFFICE

OBJECTIVES: To provide for the efficient operation of the Public Auditorium, Music Hall

and the West Side Market. To provide fiscal data and to accurately account

for revenues and expenses received from events.

ACTIVITIES: Coordinate the daily operations of the facility including

administration, labor management, fiscal operation and overall planning.

PROGRAM NAME:BUILDING MAINTENANCE

OBJECTIVES: To provide clean, attractive facilities as well as proper maintenance of the

building and its equipment and services to exhibitors.

ACTIVITIES: Maintaining Buildings and equipment and providing electrical, plumbing,

and Internet services to promoters.

PROGRAM NAME:FIRST ENERGY STADIUM

OBJECTIVES:

Provide a source of public relaxation and entertainment through the ownership and leasing of Cleveland Browns Stadium for the play of professional football games and the presentation of other entertainment and

public attractions.

ACTIVITIES: Monitor lease agreement compliance.

PROGRAM NAME:PUBLIC AUDITORIUM AND CONFERENCE CENTER

OBJECTIVES: Provide a venue for meetings, trade shows, theatrical events and receptions.

ACTIVITIES: Coordinate the daily operations of the facility, including overall planning,

labor management, fiscal activities and maintenance.



PUBLIC AUDITORIUM

PROGRAM NAME:SECURITY FUNCTIONS

To provide security for persons using the Public Auditorium and Conference Center and to provide information as requested. **OBJECTIVES:**

Maintaining the building security equipment and providing thPublic ae needed labor force to ensure the users safety. **ACTIVITIES:**

PROGRAM NAME:THEATRICAL EVENT ADMINISTRATION

OBJECTIVES: To provide promoters with assistance in producing profitable and successful

theatrical events and meetings.

ACTIVITIES: Supplying skilled administration and labor in all areas pertaining to

theatrical events and meetings.

PROGRAM NAME:WEST SIDE MARKET

Provide a venue where quality food products can be bought and sold. **OBJECTIVES:**

ACTIVITIES: Supervise Tenant contract compliance, fiscal and maintenance activities,

rent structure development and overall planning.

Public Auditorium

	Outrout Martin	Historic Data						
	Output Metric	2020	2021	2022				
1	Paid Events – Public Auditorium	6	5	20				
2	Event Revenue	\$69,920	\$79,275	\$247,257.25				
3	Attendees / Visitors	12,250	79,275	37,350				
4	Permits Processed	278	252	783				

West Side Market

	Output Matria	Historic Data						
	Output Metric	2020	2021	2022				
1	Number of independent businesses leasing at West Side Market (short-term and long-term vendors)	71	70	69				
2	Number of stands leased out (out of 181 total stands possible)	135	125	137				
3	Storage Locker revenue (total possible income is \$224,335 if all lockers currently used are paid for at current rate)	\$128,220	\$148,395	\$141,474				
4	Customer foot-traffic	N/A	N/A	548,954				

Small Enterprise Funds

427

PUBLIC AUDITORIUM

		2020 Actual		2021 Actual		2022 Unaudited		2023 Budget
Salaries and Wages								
Full Time Permanent	\$	645,682	\$	695,274	\$	695,658	\$	709,927
Seasonal		124		1,370		788		_
Part-Time Permanent		147,858		189,074		285,113		249,986
Injury Pay		15,348		_		_		_
Longevity		3,100		3,675		3,525		4,700
Wage Settlements		348		1		_		_
Vacation Conversion		_		4,038		_		_
Separation Payments		_		_		6,542		_
Bonus Incentive		18,000		_		_		_
Overtime		36,963		72,655		144,887		120,000
	\$	867,423	\$	966,087	\$	1,136,513	\$	1,084,613
Benefits								
Hospitalization	\$	106,917	\$	108,523	\$	96,691	\$	110,218
Prescription		22,964		23,285		22,415		23,260
Dental		5,400		5,344		4,928		5,190
Vision Care		931		1,018		911		1,080
Public Employees Retire System		126,250		134,706		155,316		152,737
Fica-Medicare		12,357		13,778		16,237		15,793
Workers' Compensation		9,996		20,872		13,478		150,295
Life Insurance		486		500		459		550
Unemployment Compensation		29,319		1,020		5,879		5,000
Clothing Allowance		1,545		1,545		1,545		2,030
Tool Insurance		200		200		200		_
Clothing Maintenance		1,750		1,750		1,575		1,725
Automoible Maintenance Allow		_		_		13,861		_
Union Welfare Payment		9,065		14,908		6,860		25,000
	\$	327,180	\$	327,449	\$	340,354	\$	492,878
Other Training & Professional Dues								
Professional Dues & Subscript	\$	150	\$		\$		\$	250
Hailtai	\$	150	\$	_	\$	_	\$	250
Utilities Brokered Gas Supply	\$	1,497	\$	2,752	ς	4,208	\$	3,646
Gas	7	1,316	Ý	1,686	Ţ	1,872	Ý	2,983
Electricity - Cpp		436,980		422,439		443,098		611,927
Steam		495,355		450,708		515,375		613,136
	\$	935,148	\$	877,586	\$	964,552	\$	1,231,692



PUBLIC AUDITORIUM

Expenditures (Continued)

	 2020 Actual	 2021 Actual	 2022 Unaudited	 2023 Budget
Contractual Services				
Professional Services	\$ 500	\$ 500	\$ _	\$ 575
Parking In City Facilities	2,193	2,295	2,614	2,000
Equipment Rental	2,535	_	_	2,500
Other Contractual	64,793	81,764	112,112	71,500
Credit Card Processing Fees	606	476	1,164	2,250
	\$ 70,627	\$ 85,035	\$ 115,889	\$ 78,825
Materials & Supplies				
Electrical Supplies	\$ 8,934	\$ 13,000	\$ 12,359	\$ 12,000
Hygiene And Cleaning Supplies	8,862	9,500	6,456	12,000
Painting Equipment & Supplies	_	_	_	500
Plumbing Supplies And Equip	1,434	2,000	846	2,000
Motors And Pumps	_	1,239	_	3,000
Lumber, Glass, And Drywall	_	_	_	1,000
Other Supplies	_	_	_	1,000
Safety Equipment	_	175	_	500
Batteries	_	_	_	200
Just In Time Office Supplies	470	479	591	1,000
Building Maintenance Supplies	2,222	2,977	12,356	2,690
	\$ 21,922	\$ 29,370	\$ 32,608	\$ 35,890
Maintenance				
Maintenance Machinery & Tools	\$ _	\$ 5,970	\$ _	\$ 400
Maintenance Fire Apparatus	_	_	_	1,000
Maintenance Vehicles	_	_	_	4,000
Maintenance Utility Systems	2,928	5,000	_	6,000
Maintenance Misc. Equipment	_	1,100	3,154	1,000
Maintenance Building	2,473	4,450	1,731	4,120
	\$ 5,401	\$ 16,520	\$ 4,885	\$ 16,520
Interdepart Service Charges				
Charges From Telephone Exch	\$ 158,909	\$ 199,253	\$ 218,548	\$ 257,105
Charges From Radio Comm System	11,654	25,990	18,750	31,255
Charges From Print & Repro	1,588	2,230	3,141	3,500
Charges From Central Storeroom	285	184	113	200
Charges From M.V.M.	 2,916	 11,310	 14,390	 15,000
	\$ 175,353	\$ 238,966	\$ 254,942	\$ 307,060
	\$ 2,403,205	\$ 2,541,012	\$ 2,849,743	\$ 3,247,728

429

PUBLIC AUDITORIUM

Revenues

	 2020 Actual	 2021 Actual	 2022 Unaudited	 2023 Budget
Charges For Services	\$ 278,262	\$ 258,262	\$ 593,220	\$ 400,000
Miscellaneous	439,709	495,496	429,691	439,317
Transfers In	1,750,000	1,717,000	1,830,456	2,396,005
Interest Earnings/Investment Income	27	15	653	_
	\$ 2,467,998	\$ 2,470,773	\$ 2,854,019	\$ 3,235,322

COMPARISON OF STAFFING LEVEL

	No. of Employees			Salary So	chedule
Budget 2022	December 2022	Budget 2023	Position	Minimum	Maximum
			ADMINISTRATORS & OFFICIALS		
1	1	1	Deputy Commissioner	31,200.00	97,137.68
1	1	1	_		
			<u>PROFESSIONALS</u>		
1	1	1	Building Stationary Engineer	22.14	35.14
1	1	1	_		
			SERVICE & MAINTENANCE		
3	3	3	Custodial Worker	17.89	21.33
2	2	2	Guard	19.47	20.18
1	1	1	Set-up Foreman	18.82	20.82
6	6	6	_		
			SKILLED CRAFT		
1	1	1	Electrical Worker	50.90	63.63
1	1	1	Plasterer	39.73	49.66
1	1	1	Plumber	52.38	65.47
3	3	3	_		
11		11	TOTAL FULL TIME		
			=		
48	32	48	TOTAL PART TIME		
59	43	59	TOTAL DIVISION		



WESTSIDE MARKET GENERAL OPERATIONS

		2020 Actual		2021 Actual		2022 Unaudited		2023 Budget
Salaries and Wages								
Full Time Permanent	\$	283,613	\$	272,792	\$	248,295	\$	422,268
Part-Time Permanent		31,196		32,583		_		36,292
Longevity		1,975		1,575		1,700		1,800
Wage Settlements		60		_		_		_
Vacation Conversion		_		828		_		_
Separation Payments		7,601		_		2,296		_
Bonus Incentive		_		_		3,000		_
Overtime		16,058		8,416		8,353		20,000
	\$	340,502	\$	316,194	\$	263,644	\$	480,360
Benefits								
Hospitalization	\$	85,230	\$	76,689	\$	64,730	\$	103,879
Prescription		17,238		15,263		12,686		20,990
Dental		3,644		3,040		2,715		5,183
Vision Care		525		521		434		756
Public Employees Retire System		47,928		44,815		36,334		70,035
Fica-Medicare		4,740		4,418		3,661		7,280
Workers' Compensation		2,988		24,289		18,634		85,000
Life Insurance		250		233		211		400
Clothing Allowance		1,390		1,390		1,390		560
Tool Insurance		400		400		400		_
Clothing Maintenance		400		400		400		350
	\$	164,735	\$	171,457	\$	141,595	\$	294,433
Other Training & Professional Dues								
Professional Dues & Subscript	\$	55	\$		\$		\$	1,000
	\$	55	\$	_	\$	_	\$	1,000
Utilities Brokered Gas Supply	\$	13,935	\$	16,147	\$	37,576	\$	32,652
Gas	,	8,343	ڔ	9,325	ڔ	13,900	Ų	15,342
Electricity - Cpp		238,245		250,252		164,529		297,222
Security & Monitoring System		6,530	_	8,950	_	7,000	_	10,000
Contractual Services	\$	267,053	\$	284,673	\$	223,004	\$	355,216
Professional Services	\$	20,000	\$	40,000	\$	40,000	\$	100,000
Mileage (Private Auto)		68	-	_	•	_	-	500
Security Services		89,000		87,637		197,290		99,000
Janitorial Services		202,120		203,400		169,500		203,400
Other Contractual		,•		,		,		
		441,096		287,698		203,062		320,000

431

WESTSIDE MARKET GENERAL OPERATIONS

Expenditures (Continued)

		2020 Actual		2021 Actual		2022 Unaudited		2023 Budget
Materials & Supplies								
Chemical	\$	_	\$	_	\$	_	\$	1,600
Fire/Ems Apparatus Parts		600		_		800		450
Boilers, Heaters & Cool Equip		7,297		14,205		16,826		16,500
Small Equipment		_		1,893		1,257		2,000
Electrical Supplies		6,666		6,000		5,000		6,000
Hygiene And Cleaning Supplies		_		_		1,000		1,000
Doors, Shutters And Windows		_		1,191		1,158		4,600
Plumbing Supplies And Equip		_		2,800		_		2,800
Medical Supplies		_		_		_		100
Other Supplies		624		_		_		1,350
Just In Time Office Supplies		3,329		3,849		469		3,500
	\$	18,515	\$	29,937	\$	26,510	\$	39,900
Maintenance								
Maintenance Fire Apparatus	\$	_	\$	_	\$	900	\$	900
Maintenance Building		20,588		17,020		9,416		30,000
	\$	20,588	\$	17,020	\$	10,316	\$	30,900
Claims, Refunds, Maintenance								
Indirect Cost	\$		\$	161,058	\$	<u> </u>	\$	
	\$	_	\$	161,058	\$	_	\$	_
Interdepart Service Charges Charges From Telephone Exch	\$	8,060	\$	1,002	\$	979	\$	890
Charges From Print & Repro	4	2,177	J	906	ڔ	1,450	Ţ	1,215
Charges From M.V.M.		13,231		29,760		16,259		23,255
Charges From Waste Collection								80,000
•		32,186		36,593		38,068		
Charges From Parks Maintenance	\$	55,654	\$	60 261	\$	56,756	\$	6,000
	\$	1,619,386	\$	1,667,336	\$	1,331,677		2,036,069
Revenues								
		2020 Actual		2021 Actual		2022 Unaudited		2023 Budget
Charges For Services	\$	921,849	\$	1,110,110	\$	1,166,770	\$	1,405,000
Miscellaneous		7,146		20,496		130		_
Transfers In		250,000		493,000		540,375		216,529
Interest Earnings/Investment Income		3,361		215		9,224		· —
-	\$	1,182,356	\$	1,623,822	\$	1,716,498	\$	1,621,529



WESTSIDE MARKET GENERAL OPERATIONS

COMPARISON OF STAFFING LEVEL

	No. of Employees			Salary S	chedule
Budget 2022	December 2022	Budget 2023	Position	Minimum	Maximum
			ADMINISTRATORS & OFFICIALS		
1	1	1	Manager of Markets	31,200.00	91,940.88
1	1	1	_		
			<u>PROFESSIONALS</u>		
1	1	1	Supervisor of Markets	31,200.00	52,144.26
1	1	1	Assistant Administrator	31,200.00	90,644.85
2	1	1	Building Stationary Engineer	22.14	35.14
4	3	3	_		
			SERVICE & MAINTENANCE		
1	1	1	Municipal Service Laborer	18.82	20.82
1	1	1	_		
		1	VACANT FULL TIME		
6	5	6	TOTAL FULL TIME		
		1	VACANT PART TIME		
1	0	1	TOTAL PART TIME		
			_ `		
7	5	7	TOTAL DIVISION		

Debt Service Fund



Debt Service payments are made through this fund group. Revenue is derived from property taxes, income taxes, TIF receipts, and transfer payments from various special revenue funds.



	2020 Actual	2021 Actual	2022 Unaudited	2023 Budget	\$ Change	% Change
DEBT SERVICE						
RECEIPTS	\$ 71,692,222	\$ 81,341,946	\$ 85,215,122	\$ 82,393,988	\$ (2,821,134)	-3%
EXPENDITURES	76,798,169	75,564,654	82,058,079	86,919,596	4,861,517	6%
Net	\$ (5,105,947)	\$ 5,777,292	\$ 3,157,043	\$ (4,525,608)	\$ (7,682,651)	-243%
Decertifications	_	_	_	_	_	%
Beginning Balance	34,194,224	29,088,277	34,865,569	38,022,612	3,157,043	9%
Ending Balance	\$ 29,088,277	\$ 34,865,569	\$ 38,022,612	\$ 33,497,004	\$ (4,525,608)	-12%



2022 ACTIVITY

Effective August 10, 2022, the City issued \$45,910,000 Various Purpose General Obligation Bonds, Series 2022A. The proceeds of these bonds are being used to provide funds to acquire heavy duty vehicles and equipment, other vehicles and equipment and to pay costs of permanent improvements to roads and bridges, to parks and recreation facilities and to various other public facilities.



2023 ACTIVITY

In 2023, the City is planning or reviewing the feasibility of the following financings:

- Issuance of general obligation bonds to fund various public improvements to roads and bridges, recreation facilities and other public facilities;
- Issuance of approximately \$35 million of Water Pollution Control Revenue Bonds for rehabilitation and upgrades to the City's sewer system; and
- Refunding or other financing alternatives which meet the City's financial and operational goals and/or which respond to market conditions.

BOND RATINGS

As of December 31, 2022 the City's Bond Ratings for various types of obligations were as follows:

_	Moody's Investors Service	Standard & Poor's	Fitch Ratings
General Obligation Bonds**	Aa3	AA+	A+
Subordinate Lien Income Tax Bonds**	Aa3	AA	N/A
Nontax Revenue Bonds**	A1	AA-	N/A
Waterworks Revenue Bonds	Aa2	AA+	N/A
Water Pollution Control Bonds	Aa3	A+	N/A
Subordinate Lien Water Revenue Bonds	Aa2	AA	N/A
Cleveland Public Power Revenue Bonds	A3	A-	N/A
Airport Revenue Bonds***	A2	A	A-
Stadium Certificates of Participation Series	NR*	NR*	N/A
Parking Revenue Bonds+	A1	AA	N/A

⁺ Insured ratings based on the rating of Financial Security Assurance, Inc.

(Now known as Assured Guaranty Municipal Corp.) On March 18, 2022, Moody's Investors Service upgraded the insurance financial strength rating of Assured Guaranty Municipal Corp. from A2 to A1.

^{**} On July 18, 2022, Moody's Investors Service upgraded its rating on the City's General Obligation and Subordinate Lien Income Tax Bonds from Al to Aa3. The rating on the City's Non-tax Revenue Bonds were also upgraded from A2 to A1.

^{*}NR = Not Rated

^{***} On August 11, 2022, S&P Global Ratings upgraded its underlying rating on the Airport Revenue Bonds from A- to A with a stable outlook.

	 2021 Actual	 2022 Unaudited	2023 Budget		
Water Revenue Bonds + EXPENDITURES:					
Principal	\$ 22,200,000	\$ 34,905,000	\$	36,470,000	
Interest	17,062,983	15,665,095		13,902,144	
Total Expenditures	\$ 39,262,983	\$ 50,570,095	\$	50,372,144	
RECEIPTS					
Utility Reimbursement	\$ 39,262,983	\$ 50,570,095	\$	50,372,144	
Total Receipts	\$ 39,262,983	\$ 50,570,095	\$	50,372,144	
Airport System Revenue Bonds + EXPENDITURES:					
Principal	\$ 44,250,000	\$ 44,575,000	\$	43,535,000	
Interest	22,222,394	20,124,536		18,069,650	
Total Expenditures	\$ 66,472,394	\$ 64,699,536	\$	61,604,650	
RECEIPTS					
Enterprise Reimbursement	\$ 66,472,394	\$ 64,699,536	\$	61,604,650	
Total Receipts	\$ 66,472,394	\$ 64,699,536	\$	61,604,650	
Ohio Water Development Authority Loans - Water + EXPENDITURES:					
Principal	\$ 8,200,027	\$ 8,463,015	\$	8,735,042	
Interest	1,507,849	1,278,388		1,041,090	
Total Expenditures	\$ 9,707,876	\$ 9,741,403	\$	9,776,132	
RECEIPTS					
Utility Reimbursement	\$ 9,707,876	\$ 9,741,403	\$	9,776,132	
Total Receipts	\$ 9,707,876	\$ 9,741,403	\$	9,776,132	
Water Pollution Control Revenue Bonds+ EXPENDITURES:					
Principal	\$ 635,000	\$ 660,000	\$	695,000	
Interest	1,497,150	1,471,750		1,438,750	
Total Expenditures	\$ 2,132,150	\$ 2,131,750	\$	2,133,750	
RECEIPTS					
Utility Reimbursement	\$ 2,132,150	\$ 2,131,750	\$	2,133,750	
Total Receipts	\$ 2,132,150	\$ 2,131,750	\$	2,133,750	

⁺ Amounts shown above are actual amounts paid to bondholders or swap counterparties during the year and therefore may not match the debt service amounts in the budget of enterprise funds which reflect deposit requirements in anticipation of these payments.



		2021 Actual	 2022 Unaudited	 2023 Budget
Ohio Water Development Authority Loans - Water EXPENDITURES:	Pollutio	on Control +		
Principal	\$	309,914	\$ 370,325	\$ 373,510
Interest		374,250	353,761	344,976
Total Expenditures	\$	684,164	\$ 724,086	\$ 718,486
RECEIPTS				
Utility Reimbursement	\$	684,164	\$ 724,086	\$ 718,486
Total Receipts	\$	684,164	\$ 724,086	\$ 718,486
Public Power System - Revenue Bonds + EXPENDITURES:				
Principal	\$	9,030,000	\$ 9,485,000	\$ 9,960,000
Interest		6,847,765	6,396,265	5,922,015
Total Expenditures	\$	15,877,765	\$ 15,881,265	\$ 15,882,015
RECEIPTS				
Utility Reimbursement	\$	15,877,765	\$ 15,881,265	\$ 15,882,015
Total Receipts	\$	15,877,765	\$ 15,881,265	\$ 15,882,015
Parking Facilities Revenue Refunding Bonds + EXPENDITURES:				
Principal	\$	3,730,000	\$ 3,930,000	\$ _
Interest		402,150	207,644	_
Total Expenditures	\$	4,132,150	\$ 4,137,644	\$ _
RECEIPTS				
Enterprise Reimbursement	\$	4,132,150	\$ 4,137,644	\$ _
Total Receipts	\$	4,132,150	\$ 4,137,644	\$ _

⁺ Amounts shown above are actual amounts paid to bondholders or swap counterparties during the year and therefore may not match the debt service amounts in the budget of enterprise funds which reflect deposit r requirements in anticipation of these payments.

	2020	2021		2022	2023
	ACTUAL	ACTUAL	U.	NAUDITED	BUDGET
PROPERTY TAXES	\$ 19,988,562	\$ 20,358,650	\$	23,243,464	\$ 21,626,167
INTERGOVERNMENTAL REVENUE	1,657,061	1,668,650		1,976,706	1,950,000
RESTRICTED INCOME TAX	35,379,929	36,821,484		38,969,104	41,910,315
GENERAL FUND INCOME TAX	5,638,512	5,680,168		5,719,256	5,722,336
INVESTMENT EARNINGS	313,495	16,725		693,490	490,000
BOND FEES & SERVICES	50,000	162,500		54,113	50,000
NOTE / BOND PROCEEDS	4,700,007	9,908,347		5,955,989	3,500,000
TRANSFERS FROM OTHER SUBFUNDS	6,000	854,792		1,957,104	-
TIF / DEVELOPER RECEIPTS	631,540	613,299		654,881	385,343
GENERAL FUND TRANSFER	3,953,882	5,515,284		6,287,972	6,114,142
FEDERAL SUBSIDY	217,806	627,411		376,620	349,000
DRAW/(ADD) OF FUND BALANCE	4,981,242	(5,934,100)		(3,108,317)	5,839,080
TOTAL RECEIPTS	\$ 77,518,036	\$ 76,293,210	\$	82,780,382	\$ 87,936,383



Bonds Recleemed \$ 24,660,000 \$ 25,905,000 \$ 28,455,033 Interest on Bonds 13,330,481 13,934,842 51,545,333 Bonds Recleemed Income Tax Bonds (Police & Fire Postson) Interest on Bonds 4,690,000 4,493,000 5,5190,000 Interest on Bonds 896,000 5,590,375 5,592,520 Bonds Recleemed 896,000 5,590,375 5,592,520 Bonds Recleemed 975,000 5,100,000 5,10,000 Interest on Bonds 134,022 1136,388 12,8513 Bonds Redeemed 134,002 21,186,388 12,8513 Interest on Bonds 134,002 2260,000 5,235,00 Interest on Bonds 318,002 2260,000 25,300,00 Interest on Bonds 318,002 2260,000 225,300,00 Interest on Bonds 131,802 124,605 338,30 Portage 131,803 124,605 385,30 Bonds Redeemed Refunding Bonds - Stadium 131,805,000 14,005,000 1,055,000 Interest	Unvoted Tax Supported General Obligation Bonds		2021 Actual		2022 Unaudited		2023 Budget
Interest on Bonds 13,33,481 13,934,82 15,452,33 Subordinated Income Tax Bonds (Police & Fire Pending Bonds Redemed 4,690,000 4,435,000 5,190,000 Interest on Bonds 896,000 5,590,375 5,592,205 2013A Core City Fund 975,000 1,050,000 1,100,000 Bonds Redeemed 975,000 1,105,000 1,120,813 Interest on Bonds 134,022 1,186,388 12,8513 Ever Euclid TIF Bonds 3,340,20 2,260,000 2,253,000 Interest on Bonds 3,318,20 2,260,000 3,385,343 Pontax Revenue Refunding Bonds - Stadium 3,365,802 3,846,00 3,385,343 Pontax Revenue Refunding Bonds - Stadium 3,255,000 3,250,00 3,250,00 Interest on Other Subclass 3,75 3,246,00 3,253,00 Bonds Redeemed 3,136,50,00 3,145,50,00 3,145,50,00 Interest on Bonds 3,136,50,00 3,145,50,00 3,155,78,20 Bonds Redeemed 3,256,50,33 3,439,31 3,26,00 Interest on Bonds 3,355,		÷	24.660.000	,	35 005 000	÷	20 455 000
Subordinated Income Tax Bonds (Police & Fire Pension) \$ 37,990,481 \$ 38,983,942 \$ 43,907,038 Bonds Redeemed \$ 4,690,000 \$ 4,935,000 \$ 5,190,000 Interest on Bonds \$ 896,000 \$ 5,590,375 \$ 5,592,256 2013A Core City Fund \$ 134,002 \$ 1,050,000 \$ 1,100,000 Interest on Bonds \$ 134,002 \$ 1,166,308 \$ 12,851 Interest on Bonds \$ 134,002 \$ 136,388 \$ 12,851 Bonds Redeemed \$ 10,109,002 \$ 1,166,308 \$ 12,28,131 Interest on Bonds \$ 131,820 \$ 124,600 \$ 385,302 Interest on Bonds \$ 365,800 \$ 384,600 \$ 385,303 Interest on Bonds \$ 75 \$ 7 \$ 7 Pontax Revenue Refunding Bonds - Stadium \$ 75 \$ 7 \$ 7 Transfer to Other Subclass \$ 75 \$ 7 \$ 7 Bonds Redeemed \$ 1,355,000 \$ 1,455,000 \$ 1,455,000 Interest on Bonds \$ 191,552 \$ 149,238 \$ 10,287,000 Bonds Redeemed \$ 2,360,000 \$ 2,425,00		\$		\$		\$	
Subordinated Income Tax Bonds (Police & Fire Pension) Bonds Redeemed \$ 4,690,000 \$ 6,553,75 402,250 Interest on Bonds 896,000 \$ 5,590,375 \$ 5,592,255 2013A Core City Fund \$ 975,000 \$ 10,500,000 \$ 128,513 Bonds Redeemed \$ 975,000 \$ 11,605,000 \$ 128,513 Interest on Bonds \$ 134,002 \$ 136,388 \$ 128,513 Bonds Redeemed \$ 234,000 \$ 260,000 \$ 253,000 Interest on Bonds \$ 131,820 \$ 260,000 \$ 238,000 Interest on Bonds \$ 365,820 \$ 384,600 \$ 383,343 Nontax Revenue Refunding Bonds - Stadium \$ 75 \$ 9 \$ 365,820 Tomatic To Other Subclass \$ 75 \$ 9 \$ 9 \$ 365,820 Bonds Redeemed Refunding Bonds - Stadium \$ 13,655,000 \$ 1,455,000 \$ 1,455,000 \$ 1,455,000 \$ 1,455,000 \$ 1,455,000 \$ 1,455,000 \$ 1,455,000 \$ 1,455,000 \$ 1,455,000 \$ 1,455,000 \$ 1,455,000 \$ 1,455,000 \$ 1,455,000 \$ 1,455,000 \$ 1,455,000 \$ 1,455,000 <td>interest on Bonds</td> <td></td> <td></td> <td></td> <td></td> <td></td> <td></td>	interest on Bonds						
Bonds Redeemed \$ 4,690,000 \$ 4,935,000 \$ 1,000,000 Interest on Bonds 896,000 655,375 402,250 2013A Core City Fund \$ 5,586,000 \$ 5,590,375 \$ 5,592,250 Bonds Redeemed \$ 975,000 \$ 1,050,000 \$ 1,228,513 Interest on Bonds \$ 134,024 \$ 136,388 \$ 128,513 Bonds Redeemed \$ 234,000 \$ 260,000 \$ 253,000 Interest on Bonds \$ 313,820 \$ 124,605 \$ 323,400 Interest on Bonds \$ 334,800 \$ 385,343 Nontax Revenue Refunding Bonds - Stadium \$ 365,820 \$ 384,600 \$ 385,343 Nontax Revenue Refunding Bonds - Stadium \$ 75 \$ - \$ - \$ - Tansfer to Other Subclass \$ 75 \$ - \$ - \$ - \$ - Bonds Redeemed \$ 1,365,000 \$ 1,405,000 \$ 1,455,000 \$ 1,557,873 \$ 1,557,873 \$ 1,557,873 \$ 1,557,873 \$ 1,557,873 \$ 1,557,873 \$ 1,557,873 \$ 1,557,873 \$ 1,557,873 \$ 1,557,873 \$ 1,557,873 \$ 1,557,873 \$ 1,557,873	Subordinated Income Tay Ronds (Police & Fire Pensis	•	37,990,481	\$	39,839,842	\$	43,907,338
Interest on Bonds			4.690.000	\$	4.935.000	\$	5.190.000
2013A Core City Fund \$ 5,586,000 \$ 5,590,375 \$ 5,592,250 Bonds Redeemed \$ 975,000 \$ 1,050,000 \$ 1,100,000 Interest on Bonds \$ 134,024 \$ 136,388 \$ 128,513 Lower Euclid TIF Bonds \$ 131,800 \$ 260,000 \$ 253,000 Interest on Bonds \$ 334,000 \$ 260,000 \$ 253,000 Interest on Bonds \$ 3365,820 \$ 384,605 \$ 385,343 Nontax Revenue Refunding Bonds - Stadium \$ 75 \$ 7 \$ 7 Transfer to Other Subclass \$ 75 \$ 7 \$ 7 Bonds Redeemed \$ 1,365,000 \$ 1,405,000 \$ 1,455,000 Interest on Bonds \$ 191,555 \$ 1,492,38 \$ 102,873 Interest on Bonds \$ 1,365,000 \$ 1,495,000 \$ 1,455,000 Interest on Bonds \$ 191,555 \$ 1,492,38 \$ 102,873 Bonds Redeemed \$ 2,360,000 \$ 2,425,000 \$ 2,495,000 Interest on Bonds \$ 90,000 \$ 2,495,000 \$ 2,861,032 \$ 2,861,032 \$ 2,861,032 \$ 2,861,032 \$ 2,861,032 \$ 2,8		•		•		•	
2013A Core City Fund Bonds Redeemed \$ 975,000 \$ 1,050,000 \$ 1,100,000 Interest on Bonds 334,024 3136,388 128,513 Lower Euclid TIF Bonds \$ 234,000 \$ 260,000 \$ 253,000 Interest on Bonds 3131,820 \$ 124,605 \$ 385,334 Pondata Revenue Refunding Bonds - Stadium \$ 365,820 \$ 384,605 \$ 385,343 Nontax Revenue Refunding Bonds - Stadium \$ 75 \$ 76 \$ 76 Transfer to Other Subclass \$ 75 \$ 1,405,000 \$ 1,455,000 Bonds Redeemed \$ 1,365,000 \$ 1,405,000 \$ 1,455,000 Interest on Bonds \$ 191,555 \$ 1,554,238 \$ 10,287,000 Interest on Bonds \$ 2,360,000 \$ 2,425,000 \$ 2,495,000 Interest on Bonds \$ 2,360,000 \$ 2,425,000 \$ 2,495,000 Interest on Bonds \$ 190,000 \$ 190,000 \$ 190,000 Interest on Bonds \$ 190,000 \$ 190,000 \$ 190,000 Interest on Bonds \$ 190,000 \$ 190,000 \$ 190,000 Bond	interest on boiles	ς		ς		ς	·
Bonds Redeemed \$ 975,000 \$ 1,050,000 \$ 1,100,000 Interest on Bonds 134,024 136,388 128,513 Lower Euclid TIF Bonds \$ 1,109,024 \$ 1,186,388 \$ 1,285,513 Bonds Redeemed \$ 234,000 \$ 260,000 \$ 253,000 Interest on Bonds 3131,820 \$ 124,605 \$ 132,343 Nontax Revenue Refunding Bonds - Stadium \$ 75 \$ — \$ — Transfer to Other Subclass \$ 75 \$ — \$ — Bonds Redeemed \$ 1,365,000 \$ 1,405,000 \$ 1,455,000 Interest on Bonds \$ 191,555 \$ 1,405,000 \$ 1,455,000 Interest on Bonds \$ 1,365,000 \$ 1,405,000 \$ 1,455,000 Interest on Bonds \$ 191,555 \$ 1,405,000 \$ 1,557,873 Bonds Redeemed \$ 2,360,000 \$ 2,425,000 \$ 2,495,000 Interest on Bonds \$ 50,563 \$ 439,316 \$ 36,082 Bonds Redeemed \$ 190,000 \$ 190,000 \$ 195,000 Interest on Bonds \$ 39,55 \$ 22,55,26 \$ 226,879 <	2013A Core City Fund	Y	3,300,000	7	3,370,373	Ÿ	3,372,230
S	•	\$	975,000	\$	1,050,000	\$	1,100,000
Lower Euclid TIF Bonds Bonds Redeemed \$ 234,000 \$ 260,000 \$ 253,000 Interest on Bonds 131,820 124,605 132,343 \$ 365,820 \$ 384,605 \$ 385,343 Nontax Revenue Refunding Bonds - Stadium Transfer to Other Subclass \$ 75 \$ — — \$ — Bonds Redeemed \$ 1,365,000 \$ 1,405,000 \$ 1,455,000 Interest on Bonds 191,552 149,238 102,873 Bonds Redeemed \$ 1,556,552 \$ 1,554,238 102,873 Bonds Redeemed \$ 2,360,000 \$ 2,425,000 \$ 2,495,000 Interest on Bonds \$ 505,633 \$ 439,316 366,082 Bonds Redeemed \$ 190,000 \$ 190,000 \$ 195,000 Interest on Bonds \$ 190,000 \$ 195,000 \$ 195,000 Bonds Redeemed \$ 190,000 \$ 190,000 \$ 195,000 Interest on Bonds \$ 39,155 \$ 35,526 31,897 Bonds Redeemed \$ 780,000 \$ 795,000 Interest on Bonds \$ 780,000 \$ 795	Interest on Bonds		134,024		136,388		128,513
Bonds Redeemed \$ 234,000 \$ 260,000 \$ 253,000 Interest on Bonds 131,820 124,605 132,343 Nontax Revenue Refunding Bonds - Stadium \$ 365,820 \$ 384,605 \$ 385,343 Nontax Revenue Refunding Bonds - Stadium \$ 75 \$ — — \$ — — Transfer to Other Subclass \$ 75 \$ — — \$ — — 2014 Core City Bonds \$ 1,365,000 \$ 1,405,000 \$ 1,455,000 Interest on Bonds \$ 191,552 \$ 149,238 \$ 10,2873 2015 Core City Bonds \$ 1,556,552 \$ 1,554,238 \$ 1,557,873 Bonds Redeemed \$ 2,360,000 \$ 2,425,000 \$ 2,495,000 Interest on Bonds \$ 505,633 \$ 439,316 \$ 366,082 Bonds Redeemed \$ 190,000 \$ 190,000 \$ 195,000 Interest on Bonds \$ 39,155 \$ 35,526 \$ 1,897 2021 Core City Bonds \$ 229,155 \$ 225,526 \$ 226,897 2021 Core City Bonds \$ 229,155 \$ 780,000 \$ 795,000 Interest on Bonds \$ 7 \$ 780,000 \$ 795,000<		\$	1,109,024	\$	1,186,388	\$	1,228,513
Interest on Bonds 131,820 124,605 132,343 Nontax Revenue Refunding Bonds - Stadium Transfer to Other Subclass \$ 75 \$ — \$ — Transfer to Other Subclass \$ 75 \$ — \$ — 2014 Core City Bonds \$ 1,365,000 \$ 1,405,000 \$ 1,455,000 Interest on Bonds \$ 191,552 \$ 149,238 \$ 102,873 2015 Core City Bonds \$ 1,556,552 \$ 1,554,238 \$ 1,557,873 Bonds Redeemed \$ 2,360,000 \$ 2,425,000 \$ 2,495,000 Interest on Bonds \$ 505,633 \$ 439,316 366,102 Interest on Bonds \$ 190,000 \$ 190,000 \$ 195,000 Interest on Bonds \$ 190,000 \$ 195,000 \$ 195,000 Interest on Bonds \$ 229,155 \$ 225,526 \$ 226,897 2021 Core City Bonds \$ 229,155 \$ 225,526 \$ 226,897 2021 Core City Bonds \$ 39,155 \$ 780,000 \$ 795,000 Interest on Bonds \$ 9 \$ 780,000 \$ 795,000 Interest on Bonds \$ 7,063,001 \$ 1,062,740 <td>Lower Euclid TIF Bonds</td> <td></td> <td></td> <td></td> <td></td> <td></td> <td></td>	Lower Euclid TIF Bonds						
Nontax Revenue Refunding Bonds - Stadium Transfer to Other Subclass \$ 75 \$ — \$ — Transfer to Other Subclass \$ 75 \$ — \$ — 2014 Core City Bonds \$ 1,365,000 \$ 1,405,000 \$ 1,455,000 Interest on Bonds 191,552 149,238 102,873 2015 Core City Bonds \$ 1,556,552 \$ 1,554,238 \$ 1,557,873 2015 Core City Bonds \$ 2,360,000 \$ 2,425,000 \$ 2,495,000 Interest on Bonds 505,633 439,316 366,082 2020 Core City Bonds \$ 190,000 \$ 190,000 \$ 195,000 Interest on Bonds 39,155 35,526 31,897 2021 Core City Bonds \$ 229,155 \$ 225,526 \$ 226,897 2021 Core City Bonds \$ 9 \$ 780,000 \$ 795,000 Interest on Bonds \$ 9 \$ 780,000 \$ 795,000 Interest On Bonds \$ 9 \$ 780,000 \$ 795,000 Interest on Bonds \$ 9 \$ 780,000 \$ 795,000 Interest on Bonds \$ 10,520,000 \$ 12	Bonds Redeemed	\$	234,000	\$	260,000	\$	253,000
Nontax Revenue Refunding Bonds - Stadium Transfer to Other Subclass \$ 75 \$ — \$ — 2014 Core City Bonds \$ 1,365,000 \$ 1,405,000 \$ 1,455,000 Interest on Bonds 191,552 149,238 102,873 2015 Core City Bonds \$ 1,556,552 \$ 1,554,238 \$ 1,557,873 2015 Core City Bonds \$ 2,360,000 \$ 2,425,000 \$ 2,495,000 Interest on Bonds \$ 505,633 \$ 439,316 \$ 366,082 2020 Core City Bonds \$ 190,000 \$ 190,000 \$ 195,000 Interest on Bonds \$ 39,155 \$ 35,526 \$ 31,897 2021 Core City Bonds \$ 229,155 \$ 225,526 \$ 226,897 2021 Core City Bonds \$ 39,155 \$ 35,526 \$ 31,897 Bonds Redeemed \$ 9 \$ 780,000 \$ 795,000 Interest on Bonds \$ 7 \$ 780,000 \$ 795,000 Interest on Bonds \$ 7 \$ 10,63,014 \$ 1,062,740 Subordinate Lien Income Tax Bonds \$ 10,520,000 \$ 12,550,000 \$ 13,930,000 Interest on Bonds <td>Interest on Bonds</td> <td></td> <td>131,820</td> <td></td> <td>124,605</td> <td></td> <td>132,343</td>	Interest on Bonds		131,820		124,605		132,343
Transfer to Other Subclass \$ 75 \$ — \$ — 2014 Core City Bonds \$ 1,365,000 \$ 1,405,000 \$ 1,455,000 Interest on Bonds 191,552 149,238 102,873 2015 Core City Bonds \$ 1,556,552 \$ 1,554,238 \$ 1,557,873 Bonds Redeemed \$ 2,360,000 \$ 2,425,000 \$ 2,495,000 Interest on Bonds \$ 505,633 439,316 366,082 Bonds Redeemed \$ 190,000 \$ 190,000 \$ 195,000 Interest on Bonds \$ 39,155 35,526 31,897 2021 Core City Bonds \$ 229,155 \$ 225,526 \$ 226,897 2021 Core City Bonds \$ 39,155 35,526 31,897 Bonds Redeemed \$ 795,000 \$ 795,000 \$ 795,000 Interest on Bonds \$ 7 \$ 780,000 \$ 795,000 Interest on Bonds \$ 7 \$ 780,000 \$ 795,000 Subordinate Lien Income Tax Bonds \$ 10,520,000 \$ 12,550,000 \$ 13,930,000 Interest on Bonds \$ 13,808,923 15,674,174 15,043,459		\$	365,820	\$	384,605	\$	385,343
2014 Core City Bonds \$ 75 \$ — \$ — \$ — \$ Bonds Redeemed \$ 1,365,000 \$ 1,405,000 \$ 1,455,000 Interest on Bonds 191,552 149,238 102,873 2015 Core City Bonds \$ 1,556,552 \$ 1,554,238 \$ 1,557,873 Bonds Redeemed \$ 2,360,000 \$ 2,425,000 \$ 2,495,000 Interest on Bonds 505,633 439,316 366,082 2020 Core City Bonds \$ 190,000 \$ 190,000 \$ 195,000 Interest on Bonds 39,155 35,526 31,897 2021 Core City Bonds \$ 229,155 \$ 225,526 \$ 226,897 2021 Core City Bonds \$ 9 \$ 780,000 \$ 795,000 Interest on Bonds \$ 9 \$ 780,000 \$ 795,000 Interest on Bonds \$ 9 \$ 1,063,014 \$ 1,062,740 Subordinate Lien Income Tax Bonds \$ 10,520,000 \$ 13,930,000 Interest on Bonds \$ 13,808,923 15,674,174 15,043,459 Transfer to Other Subclass 222,812 — 6 — 6	Nontax Revenue Refunding Bonds - Stadium						
2014 Core City Bonds Bonds Redeemed \$ 1,365,000 \$ 1,405,000 \$ 1,455,000 Interest on Bonds 191,552 149,238 102,873 \$ 1,556,552 \$ 1,554,238 \$ 1,557,873 2015 Core City Bonds \$ 2,360,000 \$ 2,425,000 \$ 2,495,000 Interest on Bonds \$ 050,633 439,316 366,082 2020 Core City Bonds \$ 190,000 \$ 190,000 \$ 195,000 Interest on Bonds 39,155 35,526 31,897 \$ 229,155 \$ 225,526 \$ 226,897 2021 Core City Bonds \$ 29,915 \$ 225,526 \$ 226,897 2021 Core City Bonds \$ 795,000 \$ 795,000 \$ 795,000 Interest on Bonds \$ 9 \$ 780,000 \$ 795,000 Interest on Bonds \$ 7 \$ 1,063,014 \$ 1,062,740 Subordinate Lien Income Tax Bonds \$ 10,520,000 \$ 12,550,000 \$ 13,930,000 Interest on Bonds \$ 13,808,923 15,674,174 15,043,459 Transfer to Other Subclass 222,812 — — — — </td <td>Transfer to Other Subclass</td> <td>\$</td> <td>75</td> <td>\$</td> <td>_</td> <td>\$</td> <td>_</td>	Transfer to Other Subclass	\$	75	\$	_	\$	_
Bonds Redeemed \$ 1,365,000 \$ 1,405,000 \$ 1,455,000 Interest on Bonds 191,552 149,238 102,873 \$ 1,556,552 \$ 1,554,238 \$ 1,557,873 2015 Core City Bonds \$ 2,360,000 \$ 2,425,000 \$ 2,495,000 Interest on Bonds \$ 055,633 439,316 366,082 2020 Core City Bonds \$ 190,000 \$ 190,000 \$ 195,000 Interest on Bonds 39,155 35,526 31,897 2021 Core City Bonds \$ 229,155 \$ 225,526 226,897 2021 Core City Bonds \$ 790,000 \$ 795,000 Interest on Bonds \$ 780,000 \$ 795,000 Interest on Bonds \$ 780,000 \$ 795,000 Subordinate Lien Income Tax Bonds \$ 1,063,014 \$ 1,062,740 Bonds Redeemed \$ 10,520,000 \$ 12,550,000 \$ 13,930,000 Interest on Bonds \$ 13,808,923 15,674,174 15,043,459 Transfer to Other Subclass 222,812 — — — —		\$	75	\$	_	\$	_
Interest on Bonds 191,552 149,238 102,873 2015 Core City Bonds \$ 1,556,552 \$ 1,554,238 \$ 1,557,873 Bonds Redeemed \$ 2,360,000 \$ 2,425,000 \$ 2,495,000 Interest on Bonds 505,633 439,316 366,082 2020 Core City Bonds \$ 190,000 \$ 190,000 \$ 195,000 Interest on Bonds 39,155 35,526 31,897 2021 Core City Bonds \$ 229,155 225,526 226,897 Bonds Redeemed \$ 780,000 \$ 795,000 Interest on Bonds \$ 780,000 \$ 795,000 Interest on Bonds \$ 780,000 \$ 795,000 Subordinate Lien Income Tax Bonds \$ 780,000 \$ 1,063,014 \$ 1,062,740 Subordinate Lien Income Tax Bonds \$ 10,520,000 \$ 12,550,000 \$ 13,930,000 Interest on Bonds \$ 13,808,923 15,674,174 15,043,459 Transfer to Other Subclass 222,812 — 6 — 6	•						
2015 Core City Bonds \$ 1,556,552 \$ 1,554,238 \$ 1,557,873 Bonds Redeemed \$ 2,360,000 \$ 2,425,000 \$ 2,495,000 Interest on Bonds 505,633 439,316 366,082 2020 Core City Bonds \$ 190,000 \$ 190,000 \$ 195,000 Interest on Bonds 39,155 35,526 31,897 2021 Core City Bonds \$ 229,155 \$ 225,526 226,897 2021 Core City Bonds \$ 780,000 \$ 795,000 Interest on Bonds \$ 780,000 \$ 795,000 Interest on Bonds \$ 780,000 \$ 10,62,740 Subordinate Lien Income Tax Bonds \$ 10,520,000 \$ 12,550,000 \$ 13,930,000 Interest on Bonds \$ 13,808,923 15,674,174 15,043,459 Transfer to Other Subclass 222,812 — — — —	Bonds Redeemed	\$	1,365,000	\$	1,405,000	\$	1,455,000
2015 Core City Bonds Bonds Redeemed \$ 2,360,000 \$ 2,425,000 \$ 2,495,000 Interest on Bonds 505,633 439,316 366,082 \$ 2,865,633 \$ 2,864,316 \$ 2,861,082 2020 Core City Bonds \$ 190,000 \$ 190,000 \$ 195,000 Interest on Bonds 39,155 35,526 31,897 2021 Core City Bonds \$ 229,155 \$ 225,526 \$ 226,897 2021 Core City Bonds \$ 780,000 \$ 795,000 Interest on Bonds \$ 780,000 \$ 795,000 Interest on Bonds \$ 1,063,014 \$ 1,062,740 \$ 205 Core City Bonds \$ 1,063,014 \$ 1,062,740 \$ 202 Core City Bonds \$ 1,063,014 \$ 1,062,740 Interest on Bonds \$ 10,520,000 \$ 12,550,000 \$ 13,930,000 Interest on Bonds 13,808,923 15,674,174 15,043,459 Transfer to Other Subclass 222,812 — — —	Interest on Bonds		191,552		149,238		102,873
Bonds Redeemed \$ 2,360,000 \$ 2,425,000 \$ 2,495,000 Interest on Bonds 505,633 439,316 366,082 2020 Core City Bonds \$ 2,865,633 \$ 2,864,316 \$ 2,861,082 Bonds Redeemed \$ 190,000 \$ 190,000 \$ 195,000 Interest on Bonds 39,155 35,526 31,897 2021 Core City Bonds \$ 229,155 \$ 225,526 \$ 226,897 Bonds Redeemed \$ 780,000 \$ 795,000 Interest on Bonds \$ 780,000 \$ 795,000 Interest on Bonds \$ 1,063,014 \$ 1,062,740 Subordinate Lien Income Tax Bonds \$ 10,520,000 \$ 12,550,000 \$ 13,930,000 Interest on Bonds 13,808,923 15,674,174 15,043,459 Transfer to Other Subclass 222,812 — — —		\$	1,556,552	\$	1,554,238	\$	1,557,873
Interest on Bonds 505,633 439,316 366,082 2020 Core City Bonds \$ 2,865,633 \$ 2,864,316 \$ 2,861,082 Bonds Redeemed \$ 190,000 \$ 190,000 \$ 195,000 Interest on Bonds 39,155 35,526 31,897 2021 Core City Bonds \$ 229,155 \$ 225,526 \$ 226,897 Bonds Redeemed \$ 780,000 \$ 795,000 Interest on Bonds \$ 780,000 \$ 795,000 \$ 2021 Core City Bonds \$ 780,000 \$ 795,000 Interest on Bonds \$ 1,063,014 \$ 1,062,740 Subordinate Lien Income Tax Bonds \$ 10,520,000 \$ 12,550,000 \$ 13,930,000 Interest on Bonds 13,808,923 15,674,174 15,043,459 Transfer to Other Subclass 222,812 — — — —	•						
\$ 2,865,633 \$ 2,864,316 \$ 2,861,082 2020 Core City Bonds		\$		\$		\$	
2020 Core City Bonds Bonds Redeemed \$ 190,000 \$ 190,000 \$ 195,000 Interest on Bonds 39,155 35,526 31,897 \$ 229,155 \$ 225,526 \$ 226,897 2021 Core City Bonds \$ 780,000 \$ 795,000 Interest on Bonds \$ 780,000 \$ 795,000 Interest on Bonds \$ 1,063,014 \$ 1,062,740 Subordinate Lien Income Tax Bonds \$ 10,520,000 \$ 12,550,000 \$ 13,930,000 Interest on Bonds 13,808,923 15,674,174 15,043,459 Transfer to Other Subclass 222,812 — — —	Interest on Bonds		505,633		439,316		366,082
Bonds Redeemed \$ 190,000 \$ 190,000 \$ 195,000 Interest on Bonds 39,155 35,526 31,897 \$ 229,155 \$ 225,526 \$ 226,897 2021 Core City Bonds Bonds Redeemed \$ — \$ 780,000 \$ 795,000 Interest on Bonds — \$ 1,063,014 \$ 1,062,740 Subordinate Lien Income Tax Bonds Bonds Redeemed \$ 10,520,000 \$ 12,550,000 \$ 13,930,000 Interest on Bonds 13,808,923 15,674,174 15,043,459 Transfer to Other Subclass 222,812 — — —		\$	2,865,633	\$	2,864,316	\$	2,861,082
Interest on Bonds 39,155 35,526 31,897 \$ 229,155 \$ 225,526 \$ 226,897 2021 Core City Bonds \$ 780,000 \$ 795,000 Bonds Redeemed \$ - \$ 283,014 267,740 Interest on Bonds \$ - \$ 1,063,014 \$ 1,062,740 Subordinate Lien Income Tax Bonds \$ 10,520,000 \$ 12,550,000 \$ 13,930,000 Interest on Bonds 13,808,923 15,674,174 15,043,459 Transfer to Other Subclass 222,812 — — —	•	,	100.000	٠	100.000	÷	105.000
\$ 229,155 \$ 225,526 \$ 226,897 2021 Core City Bonds \$ 780,000 \$ 795,000 Bonds Redeemed \$ — \$ 780,000 \$ 795,000 Interest on Bonds — 283,014 267,740 \$ — \$ 1,063,014 \$ 1,062,740 Subordinate Lien Income Tax Bonds \$ 10,520,000 \$ 12,550,000 \$ 13,930,000 Interest on Bonds 13,808,923 15,674,174 15,043,459 Transfer to Other Subclass 222,812 — — —		\$		\$	•	\$	
2021 Core City Bonds Bonds Redeemed \$ — \$ 780,000 \$ 795,000 Interest on Bonds — 283,014 267,740 \$ — \$ 1,063,014 \$ 1,062,740 Subordinate Lien Income Tax Bonds Bonds Redeemed \$ 10,520,000 \$ 12,550,000 \$ 13,930,000 Interest on Bonds 13,808,923 15,674,174 15,043,459 Transfer to Other Subclass 222,812 — — — —	Interest on Bonds						
Bonds Redeemed \$ 780,000 \$ 795,000 Interest on Bonds — 283,014 267,740 \$ — \$ 1,063,014 \$ 1,062,740 Subordinate Lien Income Tax Bonds Bonds Redeemed \$ 10,520,000 \$ 12,550,000 \$ 13,930,000 Interest on Bonds 13,808,923 15,674,174 15,043,459 Transfer to Other Subclass 222,812 — — —	2024 Care City Barela	\$	229,155	\$	225,526	\$	226,897
Interest on Bonds — 283,014 267,740 \$ \$ 1,063,014 \$ 1,062,740 Subordinate Lien Income Tax Bonds Bonds Redeemed \$ 10,520,000 \$ 12,550,000 \$ 13,930,000 Interest on Bonds 13,808,923 15,674,174 15,043,459 Transfer to Other Subclass 222,812 — — —	•	ċ		ċ	700 000	ċ	705 000
Subordinate Lien Income Tax Bonds \$ 1,062,740 Bonds Redeemed \$ 10,520,000 \$ 12,550,000 \$ 13,930,000 Interest on Bonds 13,808,923 15,674,174 15,043,459 Transfer to Other Subclass 222,812 — — —		Ş	_	Ş		Ş	
Subordinate Lien Income Tax Bonds Bonds Redeemed \$ 10,520,000 \$ 12,550,000 \$ 13,930,000 Interest on Bonds 13,808,923 15,674,174 15,043,459 Transfer to Other Subclass 222,812 — — —	interest on Bonds						.
Bonds Redeemed \$ 10,520,000 \$ 12,550,000 \$ 13,930,000 Interest on Bonds 13,808,923 15,674,174 15,043,459 Transfer to Other Subclass 222,812 — —	Subardinata Lian Incomo Tay Ronds	\$	_	\$	1,063,014	\$	1,062,740
Interest on Bonds 13,808,923 15,674,174 15,043,459 Transfer to Other Subclass 222,812 — —		ς .	10 520 000	\$	12 550 000	\$	13 930 000
Transfer to Other Subclass 222,812		Ţ		J		Ţ	
					13,077,174		13,073,733
\ \\ \\ \\ \\ \\ \\ \\ \\ \\ \\ \\ \\ \	Harister to Other Jupetass	\$	24,551,735	\$	28,224,174	\$	28,973,459



	2021 Actual	ı	2022 Unaudited	2023 Budget		
Subordinate Lien Inc. Tax Bonds (2014A)	 					
Bonds Redeemed	\$ 1,000,000	\$	1,030,000	\$	1,080,000	
Interest on Bonds	310,178		95,600		44,100	
	\$ 1,310,178	\$	1,125,600	\$	1,124,100	
Sinking Fund Operations						
Personnel	\$ 234,357	\$	231,438	\$	272,318	
Other	494,200		490,867		744,470	
	\$ 728,557	\$	722,305	\$	1,016,788	
Total Expenditures	\$ 76,293,210	\$	82,780,383	\$	87,936,383	



CITY OF CLEVELAND SINKING FUND COMMISSION FUTURE DEBT SERVICE REQUIREMENTS UNVOTED TAX SUPPORTED OBLIGATIONS

PURPOSE	MONTH DUE	ISSUE DATE	MATURITY DATE	INTEREST RATE	12/31/22 BALANCE	2023 PRINCIPAL	2023 INTEREST	TOTAL DUE
TORGOSE	DCL	Dille	Dille	ICIL	Brilline	TRII. (CII TIE	INTEREST	DCL
BRIDGES & ROADS	JUNE/DEC.	2012	2030	VAR	2,295,000	1,120,000	114,750	1,234,750
BRIDGES & ROADS	JUNE/DEC.	2016A	2033	VAR	17,015,000	1,235,000	659,200	1,894,200
BRIDGES & ROADS	JUNE/DEC.	2018	2043	VAR	53,145,000	1,550,000	2,449,400	3,999,400
BRIDGES & ROADS	JUNE/DEC.	2019A	2037	VAR	19,745,000	985,000	756,400	1,741,400
BRIDGES & ROADS	JUNE/DEC.	2020A	2038	VAR	20,430,000	1,005,000	608,600	1,613,600
BRIDGES & ROADS	JUNE/DEC.	2021A	2039	VAR	15,825,000	765,000	403,750	1,168,750
BRIDGES & ROADS	JUNE/DEC.	2022A	2041	VAR	4,975,000	160,000	248,750	408,750
CEMETERY IMPROVEMENT	JUNE/DEC.	2012	2032	VAR	305,000	25,000	15,250	40,250
HEAVY VEHICLES	JUNE/DEC.	2022A	2032	VAR	7,805,000	620,000	390,250	1,010,250
LIGHT VEHICLES	JUNE/DEC.	2022A	2027	VAR	3,995,000	725,000	199,750	924,750
NEIGHBORHOOD DEVELOPMEN'	JUNE/DEC.	2020A	2040	VAR	1,615,000	70,000	46,131	116,131
PARKS & RECREATION	JUNE/DEC.	2012	2032	VAR	390,000	190,000	19,500	209,500
PARKS & RECREATION	JUNE/DEC.	2016A	2027	VAR	335,000	60,000	16,150	76,150
PARKS & RECREATION	JUNE/DEC.	2018	2046	VAR	15,150,000	360,000	669,988	1,029,988
PARKS & RECREATION	JUNE/DEC.	2019A	2043	VAR	10,280,000	325,000	362,800	687,800
PARKS & RECREATION	JUNE/DEC.	2020A	2048	VAR	20,915,000	550,000	559,525	1,109,525
PARKS & RECREATION	JUNE/DEC.	2021A	2049	VAR	20,860,000	550,000	557,650	1,107,650
PARKS & RECREATION	JUNE/DEC.	2022A	2051	VAR	14,700,000	235,000	735,000	970,000
PUBLIC FACILITIES	JUNE/DEC.	2012	2030	VAR	1,630,000	795,000	81,500	876,500
PUBLIC FACILITIES	JUNE/DEC.	2016A	2026	VAR	2,275,000	530,000	108,450	638,450
PUBLIC FACILITIES	JUNE/DEC.	2018	2031	VAR	3,965,000	360,000	188,150	548,150
PUBLIC FACILITIES	JUNE/DEC.	2019A	2036	VAR	15,060,000	825,000	588,700	1,413,700
PUBLIC FACILITIES	JUNE/DEC.	2020A	2037	VAR	13,195,000	705,000	403,950	1,108,950
PUBLIC FACILITIES	JUNE/DEC.	2021A	2036	VAR	15,970,000	980,000	417,300	1,397,300
PUBLIC FACILITIES	JUNE/DEC.	2022A	2050	VAR	14,435,000	245,000	721,750	966,750
REFUNDING JUDGMENT BONDS	JUNE/DEC.	2016B	2033	VAR	4,260,000	0	207,882	207,882
SERIES 2005 REFUNDING	APR/OCT	2005	2023	VAR	2,655,000	2,655,000	146,025	2,801,025
SERIES 2007C REFUNDING	MAY/NOV	2007C	2027	VAR	6,675,000	1,935,000	350,438	2,285,438
SERIES 2015 REFUNDING	JUNE/DEC.	2015	2029	VAR	33,960,000	7,150,000	1,684,250	8,834,250
SERIES 2016 REFUNDING	JUNE/DEC.	2016A	2032	VAR	16,030,000	1,745,000	705,400	2,450,400
SERIES 2021 REFUNDING	JUNE/DEC.	2021A	2031	VAR	1,190,000	0	35,700	35,700
T-4-1				_	261 000 000	20 455 000	14 452 229	42.007.229
Total				_	361,080,000	28,455,000	14,452,338	42,907,338

Internal Service Funds



This fund group provides services to other City Divisions. Their operations are supported by charges to user Divisions.



Internal Service Funds (ISFs) in the City of Cleveland are meant to provide internal support functions for divisions within the city. The City's ISFs were created to realize the following benefits:

- **Cost Control** serves as a means to manage expenses. For example, having a motor vehicle repair shop is cheaper than outsourcing vehicle repairs whenever a City vehicle breaks down.
- **Resource Management** seeks to effectively and efficiently deploy resources on a needed basis. For example, how much paper supply is needed to minimize inventory storage?
- **Budget Planning** is the method developed for attaining estimated itemized expenses and income from anticipated sources.
- Capital Plan focuses on resource and expenditure plan to acquire capital assets. For example, acquiring a new vehicle might require temporarily raising reimbursement rates to satisfy any financial sources used.
- Financial Transaction Tracking is the process of monitoring and recording events affecting the business (i.e. knowing how much was spent on outgoing mail)

The City of Cleveland currently has eight different ISFs. Each of the ISFs are tasked with specific objectives that should satisfy customer needs, resource management and fiscal management.

Type of ISF	Objective							
Sinking Fund	To assist and monitor debt service activity							
Telecommunication	Supervises the City's telephone communications network, equipment, services and customer services.							
Motor Vehicle and Maintenance	Control and supervise the procurement, custody, maintenance repair and assignment for use of all motorized equipment.							
Printing	Control and supervise the printing, microfilming, Photostatting, blueprinting, mimeographing or other reproduction of material required for use by any department or division of the City							
Storeroom	Properly stamp and mail departments and divisions outgoing mail.							
Radio	Oversee, monitor and regulate the City's radio communications system							
Health Fund	To service health care clams and program costs (Self Insurance)							
Prescription Fund	To service prescription claims and program costs (Self Insurance)							

Internal Service Funds Goals

- Provide services to divisions that satisfies demand and pricing transparency.
- Recovery of full cost (breakeven) to run service center.
- Implement rate strategies that adequately cover cost, focusing on delivering lower rates than industry standards.
- Maintain inventory of materials and supplies.
- Plan capital expenditures with identification of funding resources, or reserve mechanisms.



Internal Service Funds Cost Strategy

The City of Cleveland requires ISFs to adequately recover all direct costs associated with each fund. The different type of direct cost includes; personnel cost, materials and supplies, service and maintenance contracts.

Internal Service Fund Revenue Reimbursement Strategy

Revenue reimbursements (chargebacks) are usually done a monthly basis to individual divisions. Below is a breakdown of the reimbursement (rate) strategy maintained by each ISF:

Type of ISF	Reimbursement Strategy									
Sinking Fund	Chargeback to divisions that issue debt									
Telecommunication	Actual invoice: received from service providers (AT&T for example), based on									
	device numbers and service agreements									
	Overhead: Rate set to recover personnel service provided.									
Motor Vehicle and	Maintenance work: Labor hour and material usage									
Maintenance	Carpooling: Miles rate times miles driven									
	Fuel: Gallon rate times gallon refueled									
Printing	Paper Supply: Carton Rate times carton(s) ordered									
	Copier Meter: Rate times number of copier count (meter read)									
	Special Order: Various rates based on clients' needs									
Storeroom	Mailing rate times number of outgoing mail									
Radio	Chargeback to divisions that utilize radios on a per unit basis									
Health Fund	Medical Rate (driven by headcount in each division)									
Prescription Fund	Prescription Rate (driven by headcount in each division)									

Revenue reimbursements are monitored monthly, which are used to project ending retained earnings balance. If projection shows high retained earnings or low retained earnings, a rate review is instituted, and credits to divisions are planned if needed.

Case Study: Division of Printing (An Internal Service Fund)

The Division of Printing currently uses the computer program known as, Franking Estimating System, when it comes to special order work. Printing the budget book would be considered a special order. The Franklin Estimating System usually gives the minimum selling rates based on average production costs gathered from efficiently run plants in the United States. The division then compares their internal rate with the result of the Franklin system, which should be equal or lower.

The Division of Printing charges \$0.025 for each photocopy printed (copier meter charges). The rate covers administrative, maintenance, and contractual obligations with vendors.

Paper supplies are usually charged based on how many cartons are ordered.

The Division of Printing plans for capital acquisitions by temporary increasing their rates. This increase helps with building large retained earnings, and thus leading to the capital acquisition.



	-	2020 Actual		2021 Actual		2022 Jnaudited		2023 Budget		\$ Change	% Change
SINKING FUND											
RECEIPTS	\$	847,000	\$	885,365	\$	673,581	\$	781,308	\$	107,727	16%
EXPENDITURES		719,869		728,557		722,305		1,016,788		294,483	41%
Net	\$	127,131	\$	156,808	\$	(48,724)	\$	(235,480)	\$	(186,756)	383%
Decertifications		_		_		_		_			_
Beginning Balance		1,077		128,208		285,016		236,292			_
Ending Balance	\$	128,208	\$	285,016	\$	236,292	\$	812	\$	(235,480)	-100%
FT Staffing Levels		2		2		2		2			%
TELEPHONE EXCHANGE											
RECEIPTS	\$	11,787,619	\$	11,448,157	\$	11,954,704	\$	15,688,743	\$	3,734,039	31%
EXPENDITURES	7	11,742,476	4	11,720,397	7	11,872,974	7	14,034,405	,	2,161,431	18%
Net	\$	45,143	\$	(272,240)	\$	81,730	\$	1,654,338	\$	1,572,608	1,924
Decertifications	*		4	18	*		*	1,03 1,330	*	1,572,000	%
Beginning Balance		60,254 795,238		900,635		43,996 628,413		— 754,139			_
Ending Balance	\$	900,635	\$	628,413	\$	754,139	<u> </u>	2,408,477	\$	1,654,338	219%
FT Staffing Levels	<u></u>	17	-	16	<u></u>	16	<u></u>	2,400,477	-	5	31%
11 Stalling Levels		17		10		10		21		,	3170
RADIO											
RECEIPTS	\$	2,525,852	\$	5,170,287	\$	3,659,332	\$	5,564,702	\$	(132,916)	-4%
EXPENDITURES		3,225,142		5,499,357		3,310,224		5,564,702		836,642	25%
Net		(699,290)		(329,070)		349,108		_	\$	(969,558)	-278%
Decertifications		78,301		4,948		11,756		_			_
Beginning Balance		1,271,782		650,793		326,671		687,535			
Ending Balance	\$	650,793	\$	326,671	\$	687,535	\$	687,535	\$	(525,894)	-76%
FT Staffing Levels		6		4		4		8		2	50 %
MOTOR VEHICLE MAINTENANCE											
RECEIPTS	\$	18,977,261	\$	22,113,403	\$	26,748,325	\$	24,271,848	\$	(2,476,477)	-9%
EXPENDITURES		20,545,575		20,909,574		23,852,425		24,258,873		406,448	2%
Net	\$	(1,568,314)	\$	1,203,829	\$	2,895,900	\$	12,975	\$	(2,882,925)	-1009
Decertifications		2,746		9,115		5,033		_			=
Beginning Balance		4,029,004		2,463,436		3,676,381		6,577,314			_
Ending Balance	\$	2,463,436	\$	3,676,381	\$	6,577,314	\$	6,590,289	\$	12,975	0%
			_								



		2020 Actual		2021 Actual		2022 Unaudited	 2023 Budget	\$ Change		% Change
PRINTING & REPRODUCTION										
RECEIPTS	\$	1,964,361	\$	2,252,189	\$	2,561,978	\$ 2,797,445	\$	235,467	9%
EXPENDITURES		2,033,966		2,139,238		2,438,011	2,812,414		374,403	15%
Net	\$	(69,605)	\$	112,951	\$	123,967	\$ (14,969)	\$	(138,936)	-1129
Decertifications		574		208		2,145	_			-
Beginning Balance		76,950		7,919		121,078	247,190			-
Ending Balance	\$	7,919	\$	121,078	\$	247,190	\$ 232,221	\$	(14,969)	-6%
FT Staffing Levels		12		11		10	12		2	20%
STOREROOM										
RECEIPTS	\$	453,690	\$	500,605	\$	471,780	\$ 607,864	\$	136,084	29%
EXPENDITURES		437,059		508,897		546,812	608,262		61,450	11%
Net	\$	16,631	\$	(8,292)	\$	(75,032)	\$ (398)	\$	74,634	-99%
Decertifications		_		4		_	_			-
Beginning Balance		67,088		83,719		75,431	399			-
Ending Balance	\$	83,719	\$	75,431	\$	399	\$ 1	\$	(398)	-100
FT Staffing Levels		1		1		1	1			%
HEALTH SELF INSURANCE FUND										
RECEIPTS	\$	87,501,266	\$	83,823,892	\$	90,943,611	\$ 99,690,182	\$	8,746,571	10%
EXPENDITURES		81,669,996		92,523,177		93,776,141	99,690,181		5,914,040	6%
Net	\$	5,831,270	\$	(8,699,285)	\$	(2,832,530)	\$ 1	\$	2,832,531	-100
Decertifications		_		2,446		34,707	_			-
Beginning Balance		17,505,369		23,336,639		14,639,800	11,841,977			-
Ending Balance	\$	23,336,639	\$	14,639,800	\$	11,841,977	\$ 11,841,978	\$	1	0%
PRESCRIPTION SELF INSURANCE	FUND									
RECEIPTS	\$	18,026,930	\$	17,298,305	\$	12,116,088	\$ 20,917,518	\$	8,801,430	73%
EXPENDITURES		15,087,354		16,173,356		16,161,873	20,917,518		4,755,645	29%
Net	\$	2,939,576	\$	1,124,949	\$	(4,045,785)	\$ 	\$	4,045,785	-1009
Decertifications		_		_		_	_			_
Beginning Balance		2,705,984		5,645,560		6,770,509	2,724,724			-
Ending Balance	_	5,645,560	_	6,770,509	ċ	2,724,724	\$ 2,724,724	\$		%



Debt Service

Sinking Fund Commission

Justin M. Bibb, President Ahmed Abonamah, Secretary Blaine Griffin, Member Elizabeth C. Hruby, Assistant Secretary

The Sinking Fund is the bond retirement fund of the City and its operations are governed by the Ohio Revised Code, the City Charter and the General Bond Ordinance. The Sinking Fund Commission consists of the Mayor, Director of Finance, and City Council President. An Assistant Secretary is appointed by the members to conduct the business of the Sinking Fund Commission. The Sinking Fund Commission is responsible for the issuance and payment of all City debt including general obligation bonds, special revenue bonds, certificates of participation, non-tax revenue bonds and tax increment financing debt.

DEBT MANAGEMENT POLICY

The Sinking Fund Commission is responsible for maintaining detailed records of the City's outstanding debt obligations until their maturity and ensuring that all debt is paid when due. The Sinking Fund Commission's composition is defined in the City Charter and its duties are outlined in the covenants of the General Bond Ordinance and the Sinking Fund Ordinance.

The Sinking Fund Commission acts as the citywide coordinator for all debt issuance and monitoring activities. This includes the sale of all general obligation, special obligation and enterprise (revenue) bonds and notes. In addition the Commission deposits on behalf of itself and the Enterprise Funds any moneys to be applied to the payment of debt charges. This includes money and investments derived from ad valorem property taxes, income tax collections, enterprise reimbursements, non-tax revenues and the proceeds of renewal bonds or notes. The Commission maintains and reconciles all bank accounts for General Obligation, Special Obligation and Enterprise (Proprietary) Obligations of the City. In addition, the Commission ensures that all debt issued by the City falls within the State's legal debt limits and that, in most cases, bonds issued to refund outstanding bonds achieve a minimum 3% debt service savings level. If permitted by the authorizing ordinance, bonds can also be refunded in order to eliminate or modify unduly restrictive covenants or to obtain a more favorable debt structure.

The City issues its general obligation bonds in connection with its overall Capital Improvement Program. Projects that have benefited from the issuance of general obligation debt include, but are not limited to, public facilities improvements, bridge and roadway improvements, cemeteries, recreation facilities, and urban redevelopment. In recent years, the City has also issued subordinate lien income tax bonds for these purposes.

The City's Enterprise Funds develop their own individual capital improvement programs and issue revenue debt as necessary to assist with the implementation of their CIP programs. The Sinking Fund Commission works jointly with each individual Enterprise Fund when issuing revenue debt, and ensures that the City complies with all debt covenants.



PROGRAM NAME:DEBT ADMINISTRATION AND RECORD MAINTENANCE

OBJECTIVES:

To ensure the proper disbursement of funds for the payment of debt by maintaining accurate records of fixed rate and variable rate debt service requirements and other schedules of cash and investments.

ACTIVITIES:

Maintain complete records of all financing transactions and outstanding debt service requirements. Respond to bondholder questions and requests. Record and reconcile all debt related activity within the City's accounting system. Process all principal and interest payments. Collect funds from Cuyahoga County, the General Fund, the Restricted Income Tax Fund, Special Revenue Funds and Enterprise Funds in order to make funds available for disbursements on a timely basis for the payment of debt service. Prepare the state required debt schedule, which certifies the amount to be paid from taxes and levying tax sufficient to cover debt service. Through an escrow agent or trustee, coordinate the investment of cash in investments permitted under the General Bond Ordinance, the Sinking Fund Ordinance and enterprise fund indentures.

PROGRAM NAME:DEBT ISSUANCE AND COMPLIANCE

OBJECTIVES:

To ensure that the City issues all debt in a cost effective manner and complies with all covenants in the General Bond Ordinance, the Sinking Fund Ordinance and in all revenue or special obligation bond indentures, as well as with all state debt limits and federal regulations governing the issuance of tax-exempt debt.

ACTIVITIES:

Coordinate the issuance of debt and other obligations by working with the Law Department, bond counsel, financial advisors, underwriters, rating agencies and insurers. Evaluate financing proposals received by the City. Determine structure of financing transactions. Coordinate the submission of continuing disclosure information pursuant to the City's various Continuing Disclosure Agreements for its bond issues in accordance with SEC Rule 15c2-12. Facilitate the required arbitrage rebate calculations required by federal regulations.

	Outrout Martin	Historic Data							
	Output Metric	2020	2021	2022					
1	Number of New Money Bond Issuances	2	2	1					
2	Number of Refunding Bond Issuances	5	2	0					
3	Savings from Bond Refunding	\$31.4 million	\$2.5 million	\$0					
4	Number of Bond Ratings Changes (Up/Down)	1	0	4					
5	Number of EMMA disclosure filings	15	16	17					



		2020 Actual		2021 Actual		2022 Unaudited		2023 Budget
Salaries and Wages								
Full Time Permanent	\$	180,239	\$	182,421	\$	183,421	\$	190,063
Longevity		875		1,000		1,000		1,175
Vacation Conversion		_		5,469		_		_
Separation Payments		_		_		_		35,000
Bonus Incentive		_		_		2,000		_
	\$	181,114	\$	188,890	\$	186,421	\$	226,238
Benefits								
Hospitalization	\$	11,264	\$	11,264	\$	11,266	\$	11,918
Prescription		2,640		2,638		2,689		2,788
Dental		504		485		464		544
Vision Care		186		199		182		216
Public Employees Retire System		25,084		26,670		25,777		26,030
Fica-Medicare		2,564		2,688		2,647		2,662
Workers' Compensation		_		1,435		1,902		1,812
Life Insurance		88		89		89		110
	\$	42,330	\$	45,467	\$	45,017	\$	46,080
Other Training & Professional Dues								
Professional Dues & Subscript	\$	261	\$	261	\$	522	\$	270
	\$	261	\$	261	\$	522	\$	270
Contractual Services								
Professional Services	\$	120,002	\$	283,630	\$	189,010	\$	220,000
County Aud & Treas Coll Fee		376,030	_	210,242	_	301,240		524,000
Matarials O Consulta-	\$	496,032	\$	493,872	\$	490,250	\$	744,000
Materials & Supplies Postage	\$	131	\$	66	\$	95	\$	200
Ostage	\$	131	\$	66	\$	95	\$	200
	\$	719,869	\$		\$		\$	1,016,788
Revenues								
		2020 Actual		2021 Actual		2022 Unaudited		2023 Budget
Miscellaneous	\$	50,000	\$	171,546	\$	54,113	\$	50,000
Other Shared Revenue	т	_	*		•	2,475	*	_
Transfers In		797,000		713,819		616,992		731,308
	\$	847,000	\$	885,365	\$	673,580	\$	781,308



COMPARISON OF STAFFING LEVEL

	No. of Employees			Salary S	chedule
Budget 2022	December 2022	Budget 2023	Position	Minimum	Maximum
			ADMINISTRATORS & OFFICIALS		
1	1	1	Assistant Secretary Of Sinking Fund	31,200.00	119,951.62
1	1	1	_		
			PROFRESSIONALS		
1	1	1	Sr Budget & Mgmt Analyst	31,200.00	94,001.90
1	1	1	_		
2	2	2	TOTAL FULL TIME		



TELEPHONE EXCHANGE

	 2020 Actual	 2021 Actual	 2022 Unaudited	 2023 Budget
Salaries and Wages				
Full Time Permanent	\$ 984,783	\$ 1,052,381	\$ 947,779	\$ 1,291,220
Longevity	4,225	4,225	5,000	4,250
Wage Settlements	4	1	_	_
Vacation Conversion	_	6,691	_	_
Separation Payments	_	580	46,957	_
Bonus Incentive	_	_	4,000	_
Overtime	858	4,316	3,477	_
	\$ 989,870	\$ 1,068,194	\$ 1,007,212	\$ 1,295,470
Benefits				
Hospitalization	\$ 186,133	\$ 198,879	\$ 166,140	\$ 273,258
Prescription	38,980	41,454	34,956	57,368
Dental	9,832	10,209	8,182	14,454
Vision Care	1,367	1,445	1,185	2,120
Public Employees Retire System	139,720	150,607	133,933	182,464
Fica-Medicare	13,191	14,218	13,568	18,733
Workers' Compensation	7,614	9,369	10,345	10,000
Life Insurance	689	736	651	1,166
Clothing Allowance	4,500	4,500	3,600	9,000
Clothing Maintenance	3,375	4,375	3,500	5,250
-	\$ 405,401	\$ 435,793	\$ 376,060	\$ 573,813
Utilities				
Cellular Servicess	\$ 783,862	\$ 1,044,386	\$ 1,446,270	\$ 1,423,743
At&T Equipment	300,926	471,875	319,152	300,000
Telephone-Ohio Bell	8,499,807	7,928,291	7,901,342	9,600,000
Telephone	515,011	631,490	725,493	620,400
Data Communication (Telephone)	12,000	_	_	_
Security & Monitoring System	38,999	21,869	27,337	23,868
	\$ 10,150,605	\$ 10,097,911	\$ 10,419,593	\$ 11,968,011
Contractual Services				
Professional Services	\$ 108,613	\$ 60,000	\$ 18,950	\$ 105,200
Parking In City Facilities	19,445	35,100	_	34,020
	\$ 128,057	\$ 95,100	\$ 18,950	\$ 139,220
Materials & Supplies				
Computer Hardware	\$ 9,434	\$ 5,328	\$ 10,013	\$ 10,000
Computer Software	2,100	_	2,500	5,000
Just In Time Office Supplies	 1,023	 1,909	 3,793	 5,000
	\$ 12,557	\$ 7,237	\$ 16,306	\$ 20,000

Internal Service Funds



TELEPHONE EXCHANGE

Expenditures (Continued)

	 2020 Actual	 2021 Actual	 2022 Unaudited	 2023 Budget
Maintenance				
Maintenance Contracts	\$ 15,390	\$ 259	\$ 23,256	\$ 26,235
Computer Software Maintenance	38,094	15,903	11,595	11,656
Maintenance Building	2,500	_	_	_
	\$ 55,984	\$ 16,161	\$ 34,852	\$ 37,891
	\$ 11,742,476	\$ 11,720,398	\$ 11,872,974	\$ 14,034,405
Revenues				
	 2020 Actual	 2021 Actual	 2022 Unaudited	 2023 Budget
Miscellaneous	\$ 11,779,181	\$ 11,447,174	\$ 11,925,007	\$ 15,668,743
Interest Earnings/Investment Income	8,439	982	29,698	20,000
	\$ 11,787,620	\$ 11,448,156	\$ 11,954,705	\$ 15,688,743



TELEPHONE EXCHANGE

COMPARISON OF STAFFING LEVEL

.	No. of Employees Budget December Budget 2022 2022 2023			Salary Schedule			
2022			Position	Minimum	Maximum		
			ADMINISTRATORS & OFFICIALS				
1	1	1	Customer Support Call Center Manger	65,000.00	112,640.51		
1	0	0	Manager Of Telecommunications	31,200.00	122,307.89		
0	1	1	Deputy Commissioner of ITS	31,200.00	117,696.06		
2	2	2	-				
			ADMINISTRATIVE SUPPORT				
2	1	1	Accountant I	16.69	23.43		
6	5	5	Telephone Operator	17.27	19.78		
8	6	6	_				
			<u>PROFESSIONALS</u>				
1	1	1	Administrative Manager	31,200.00	154,629.45		
1	0	0	Assistant Commissioner ITS	31,200.00	110,087.37		
1	1	1	Supervisor Administration Services-Data	31,200.00	62,770.08		
3	2	2	_				
			<u>TECHNICIANS</u>				
1	1	1	Telecommunications Analyst I	15.00	49.25		
5	5	5	Telecommunications Tech	35.83	37.17		
6	6	6	_				
		5	VACANT FULL TIME				
19	16	21	TOTAL FULL TIME				
			- -				
19	16	21	TOTAL DIVISION				

455

OFFICE OF RADIO COMMUNICATIONS

Brad A. Handke, Administrative Manager

Mission Statement

To operate the City's radio system in a reliable and secure manner, suitable for use by all City divisions; providing maintenance, programming services, interoperability, and improvements to the infrastructure to insure sufficient system capacity to meet the wireless communications needs of the City.

PROGRAM NAME: WIRELESS COMMUNICATIONS BUILDING PERMIT APPLICATIONS

OBJECTIVES: Ensure that wireless communications providers utilize existing, and new,

poles and structures in an efficient and non-blocking manner.

ACTIVITIES: Review building permit applications, and conduct site surveys.

PROGRAM NAME: LEASE OF FACILITIES FOR WIRELESS COMMUNICATIONS USE

OBJECTIVES: Ensure that leases for City properties by wireless communications providers

provide City divisions with fair compensation for their usage.

ACTIVITIES: Negotiate leases with wireless communications providers in conjunction

with the Law Department and the City division that owns the property or

facility.

PROGRAM NAME: ORC SERVICE CENTER FACILITIES

OBJECTIVES: Provide services related to the installation, removal and repair of 800 MHz

two-way radios from City divisions. This program also provides for drive-in services for vehicles that usually go to outside vendors for miscellaneous radio services. Also in 2008 the Service Center took on responsibility for other peripheral equipment including GPS, AVL, and some MDT/Camera

work.

ACTIVITIES: Install and remove radios for other City divisions, so as to reduce the

amount of money being spent on outside vendors. To provide service to all City divisions using 800 MHz radio equipment. This program will eliminate most of the outsourcing of radio services that the City of Cleveland does for its vehicle fleet and will help to prevent vehicles and personnel from being Out of Service. In addition the Service Center has started computer installations for the division of EMS and has continued with removing equipment related to MDT's, GPS, and AVL, from vehicles to reduce the cost of having outside vendors remove this equipment. This program will also be responsible for the maintenance of the new AMR infrastructure being

installed by Cleveland Division of Water.



PROGRAM NAME: RADIO NETWORK PARTICIPATION

OBJECTIVES: To assist in the expansion of the new Greater Cleveland Regional Radio

Network.

ACTIVITIES: Oversee the expansion of participants to the new system by assisting outside

entities with their radio communications planning, programming, and

cutover to the radio network.

PROGRAM NAME: RADIO SYSTEM ADMINISTRATION

OBJECTIVES: Respond quickly to requests for programming and reprogramming of mobile

and portable radios, as well as other system requests.

ACTIVITIES: Work with user divisions to ensure that changes in radio templates are

made in a timely fashion and suggest changes or improvements in radio configuration. Provide advice on how to best create interoperability between the internal and external entities located in and outside of the City, and retemplate radios that have undergone maintenance or are being relocated

from one vehicle to another.

PROGRAM NAME: RADIO SYSTEM MAINTENANCE & OPERATION

OBJECTIVES: To maintain the Greater Cleveland Regional Radio Network in a reliable

condition, suitable for use by all participating entities.

ACTIVITIES: Ensure that maintenance contracts are in place for infrastructure, as well as

for ancillary facilities; to administer maintenance contracts, respond to alarms, system problems, and user problems in an effort to coordinate

maintenance efforts.

	0.1.181.0	Historic Data						
	Output Metric	2020	2021	2022				
1	Unit Installation	134	64	90				
2	Complete Removals	91	131	112				
3	Custom Radio Templates	N/A	34	44				

^{*} Note: Figures for Metric 3 newly tracked in 2021-2022.



		2020 Actual		2021 Actual		2022 Unaudited		2023 Budget
Salaries and Wages								
Full Time Permanent	\$	356,392	\$	332,750	\$	267,026	\$	498,204
Injury Pay		_		1		_		_
Longevity		3,150		3,150		2,150		2,150
Wage Settlements		7		_		_		_
Separation Payments		_		3,257		35,565		_
Bonus Incentive		_		_		2,000		_
Overtime		155		_		47		_
	\$	359,704	\$	339,158	\$	306,788	\$	500,354
Benefits								
Hospitalization	\$	90,333	\$	77,751	\$	60,846	\$	127,266
Prescription		18,551		15,990		12,163		26,140
Dental		4,949		4,152		3,012		6,744
Vision Care		543		473		356		848
Public Employees Retire System		51,238		48,516		37,649		69,552
Fica-Medicare		4,918		4,660		4,209		7,173
Workers' Compensation		3,297		3,120		3,580		3,869
Life Insurance		265		229		172		436
Clothing Allowance		1,875		1,360		890		2,255
Clothing Maintenance		790		610		360		990
	\$	176,758	\$	156,861	\$	123,238	\$	245,273
Other Training & Professional Dues								
Travel	\$	_	\$	_	\$	603	\$	12,000
Tuition & Registration Fees						100		10,000
	\$	_	\$	_	\$	703	\$	22,000
Utilities Professor Con Symphy	¢	110	÷	276	۲	42.4	÷	
Brokered Gas Supply	\$	110	\$	376	\$	434	\$	250,000
Telephone		230,000		142,000		193,881		250,000
Gas		4,144		5,540		6,212		5,850
Electricity - Cpp		16,832		16,794		17,166		19,478
Electricity - Other		70,937	_	67,312		67,452	_	90,457
Contractual Services	\$	322,023	\$	232,022	\$	285,145	\$	365,785
Professional Services	\$	5,460	\$	5,280	\$	5,280	\$	16,000
Parking In City Facilities	T	715	7	660	•	660	*	1,302
Taxes		10,597		11,227		11,341		15,000
Property Rental		299,301		304,510		148,729		250,000
[9]	\$		\$	321,677	<u> </u>	166,010	<u> </u>	282,302



Expenditures (Continued)

	 2020 Actual	 2021 Actual		2022 Unaudited	 2023 Budget
Materials & Supplies					
Hardware & Small Tools	\$ 10,913	\$ 6,100	\$	4,124	\$ 10,000
Small Equipment	19,624	29,198		16,967	35,000
Other Supplies	84,205	63,292		118,276	100,000
Just In Time Office Supplies	343	_		262	500
	\$ 115,084	\$ 98,590	\$	139,629	\$ 145,500
Maintenance					
Maintenance Contracts	\$ 1,582,040	\$ 2,206,539	\$	1,861,543	\$ 2,287,787
Computer Hardware Maintenance	_	_		5,013	_
Computer Software Maintenance	_	50,724		_	_
Maintenance Utility Systems	115,670	354,822		148,496	175,000
Maintenance Misc. Equipment	36,760	_		_	_
	\$ 1,734,470	\$ 2,612,085	\$	2,015,052	\$ 2,462,787
Interdepart Service Charges					
Charges From Telephone Exch	\$ 7,491	\$ 8,094	\$	8,412	\$ 10,000
Charges From Light And Power	_	490		878	8,000
Charges From Print & Repro	245	150		80	201
Charges From M.V.M.	 902	 2,950		3,817	 2,500
	\$ 8,638	\$ 11,684	\$	13,186	\$ 20,701
Capital Outlay					
Automobiles	\$ _	\$ _	\$	_	\$ 60,000
Radio Equipment	177,431	161,719		168,376	510,000
Other Equipment	14,960	64,562		92,097	950,000
Transfer To Capital Project	 _	 1,501,000			
	\$ 192,392	\$ 1,727,281	\$	260,473	\$ 1,520,000
	\$ 3,225,142	\$ 5,499,357	\$	3,310,224	\$ 5,564,702
Revenues					
	 2020 Actual	 2021 Actual	_	2022 Unaudited	 2023 Budget
Charges For Services	\$ 327,127	\$ 381,709	\$	371,901	\$ 350,000
Miscellaneous	2,186,087	4,786,829		3,256,570	5,212,702
Interest Earnings/Investment Income	12,638	1,748		30,860	2,000
	\$ 2,525,853	\$ 5,170,286	\$	3,659,332	\$ 5,564,702



COMPARISON OF STAFFING LEVEL

No. of Employees				Salary Schedule				
Budget 2022	December 2022	Budget 2023	Position	Minimum	Maximum			
			ADMINISTRATORS & OFFICIALS					
1	0	0	Supervisor of Radio Services	28.56	29.13			
1	0	0	_					
			PROFESSIONALS					
1	1	1	Administrative Manager	31,200.00	154,629.45			
1	1	1	Assistant Administrator	31,200.00	90,644.85			
2	0	0	Systems Analyst	31,200.00	70,429.91			
4	2	2	_					
			<u>TECHNICIANS</u>					
3	2	2	Radio Technician	23.03	24.35			
3	2	2	_					
		4	VACANT FULL TIME					
8	4	8	TOTAL FULL TIME					
8	4	8	TOTAL DIVISION					



MOTOR VEHICLE MAINTENANCE

Jeffrey L. Brown, Commissioner

Mission Statement

To purchase and maintain the City of Cleveland's vehicles and specialized equipment to ensure safe and dependable operating conditions.

PROGRAM NAME:AUTO BODY WORK

OBJECTIVES: To increase the life and improve the safety of all City owned vehicles using

in-house resources and outside contractors.

ACTIVITIES: Make minor and major auto body repairs.

PROGRAM NAME: EMERGENCY REPAIRS AND TOWING

OBJECTIVES: To provide efficient, cost effective vehicle repair service for the City owned

Fleet.

ACTIVITIES: Provide emergency service and towing for all City owned vehicles. Replace

batteries, lights and tires. Provide major vehicle repairs.

PROGRAM NAME:FUELING

OBJECTIVES: To provide the City's fleet with 27 locations for fuel dispensing and delivery

of fuel by tanker truck to other City of Cleveland fuel locations (i.e. Parks,

Police and Fire Divisions).

ACTIVITIES: Purchase fuels and lubricants. Deliver fuel to City owned locations.

PROGRAM NAME:NEW VEHICLE PREPARATION

OBJECTIVES: To assure that all City vehicles are working properly before being released to

Departments.

ACTIVITIES: Inspect and prepare all new City vehicles for use by Departments. Apply

logos and identification numbers to vehicles. Assign fuel cards.

PROGRAM NAME:PREVENTIVE MAINTENANCE

OBJECTIVES: To increase the life and improve the safety of all City owned vehicles.

ACTIVITIES: Follow design procedures for maintaining special motorized equipment.

Change or check lubricants. Repair/Replace defective parts. Inspect vehicles

on a routine basis.

PROGRAM NAME:ROUTINE MAINTENANCE

OBJECTIVES: To provide the City's Departments with complete maintenance and services.

ACTIVITIES: Provide motor repairs and services. Maintain records of average down time

and repair costs.



MOTOR VEHICLE MAINTENANCE

	Outrot Matria	Historic Data						
	Output Metric	2020	2021	2022				
1	General Repairs	11,671	10,951	10,839				
2	Preventative Maintenance Service	4,163	3,915	3,825				
3	Body Shop Repairs	202	156	154				
4	Training Hours	506	1,632	1,772				
5	In House Tows	462	303	399				
6	Vehicles Purchased/Prepped	223	151	108				



MOTOR VEHICLE MAINTENANCE

		2020 Actual		2021 Actual		2022 Unaudited		2023 Budget
Salaries and Wages								
Full Time Permanent	\$	4,267,571	\$	4,244,459	\$	4,093,702	\$	4,392,112
Injury Pay		4,845		8,998		_		_
Longevity		31,900		31,275		32,200		32,000
Wage Settlements		311		6		_		_
Vacation Conversion		_		20,592		_		_
Separation Payments		29,299		7,805		121,363		100,000
Bonus Incentive		2,800		2,100		13,100		_
Overtime		98,967		83,831		94,655		85,000
	\$	4,435,694	\$	4,399,067	\$	4,355,020	\$	4,609,112
Benefits								
Hospitalization	\$	828,220	\$	817,169	\$	767,546	\$	939,881
Prescription		173,060		168,389		160,375		194,536
Dental		44,378		43,186		38,639		49,291
Vision Care		6,324		6,654		5,804		7,744
Public Employees Retire System		627,304		610,458		592,861		632,309
Fica-Medicare		56,609		55,815		54,842		58,885
Workers' Compensation		40,333		79,811		154,754		84,145
Life Insurance		3,272		3,212		3,126		4,299
Unemployment Compensation		444		_		1,260		_
Clothing Allowance		960		18,425		960		10,525
Tool Insurance		58,000		56,000		55,000		59,000
Clothing Maintenance		200		200		200		1,250
	\$	1,839,105	\$	1,859,319	\$	1,835,366	\$	2,041,865
Other Training & Professional Dues								
Tuition & Registration Fees	\$	136	\$	461	\$	_	\$	2,060
Professional Dues & Subscript		4,604		2,856		2,858		4,120
	\$	4,740	\$	3,317	\$	2,858	\$	6,180
Utilities								
Brokered Gas Supply	\$	65,820	\$	79,165	\$	148,986	\$	146,835
Gas		39,135		40,020		57,872		60,189
Electricity - Cpp		38,044		39,005		37,348		26,913
Electricity - Other		998		1,060		1,268		1,041
Security & Monitoring System		5,000		10,000		5,000		6,592
	\$	148,996	\$	169,249	\$	250,474	\$	241,570
Contractual Services Parking In City Facilities	,	27 170	Ļ	27.060	Ļ	20 400	Ļ	26,000
Parking In City Facilities	\$	27,179	\$	27,968	\$	28,400	\$	26,000
Towing		179,520		150,095		186,004		154,500
Special Assessment		17,150		18,600		18,100		20,000



Expenditures (Continued)

	 2020 Actual	 2021 Actual	 2022 Unaudited	 2023 Budget
Other Contractual	13,989	17,038	25,016	12,750
	\$ 237,837	\$ 213,701	\$ 257,520	\$ 213,250
Materials & Supplies				
Computer Supplies	\$ _	\$ 257	\$ 459	\$ 1,000
Computer Software	_	_	_	1,000
Fuel	4,458,655	4,794,848	8,258,083	7,383,029
Fuel Tax	1,087,519	1,076,481	1,070,488	1,470,000
Chemical	_	_	_	7,500
Air Compressor Parts	70,000	95,000	88,145	50,000
Fire/Ems Apparatus Parts	356,830	324,749	200,000	180,000
Auto & Light Truck Parts	1,427,616	1,263,960	1,258,493	1,414,500
Heavy Truck Parts	2,872,019	2,742,569	2,852,291	2,587,500
Construction Equipment Parts	226,999	138,473	155,530	200,000
Snow Removal Equipment Parts	20,000	100,000	95,000	20,000
Clothing	29,999	30,000	32,990	24,000
Sweeper Parts	536,108	200,000	422,499	400,000
Welding Supplies & Equipment	_	3,000	5,000	3,000
Hygiene And Cleaning Supplies	12,005	17,436	17,720	18,000
Painting Equipment & Supplies	10,000	10,000	20,000	16,000
Other Supplies	2,560	842	1,852	1,000
Anti-Freeze	25,000	35,000	35,000	25,000
Motor Oil & Lubricants	234,746	199,955	321,905	300,000
Batteries	100,000	100,000	100,000	100,000
Tires	713,068	740,750	679,467	700,000
Just In Time Office Supplies	3,027	2,071	2,348	4,000
Building Maintenance Supplies	36,717	45,814	20,218	1,000
	\$ 12,222,868	\$ 11,921,206	\$ 15,637,488	\$ 14,906,529
Maintenance				
Computer Hardware Maintenance	\$ _	\$ _	\$ _	\$ 10,000
Computer Software Maintenance	22,481	23,156	23,850	24,000
Maintenance Machinery & Tools	10,000	35,000	20,000	20,000
Fuel Pump Repair & Maintenance	99,990	50,000	50,910	50,000
Generator Repair	134,732	107,402	107,500	75,000
Repair Parts	_	_	10,000	_
Accident Repair-Other Vehicles	95,612	30,290	53,332	50,000
Accident Repair-Safety Vehicls	113,935	170,296	105,567	130,000
Heavy Truck Repair	106,623	186,208	75,000	135,000
Hydraulic Repair Cyl Pmps Mtrs	99,998	149,998	50,000	100,000



Expenditures (Continued)

	 2020 Actual	 2021 Actual	 2022 Unaudited	 2023 Budget
Glass Repair	36,237	15,000	25,000	20,000
Radiator & Gas Tank Repair	40,000	20,000	30,000	52,000
Maintenance Building	18,225	59,999	85,794	11,000
Repair Of Overhead Doors	44,959	25,000	50,000	16,000
Spring Repair	145,619	77,605	194,929	225,000
Tire Repair Road Service	69,585	99,920	49,490	52,000
Transmission Repair	70,000	_	50,000	80,000
	\$ 1,107,996	\$ 1,049,873	\$ 981,372	\$ 1,050,000
Interdepart Service Charges				
Charges From Telephone Exch	\$ 100,604	\$ 116,376	\$ 113,448	\$ 133,460
Charges From Radio Comm System	4,662	10,396	6,692	11,389
Charges From W.P.C.	1,120	1,389	3,381	7,000
Charges From Print & Repro	9,786	9,993	10,116	13,396
Charges From Central Storeroom	124	113	143	122
Charges From Waste Collection	32,043	25,575	29,338	25,000
	\$ 148,338	\$ 163,841	\$ 163,118	\$ 190,367
Capital Outlay				
Transfer To Capital Project	\$ 400,000	\$ 1,130,000	\$ 369,208	\$ 1,000,000
	\$ 400,000	\$ 1,130,000	\$ 369,208	\$ 1,000,000
	\$ 20,545,574	\$ 20,909,574	\$ 23,852,425	\$ 24,258,873
Revenues				
	2020	2021	2022	2023
	 Actual	 Actual	 Unaudited	 Budget
Charges For Services	\$ 71,139	\$ 264,178	\$ 523,680	\$ 186,000
Miscellaneous	18,863,962	21,842,185	26,062,736	24,075,848
Interest Earnings/Investment Income	42,160	7,039	161,908	10,000
	\$ 18,977,260	\$ 22,113,402	\$ 26,748,324	\$ 24,271,848



COMPARISON OF STAFFING LEVEL

	No. of Employees dget December Budget			Salary S	chedule	
Budget 2022	December 2022	Budget 2023	Position	Minimum	Maximum	
			ADMINISTRATORS & OFFICIALS			
1	1	1	Assistant Commissioner of Motor Vehicle Maintenance	31,200.00	105,232.03	
1	1	1	Commissioner of Motor Vehicle Maintenance	40,314.82	155,504.25	
2	2	2	Superintendent of Motorized Equipment	31,200.00	78,184.48	
1	1	1	Superintendent of Vehicles Administrative Services	31,200.00	83,376.71	
5	5	5	_			
			ADMINISTRATIVE SUPPORT			
1	1	1	General Storekeeper	22.33	28.97	
1	1	1	Principal Clerk	17.01	27.55	
4	4	4	Storekeeper	19.33	24.09	
6	6	6	_			
			<u>PROFESSIONALS</u>			
1	1	1	Assistant Administrator	31,200.00	90,644.85	
3	3	3	Buyer	31,200.00	59,831.92	
1	1	1	Fleet Management Data Manager	30,000.00	78,631.38	
1	1	1	Project Coordinator	31,200.00	99,702.63	
6	6	6	_			
			SKILLED CRAFT			
21	20	20	Automobile Technician	18.25	24.57	
4	4	4	Automobile Technician Unit Leader	25.77	29.81	
3	3	3	Heavy Duty Auto Body Technician Worker	23.99	26.01	
25	21	21	Heavy Duty Technician	24.14	29.42	
5	4	4	Heavy Duty Technician Unit Leader	32.39	36.51	
1	1	1	Welder/Fabricator Technician	27.41	29.41	
59	53	53	_			



COMPARISON OF STAFFING LEVEL

	No. of Employees			Salary Schedule					
Budget 2022	December 2022	Budget 2023	Position	Minimum	Maximum				
			SERVICE & MAINTENANCE						
1	1	1	Tanker Truck Driver	27.99	28.55				
1	0	0	Tire Repair Technician	20.71	22.71				
2	1	1	_						
		7	VACANT FULL TIME						
78	71	78	TOTAL FULL TIME						
			_						
78	71	78	TOTAL DIVISION						



Michael Hewett, Commissioner

Mission Statement

The Division of Printing and Reproduction is committed to providing innovative, sustainable and cost-effective design, print and mail solutions to the City of Cleveland.

The duties of the Commissioner of Printing and Reproduction are as follows: to administer and control the affairs of the division; to supervise the design, printing and mailing of material required for use by the City of Cleveland; to develop specifications, evaluate bids, recommend the lease, rental or purchase of all photocopiers; and to perform additional duties which may arise by codified ordinance or by the Director of Finance.

The Division of Printing and Reproduction is responsible for producing all forms, stationery, manuals, directories, reports, brochures, newsletters, posters and other literature used by City departments, divisions, boards, bureaus, council and Cleveland Municipal Court.

The Division of Printing and Reproduction operates a production facility at 1735 Lakeside Avenue. The division also oversees a full-service copy center and mailroom at City Hall.

PROGRAM NAME: COPY CENTER

OBJECTIVES: Provide a variety of fast turnaround photocopying services.

ACTIVITIES: Process assignments as requested. Offer technical assistance to customers.

PROGRAM NAME:PRINTING SERVICES

OBJECTIVES: Provide comprehensive reprographic services to the City of Cleveland.

ACTIVITIES: Print materials requested by City Divisions. Provide mail services.

Administer the City's photocopier and paper contracts.

	0.1.18415		Historic Data	
	Output Metric	2020	2021	2022
1	Average job turnaround time	8.6 days	9 days	3.6 days
2	Total number of jobs processed	966	2,100	2,700
3	Total impressions	4,800,000	4,000,000	6,000,000
4	Total mail pieces processed	1,200,000	1,000,000	1,600,000
5	Percentage of reruns due to employee error	-	1.0%	1.0%
6	Convenience copier service response time	1.6 Hours	1.8 Hours	1.9 Hours
7	Average convenience copier uptime	99.7%	99.8%	99.8%

^{*}Notes: Blanks indicate unavailable or incomplete data for respective years and metrics.



Expenditures

		2020 Actual		2021 Actual		2022 Unaudited		2023 Budget
Salaries and Wages								
Full Time Permanent	\$	708,773	\$	664,120	\$	670,682	\$	724,876
Seasonal		866		7,997		12,435		_
Part-Time Permanent		6,623		2,966		31,067		100,766
Longevity		6,800		5,950		4,600		4,650
Vacation Conversion		_		8,705		_		_
Separation Payments		26,332		76,722		3,413		50,000
Bonus Incentive		_		_		7,000		_
Overtime		161		_		2,140		5,500
	\$	749,556	\$	766,460	\$	731,336	\$	885,792
Benefits								
Hospitalization	\$	115,916	\$	92,536	\$	79,646	\$	122,465
Prescription		25,264		19,963		17,808		26,570
Dental		6,324		4,345		3,844		6,398
Vision Care		999		795		718		1,148
Public Employees Retire System		102,816		97,958		100,896		114,502
Fica-Medicare		9,365		9,658		9,146		10,622
Workers' Compensation		6,194		6,747		7,463		7,190
Life Insurance		534		477		474		670
Clothing Allowance		427		655		_		1,000
Clothing Maintenance		2,500		2,500		2,500		3,000
	\$	270,338	\$	235,635	\$	222,495	\$	293,565
Other Training & Professional Dues								
Travel	\$	_	\$	_	\$	_	\$	2,500
Tuition & Registration Fees		725		800		800		2,000
Other Training Supplies		_		600		_		2,000
Professional Dues & Subscript		1,300		3,076		2,188		2,500
	\$	2,025	\$	4,476	\$	2,988	\$	9,000
Utilities		075		4 204		2.476		2 224
Brokered Gas Supply	\$	875	\$	1,301	\$	2,476	\$	2,201
Gas		766		948		1,190		1,008
Electricity - Cpp		28,476		38,425		31,849		43,300
Security & Monitoring System		2,358		2,358		2,358		4,500
Contractival Complete	\$	32,474	\$	43,032	\$	37,873	\$	51,009
Contractual Services Professional Services	\$	396	\$	1,396	\$	396	\$	2,000
Janitorial Services	4	15,000	Ÿ	-	Ţ	15,557	Ţ	15,000
Parking In City Facilities		13,000		30		40		500
Photocopy Machine Rental		433,335		670,838		720,782		690,000



Expenditures (Continued)

	 2020 Actual	 2021 Actual	 2022 Unaudited	 2023 Budget
Other Contractual	_	_	2,500	1,500
	\$ 448,750	\$ 672,264	\$ 739,275	\$ 709,000
Materials & Supplies				
Office Supplies	\$ _	\$ _	\$ _	\$ 1,000
Computer Hardware	_	6,514	10,270	10,000
Computer Software	11,679	9,860	7,317	10,000
Clothing	_	_	_	1,000
Small Equipment	_	_	_	7,500
Electrical Supplies	_	_	_	5,000
Hygiene And Cleaning Supplies	_	_	_	1,000
Paper And Other Printing Suppl	409,760	287,159	451,759	630,000
Other Supplies	_	_	_	500
Just In Time Office Supplies	2,017	2,458	4,730	4,000
	\$ 423,455	\$ 305,990	\$ 474,076	\$ 670,000
Maintenance				
Maintenance Contracts	\$ 98,152	\$ 99,911	\$ 112,024	\$ 120,000
Maintenance Machinery & Tools	_	_	_	3,000
Car Washes	_	_	_	150
Maintenance Building	_	300	150	3,000
Repair Of Overhead Doors	_	_	5,000	2,500
	\$ 98,152	\$ 100,211	\$ 117,174	\$ 128,650
Interdepart Service Charges				
Charges From Telephone Exch	\$ 6,139	\$ 7,129	\$ 6,816	\$ 6,398
Charges From M.V.M.	3,076	4,041	6,265	6,000
Charges From Division Of Maint	 	 	 	 3,000
	\$ 9,215	\$ 11,169	\$ 13,081	\$ 15,398
Capital Outlay				
Transfer To Capital Project	\$ 	\$ 	\$ 99,713	\$ 50,000
	\$ <u> </u>	\$ <u> </u>	\$ 99,713	\$ 50,000
	\$ 2,033,966	\$ 2,139,237	\$ 2,438,011	\$ 2,812,414
Revenues				
	 2020 Actual	 2021 Actual	 2022 Unaudited	 2023 Budget
Charges For Services	\$ 926	\$ 452	\$ 2,218	\$ _
Miscellaneous	1,961,092	2,251,382	2,547,558	2,797,445
Interest Earnings/Investment Income	2,343	355	12,202	_
	\$ 1,964,361	\$ 2,252,189	\$ 2,561,978	\$ 2,797,445



COMPARISON OF STAFFING LEVEL

	No. of Employees	.		Salary S	chedule
Budget 2022	December 2022	Budget 2023	Position	Minimum	Maximum
			ADMINISTRATORS & OFFICIALS		
2	1	1	Asst. Commissioner of Printing and Reproduction	31,200.00	99,604.81
1	1	1	Commissioner of Printing and Reproduction	40,314.82	155,504.25
1	1	1	Printing Foreman	31,200.00	57,522.83
4	3	3	_		
			ADMINISTRATIVE SUPPORT		
2	1	1	Principal Clerk	17.01	27.55
2	1	1	_		
			<u>PROFESSIONALS</u>		
1	0	0	Desktop Publishing Specialist	31,200.00	110,949.16
0	1	1	Senior Graphic Designer	40,000.00	79,980.75
1	1	1	_		
			SERVICE AND MAINTENANCE		
1	1	1	Mailing Specialist	31,200.00	59,435.99
1	1	1			
			SKILLED CRAFT		
3	2	2	Copy Center Operator	15.00	21.75
3	2	2			
			<u>TECHNICIANS</u>		
1	1	1	First Press Operator	15.00	25.83
1	1	1	Print Services Tech Specialist	15.00	64,301.67
2	2	2	_		
		3	VACANT FULL TIME		
13	10	13	TOTAL FULL TIME		
		0	VACANTEGRACINAL		
		0	VACANT SEASONAL		
0		0	TOTAL SEASONAL		
		1	VACANT PART TIME		
1	1	2	TOTAL PART TIME		
			_		
14	12	15	TOTAL DIVISION		

Internal Service Funds



STOREROOM & WAREHOUSE

Expenditures

	 2020 Actual		2021 Actual	 2022 Unaudited	 2023 Budget
Salaries and Wages					
Full Time Permanent	\$ 47,201	\$	52,011	\$ 50,010	\$ 50,107
Longevity	 475		575	 575	 575
_	\$ 47,676	\$	52,586	\$ 50,585	\$ 50,682
Benefits	0.046	,	5.006	6.501	7.117
Hospitalization	\$ 8,846	\$	5,886	\$ 6,591	\$ 7,117
Prescription	1,830		1,319	1,297	1,394
Dental	442		294	277	303
Vision Care	88		81	81	100
Public Employees Retire System	6,928		7,348	7,081	7,176
Fica-Medicare	658		735	703	735
Workers' Compensation	408		465	516	500
Life Insurance	44		44	44	55
	\$ 19,244	\$	16,171	\$ 16,589	\$ 17,380
Contractual Services					
Equipment Rental	\$ 20,139	\$	20,139	\$ 25,977	\$ 30,000
Other Contractual	 _		_	212	10,000
	\$ 20,139	\$	20,139	\$ 26,189	\$ 40,000
Materials & Supplies					
Office Supplies	\$ _	\$	_	\$ 3,448	\$ 200
Postage	 350,000		420,000	 450,000	 500,000
	\$ 350,000	\$	420,000	\$ 453,448	\$ 500,200
	\$ 437,059	\$	508,897	\$ 546,812	\$ 608,262
Revenues					
	 2020 Actual		2021 Actual	 2022 Unaudited	 2023 Budget
Miscellaneous	\$ 453,250	\$	500,588	\$ 471,544	\$ 607,864
Interest Earnings/Investment Income	440		17	236	_
	\$ 453,690	\$	500,605	\$ 471,780	\$ 607,864



STOREROOM & WAREHOUSE

COMPARISON OF STAFFING LEVEL

No. of Employees				Salary Schedule					
Budget 2022	December 2022	Budget 2023	Position	Minimum	Maximum				
			ADMINISTRATIVE SUPPORT						
1	1	1	Storekeeper	19.33	24.09				
1	1	1	TOTAL FULL TIME						
			-						
1	1	1	TOTAL DIVISION						



HEALTH SELF INSURANCE FUND

Expenditures

		2020 Actual		2021 Actual		2022 Unaudited		2023 Budget
Contractual Services								
Professional Services	\$	175,000	\$	324,998	\$	125,000	\$	125,000
Stop Loss Insurance Med Mutual		2,376,538		2,453,997		2,496,450		3,126,470
Admin Fee Med Mutual		2,135,100		2,032,303		1,930,508		2,326,075
Admin Fee Anthem		1,009,660		992,527		982,302		920,293
Stop Loss Insurance Anthem		1,033,314		1,015,779		1,095,195		1,106,765
Program Promotion		_		75,000		_		_
Wellness Expense Anthem		_		9,442		55,364		100,000
Wellness Expense Medical Mutual		3,380		3,295		116,563		100,000
Other Contractual		274,600		275,000		175,000		175,000
	\$	7,007,592	\$	7,182,341	\$	6,976,380	\$	7,979,603
Materials & Supplies								
Hygiene And Cleaning Supplies	\$	31,185	\$	_	\$		\$	
	\$	31,185	\$	_	\$	_	\$	_
Claims, Refunds, Maintenance Claims Healthcare Med Mut	\$	50,710,508	ċ	E	\$	E7 022 612	Ļ	E0 720 906
Claims Healthcare Anthem	Ş.		\$	54,735,480	Ş	57,833,612	\$	59,739,896
		23,876,526		30,563,924		28,921,432		31,960,682
ACA Reinsurance Fee	\$	43,683	_	40,727	_	40,656	_	01 700 570
Interdepart Service Charges	Ş	74,630,717	\$	85,340,131	\$	86,795,700	\$	91,700,578
Charges From Print & Repro	\$	500	\$	705	\$	4,062	\$	10,000
	\$	500	\$	705	\$	4,062	\$	10,000
	\$	81,669,994	\$	92,523,177	\$	93,776,142	\$	99,690,181
Revenues								
		2020 Actual		2021 Actual		2022 Unaudited		2023 Budget
Charges For Services	\$	87,350,640	\$	83,823,896	\$	90,825,620	\$	99,690,180
Miscellaneous		147,463		_		117,988		_
	\$	87,498,103	\$	83,823,896	\$	90,943,607	\$	99,690,180
			_		_		_	



PRESCRIPTION SELF INSURANCE FUND

Expenditures

	 2020 Actual	 2021 Actual	 2022 Unaudited	 2023 Budget
Claims, Refunds, Maintenance				
Claims Health Care	\$ 15,087,354	\$ 16,173,356	\$ 16,161,873	\$ 20,917,518
	\$ 15,087,354	\$ 16,173,356	\$ 16,161,873	\$ 20,917,518
	\$ 15,087,354	\$ 16,173,356	\$ 16,161,873	\$ 20,917,518
Revenues				
	 2020 Actual	 2021 Actual	 2022 Unaudited	 2023 Budget
Charges For Services	\$ 18,026,414	\$ 17,298,305	\$ 12,116,087	\$ 20,917,517
	\$ 18,026,414	\$ 17,298,305	\$ 12,116,087	\$ 20,917,517

Agency Funds



Agency Funds are used to account for assets held by the City as an agent for individuals, private organizations and other governments. The Agency Funds are custodial in nature (assets equal liabilities) and do not have a measurement focus. However, the accrual basis of accounting is used to recognize receivables and payables. The City's more significant Agency Funds are used to account for Municipal Court and income tax collections for other municipalities.



	_	2020 Actual	 2021 Actual	U	2022 Inaudited	 2023 Budget	\$ Change	% Change
CENTRAL COLLECTION AGENCY								
RECEIPTS	\$	9,035,621	\$ 10,402,555	\$	9,836,122	\$ 13,942,552	\$ 4,106,430	42%
EXPENDITURES		10,092,391	10,011,837		9,960,419	14,054,564	4,094,145	41%
Net	\$	(1,056,770)	\$ 390,718	\$	(124,297)	\$ (112,012)	\$ 12,285	-10%
Decertifications		2,565	839		5,136	_		_
Beginning Balance		1,368,847	314,642		706,199	587,038		_
Ending Balance	\$	314,642	\$ 706,199	\$	587,038	\$ 475,026	\$ 12,285	2%
FT Staffing Levels		83	83		71	113	30	36%

477

CCA INCOME TAX ADMINISTRATION

Kevin L. Preslan, Administrator

Mission Statement

To provide an efficient, centralized collection structure for collection of income tax for Cleveland and other member municipalities.

The Division of Taxation was established by Ordinance 2393-66 effective November 28, 1966. As provided in the Ordinance, the Division operates a centralized collection facility known as the Central Collection Agency (CCA - Division of Taxation) for purposes of collecting the municipal income tax for the City of Cleveland and many other municipalities that wish to have the Agency administer their municipal tax ordinance. The contract between the City of Cleveland and the members states that the general policy of the Agency is established by an Executive Board made up of the Finance Director of the City of Cleveland and four members elected by the members of the Agency.

The Income Tax Administrator is charged with the responsibility of receiving, recording and maintaining accurate records of the taxes collected for the Agency's member municipalities. This includes the enforcement of the ordinance, making and enforcing regulation, determined tax due and investigating persons or corporations who are believed to owe taxes.

PROGRAM NAME:AUDIT

OBJECTIVES: To ensure that all taxpayers file correctly and pay the correct amount of

income taxes for each year a return is due.

ACTIVITIES: Conduct audits to ensure compliance with the income tax ordinances.

PROGRAM NAME: COLLECTION

OBJECTIVES: To process municipal income tax collections on a daily basis.

ACTIVITIES: Pre-audit and process incoming municipal income tax returns, withholding

reports and estimates daily upon receipt. Balance and deposit all cash and

checks.

PROGRAM NAME: COMPLIANCE

OBJECTIVES: To enforce strict compliance of the municipal income tax ordinances.

ACTIVITIES: Verify that all individuals and businesses subject to the tax, file returns and

pay all taxes due, including penalties and interest due for late payment of

taxes.

PROGRAM NAME:DATA ENTRY

OBJECTIVES: To generate accurate daily additions to the income tax records.

ACTIVITIES: Key or translate all tax forms, returns, source documents, and employers'

supplied W-2's into machine readable language.



PROGRAM NAME:RECORD RETENTION

To provide retention filing and legally secure storage of all tax records by the municipal income tax ordinance. **OBJECTIVES:**

ACTIVITIES: Maintenance of tax records, assuring accessibility to Agency staff.

PROGRAM NAME:TAXPAYER ASSISTANCE

OBJECTIVES: To provide information and assistance to all taxpayers of the municipalities

served by the Agency.

Work with taxpayers to understand their filing requirements and answer questions. Assistance is provided on the phone or in person. ACTIVITIES:

	Output Metric		Historic Data	
	- Caspat Messile	2020	2021	2022
1	Corporate Withholding Forms Processed	148,000	190,000	219,000
2	Individual Tax Returns Processed	80,000	100,000	109,000
3	Business Tax Returns Processed	9,000	24,000	24,000
4	Refunds Processed	7,068	6,900	9,000



Expenditures

Salaries and Wages Full Time Permanent \$ 4,706,210 \$ 4,878,020 \$ 4,260.15 \$ 5,965,893 Part-Time Permanent 113,001 68,029 38,075 38,175 Longevity 39,175 38,275 38,755 38,175 Separation Payments 25,436 29,932 127,664 50,000 Bonus Incentive 26,689 58,377 117,669 250,000 Covertime 26,689 58,377 117,629 250,000 Powertime 26,689 58,377 117,629 250,000 Bonus Incentive 4,910,512 \$ 131,330 \$ 432,675 250,000 Covertime 26,689 \$ 8813,501 \$ 1,326,600 \$ 1,386,600 Bonus Incentive 4,910,512 \$ 813,530 \$ 1,326,600 \$ 1,386,600 Bornefits 1,000 1,000 4,003 3,003,600 \$ 1,386,600 Prescription 1,000 4,003 4,003 3,003,90 \$ 1,386,600 Prescription 1,000 4,203 4,003 4,003 <th>•</th> <th></th> <th>2020 Actual</th> <th></th> <th>2021 Actual</th> <th></th> <th>2022 Unaudited</th> <th></th> <th>2023 Budget</th>	•		2020 Actual		2021 Actual		2022 Unaudited		2023 Budget
Full Time Permanent \$ 4,706,210 \$ 4,878,021 \$ 4,878,021 \$ 4,878,021 \$ 2,228,22 Dart Time Permanent 113,00 68,025 38,005 322,282 Longevity 33,07 38,005 3,650 3,610 Vacation Conversion 40,42 40,42 50,000 60,000 Bonus Incentive 26,689 5,373 121,266 50,000 Bonus Incentive 26,689 5,313,30 5,432,670 5,632,665 Power 26,899 5,313,30 5,432,670 5,632,665 Bonus Incentive 20,801 5,133,30 5,707,726 5,632,665 Bonus Incentive 20,801,512 5,133,30 5,707,726 5,138,600 Proscription 170,420 170,812 5,050,80 7,050 5,050,80 Prescription 43,005 42,038 3,050 5,050,80 10,00 6,00 6,00 6,00 6,00 6,00 6,00 6,00 6,00 6,00 6,00 6,00 6,00 6,00 6,00<	Salaries and Wages								
Longevity 39,175 38,725 37,650 38,150 Vacation Conversion 2-6 40,246 4-6 6-6 Separation Payments 25,689 29,932 12,766 50,000 Overtime 26,689 38,377 117,269 25,000 Overtime 26,899 18,377 117,269 25,000 Overtime 26,899 18,377 117,269 25,000 Powertime 80,754,182 \$13,300 \$2,000	_	\$	4,706,210	\$	4,878,021	\$	4,426,015	\$	5,965,893
Vacation Conversion ————————————————————————————————————	Part-Time Permanent		113,001		68,029		89,079		222,822
Separation Payments 25,43 29,93 127,66 50,00 Bonus Incentive 2,68 58,37 117,26 25,00 Portrime 2,68 5,81,37 117,26 25,00 Bonefits 3,40 5,81,33 8,483,267 5,13,860,20 Bresefits 7,50 170,420 170,814 161,214 291,136 Dental 7,70 170,814 161,214 291,136 Dental 7,70 1,68 5,65 10,66 Public Employees Retire System 688,70 70,37 66,15 8,70 Worker Compensation 4,374 4,676 49,816 47,98 Life Insurance 7,43 3,08 3,415 6,24 Unemployment Compensation 22 3,08 3,415 6,24 Unemployment Compensation 24 5,08 3,24 6,24 Unemployment Compensation 28 8,00 3,24 5,27 Eventual Maintenance 3,08 1,87 5,25 1,20 </td <td>Longevity</td> <td></td> <td>39,175</td> <td></td> <td>38,725</td> <td></td> <td>37,650</td> <td></td> <td>38,150</td>	Longevity		39,175		38,725		37,650		38,150
Bonus Incentive 26.689 58.377 117.69 25.000 Overtime 26.689 58.377 117.69 25.000 Renefits 8 4,910.512 5,113.330 \$ 4,832.677 \$ 6,526.685 Benefits 8 807.548 \$ 13.05.00 \$ 13.06.00 \$ 13.06.00 Prescription 170,420 170,814 162,144 29.13.36 Dental 43,605 42,038 36,939 70,525 Vision Cae 67,010 6,855 5,654 10,666 Public Employees Retire System 688,704 70,377 66,158 877,034 Fica-Medicae 67,853 70,377 66,158 877,034 Kick-Employees Retire System 688,704 72,371 66,158 877,034 Worker's Compensation 43,714 46,788 43,918 47,998 Life Insurance 3,795 3,682 3,415 62,249 42,249 42,249 42,249 42,249 42,249 42,249 42,249 42,249 42,249 <td>Vacation Conversion</td> <td></td> <td>_</td> <td></td> <td>40,246</td> <td></td> <td>_</td> <td></td> <td>_</td>	Vacation Conversion		_		40,246		_		_
Overtime 26,689 58,377 117,269 20,000 Benefits 8 4,910,512 5,113,330 4,832,677 5,6526,865 Hospitalization \$ 807,548 \$ 813,501 \$ 707,726 \$ 1,386,200 Prescription 170,402 170,814 162,144 291,136 Dental 43,605 42,038 36,939 70,592 Vision Care 7,010 6,856 5,654 10,666 Public Employees Retire System 688,704 723,713 655,018 870,004 Worker's Compensation 43,714 46,786 49,816 47,998 Use Insurance 3,737 6,655 49,816 47,998 Use Insurance 3,739 3,682 3,415 6,234 Unemployment Compensation 224 -24 4,916 4,799 Clothing Allowance 3,182 1,877,67 1,751,00 2,779,150 Other Training & Professional Dues 3,183 1,877,67 3,183 3,183 3,183 3,183 3,183	Separation Payments		25,436		29,932		127,664		50,000
Benefits Benefits \$ 807,548 \$ 813,501 \$ 770,726 \$ 1,386,200 Prescription 170,420 170,814 162,144 291,136 Dental 43,605 42,038 36,939 70,592 Vision Care 7,010 6,856 5,654 10,696 Public Employees Retire System 688,704 723,713 661,58 870,034 Fica-Medicare 67,453 70,377 661,58 88,900 Workers' Compensation 43,714 46,786 49,816 47,998 Life Insurance 3,795 3,682 3,415 6,234 Unemployment Compensation 224 — 449,816 47,998 Life Insurance 3,795 3,682 3,415 6,234 Unemployment Compensation 224 — 49,816 47,998 Life Insurance 3,793 3,682 3,415 6,224 Unemployment Compensation 2,91 3,982 1,500 4,212 4,212 4,212 4,212 4,212	Bonus Incentive		_		_		35,000		_
Benefits Benefits Search Sear	Overtime		26,689		58,377		117,269		250,000
Hospitalization \$ 807,548 \$ 813,501 \$ 770,726 \$ 1,386,200 Prescription 170,420 170,814 162,144 291,136 Dental 43,605 42,038 36,939 70,592 Vision Care 70,701 6,856 5,654 10,696 Public Employees Retire System 688,704 723,713 66,158 88,990 Workers' Compensation 43,714 46,786 49,816 47,998 Life Insurance 3,795 3,682 3,415 6,234 Unemployment Compensation 224 — 440 6,234 Unemployment Compensation 224 — 40 2,24 Clothing Allowance — — 40 2,24 12 Clothing Maintenance 9 1,00 \$2,779,150 2,279,150 Textrel \$ 1,832,473 \$ 1,877,767 \$ 1,551,309 \$ 2,779,150 Textrel \$ 1,800 \$ 1,800 \$ 1,551,309 \$ 3,600 Travel \$ 1,800 \$ 1,800		\$	4,910,512	\$	5,113,330	\$	4,832,677	\$	6,526,865
Prescription 170,420 170,814 162,144 291,136 Dental 43,605 42,038 36,939 70,592 Vision Care 7,010 6,856 5,654 10,696 Public Employees Retire System 688,704 723,713 665,618 88,790 Fica-Medicare 67,453 70,377 66,158 88,990 Worker' Compensation 43,714 46,786 49,816 47,988 Life Insurance 3,795 3,682 3,415 6,234 Unemployment Compensation 224 — 40 — Clothing Allowance — — — 120 Clothing Maintenance — — — — 120 Clothing Maintenance 9 — — — — — 120 2,779,150 Total Maintenance 9 1,9 9 1,9 \$ 1,00 2,779,150 1,00 1,00 1,00	Benefits								
Dental 43,605 42,038 36,939 70,922 Vision Care 7,010 6,856 5,654 10,696 Public Employees Retire System 688,704 723,713 656,018 877,034 Fica-Medicare 67,453 70,377 66,158 88,990 Workers' Compensation 43,714 46,786 49,816 47,988 Life Insurance 3,795 3,682 3,415 6,234 Unemployment Compensation 224 — 440 — Clothing Allowance — — — — 150 Clothing Maintenance — — — — — — — 150 Clothing Maintenance —	Hospitalization	\$	807,548	\$	813,501	\$	770,726	\$	1,386,200
Vision Care 7,010 6,856 5,654 10,606 Public Employees Retire System 688,704 723,713 656,018 877,034 Fica-Medicare 67,453 70,377 66,158 88,990 Workers' Compensation 43,714 46,786 49,816 47,998 Life Insurance 3,795 3,682 3,415 6,234 Unemployment Compensation 224 — 440 — Clothing Allowance — — — — 150 Clothing Maintenance — — — — — — — 150 Clothing Maintenance —	Prescription		170,420		170,814		162,144		291,136
Public Employees Retire System 688,704 723,713 656,018 877,034 Fica-Medicare 67,453 70,377 66,158 88,990 Workers' Compensation 43,714 46,786 49,816 47,998 Life Insurance 3,795 3,682 3,415 6,234 Unemployment Compensation 224 — 40 — Clothing Allowance — — — — 120 Clothing Maintenance — <td< td=""><td>Dental</td><td></td><td>43,605</td><td></td><td>42,038</td><td></td><td>36,939</td><td></td><td>70,592</td></td<>	Dental		43,605		42,038		36,939		70,592
Fica-Medicare 67,453 70,377 66,158 88,900 Workers' Compensation 43,714 46,786 49,816 47,988 Life Insurance 3,795 3,682 3,415 6,234 Unemployment Compensation 2224 — 440 — Clothing Allowance — — — 120 Clothing Maintenance — — — — 150 Clothing Maintenance —	Vision Care		7,010		6,856		5,654		10,696
Workers' Compensation 43,714 46,786 49,816 47,988 Life Insurance 3,795 3,682 3,415 6,234 Unemployment Compensation 224 — 440 — Clothing Allowance — — — 120 Clothing Maintenance — — — — 150 Clothing Maintenance — <td>Public Employees Retire System</td> <td></td> <td>688,704</td> <td></td> <td>723,713</td> <td></td> <td>656,018</td> <td></td> <td>877,034</td>	Public Employees Retire System		688,704		723,713		656,018		877,034
Life Insurance 3,795 3,682 3,415 6,234 Unemployment Compensation 224 — 440 — Clothing Allowance — — — 120 Clothing Maintenance — — — — 150 Clothing Maintenance — — — — — — 150 Clothing Maintenance — <td>Fica-Medicare</td> <td></td> <td>67,453</td> <td></td> <td>70,377</td> <td></td> <td>66,158</td> <td></td> <td>88,990</td>	Fica-Medicare		67,453		70,377		66,158		88,990
Unemployment Compensation 224 — 440 — Clothing Allowance — — — — 120 Clothing Maintenance — — — — — — — 150 Clothing Maintenance — <td>Workers' Compensation</td> <td></td> <td>43,714</td> <td></td> <td>46,786</td> <td></td> <td>49,816</td> <td></td> <td>47,998</td>	Workers' Compensation		43,714		46,786		49,816		47,998
Clothing Allowance —	Life Insurance		3,795		3,682		3,415		6,234
Clothing Maintenance — — — 150 Clothing Maintenance \$ 1,832,473 \$ 1,877,767 \$ 1,751,309 \$ 2,779,150 Other Training & Professional Dues Travel \$ 1,900 \$ 100 935 6,000 Tuition & Registration Fees — 1,223 2,684 1,500 Professional Dues & Subscript 30,445 14,417 12,943 31,200 Professional Dues & Subscript 30,445 14,417 12,943 31,200 Professional Dues & Subscript 30,445 14,417 12,943 31,200 Professional Dues & Subscript \$ 18,828 14,417 12,943 31,200 Utilities \$ 1,832 \$ 24,270 \$ 21,194 \$ 30,900 Steam 145,925 140,101 149,345 175,100 Steam 145,925 140,101 149,345 175,100 Professional Services \$ 1,154,800 \$ 826,843 \$ 1,076,701 \$ 1,748,000 Mileage (Private Auto) 1,880 252	Unemployment Compensation		224		_		440		_
Other Training & Professional Dues \$ 1,832,473 \$ 1,877,767 \$ 1,751,309 \$ 2,779,150 Travel \$ 1,900 \$ 100 \$ 935 \$ 6,000 Tuition & Registration Fees — 1,223 2,684 1,500 Professional Dues & Subscript 30,445 14,417 12,943 31,200 Vilities * 15,741 \$ 16,562 \$ 38,700 Utilities * 145,925 140,101 149,345 175,100 Steam 145,925 140,101 149,345 175,100 * 164,753 * 164,371 * 170,537 * 206,000 * 18,828 * 164,751 * 170,537 * 206,000 * 190 * 164,753 * 164,371 * 170,537 * 206,000 * 190 * 1,514,808 * 826,843 * 1,076,701 * 1,748,000 Mileage (Private Auto) 1,880 252 866 10,000 Advertising And Public Notice 968 1,292 1,501 3,000 Parking In City Facilities 1,260 1,320 1,320 3,000	Clothing Allowance		_		_		_		120
Other Training & Professional Dues Travel \$ 1,900 \$ 100 \$ 935 6,000 Tuition & Registration Fees — 1,223 2,684 1,500 Professional Dues & Subscript 30,445 14,417 12,943 31,200 Utilities Electricity - Cpp \$ 18,828 \$ 24,270 \$ 21,191 \$ 30,900 Steam 145,925 140,101 149,345 175,100 \$ 164,753 \$ 164,371 \$ 170,537 \$ 206,000 Contractual Services Professional Services \$ 1,154,808 \$ 826,843 \$ 1,076,701 \$ 1,748,000 Mileage (Private Auto) 1,880 252 866 10,000 Advertising And Public Notice 968 1,292 1,501 3,000 Parking In City Facilities 1,260 1,320 1,320 3,000 Insurance And Official Bonds 18,720 — — — 1,000 Property Rental 18,720 — — — — —<	Clothing Maintenance		_		_		_		150
Travel \$ 1,900 \$ 100 \$ 935 6,000 Tuition & Registration Fees — 1,223 2,684 1,500 Professional Dues & Subscript 30,445 14,417 12,943 31,200 Utilities Electricity - Cpp \$ 18,828 24,270 \$ 21,191 \$ 30,900 Steam 145,925 140,101 149,345 175,100 \$ 164,753 \$ 164,371 \$ 170,537 \$ 206,000 Contractual Services \$ 1,154,808 \$ 826,843 \$ 1,076,701 \$ 1,748,000 Mileage (Private Auto) 1,880 252 866 10,000 Advertising And Public Notice 968 1,292 1,501 3,000 Parking In City Facilities 1,260 1,320 1,320 3,000 Insurance And Official Bonds 196 — — — 1,000 Property Rental 18,720 — — — — — — — — — — — — — —		\$	1,832,473	\$	1,877,767	\$	1,751,309	\$	2,779,150
Tuition & Registration Fees — 1,223 2,684 1,500 Professional Dues & Subscript 30,445 14,417 12,943 31,200 \$ 32,345 15,741 16,562 38,700 Utilities Electricity - Cpp \$ 18,828 24,270 \$ 21,191 \$ 30,900 Steam 145,925 140,101 149,345 175,100 \$ 164,753 \$ 164,371 \$ 170,537 \$ 206,000 Contractual Services Professional Services \$ 1,154,808 \$ 826,843 \$ 1,076,701 \$ 1,748,000 Mileage (Private Auto) 1,880 252 866 10,000 Advertising And Public Notice 968 1,292 1,501 3,000 Parking In City Facilities 1,260 1,320 1,320 3,000 Insurance And Official Bonds 196 — — — 1,000 Property Rental 18,720 — — — — — — — — — — </td <td>-</td> <td></td> <td></td> <td></td> <td></td> <td></td> <td></td> <td></td> <td></td>	-								
Professional Dues & Subscript 30,445 14,417 12,943 31,200 \$ 32,345 15,741 16,562 38,700 Utilities Electricity - Cpp \$ 18,828 \$ 24,270 \$ 21,191 \$ 30,900 Steam 145,925 140,101 149,345 175,100 Contractual Services \$ 164,753 \$ 164,371 \$ 170,537 \$ 206,000 Professional Services \$ 1,154,808 \$ 826,843 \$ 1,076,701 \$ 1,748,000 Mileage (Private Auto) 1,880 252 866 10,000 Advertising And Public Notice 968 1,292 1,501 3,000 Parking In City Facilities 1,260 1,320 1,320 3,000 Insurance And Official Bonds 196 — — — 1,000 Property Rental 18,720 — — — — — —		\$	1,900	\$		\$		\$	
Utilities \$ 32,345 \$ 15,741 \$ 16,562 \$ 38,700 Electricity - Cpp \$ 18,828 \$ 24,270 \$ 21,191 \$ 30,900 Steam 145,925 140,101 149,345 175,100 Contractual Services \$ 164,753 \$ 164,371 \$ 170,537 \$ 206,000 Professional Services \$ 1,154,808 \$ 826,843 \$ 1,076,701 \$ 1,748,000 Mileage (Private Auto) 1,880 252 866 10,000 Advertising And Public Notice 968 1,292 1,501 3,000 Parking In City Facilities 1,260 1,320 1,320 3,000 Insurance And Official Bonds 196 — — — 1,000 Property Rental 18,720 — </td <td></td> <td></td> <td>_</td> <td></td> <td>1,223</td> <td></td> <td></td> <td></td> <td></td>			_		1,223				
Utilities Electricity - Cpp \$ 18,828 \$ 24,270 \$ 21,191 \$ 30,900 Steam 145,925 140,101 149,345 175,100 Contractual Services Professional Services \$ 1,154,808 \$ 826,843 \$ 1,076,701 \$ 1,748,000 Mileage (Private Auto) 1,880 252 866 10,000 Advertising And Public Notice 968 1,292 1,501 3,000 Parking In City Facilities 1,260 1,320 1,320 3,000 Insurance And Official Bonds 196 — — — 1,000 Property Rental 18,720 — — — — —	Professional Dues & Subscript				14,417		12,943		31,200
Electricity - Cpp \$ 18,828 \$ 24,270 \$ 21,191 \$ 30,900 Steam 145,925 140,101 149,345 175,100 Contractual Services Professional Services \$ 1,154,808 \$ 826,843 \$ 1,076,701 \$ 1,748,000 Mileage (Private Auto) 1,880 252 866 10,000 Advertising And Public Notice 968 1,292 1,501 3,000 Parking In City Facilities 1,260 1,320 1,320 3,000 Insurance And Official Bonds 196 — — — 1,000 Property Rental 18,720 — — — —		\$	32,345	\$	15,741	\$	16,562	\$	38,700
Steam 145,925 140,101 149,345 175,100 Contractual Services Professional Services \$ 1,154,808 \$ 826,843 \$ 1,076,701 \$ 1,748,000 Mileage (Private Auto) 1,880 252 866 10,000 Advertising And Public Notice 968 1,292 1,501 3,000 Parking In City Facilities 1,260 1,320 1,320 3,000 Insurance And Official Bonds 196 — — — 1,000 Property Rental 18,720 — — — —		ė	10 020	ċ	24 270	ċ	21 101	ċ	20.000
Contractual Services \$ 164,753 \$ 164,371 \$ 170,537 \$ 206,000 Professional Services \$ 1,154,808 \$ 826,843 \$ 1,076,701 \$ 1,748,000 Mileage (Private Auto) 1,880 252 866 10,000 Advertising And Public Notice 968 1,292 1,501 3,000 Parking In City Facilities 1,260 1,320 1,320 3,000 Insurance And Official Bonds 196 — — 1,000 Property Rental 18,720 — — — —		Ş.		Ş		Ş		Ş	
Contractual Services Professional Services \$ 1,154,808 \$ 826,843 \$ 1,076,701 \$ 1,748,000 Mileage (Private Auto) 1,880 252 866 10,000 Advertising And Public Notice 968 1,292 1,501 3,000 Parking In City Facilities 1,260 1,320 1,320 1,320 3,000 Insurance And Official Bonds 196 — — — 1,000 Property Rental 18,720 — — — —	Steam			_		_		_	
Professional Services \$ 1,154,808 \$ 826,843 \$ 1,076,701 \$ 1,748,000 Mileage (Private Auto) 1,880 252 866 10,000 Advertising And Public Notice 968 1,292 1,501 3,000 Parking In City Facilities 1,260 1,320 1,320 3,000 Insurance And Official Bonds 196 — — — 1,000 Property Rental 18,720 — — — —	Contractual Services	Ş	104,/55	Þ	104,371	Þ	1/0,55/	Þ	206,000
Mileage (Private Auto) 1,880 252 866 10,000 Advertising And Public Notice 968 1,292 1,501 3,000 Parking In City Facilities 1,260 1,320 1,320 3,000 Insurance And Official Bonds 196 — — 1,000 Property Rental 18,720 — — —		\$	1,154,808	\$	826,843	\$	1,076,701	\$	1,748,000
Advertising And Public Notice 968 1,292 1,501 3,000 Parking In City Facilities 1,260 1,320 1,320 3,000 Insurance And Official Bonds 196 — — — 1,000 Property Rental 18,720 — — — —	Mileage (Private Auto)						866		
Parking In City Facilities 1,260 1,320 1,320 3,000 Insurance And Official Bonds 196 — — 1,000 Property Rental 18,720 — — —									
Insurance And Official Bonds 196 — 1,000 Property Rental 18,720 — — —	_								
Property Rental 18,720 — — —	- ,				_		_		
					_		_		_
- Other Contraction	Other Contractual		30,606		42,430		2,700		50,000



Expenditures (Continued)

	·	2020 Actual		2021 Actual		2022 Unaudited		2023 Budget
State Auditor Examination		43,000		46,000		50,337		55,000
Refunds & Miscellaneous		164		_		_		_
Bank Service Fees		199,095		188,244		159,698		240,000
Credit Card Processing Fees		63,068		135,748		141,089		190,000
	\$	1,513,764	\$	1,242,130	\$	1,434,212	\$	2,300,000
Materials & Supplies								
Office Supplies	\$	2,120	\$	185	\$	2,207	\$	7,000
Postage		144,745		122,578		198,348		250,000
Computer Supplies		585		_		_		5,000
Computer Hardware		41,581		4,034		14,003		72,400
Computer Software		2,822		24,723		6,952		71,300
Office Furniture & Equipment		_		8,558		1,550		3,000
Other Supplies		_		324		6,640		2,000
Batteries		_		_		_		500
Just In Time Office Supplies		13,728		10,622		10,845		20,000
	\$	205,581	\$	171,025	\$	240,545	\$	431,200
Maintenance								
Maintenance Office Equipment	\$	7,438	\$	5,977	\$	6,700	\$	24,000
Maintenance Contracts		4,120		2,500		2,500		6,500
Computer Hardware Maintenance		31,778		15,093		1,713		124,500
Computer Software Maintenance		158,702		132,676		138,553		214,550
Car Washes		19		6		111		300
	\$	202,058	\$	156,252	\$	149,576	\$	369,850
Claims, Refunds, Maintenance								
Court Costs	\$	784	\$	5,288	\$	3,754	\$	20,000
Indirect Cost		574,230		554,888		578,176		545,886
	\$	575,014	\$	560,176	\$	581,930	\$	565,886
Interdepart Service Charges	.	52.515	¢	F2 240	,	46 210	÷	F4 272
Charges From Telephone Exch	\$	53,515	\$	53,240	\$	46,219	\$	54,373
Charges From Print & Repro		172,442		226,506		307,093		343,104
Charges From M.V.M.		4,937		6,300		4,758		4,436
Charges From Division Of Maint		425,000		425,000		425,000		425,000
Canital Outlan	\$	655,894	\$	711,046	\$	783,071	\$	826,913
Capital Outlay Office Equipment	\$	_	\$	_	\$	_	\$	10,000
SS Equipment	\$		\$		\$		\$	10,000
	\$	10,092,393	\$	10,011,837	\$	9,960,419	\$	14,054,564
	=	10,092,393	-	10,011,037	<u> </u>	J, 300, 4 1 3	<u> </u>	17,007,004

481

CCA INCOME TAX ADMINISTRATION

Revenues

	 2020 Actual	 2021 Actual	 2022 Unaudited	 2023 Budget
Miscellaneous	\$ 2,715,207	\$ 3,324,661	\$ 2,850,291	\$ 3,570,864
Due To Member Municipalities	_	_	_	2,000
Income Tax	6,230,000	7,070,000	6,650,000	10,369,688
Interest Earnings/Investment Income	90,414	7,894	335,831	_
	\$ 9,035,621	\$ 10,402,555	\$ 9,836,122	\$ 13,942,552

COMPARISON OF STAFFING LEVEL

	No. of Employees			Salary S	chedule
Budget 2022	December 2022	Budget 2023	Position	Minimum	Maximum
			ADMINISTRATORS & OFFICIALS		
1	1	1	Asst. Income Tax Administrator	31,200.00	133,301.25
1	1	1	Income Tax Administrator	42,758.15	162,333.54
2	2	2			
			ADMINISTRATIVE SUPPORT		
1	1	1	Account Clerk I	15.00	19.00
3	2	2	Accountant Clerk II	15.00	20.51
5	1	1	Customer Service Rep-Call Center	15.92	21.05
18	9	9	Income Tax Tracer	15.92	21.88
3	1	1	Junior Cashier	18.82	19.84
1	0	0	Junior Clerk	24.21	25.18
1	1	1	Principal Cashier	17.01	27.55
1	0	0	Principal Clerk	17.01	27.55
0	2	2	Senior Cashier	15.00	28.54
1	0	0	Senior Clerk	15.61	19.25
2	1	1	Stock Clerk	15.61	21.15
36	18	18	_		
			<u>PROFESSIONALS</u>		
1	0	0	Accountant IV	31,200.00	69,967.46
6	6	6	Administrative Manager	31,200.00	154,629.45
10	7	7	Assistant Administrator	31,200.00	90,644.85
3	2	2	Assistant Director of Law	31,200.00	126,573.85
8	8	8	Auditor	31,200.00	69,316.65
1	1	1	Auditor II	31,200.00	72,515.88



COMPARISON OF STAFFING LEVEL

	No. of Employees			Salary S	chedule
Budget 2022	December 2022	Budget 2023	Position	Minimum	Maximum
1	1	1	Fiscal Manager	31,200.00	104,654.90
2	2	2	Income Tax Supervisor	31,200.00	76,781.52
1	1	1	Personnel Administrator	31,200.00	91,088.49
5	1	1	Senior Tax Auditor	31,200.00	69,316.65
5	3	3	Supervising Tax Auditor	31,200.00	67,000.00
16	4	4	Tax Auditor I	17.85	22.92
14	13	13	Tax Auditor II	17.85	22.92
73	49	49	_		
			PARA-PROFESSIONALS		
2	2	2	Paralegal	31,200.00	51,207.57
2	2	2	_		
		42	VACANT FULL TIME		
113	71	113	TOTAL FULL TIME		
			PART TIME		
1	1	1	Income Tax Tracer	15.92	21.88
13	5	5	Student Aide	11.60	13.00
		8	VACANT PART TIME		
14	6	14	TOTAL PART TIME		
127	77	127	TOTAL DIVISION		

Legislative Branch			\$	8,500,130
Judicial Branch			\$	42,815,108
Executive Branch				
General Government				32,252,822
Department of Aging				1,868,592
Department of Human Resources				5,361,521
Department of Law				18,623,670
Department of Finance				28,822,014
Department of Public Health				14,099,363
Department of Public Safety				381,670,081
Department of Public Works				89,448,268
Department of Community Development				2,561,665
Department of Building and Housing				14,414,892
Department of Economic Development				1,921,284
Nondepartmental				68,391,796
Total Executive Branch				659,435,968
TOTAL GENERAL FUND				710,751,206
Special Revenue Funds				116,408,854
Internal Service Funds				168,903,143
Enterprise Funds				851,802,510
Agency Funds				14,054,564
Debt Service Funds				86,919,596
TOTAL APPROPRIATIONS FOR 2023			\$ 1	,948,839,873
GENERAL FUND				
LEGISLATIVE BRANCH				
Council and Clerk of Council			\$	8,500,130
I Personnel and Related Expenses	\$	6,585,790	,	2,222,123
II Other Expenses	*	1,914,340		
ii other Expenses		1,51 1,5 10		
TOTAL LEGISLATIVE BRANCH			\$	8,500,130
JUDICIAL BRANCH				
Municipal Court - Judicial Division			\$	24,596,776
I Personnel and Related Expenses	\$	19,468,834		
II Other Expenses		5,127,942		
Municipal Court - Clerk's Division			\$	12,858,573
I Personnel and Related Expenses	\$	11,110,533	₹	. =,050,5,5
II Other Expenses	*	1,748,040		
" Other Expenses		1,7 70,070		



Municipal Court - Housing Division		\$ 5,359,759
I Personnel and Related Expenses	\$ 4,913,039	
II Other Expenses	446,720	
TOTAL JUDICIAL BRANCH		\$ 42,815,108
EXECUTIVE BRANCH		
GENERAL GOVERNMENT		
Office of the Mayor		\$ 3,133,483
I Personnel and Related Expenses	\$ 2,934,385	
II Other Expenses	199,098	
Office of Capital Projects		\$ 7,573,810
I Personnel and Related Expenses	\$ 6,843,964	
II Other Expenses	729,846	
Office of Urban Analytics & Innovation		\$ 1,741,831
I Personnel and Related Expenses	\$ 1,624,781	
II Other Expenses	117,050	
Landmarks Commission		\$ 361,337
I Personnel and Related Expenses	\$ 338,543	
II Other Expenses	22,794	
Board of Building Standards and Appeals		\$ 281,327
I Personnel and Related Expenses	\$ 244,537	
II Other Expenses	36,790	
Board of Zoning Appeals		\$ 246,816
I Personnel and Related Expenses	\$ 221,712	
II Other Expenses	25,104	
Civil Service Commission		\$ 1,507,289
I Personnel and Related Expenses	\$ 885,851	
II Other Expenses	621,438	
Community Relations Board		\$ 2,370,960
I Personnel and Related Expenses	\$ 1,799,060	
II Other Expenses	571,900	

	2,915,718
I Personnel and Related Expenses \$ 2,378,941	
II Other Expenses 536,777	
Boxing and Wrestling Commission \$	31,826
I Personnel and Related Expenses \$ 31,826	
Office of Sustainability \$	1,364,238
I Personnel and Related Expenses \$ 1,009,971	
II Other Expenses 354,267	
Office of Equal Opportunity \$	000 004
	988,024
•	
II Other Expenses 178,636	
Office of Prevention, Intervention & Opportunity \$	4,455,815
I Personnel and Related Expenses \$ 1,702,563	
II Other Expenses 2,753,252	
Office of Budget & Management \$	785,676
I Personnel and Related Expenses \$ 770,500	
II Other Expenses 15,176	
Office of Professional Standards \$	1,976,605
I Personnel and Related Expenses \$ 1,715,868	
II Other Expenses 260,737	
Police Review Board \$	204,308
I Personnel and Related Expenses \$ 165,092	
II Other Expenses 39,216	
Community Police Commission \$	2,313,759
I Personnel and Related Expenses \$ 1,048,701	
II Other Expenses 1,265,058	
TOTAL GENERAL GOVERNMENT \$	32,252,822

486 P

DEPARTMENT OF AGING			
Department of Aging		\$	1,868,592
I Personnel and Related Expenses	\$ 1,268,257		
II Other Expenses	600,335		
TOTAL DEPARTMENT OF AGING		\$	1,868,592
DEPARTMENT OF HUMAN RESOURCES			
Department of Human Resources		\$	5,361,521
I Personnel and Related Expenses	\$ 2,857,889		
II Other Expenses	2,503,632		
TOTAL DEPARTMENT OF HUMAN RESOURCES		\$	5,361,521
DEPARTMENT OF LAW			
Department of Law		\$	18,623,670
l Personnel and Related Expenses	\$ 9,475,565		
II Other Expenses	9,148,105		
TOTAL DEPARTMENT OF LAW		\$	18,623,670
TOTAL DEPARTMENT OF LAW DEPARTMENT OF FINANCE		\$	18,623,670
		\$	18,623,670 982,367
DEPARTMENT OF FINANCE	\$ 816,828	<u>·</u>	
DEPARTMENT OF FINANCE Finance Administration	\$ 816,828 165,539	<u>·</u>	
DEPARTMENT OF FINANCE Finance Administration I Personnel and Related Expenses	\$ ·	<u>·</u>	
DEPARTMENT OF FINANCE Finance Administration I Personnel and Related Expenses II Other Expenses	\$ ·	\$	982,367
DEPARTMENT OF FINANCE Finance Administration I Personnel and Related Expenses II Other Expenses Division of Accounts	165,539	\$	982,367
DEPARTMENT OF FINANCE Finance Administration I Personnel and Related Expenses II Other Expenses Division of Accounts I Personnel and Related Expenses	165,539	\$	982,367
DEPARTMENT OF FINANCE Finance Administration I Personnel and Related Expenses II Other Expenses Division of Accounts I Personnel and Related Expenses II Other Expenses	165,539	\$	982,367 2,630,383
DEPARTMENT OF FINANCE Finance Administration I Personnel and Related Expenses II Other Expenses Division of Accounts I Personnel and Related Expenses II Other Expenses Division of Assessments and Licenses	\$ 165,539 1,779,992 850,391	\$	982,367 2,630,383
DEPARTMENT OF FINANCE Finance Administration I Personnel and Related Expenses II Other Expenses Division of Accounts I Personnel and Related Expenses II Other Expenses Division of Assessments and Licenses I Personnel and Related Expenses	\$ 165,539 1,779,992 850,391 3,783,775	\$	982,367 2,630,383
DEPARTMENT OF FINANCE Finance Administration I Personnel and Related Expenses II Other Expenses Division of Accounts I Personnel and Related Expenses II Other Expenses Division of Assessments and Licenses I Personnel and Related Expenses I Personnel and Related Expenses II Other Expenses	\$ 165,539 1,779,992 850,391 3,783,775	\$ \$	982,367 2,630,383 5,287,764

Division of Purchases and Supplies I Personnel and Related Expenses II Other Expenses	\$ 989,343 33,379	\$ 1,022,722
Bureau of Internal Audit I Personnel and Related Expenses II Other Expenses	\$ 521,491 712,934	\$ 1,234,425
Division of Financial Reporting and Control I Personnel and Related Expenses II Other Expenses	\$ 1,752,644 150,765	\$ 1,903,409
Information Systems Services I Personnel and Related Expenses II Other Expenses	\$ 3,785,035 9,636,688	\$ 13,421,723
Division of Risk Management I Personnel and Related Expenses II Other Expenses	\$ 973,164 525,500	\$ 1,498,664
TOTAL DEPARTMENT OF FINANCE		\$ 28,822,014
TOTAL DEPARTMENT OF FINANCE DEPARTMENT OF PUBLIC HEALTH		\$ 28,822,014
	\$ 1,829,639 497,771	\$ 28,822,014 2,327,410
Public Health Administration I Personnel and Related Expenses	\$	 <u> </u>
DEPARTMENT OF PUBLIC HEALTH Public Health Administration I Personnel and Related Expenses II Other Expenses Division of Health I Personnel and Related Expenses	497,771 3,202,936	\$ 2,327,410



Division of Health, Equity and Social Justice		\$ 2,075,177
I Personnel and Related Expenses	\$ 1,154,087	
II Other Expenses	921,090	
TOTAL DEPARTMENT OF PUBLIC HEALTH		\$ 14,099,363
DEPARTMENT OF PUBLIC SAFETY		
Public Safety Administration		\$ 8,898,391
I Personnel and Related Expenses	\$ 5,217,531	
II Other Expenses	3,680,860	
Division of Police		\$ 217,941,309
I Personnel and Related Expenses	\$ 201,537,651	
II Other Expenses	16,403,658	
Division of Fire		\$ 108,713,529
I Personnel and Related Expenses	\$ 103,508,083	
II Other Expenses	5,205,446	
Division of Emergency Medical Services		\$ 34,013,547
I Personnel and Related Expenses	\$ 29,045,430	
II Other Expenses	4,968,117	
Division of Animal Control Services		\$ 3,688,814
I Personnel and Related Expenses	\$ 2,914,073	
II Other Expenses	774,741	
Division of Correction		\$ 3,990,201
I Personnel and Related Expenses	\$ 238,075	
II Other Expenses	3,752,126	
Police Inspector General		\$ 236,266
I Personnel and Related Expenses	\$ 223,816	
II Other Expenses	12,450	
Department of Justice		\$ 4,188,024
I Personnel and Related Expenses	\$ 1,679,184	
II Other Expenses	2,508,840	
TOTAL DEPARTMENT OF PUBLIC SAFETY		\$ 381,670,081

DEPARTMENT OF PUBLIC WORKS

Division of Public Works Administration I Personnel and Related Expenses II Other Expenses	\$ 3,100,677 299,796	\$ 3,400,473
Division of Recreation I Personnel and Related Expenses Il Other Expenses	\$ 10,537,247 5,353,607	\$ 15,890,854
Division of Parking Facilities-On Street I Personnel and Related Expenses II Other Expenses	\$ 886,765 103,024	\$ 989,789
Division of Property Management I Personnel and Related Expenses II Other Expenses	\$ 6,552,013 2,544,472	\$ 9,096,485
Division of Park Maintenance and Properties I Personnel and Related Expenses II Other Expenses	\$ 11,040,424 8,440,284	\$ 19,480,708
Division of Waste Collection & Disposal I Personnel and Related Expenses II Other Expenses	\$ 17,898,507 18,625,116	\$ 36,523,623
Division of Traffic Engineering I Personnel and Related Expenses II Other Expenses	\$ 3,056,199 1,010,137	\$ 4,066,336
TOTAL DEPARTMENT OF PUBLIC WORKS		\$ 89,448,268
DEPART OF COMM. DEVELOPMENT DIRECTOR'S OFFICE		
Community Development Director's Office I Personnel and Related Expenses II Other Expenses	\$ 529,669 2,031,996	\$ 2,561,665
TOTAL DEPARTMENT OF COMM. DEVELOPMENT		\$ 2,561,665

Appropriation Ordinance



DEPARTMENT OF BUILDING AND HOUSING

TOTAL GENERAL FUND			\$	710,751,206
TOTAL EXECUTIVE BRANCH			\$	659,435,968
TOTAL NONDEPARTMENTAL			\$	68,391,796
II Other Expenses	\$	45,246,462		
Transfers to Other Funds			\$	45,246,462
II Other Expenses	\$	21,995,334	-	
Other Administrative			\$	21,995,334
County Auditor Deductions II Other Expenses	\$	1,150,000	\$	1,150,000
NONDEPARTMENTAL				
TOTAL DEPARTMENT OF ECONOMIC DEVELOPMENT			\$	1,921,284
I Personnel and Related Expenses II Other Expenses	\$	1,858,545 62,739		
Economic Development		4 050 545	\$	1,921,284
DEPARTMENT OF ECONOMIC DEVELOPMENT				
TOTAL DEPARTMENT OF BUILDING AND HOUSING			\$	14,414,892
Il Other Expenses	·	25,643		
Division of Construction Permit I Personnel and Related Expenses	\$	1,627,103	\$	1,652,746
II Other Expenses	Ţ	297,680		
Division of Code Enforcement I Personnel and Related Expenses	\$	8,236,112	\$	8,533,792
I Personnel and Related Expenses II Other Expenses	\$	2,654,686 1,573,668		
Building and Housing Director's Office			\$	4,228,354

SPECIAL REVENUE FUND				
Restricted Income Tax Fund			\$	63,875,000
II Other Expenses	\$	63,875,000		
Street Construction, Maintenance & Repair Fund			\$	36,710,322
I Personnel and Related Expenses	\$	20,492,094		
II Other Expenses		16,218,228		
Schools Recreation & Cultural Activities Fund			\$	1,125,000
II Other Expenses	\$	1,125,000		
·				
Division of Public Auditorium & Stadium-Stadium			\$	14,698,532
II Other Expenses	\$	14,698,532		
TOTAL SPECIAL REVENUE FUNDS			\$	116,408,854
DEBT SERVICE FUND				
DEDI SERVICE I OND				
Sinking Fund Commission			\$	86,919,596
III Debt Service	\$	86,919,596		
TOTAL DEBT SERVICE FUNDS			\$	86,919,596
			\$	86,919,596
TOTAL DEBT SERVICE FUNDS INTERNAL SERVICE FUND			\$	86,919,596
			\$	86,919,596 1,016,788
INTERNAL SERVICE FUND	\$	272,318		
INTERNAL SERVICE FUND Sinking Fund Commission	\$ \$	272,318 744,470		
INTERNAL SERVICE FUND Sinking Fund Commission I Personnel and Related Expenses II Other Expenses		•	\$	1,016,788
INTERNAL SERVICE FUND Sinking Fund Commission I Personnel and Related Expenses II Other Expenses Information Systems Services-Telephone Exchange	\$	744,470		
INTERNAL SERVICE FUND Sinking Fund Commission I Personnel and Related Expenses II Other Expenses Information Systems Services-Telephone Exchange I Personnel and Related Expenses		744,470 1,869,283	\$	1,016,788
INTERNAL SERVICE FUND Sinking Fund Commission I Personnel and Related Expenses II Other Expenses Information Systems Services-Telephone Exchange	\$	744,470	\$	1,016,788
INTERNAL SERVICE FUND Sinking Fund Commission I Personnel and Related Expenses II Other Expenses Information Systems Services-Telephone Exchange I Personnel and Related Expenses	\$	744,470 1,869,283	\$	1,016,788
INTERNAL SERVICE FUND Sinking Fund Commission I Personnel and Related Expenses II Other Expenses Information Systems Services-Telephone Exchange I Personnel and Related Expenses II Other Expenses	\$	744,470 1,869,283	\$	1,016,788 14,034,405
INTERNAL SERVICE FUND Sinking Fund Commission I Personnel and Related Expenses II Other Expenses Information Systems Services-Telephone Exchange I Personnel and Related Expenses II Other Expenses Radio	\$	744,470 1,869,283 12,165,122	\$	1,016,788 14,034,405
INTERNAL SERVICE FUND Sinking Fund Commission I Personnel and Related Expenses II Other Expenses Information Systems Services-Telephone Exchange I Personnel and Related Expenses II Other Expenses Radio I Personnel and Related Expenses	\$	744,470 1,869,283 12,165,122 745,627	\$	1,016,788 14,034,405
INTERNAL SERVICE FUND Sinking Fund Commission I Personnel and Related Expenses II Other Expenses Information Systems Services-Telephone Exchange I Personnel and Related Expenses II Other Expenses Radio I Personnel and Related Expenses	\$	744,470 1,869,283 12,165,122 745,627	\$	1,016,788 14,034,405
INTERNAL SERVICE FUND Sinking Fund Commission I Personnel and Related Expenses II Other Expenses Information Systems Services-Telephone Exchange I Personnel and Related Expenses II Other Expenses Radio I Personnel and Related Expenses II Other Expenses	\$	744,470 1,869,283 12,165,122 745,627	\$ \$	1,016,788 14,034,405 5,564,702



Division of Printing and Reproduction I Personnel and Related Expenses II Other Expenses	\$ 1,179,357 1,633,057	\$	2,812,414
City Storeroom and Central Warehouse I Personnel and Related Expenses II Other Expenses	\$ 68,062 540,200	\$	608,262
Health Self Insurance II Other Expenses	\$ 99,690,181	\$	99,690,181
Prescription Self Insurance	<i>J</i> 5,656,161	\$	20,917,518
II Other Expenses TOTAL INTERNAL SERVICE FUNDS	\$ 20,917,518	\$	168,903,143
TOTAL INTERIVAL SERVICE FONDS		-	100,903,143
ENTERPRISE FUNDS			
DEPARTMENT OF PUBLIC UTILITIES			
Utilities Administration		\$	9,407,428
I Personnel and Related Expenses	\$ 7,538,635		
II Other Expenses	1,868,793		
Division of Fiscal Control		\$	8,924,031
I Personnel and Related Expenses	\$ 7,335,838		
II Other Expenses	1,588,193		
Division of Water		\$	382,188,972
I Personnel and Related Expenses	\$ 94,246,441		
II Other Expenses	287,942,531		
Division of Water Pollution Control		\$	39,897,595
I Personnel and Related Expenses	\$ 14,478,397		
II Other Expenses	25,419,198		
Division of Cleveland Public Power		\$	220,594,587
I Personnel and Related Expenses	\$ 27,523,803		
II Other Expenses	193,070,784		
TOTAL DEPARTMENT OF PUBLIC UTILITIES		\$	661,012,613

TOTAL AGENCY FUND		\$ 14,054,564
II Other Expenses	4,748,549	
I Personnel and Related Expenses	\$ 9,306,015	
Central Collection Agency		\$ 14,054,564
AGENCY FUND		
TOTAL ENTERPRISE FUNDS		\$ 851,802,510
TOTAL DEPARTMENT OF PUBLIC WORKS		\$ 17,149,317
TOTAL DEPLACEMENT OF SUBJECTION		 47.44.55
II Other Expenses	1,261,276	
I Personnel and Related Expenses	\$ 774,793	•
Division of West Side Market		\$ 2,036,069
II Other Expenses	1,670,237	
I Personnel and Related Expenses	\$ 1,577,491	
Division of Public Auditorium		\$ 3,247,728
II Other Expenses	7,004,995	
I Personnel and Related Expenses	\$ 1,486,722	
Division of Parking Facilities-Off Street Parking		\$ 8,491,717
II Other Expenses	1,408,984	
I Personnel and Related Expenses	\$ _	
Golf Course Fund		\$ 1,408,984
II Other Expenses	539,395	
I Personnel and Related Expenses	\$ 1,425,424	
Division of Cemeteries		\$ 1,964,819
DEPARTMENT OF PUBLIC WORKS		
TOTAL DEPARTMENT OF PORT CONTROL		\$ 173,640,580
II Other Expenses	134,495,560	
I Personnel and Related Expenses	\$ 39,145,020	
Airports - Operations		\$ 173,640,580
Divisions of Cleveland Hopkins & Burke Lakefront		

Glossary



- **Accrual Accounting** Method of accounting in which liabilities are reported in the year in which they occur regardless of when payment is made and revenue must be reported in the year in which the services are provided.
- **Agency Funds** Are used to account for assets held by the City as an agent for individuals, private organizations and other governments. The Agency Funds are custodial in nature (assets equal liabilities) and do not have a measurement focus. However, the accrual basis of accounting is used to recognize receivables and payables. The City's more significant Agency Funds are used to account for Municipal Court and income tax collections for other municipalities.
- **Appropriation** Money authorized by formal legal action (City Council Ordinance) to be used for a specific purpose.
- **Assessed Value -** The dollar value assigned to a property for purposes of measuring applicable taxes. In Cleveland the property tax equates to 35% of the appraised value.
- **Attrition -** The loss of personnel in employment through resignation, retirement, etc.
- **Bed Tax** A levy imposed by the City Government on hotel stays within its jurisdiction.
- **Bond** A long-term IOU or promise to pay. It is a promise to repay a specific amount of money (the face amount of the bond) on a particular date (the maturity date). Bond proceeds are primarily used to finance capital projects.
- **Bond Ratings** A grade given to bonds that indicates the bond issuer's financial strength or it's the ability to pay a bond's principal and interest in a timely fashion. City ratings are from Moody's Investors Service, Standard & Poor's, and Fitch.
- **Budget** A plan of financial activity for a specified fiscal year indicating all planned revenues and appropriations for the year.
- **Budget Basis** Method of accounting in which revenues are recorded when received in cash, and expenditures are recorded when paid in cash or encumbered.
- **CCA** Central Collection Agency
- **CMSD** Cleveland Metropolitan School District
- **COC** City of Cleveland
- **CPI -** Consumer Price Index
- **CRB** Community Relations Board
- **CSB** Cleveland Small Businesses
- **CWD** Cleveland Water Department
- **Capital Improvement Program (CIP) -** The City developed a comprehensive 5 year plan which classifies and prioritizes capital projects by function. See page 24 for details.

Capital Outlay - Expenditures which cost more than \$5,000 or have a useful life of at least 5 years. See page 24 for details.

Capital Projects - The construction, rehabilitation or acquisition of fixed assets or permanent improvements.

Carry-Forward Balance - An amount of cash in excess of all financial obligations at the end of a fiscal year and recognized as such at the beginning of the following year.

Cash Basis - Method of accounting in which transactions are recognized only when cash is received or disbursed.

Categorical Grant - Funds given through an agency of the Federal or State government with administrative regulation attached and received after an application and contract. This grant type is aimed at accomplishing a special purpose in a content area or to address a specific target group.

Certificates of Participation (COPS) - A certificate of participation (which looks very much like a bond) represents an undivided interest in the payments made by a public agency pursuant to a lease financing (or an installment purchase agreement).

Community Development Block Grant (CDBG) - United States Department of Housing and Urban Development (HUD) grant that is used to provide decent housing and a suitable living environment, and to expand economic opportunities. This program is targeted principally for persons earning less than the median family income and / or activities that will prevent or eliminate slums and blight.

Comprehensive Annual Financial Report (CAFR) - The report is the annual publication of the City's financial condition at conclusion of the fiscal year. The report is prepared to conform to Generally Accepted Accounting Principles (GAAP) for governmental units and presentation of the financial data in conformity with the Adopted Budget.

Contractual Services - Services provided under a contract subject to obtaining competitive quotations or bids.

DPC - The Department of Port Control

Debt Service - The cost of paying principal and interest on borrowed money according to a predetermined payment schedule.

Decertification - The withdrawal of financial obligation.

Defeasance of Debt - A rendering void; the voiding of a contract. Methods / tools by which an outstanding bond issue can be made void, both legally and financially usually accomplished by a refunding transaction.

Department - The highest level of formal organization in the City, headed by a director who has overall responsibility for the performance of a service or work type in all related divisions.

Division - The second level of organization within the City; it is part of a Department and headed by a Commissioner, who administers a set of programs to accomplish specific City services.

EMS - Emergency Medical Service

Economic Indicator - A piece of economic data, usually of macroeconomic scale, that is used by investors to interpret current or future investment possibilities and judge the overall health of an economy. Economic

Glossary



indicators can potentially be anything the investor chooses, but specific pieces of data released by government and non-profit organizations have become widely followed.

Encumbrance - Commitment of funds related to an as yet imperforate contract for goods or services.

Enterprise Funds - are used to account for operations that are financed and operated in a manner similar to private business enterprises, where the intent of the governing body is that the costs of providing goods and services to the general public on a continuing basis be financed or recovered primarily through user charges.

Expenditure Recovery - The reimbursement of money from one funding source to another in which the reimbursing entity has an interest in the purchase of the goods or services.

Expenditures - Dispensing of available resources for the purpose of accomplishing a specific goal or objective.

FBE - Female Business Enterprises

Fee - A charge to the party who only benefits directly from the City's service, such as individual building permit fees.

Fiscal Year - A twelve month period (January 1 through December 31) at the beginning of which the city implements a new budget based on expected revenues and expenditures, and at the end of which the city determines its financial position and the results of its operations.

Fund - An accounting entity with a self-balancing set of accounts designated for a particular purpose.

Fund Balance - The balance in a fund remaining from all revenues, expenditures and carryover funds that is subject to future appropriation.

GIS - Geographic Information System

General Bond Ordinance - A general obligation bond is a common type of municipal bond that is secured by a state or local government's pledge to use legally available resources, including tax revenues, to repay bond holders. The issuance and sale of all bonds or notes of the City is governed by "PART ONE: ADMINISTRATIVE CODE, TITLE XIII: FISCAL MANAGEMENT, CHAPTER 177 - BONDS AND NOTES" of the City Ordinances.

General Fund - The General Fund is the general operating fund of the City. It is used to account for all financial resources, except those required to be accounted for in another fund.

General Obligation (G.O.) Bond - are backed by the full faith and credit of the City. Such bonds are payable from ad valorem property taxes levied within the limitations provided by law, irrespective of whether such bonds are secured by other receipts of the City in addition to such ad valorem property taxes.

Generally Accepted Accounting Principals (GAAP) - A widely accepted set of rules, conventions, standards, and procedures for reporting financial information, as established by the Financial Accounting Standards Board.

Government Finance Officers Association (GFOA) - a professional association of approximately 17,500 state, provincial, and local government finance officers in the United States and Canada who's purpose is to enhance and promote the professional management of governments for the public benefit by identifying and developing financial policies and best practices and promoting their use through education, training, facilitation of member networking, and leadership.

Grant - A contribution by a government or other organization to support a particular function.

Grant Match - City funds, private funds, or in-kind services required to be contributed or raised by the receiving entity for the purpose of matching funds obtained from Federal and State grant programs.

Inter-fund Subsidies - A grant of money from one fund to another to assist in operations which have been deemed advantageous to the public.

Internal Service Funds - Are used to account for the financing of goods or services provided by one department or division to other departments or divisions or to other governments on a cost-reimbursement basis. The City's most significant Internal Service Funds are used to account for Motor Vehicle Maintenance, Municipal Income Tax Administration and the Worker's Compensation Reserve.

LEED - Leadership in Energy and Environmental Design

LPE - Local Producer Enterprises

MBE - Minority Business Enterprises

Maturity - Refers to the final payment date of a loan or other financial instrument.

Modified Accrual Accounting - A basis of Accounting according to which (1) revenues are recognized in the accounting period in which they become available and measurable and (2) expenditures are recognized in the accounting period in which the fund liability is incurred, if measurable, except for un-matured interest on general long-term debt and certain similar accrued obligations, which should be recognized when due.

OBC - Ohio Building Code

OBM - Office of Budget & Management

ODOT - Ohio Department of Transportation

OEO - Office of Equal Opportunity

Object Code - Identifies the reason for which the appropriation (money) will be spent, i.e. electricity, asphalt, etc.

Operating Budget - Plan of current program expenditures and the proposed means of financing them.

Program - Service performed by division representing the purpose of funds spent.

Property Tax (Ad Valorem) - Ad Valorem is Latin for "according to value". Municipal property owners have their property assessed on a periodic basis by a public tax assessor and assessed value is then used to compute an annual tax, which is levied on the owner.

Proprietary Funds - A set of segregated revenue and expenditure accounts, set up for the purpose of showing net income, financial position, and changes in financial position. Enterprise Fund and the Internal Service Fund are Proprietary Funds.

Receipts - Cash recognized upon collection.

Glossary



Reserve Fund - The City of Cleveland's current policy is to maintain a General Fund operating reserve of 5 percent of the total General Fund Operating budget.

Restricted Income Tax Fund (RIT) - Revenue legislation for the support of Debt and ongoing General Fund Capital expenses from allocating 1/9 of the General Fund Income Tax for this purpose.

Revenues - Anticipated income.

Revenue Bonds - A revenue bond is a special type of municipal bond distinguished by its guarantee of repayment solely from revenues generated rather than from a tax.

SC2019 - Sustainable Cleveland 2019

SUBE - Sustainable Urban Business Enterprises

Self Generated Revenue - Income generated by means of fees or charges for services rendered by a division.

Sinking Fund Ordinance - A fund set up and accumulated by regular deposits for paying off the principal on a debt or for other specified purposes. The City's Sinking Fund Commission was established by "PART ONE: ADMINISTRATIVE CODE, TITLE XIII: FISCAL MANAGEMENT, CHAPTER 179 - SINKING FUND" of the City Ordinances. The Commission, consisting of the Mayor, the Director of Finance, and the President of the Council, was established pursuant to Section 110 of the Charter of the City of Cleveland to manage and control the Sinking Fund in the manner provided by ordinance and by general law to the extent not provided by ordinance.

Source - Identifies a broad category of origin of receipts i.e., Local Taxes, Licenses and Permits, Sales and Charges for Service.

Special Revenue Funds - are used to account for revenues derived from specific taxes, grants or other restricted revenue sources. The uses and limitations of each Special Revenue Fund is specified by legal, regulatory or administrative provisions. These funds include most major federal and state grants.

Subordinate Income Tax (SIT) - Debt instruments which pledge the full faith and credit of the City as the primary source of repayment. They are generally used for capital projects associated with the provision of basic services

Taxes - Compulsory charges levied by a government to finance services performed for the common benefit of people. This term does not include specific charges made against particular persons or property for current or permanent benefit, such as special assessments.

Transfers In - Revenue generated and transferred from other sub funds (i.e., land sales, Rainy Day Fund, Economic Development Funds, etc.)

Turnover - The loss and gain of personnel in employment.

Type - Reflects the detailed source of revenue, i.e., Income Tax, Building Licenses, Permits, Rental of City Property, etc.

Unencumbered Balance - An amount of cash free of financial obligation and available for expense.

User Fees - Charges for services rendered or for goods provided.

Worker Adjustment & Retraining Notification Act (WARN) - The WARN act provides protection to workers, their families and communities by requiring employers to provide notification 60 calendar days in advance of plant closings and mass layoffs. WARN Notices are provided by employers to the Ohio Department of Job and Family Services, Bureau of WIA, Rapid Response Section.

Workforce Investment Act (WIA) - The Workforce Investment Act of 1998 provides a framework to ensure coordination of workforce development activities, under five separate titles: Job Training / Adult Education / Wagner-Peyser / Vocational Rehab / General Provisions. The act also maintains separate funding streams for Adults, Dislocated Workers, and Youths.

Alphabetic Listing



A	\mathbf{F}
Airport General Operations	Finance Administration
B	G
	Golf Course
Board of Building Standards and Appeals	
Board of Zoning Appeals	H
Boxing and Wrestling Commission	Health Equity and Social Justice
Building and Housing Director's Office	Health Self Insurance Fund
	I
\mathbf{C}	Information Systems Services
CCA Income Tax Administration	L
Cemeteries	
City Planning Commission	Landmarks Commission
Civil Service Commission	M
Cleveland Municipal Court - Clerk's Division 120	Motor Vehicle Maintenance
Cleveland Municipal Court - Housing Division 126	0
Cleveland Municipal Court - Judicial Division 110	Office of Budget and Management209
Cleveland Public Power	Office of Capital Projects
Cleveland Stadium	Office of Equal Opportunity
Community Development Director's Office	Office of Prevention, Intervention and Opportunity 105
Community Police Commission	Office of Professional Standards
Council and Clerk of Council	Office of Radio Communications
County Auditor Deductions	Office of Sustainability95
	Office of the Mayor
D	Other Administrative
Department of Aging148	P
Department of Economic Development	
Department of Human Resources	Parking Lots General Operations
Department of Justice	Police Review Board
Department of Law	Prescription Self Insurance Fund
Division of Accounts	Printing & Reproduction
Division of Air Quality	Public Auditorium
Division of Assessments and Licenses	Public Safety Administration
Division of Code Enforcement	R
Division of Construction Permitting	Restricted Income Tax
Division of Correction	
Division of Emergency Medical Service 264	\mathbf{S}
Division of Environment225	Schools Recreation & Cultural
Division of Financial Reporting and Control195	Sinking Fund General Operations
Division of Fire	Storeroom & Warehouse
Division of Health218	Street Construction, Maintenance & Repair 354
Division of Park Maintenance and Properties 308	T
Division of Parking Facilities	Telephone Exchange
Division of Police	Transfers to Other Funds
Division of Property Management	U
Division of Public Health Administration	
Division of Public Works Administration	Urban Analytics & Innovation
Division of Purchases and Supplies	Utilities General Administration
Division of Recreation	
Division of Traffic Engineering	W
Division of Transc Engineering	Water Pollution Control
Division of Waste Collection and Disposal314	Westside Market General Operations
Division Of Water	

DEPARTMENT OF FINANCE

Ahmed Abonamah Director of Finance

OFFICE OF BUDGET AND MANAGEMENT

Gregory Cordek Budget Administrator

Nicole Gallagher Deputy Budget Administrator

Tina Magistro Senior Budget and Management Analyst Joanna Henderson Senior Budget and Management Analyst

Michele Reese Budget and Management Analyst
Daniel Hinkel Budget and Management Analyst

SUPPORT

Division of Printing Desktop Publishing and Printing Support

OFFICES

601 Lakeside Ave., Room 104 Cleveland, Ohio 44114 216-664-2536

Fax: 216-664-2535

REFERENCE DOCUMENTS

* Current statistical community and consumer data was pulled from a number of sources including the following:

2021 Comprehensive Annual Financial

Report

Bureau of Labor Statistics

Department of Commerce

Ohio Labor Market Information; Leading Indicators

Position Salary Bands taken from Ordinance No. 194-2021, passed March 29, 2021



City of Cleveland

Mission Statement

We are committed to improving the quality of life in the City of Cleveland by strengthening our neighborhoods, delivering superior services, embracing the diversity of our citizens, and making Cleveland a desirable, safe city in which to live, work, raise a family, shop, study, play, and grow old.